GOVERNMENT OF RAJASTHAN

APPROPRIATION ACCOUNTS

2010-2011

TABLE OF CONTENTS

| | | Pages |
|--------|--|-------|
| Introd | luctory to Appropriation Accounts | 1 |
| Summ | nary of Appropriation Accounts | 2-15 |
| Certif | icate of the CAG of India | 16-17 |
| Appr | opriation Accounts: | |
| | President, Vice-President/ Governor, Administrator of Union Territories | 18 |
| | Interest Payments | 19 |
| | Public Service Commission | 20 |
| | Public Debt | 21 |
| 001. | State Legislatures | 22-23 |
| 002. | Council of Ministers | 24 |
| 003. | Secretariat | 25-29 |
| 004. | District Administration | 30-31 |
| 005. | Administrative Services | 32-33 |
| 006. | Administration of Justice | 34-36 |
| 007. | Elections | 37-38 |
| 008. | Revenue | 39-41 |
| 009. | Forest | 42-46 |
| 010. | Miscellaneous General Services | 47 |
| 011. | Miscellaneous Social Services | 48-49 |
| 012. | Other Taxes | 50-52 |
| 013. | Excise | 53-54 |
| 014. | Sales Tax | 55-56 |
| 015. | Pensions and Other Retirement Benefits | 57-59 |
| 016. | Police | 60-64 |
| 017. | Jails | 65-66 |
| 018. | Public Relation | 67 |
| 019. | Public Works | 68-77 |
| 020. | Housing | 78-81 |
| 021. | Roads and Bridges | 82-88 |
| 022. | Area Development | 89-93 |

| | | Pages |
|------|--|-----------|
| 023. | Labour and Employment | 94-96 |
| 024. | Education, Art and Culture | 97-109 |
| 025. | Treasury and Accounts Administration | 110-111 |
| 026. | Medical and Public Health and Sanitation | 112-119 |
| 027. | Drinking Water Scheme | 120-134 |
| 028. | Special Programmes for Rural Development | 135-136 |
| 029. | Urban Plan and Regional Development | 137-144 |
| 030. | Tribal Area Development | 145-158 |
| 031. | Rehabilitation and Relief | 159 |
| 032 | Civil Supplies | 160-161 |
| 033. | Social Security and Welfare | 162-177 |
| 034. | Relief from Natural Calamities | 178-185 |
| 035. | Miscellaneous Community and Economic Services | 186-188 |
| 036. | Co-operation | 189-191 |
| 037. | Agriculture | 192-197 |
| 038. | Minor Irrigation and Soil Conservation | 198-200 |
| 039. | Animal Husbandry and Medical | 201-203 |
| 040. | State Enterprises | 204 |
| 041. | Community Development | 205 |
| 042. | Industries | 206-208 |
| 043. | Minerals | 209-210 |
| 044. | Stationery and Printing | 211 |
| 045. | Loans to Government Servants | 212 |
| 046. | Irrigation | 213-233 |
| 047. | Tourism | 234 |
| 048. | Power | 235-236 |
| 049. | Compensation and Assignments to Local Bodies and Panchayati Raj Institutions | 237 |
| 050. | Rural Employment | 238-239 |
| 051. | Special Organisational Scheme for Welfare of | • • • • • |
| | Scheduled Castes | 240-247 |
| | Appendix: | 248-249 |

INTRODUCTORY TO APPROPRIATION ACCOUNTS

This compilation containing the Appropriation Accounts of the Government of Rajasthan for the year 2010-11 presents the accounts of sums expended in the year ended 31 March 2011 compared with the sums specified in the Schedules appended to the Appropriation Acts passed under Articles 204 and 205 of the Constitution of India.

In these Accounts :-

- 'O' stands for original grant or appropriation,
- `S' stands for supplementary grant or appropriation,
- `R' stands for re-appropriation, withdrawals or surrenders sanctioned by a competent authority.

Charged appropriations and expenditure are shown in italics.

| Number and name of grant or appropriation | | | nt of grant/ opriation | Expend | |
|---|--|-------------|---------------------------|---------------------|--|
| 8 | | Revenue | Capital | Revenue | |
| | | | (₹in thousand) | | |
| | President, Vice-President/ Governor, Administrator of | | | | |
| | Union Territories <i>Charged</i> | 5,72,33 | | 5,10,44 | |
| | Interest Payments | | | - 2 (2 22 12 | |
| | Charged | 74,27,01,77 | •• | 73,69,00,18 | |
| | Public Service Commission | | | | |
| | Charged | 17,80,33 | •• | 17,46,98 | |
| | Public Debt Charged | | 33,17,42,16 | | |
| 001. | State Legislatures | | | | |
| 001. | State Legislatures Voted | 32,74,61 | | 32,10,47 | |
| | Charged | 30,53 | •• | 27,67 | |
| 002. | Council of Ministers Voted | 8,85,09 | | 7,99,74 | |
| | | -,, | | . , , | |
| 003. | Secretariat Voted | 1,54,24,18 | 15,00,02 | 1,11,92,55 | |
| | Charged | 2 | | 1,11,72,33 | |
| 004. | District Administration | | | | |
| 004. | Voted | 2,96,12,04 | | 2,65,31,80 | |
| | Charged | 13,45 | •• | 10,94 | |
| 005. | Administrative Services | | | | |
| | Voted | 99,47,38 | 5,00 | 94,34,86 | |
| | Charged | 1,07 | | 1,04 | |
| 006. | Administration of Justice | | | | |
| | Voted | 4,18,71,46 | •• | 4,07,14,22 | |
| | Charged | 48,71,39 | | 46,79,88 | |
| 007. | Elections | | | | |
| | Voted | 41,81,95 | •• | 40,43,27 | |
| | Charged | 2 | •• | •• | |

| ure | Sa | Saving | | ess |
|-------------|----------------------------|----------|---------|---------|
| Capital | Revenue | Capital | Revenue | Capital |
| | (₹in th | ousand) | | |
| | | | | |
| | 61,89 | | | |
| •• | 01,89 | •• | | ••• |
| | 58,01,59 | | | |
| | | | | |
| •• | 33,35 | | •• | •• |
| 33,17,24,26 | | 17,90 | | |
| | 64,14 | | | |
| | 2,86 | | | |
| | 85,35 | | | |
| | 42,31,63 | 15,00,02 | | |
| | 2 | | | |
| | 30,80,24 | | | •. |
| | 2,51 | | | |
| 5,00 | 5,12,52 | | | |
| | 3 | | •• | •• |
| | 11,57,24 <i>1,91,51</i> | | | |
| •• | 1,71,31 | •• | | •• |
| | 1,38,68 2 | | | • · |
| •• | 2 | •• | •• | •• |

| Number and name of grant or appropriation | | | Amount of grant/ appropriation | | |
|---|-----------------------|-------------|--------------------------------|-------------|--|
| 8-1 | and of appropriation | Revenue | Capital | Revenue | |
| | | | (₹in thousand) | | |
| 008. | Revenue | | | | |
| | Voted | 5,63,22,74 | | 3,92,45,35 | |
| | Charged | 1,67 | •• | 1,65 | |
| 009. | Forest | | | | |
| | Voted | 4,84,87,86 | 72,69,18 | 4,18,84,62 | |
| | Charged | 20,00 | •• | 15,53 | |
| 010. | Miscellaneous General | | | | |
| | Services | | | | |
| | Voted | 38,03,92 | •• | 37,96,86 | |
| 011. | Miscellaneous Social | | | | |
| | Services | | | | |
| | Voted | 33,66,71 | 6,32,59 | 31,56,83 | |
| | Charged | 1,54 | | 1,51 | |
| 012. | Other Taxes | | | | |
| | Voted | 1,73,20,20 | | 1,51,53,16 | |
| | Charged | 3 | | | |
| 013. | Excise | | | | |
| | Voted | 1,13,58,59 | 1 | 92,14,45 | |
| | Charged | 28,33 | •• | 28,88 | |
| 014. | Sales Tax | | | | |
| | Voted | 2,40,90,10 | •• | 2,31,44,33 | |
| | Charged | 53 | •• | 50 | |
| 015. | Pensions and Other | | | | |
| | Retirement Benefits | | | | |
| | Voted | 53,47,33,61 | •• | 51,58,98,46 | |
| | Charged | 1,20,08 | •• | 1,22,73 | |
| 016. | Police | 21 10 14 01 | (0.07.75 | 20 47 02 27 | |
| | Voted | 21,18,14,81 | 69,07,75 | 20,47,93,25 | |
| | Charged | 41,78 | •• | 41,75 | |
| 017. | Jails | 70.05.01 | | (0.00.00 | |
| | Voted | 72,95,21 | •• | 69,00,88 | |
| | Charged | 1 | •• | •• | |

| ture | Sav | Saving | | ess |
|----------|-------------------------|------------|-------------|---------|
| Capital | Revenue | Capital | Revenue | Capital |
| | (₹in th | ousand) | | |
| | 1,70,77,39 | | | |
| | 2 | | •• | •• |
| 22.25.62 | ((02 24 | 40, 42, 55 | | |
| 23,25,63 | 66,03,24 <i>4,47</i> | 49,43,55 | •• | •• |
| •• | 7,7/ | | | |
| | 7,06 | | | |
| | | | | |
| 5,72,96 | 2,09,88 | 59,63 | | |
| | 3 | | •• | |
| | 21,67,04 | | •• | |
| | 3 | | | |
| | 21,44,14 | 1 | | |
| | , , | •• | 55 | |
| | | | (₹54,783) | |
| | 9,45,77 | | | |
| | 3 | | | |
| | 1,88,35,15 | | | |
| •• | 1,00,55,15 | ••• | 2,65 | |
| | | | (₹2,64,990) | |
| 69,07,71 | 70,21,56 | 4 | | |
| | 3 | | | •• |
| | 3,94,33 | | | |
| | 1 | | •• | |

| Number and name of grant or appropriation | | | nt of grant/ opriation | Expend- |
|---|-----------------------|------------------------|---------------------------|------------------------|
| 9-1 | and or appropriation | Revenue | Capital | Revenue |
| | | | (₹in thousand) | |
| 018. | Public Relation | | | |
| | Voted | 37,21,14 | •• | 36,51,16 |
| | Charged | 1 | •• | •• |
| 019. | Public Works | | | |
| | Voted | 3,23,58,51 | 1,53,99,75 | 2,86,14,46 |
| | Charged | 5,00 | •• | 2,20 |
| 020. | Housing | | | |
| | Voted | 51,55,18 | 6,72,83 | 42,80,39 |
| | Charged | 1 | | |
| 021. | Roads and Bridges | | | |
| 021. | Voted | 8,79,64,64 | 10,04,77,31 | 8,36,56,45 |
| | Charged | 49,38 | •• | 48,64 |
| 022. | Area Development | | | |
| | Voted | 17,55,15 | 2,43,04,32 | 16,76,88 |
| | Charged | 4 | 1,71 | |
| 023. | Labour and Employment | | | |
| | Voted | 1,23,35,10 | 8,05,00 | 1,17,33,46 |
| | Charged | 3 | | |
| 024. | Education, Art and | | | |
| | Culture Voted | 99,37,03,48 | 36,14,09 | 96,79,61,73 |
| | Charged | 1,82 | | 1,72 |
| 025. | Treasury and Accounts | | | |
| 023. | Administration | | | |
| | Voted | 1,03,71,75 | | 1,00,31,02 |
| | Charged | 27 | | 15 |
| 026. | Medical and Public | | | |
| | Health and Sanitation | 20.06.05.20 | 22 14 24 | 24 45 15 00 |
| | Voted <i>Charged</i> | 28,06,95,38 1,50,20 | 22,14,84 | 24,45,17,98 1,34,69 |
| | Chargea | 1,50,20 | •• | 1,34,09 |

| iture | Sa | Saving | | ess |
|---------------------------|----------------------------|---------------|----------|----------------------------------|
| Capital | Revenue | Capital | Revenue | Capital |
| | (₹in th | nousand) | | |
| | 69,98 I | | | |
| 1,31,66,80 | 37,44,05 2,80 | 22,32,95 | | |
| 8,88,52 | 8,74,79 | | (₹ 2 | 2,15,69 2, 15,69,325) |
| | 1 | | | •• |
| 9,65,05,40 | 43,08,19 74 | 39,71,91 | | |
| 2,20,34,67 <i>1,64</i> | 78,27 4 | 22,69,65 7 | | |
| 4,21,62 | 6,01,64 <i>3</i> | 3,83,38 | | |
| 36,00,43 | 2,57,41,75 10 | 13,66 | | |
| ··· ·· | 3,40,73 12 | ·· ·· | | |
| 20,95,57 | 3,61,77,40 <i>15,51</i> | 1,19,27 | | |

| Number and name of grant or appropriation | | | nt of grant/ opriation | Expend- |
|---|---|-----------------|---------------------------|------------------|
| 9-1 | and or appropriation | Revenue | Capital | Revenue |
| | | | (₹in thousand) | |
| 027. | Drinking Water Scheme Voted | 16,04,85,57 | 18,34,14,70 | 16,20,55,10 |
| | Charged | 5,00 | | 2,50 |
| 028. | Special Programmes for Rural Development | | | |
| | Voted | 74,03,21 | 1,57,36,36 | 75,93,32 |
| | Charged | 1 | | |
| 029. | Urban Plan and Regional Development | | | |
| | Voted | 13,29,96,20 | 9,61,62,98 | 11,51,77,57 |
| | Charged | 2 | 1 | |
| 030. | Tribal Area | | | |
| | Development | 15 22 22 (2 | 2.76.20.20 | 14.00.70.05 |
| | Voted Charged | 15,33,33,63 | 2,76,20,39 | 14,89,70,95 2 |
| 031. | Rehabilitation and | | | |
| | Relief | •• | •• | •• |
| 032. | Civil Supplies | | | |
| | Voted Charged | 3,06,74,25 1 | 50,98,82 | 2,84,45,67 |
| 033. | Social Security and | | | |
| 000. | Welfare | | | |
| | Voted | 17,54,86,60 | 48,87,04 | 15,91,98,17 |
| | Charged | 4,39 | | 4,20 |
| 034. | Relief from Natural Calamities | | | |
| | Voted | 14,75,44,45 | 8,60,02 | 11,15,07,47 |
| | Charged | 6,71 | •• | 6,71 |
| | | | | |

| iture | S | Saving | | ess |
|-------------|-------------------------|-------------|--------------------------------------|---------|
| Capital | Revenue | Capital | Revenue | Capital |
| | (₹in ı | thousand) | | |
| 11,28,90,01 | | 7,05,24,69 | 15,69,53 (₹ 15,69,53,452) | |
| | 2,50 | | | |
| 1,56,54,17 | | 82,19 | 1,90,11 (₹ 1,90,10,903) | |
| | 1 | | | |
| 6,92,56,32 | 1,78,18,63 | 2,69,06,66 | | |
| | 2 | 1 | | |
| 2,56,40,73 | 43,62,68 | 19,79,66 | | |
| | | | | |
| | | | | |
| 50,70,60 | 22,28,58 1 | 28,22 | | |
| | | | | |
| 40,91,94 | 1,62,88,43 <i>19</i> | 7,95,10 | | |
| | | | | |
| 7,67,81 | 3,60,36,98 | 92,21 | | •• |
| •• | •• | •• | •• | •• |

| Number and name of grant or appropriation | | | nt of grant/ opriation | Expend- |
|---|---|-------------|---------------------------|-------------|
| 5-1 | an or uppropriation | Revenue | Capital | Revenue |
| | | | (₹in thousand) | |
| 035. | Miscellaneous Community and Economic Services | | | |
| | Voted | 1,40,06,83 | 5,53,22,44 | 44,07,02 |
| 036. | Co-operation | | | |
| | Voted | 1,10,58,12 | 87,82,87 | 1,01,20,51 |
| | Charged | 82 | | 82 |
| 037. | Agriculture | | | |
| | Voted | 14,74,96,79 | 1,99,50,18 | 14,37,13,43 |
| | Charged | 3,90 | | 3,88 |
| 038. | Minor Irrigation and | | | |
| | Soil Conservation | | | |
| | Voted | 1,11,99,68 | 19,89,19 | 89,35,57 |
| | Charged | 2 | | |
| 039. | Animal Husbandry and Medical | | | |
| | Voted | 3,06,70,36 | 11,85 | 3,01,84,88 |
| | Charged | 17 | | 16 |
| 040. | State Enterprises | | | |
| | Voted | 1,21,66 | 15,20,01 | 1,12,29 |
| | Charged | 1 | ••• | •• |
| 041. | Community Development | | | |
| | Voted | 17,20,72,53 | 5,65,00 | 17,13,43,74 |
| | Charged | 37,45 | | 37,45 |
| 042. | Industries | | | |
| | Voted | 80,84,62 | 11,89,19 | 76,86,55 |
| | Charged | 1 | | •• |
| 043. | Minerals | | | |
| | Voted | 69,25,16 | 60,00 | 65,29,17 |
| | Charged | 1,24 | •• | 1,23 |

| iture | Sa | Saving | | cess |
|-------------|---------------------|------------|---------|-----------------------------|
| Capital | Revenue | Capital | Revenue | Capital |
| | (₹in t | housand) | | |
| 55,12,48 | 95,99,81 | 4,98,09,96 | | |
| 61,14,18 | 9,37,61 | 26,68,69 | | |
| •• | | | | •• |
| 1,63,12,24 | 37,83,36 2 | 36,37,94 | | |
| 19,90,22 | 22,64,11 | | | 1,03 (₹ 1,03,398) |
| | 2 | | | |
| 10,00 | 4,85,48 1 | 1,85 | | |
| 15,20,00 | 9,37 1 | 1 | | |
| | | | | |
| 5,65,00 | 7,28,79 | | | |
| 11,43,91 | 3,98,07 | 45,28 | | |
| | 1 | •• | | |
| 30,93 | 3,95,99 <i>I</i> | 29,07 | | |
| •• | 1 | •• | •• | •• |

| | umber and name of ant or appropriation | | int of grant/ ropriation | Exper |
|------|---|---------------|-----------------------------|---------------|
| | | Revenue | Capital | Revenue |
| | | | (₹in thousand) | |
| 044. | Stationery and Printing | | | |
| | Voted | 25,35,08 | 1 | 23,98,34 |
| | Charged | 1 | | |
| 045. | Loans to Government | | | |
| | Servants Voted | | 9 | |
| | Voica | | , | •• |
| 046. | Irrigation | | | |
| | Voted | 13,36,60,88 | 8,83,44,68 | 12,89,77,76 |
| | Charged | 14,77 | 13,51 | 11,91 |
| 047. | Tourism | | | |
| | Voted | 27,35,01 | 29,21,00 | 27,26,20 |
| | Charged | 1 | | |
| 048. | Power | | | |
| | Voted | 20,68,14,94 | 23,26,00,08 | 20,68,11,75 |
| 049. | Compensation and | | | |
| | Assignments to | | | |
| | Local Bodies and | | | |
| | Panchayati Raj | | | |
| | Institutions | | | |
| | Voted | 21,03,13 | | 21,00,54 |
| 050. | Rural Employment | | | |
| | Voted | 2,94,65,34 | 2,10,62 | 2,67,89,41 |
| 051. | Special Component | | | |
| | Plan for Welfare of | | | |
| | Scheduled Castes | | | |
| | Voted | 7,59,99,23 | 93,10,04 | 7,43,40,72 |
| тот | VOTED | 4,11,47,24,06 | 92,03,60,25 | 3,87,53,64,76 |
| TOTA | AL CHARGED | 75,04,66,21 | 33,17,57,39 | 74,43,45,96 |
| GRA | ND TOTAL | 4,86,51,90,27 | 1,25,21,17,64 | 4,61,97,10,72 |

| ure | S | Saving | | Excess | |
|-------------|-------------|-------------|----------|---------|--|
| Capital | Revenue | Capital | Revenue | Capital | |
| | (₹in | thousand) | | | |
| | 1,36,74 | 1 | | | |
| | 1 | | | | |
| ()6 | | 15 | | | |
| (-) 6 | | 13 | | •• | |
| 7,01,77,88 | 46,83,12 | 1,81,66,80 | | | |
| 11,73 | 2,86 | 1,78 | | | |
| 28,34,65 | 8,81 | 86,35 | | | |
| | 1 | | | | |
| 12,96,00,00 | 3,19 | 10,30,00,08 | | | |
| | | | | | |
| | 2,59 | | | | |
| 68,65 | 26,75,93 | 1,41,97 | | | |
| | | | | | |
| 81,92,21 | 16,58,51 | 11,17,83 | | | |
| 62,59,68,18 | 24,11,18,94 | 29,46,08,79 | 17,59,64 | 2,16,72 | |
| 33,17,37,63 | 61,23,45 | 19,76 | 3,20 | | |
| 95,77,05,81 | 24,72,42,39 | 29,46,28,55 | 17,62,84 | 2,16,72 | |

SUMMARY OF APPROPRIATION ACCOUNTS 2010-11 - (Contd.)

The excess over the following Four voted grants requires regularisation:-

| Serial | Number and name of the | Ex | cess |
|--------|---|--------------|-------------|
| Number | grant | Revenue | Capital |
| | | ₹ | ₹ |
| 1. | 020. Housing | | 2,15,69,325 |
| 2. | 027. Drinking Water Scheme | 15,69,53,452 | |
| 3. | 028. Special Programmes for Rural Development | 1,90,10,903 | |
| 4. | 038. Minor Irrigation and Soil Conservation | | 1,03,398 |

The excess over the following Two charged appropriation also requires regularisation:-

| Serial | Number and name of the | Exce | SS |
|--------|---|----------|---------|
| Number | appropriation | Revenue | Capital |
| | | ₹ | ₹ |
| 1. | 013. Excise | 54,783 | |
| 2. | 015. Pension and Other Retirement Benefits | 2,64,990 | |

SUMMARY OF APPROPRIATION ACCOUNTS 2010-11- (Concld.)

As the grants and appropriations are for gross amounts required for expenditure, the expenditure figures shown against them do not include recoveries adjusted in accounts in reduction of expenditure. The net expenditure figures are shown in Finance Accounts.

The reconciliation between the total expenditure according to the Appropriation Accounts for 2010-11 and that shown in the Finance Accounts for that year is indicated below:-

| | | | VOTED | |
|----------|--|---------------|--------------------------------|---------------|
| | - | Revenue 1 | Capital 2 | Total 3 |
| | - | | (₹in thousand) | |
| | Total expenditure according to Appropriation Accounts | 3,87,53,64,76 | 62,59,68,18 | 4,50,13,32,94 |
| Deduct: | Total of recoveries | 13,23,76,10 | 7,47,08,17 | 20,70,84,27 |
| | Net total expenditure as shown in Statement No. 10 of the Finance Accounts | 3,74,29,88,66 | 55,12,60,01 | 4,29,42,48,67 |
| | | | | |
| | | | CHARGED | |
| | - | Revenue 4 | CHARGED Capital 5 | Total 6 |
| | - | 4 | Capital | |
| | Total expenditure according to Appropriation Accounts | 4 | Capital 5 | |
| Deduct : | - | 4 | Capital 5 (₹in thousand) | 6 |

The details of the recoveries referred to above are given in Appendix at page 248-249.

CERTIFICATE OF THE COMPTROLLER AND AUDITOR GENERAL OF INDIA

This Compilation containing the Appropriation Accounts of the Government of Rajasthan for the year ending 31st March 2011 presents the accounts of the sums expended in the year compared with the sums specified in the schedules appended to the Appropriation Acts passed under Articles 204 and 205 of the Constitution of India. The Finance Accounts of the Government for the year showing the financial position along with the accounts of the receipts and disbursements of the Government for the year are presented in a separate compilation.

The Appropriation Accounts have been prepared under my supervision in accordance with the requirements of the Comptroller and Auditor General's (Duties, Powers and Conditions of Service) Act, 1971 and have been compiled from the vouchers, challans and initial and subsidiary accounts rendered by the treasuries, offices and departments responsible for the keeping of such accounts functioning under the control of the Government of Rajasthan and the statements received from the Reserve Bank of India.

The treasuries, offices and or departments functioning under the control of the Government of Rajasthan are primarily responsible for preparation and correctness of the initial and subsidiary accounts as well as ensuring the regularity of transactions in accordance with the applicable laws, standards, rules and regulations relating to such accounts and transactions. I am responsible for preparation and submission of Annual Accounts to the State Legislature. My responsibility for the preparation of accounts is discharged through the office of the Principal Accountant General (A&E). The audit of these accounts is independently conducted through the office of the Principal Accountant General (Civil Audit) in accordance with the requirements of Articles 149 and 151 of the Constitution of India and the Comptroller and Auditor General's (Duties, Powers and Conditions of Service) Act, 1971, for expressing an opinion on these Accounts based on the results of such audit. These offices are independent organizations with distinct cadres, separate reporting lines and management structure.

17

The audit was conducted in accordance with the Auditing Standards generally

accepted in India. These Standards require that we plan and perform the audit to obtain

reasonable assurance that the accounts are free from material misstatement. An audit

includes examination, on a test basis, of evidence relevant to the amounts and

disclosures in the financial statements.

On the basis of the information and explanations that my officers required and have

obtained and according to the best of my information as a result of test audit of the accounts and on consideration of explanations given, I certify that, to the best of my

larged the send to like the Assessment of Assessment and the Assessment of the

knowledge and belief, the Appropriation Accounts read with observations in this

compilation give a true and fair view of the accounts of the sums expended in the year

ended 31st March 2011 compared with the sums specified in the schedules appended to

the Appropriation Act passed by the State Legislature under Articles 204 and 205 of the

Constitution of India.

Points of interest arising from study of these accounts as well as test audit conducted

during the year or earlier years are contained in my Reports on the Government of

Rajasthan being presented separately for the year ended 31st March 2011.

(VINOD RAI)

Comptroller and Auditor General of India

Date:

Place: New Delhi

103. Household Establishment(01) House establishment

0

R

PRESIDENT, VICE-PRESIDENT/GOVERNOR, ADMINISTRATOR OF UNION TERRITORIES (ALL CHARGED)

Major head: Revenue - 2012. President, Vice-President/Governor, Administrator of Union Territories

Total

Actual

2,04.32

Excess +

| | appropriation | expenditure (₹in thousand) | Saving - |
|---|------------------------|--|----------------------|
| Revenue | | | |
| Original 5,72,33 | 5 70 22 | 5,10,44 | 61 90 |
| Supplementary | 5,72,33 | 3,10,44 | - 61,89 |
| Amount surrendered during the year (31 March 2011) | | | 61,89 |
| Note and comment: | | | |
| 1. Saving occurred mainly under the following h | ead:- | | |
| Head | Total appropriation | Actual expenditure (<i>₹in lakh</i>) | Excess + Saving - |
| 2012. President, Vice-President/ Governor, Administrator of Union Territories 03. Governor/ Administrator of Union Territories | | | |

Reasons for the anticipated saving of ₹ 21.69 lakh have not been intimated (August 2011).

2,04.32

2,26.01

INTEREST PAYMENTS (ALL CHARGED)

Major head: Revenue - 2049. Interest Payments

| | | Total appropriation | Actual expenditure (₹in thousand) | Excess + Saving - |
|---------------------------|-------------|---------------------|-----------------------------------|-------------------|
| Revenue | | | | |
| Original | 74,27,01,71 | 74,27,01,77 | 73,69,00,18 | - 58,01,59 |
| Supplementary | 6 | , ,,=,,,,, | ,2,05,00,10 | 20,01,02 |
| Amount surrendered during | | | | |
| the year (31 March 2011) | | | | 58,36,67 |

Note and comment:

Revenue

1. In view of final saving of ₹ 58,01.59 lakh, surrender of ₹ 58,36.67 lakh was excessive.

PUBLIC SERVICE COMMISSION (ALL CHARGED)

Major head: Revenue - 2051. Public Service Commission

| | | Total appropriation | Actual expenditure (<i>₹in thousand</i>) | Excess + Saving - |
|--|----------|---------------------|--|-------------------|
| Revenue | | | | |
| Original | 10,23,42 | 17 90 22 | 17.46.09 | 22 25 |
| Supplementary | 7,56,91 | 17,80,33 | 17,46,98 | - 33,35 |
| Amount surrendered during the year (31 March 2011) | | | | 32,11 |

Note and comment:

Revenue

1. In view of final saving of ₹ 33.35 lakh, supplementary appropriation of ₹ 7,56.91 lakh obtained in March 2011 mainly to meet expenditure for conducting various examinations was excessive.

PUBLIC DEBT (ALL CHARGED)

Major heads: Capital - 6003. Internal Debt of the State Government and 6004. Loans and Advances from the Central

Government

| | | Government | | |
|--|-------------|------------------------|--|----------------------|
| | | Total appropriation | Actual expenditure (<i>₹in thousand</i>) | Excess + Saving - |
| Capital | | | | |
| Original | 33,12,09,73 | 33,17,42,16 | 33,17,24,26 | - <i>17</i> ,90 |
| Supplementary | 5,32,43 | 55,17,12,10 | 55,17,21,20 | 17,50 |
| Amount surrendered during the year (31 March 2011) | | | | 10,15 |

Note and comment:

Capital

1. Out of final saving of ₹ 17.90 lakh, a sum of ₹ 7.75 lakh remained unsurrendered.

GRANT No. 001 - STATE LEGISLATURES

Major head: Revenue - 2011. Parliament/State/Union Territory Legislatures

| | | Legislatal es | | |
|---|----------|------------------------------|--|----------------------|
| | | Total grant or appropriation | Actual expenditure (<i>₹in thousand</i>) | Excess + Saving - |
| Revenue | | | | |
| Voted | | | | |
| Original | 26,65,22 | 32,74,61 | 32,10,47 | - 64,14 |
| Supplementary | 6,09,39 | , , | , , | , |
| Amount surrendered during the year (31 March 2011) | | | | 44,09 |
| Charged | | | | |
| Original | 23,45 | 30,53 | 27,67 | - 2,86 |
| Supplementary | 7,08 | | | |
| Amount surrendered during the year (31 March 2011) | | | | 29 |

Notes and comments:

Revenue

Voted

- 1. In view of final saving of ₹ 64.14 lakh, supplementary grant of ₹ 6,09.39 lakh obtained in March 2011 mainly for (i) payment of arrears of pay fixation, increased dearness allowance, increase in pay and allowances of Hon'ble Members, (ii) foreign tour for participation in Common Wealth Conference and (iii) free rail/ air travelling facility to Hon'ble ex-members, was excessive.
- 2. Out of final saving of ₹ 64.14 lakh, a sum of ₹ 20.05 lakh remained unsurrendered.
- 3. Saving occurred mainly under the following heads :-

| | Head | | Total grant | Actual expenditure (₹in lakh) | Excess + Saving - |
|-------|-----------------------------------|----------|-------------|-------------------------------------|----------------------|
| 2011. | Parliament/State/Union Territ | ory | | | |
| | Legislatures | | | | |
| 02. | State/ Union Territory Legisla | ature | | | |
| 101. | Legislative Assembly | | | | |
| (04) | Free travelling facilities to ex- | -members | | | |
| | 0 | 26.00 | | | |
| | S | 1,24.00 | 75.68 | 75.68 | |
| | R | - 74.32 | | | |

Supplementary grant of ₹ 1,24.00 lakh obtained in March 2011 for free rail/ air travelling facility to Hon'ble ex-members was excessive in view of anticipated saving under the head.

An anticipated saving of ₹ 74.32 lakh was due to non/ less travel performed by the Hon'ble ex-members during 2010-11.

GRANT No. 001 - (Concld.)

| | Head | | Total grant | Actual expenditure (₹in lakh) | Excess + Saving - |
|-----|---|----------|-------------|-------------------------------------|----------------------|
| 02. | 2011. Parliament/State/Union Territory Legislatures 02. State/ Union Territory Legislature 103. Legislative Secretariat | | | | |
| | O R | 16,27.60 | 14,93.51 | 14,75.78 | - 17.73 |

An anticipated saving of \mathbf{T} 1,34.09 lakh was attributed mainly to posts remaining vacant and less expenditure on maintenance and repairs.

Final saving of ₹ 17.73 lakh was due to ban imposed by the State Government on civil deposit works resulted in funds which had already been allotted to Public Works Department were returned back to Government account.

4. Saving mentioned in note (3) above was offset by excess expenditure, which occurred mainly under the following head:-

| | Head | | Total grant | Actual expenditure (<i>₹in lakh</i>) | Excess + Saving - |
|-------------|--|-------------------------------|-------------|--|----------------------|
| 02. 101. | Parliament/State/Union Terri Legislatures State/ Union Territory Legisl Legislative Assembly Legislature | · | | | |
| | O S R | 9,77.12 4,85.39 1,47.55 | 16,10.06 | 16,07.74 | - 2.32 |

Additional funds of ₹ 1,47.55 lakh were provided through re-appropriation on 31 March 2011 for payment of arrears of increased pay and allowances to Hon'ble Members of the Legislature.

GRANT No. 002 – COUNCIL OF MINISTERS (ALL VOTED)

Major head: Revenue - 2013. Council of Ministers

| | | Total grant | Actual expenditure (₹in thousand) | Excess + Saving - |
|--|---------|-------------|-----------------------------------|-------------------|
| Revenue | | | | |
| Original | 7,19,62 | 8,85,09 | 7,99,74 | - 85,35 |
| Supplementary | 1,65,47 | 0,02,03 | ,,,,,,, | 05,55 |
| Amount surrendered during the year (31 March 2011) | | | | 92,24 |

Notes and comments:

Revenue

- 1. In view of final saving of ₹ 85.35 lakh, supplementary grant of ₹ 1,65.47 lakh obtained in March 2011 was excessive.
- 2. In the context of final saving of ₹ 85.35 lakh, the surrender of ₹ 92.24 lakh was excessive which resulted in an excess expenditure incurred under head '2013-108 Tour Expenses'.
- 3. Saving occurred mainly under the following heads:-

| Head | | Total grant | Actual expenditure (<i>₹in lakh</i>) | Excess + Saving - |
|---------------------------------------|------------------|-------------|--|-------------------|
| Council of Ministers Tour Expenses | | | | |
| 0 | 50.00 | 10.12 | 47.40 | 07 |
| S R | 18.36 - 27.93 | 40.43 | 47.40 | + 6.97 |

Supplementary grant of ₹ 18.36 lakh obtained in March 2011 to meet increased expenditure on tour expenses was unnecessary in view of anticipated saving of ₹ 27.93 lakh under the head.

Reasons for the anticipated saving of $\stackrel{?}{\underset{?}{?}}$ 27.93 lakh and final excess of $\stackrel{?}{\underset{?}{?}}$ 6.97 lakh have not been intimated (August 2011).

- 800. Other expenditure
- (01) Telephone expenses

| O | 50.00 | | | |
|---|---------|-------|-------|--------|
| S | 3.55 | 27.03 | 27.00 | - 0.03 |
| R | - 26.52 | | | |

Reasons for the anticipated saving of ₹ 26.52 lakh have not been intimated (August 2011).

- 800. Other expenditure
- (03) Water and power charges of

Minister's residential accommodation

| O | 40.00 | | | |
|---|---------|-------|-------|--|
| S | 13.80 | 26.67 | 26.67 | |
| R | - 27.13 | | | |

Supplementary grant of ₹ 13.80 lakh obtained in March 2011 to meet increased expenditure on water and power charges of Minister's residential accommodation was unnecessary in view of anticipated saving of ₹ 27.13 lakh under the head.

Reasons for the anticipated saving of ₹ 27.13 lakh have not been intimated (August 2011).

GRANT No. 003 - SECRETARIAT

 $\label{eq:major-heads} \textbf{Major heads: Revenue-2052. Secretariat-General Services,}$

2251. Secretariat-Social Services and

3451. Secretariat-Economic Services

Capital – 5475. Capital Outlay on Other General

Economic Services

| | | Total grant or appropriation | Actual expenditure (₹in thousand) | Excess + Saving - |
|--|------------|------------------------------|---|-------------------|
| Revenue | | | | |
| Voted | | | | |
| Original | 1,54,24,17 | | | |
| Supplementary | 1 | 1,54,24,18 | 1,11,92,55 | - 42,31,63 |
| Amount surrendered during the year (31 March 2011) | | | | 41,66,23 |
| Charged | | | | |
| Original | 2 | 2 | | - 2 |
| Supplementary | | 2 | •• | - 2 |
| Amount surrendered during the year (31 March 2011) | | | | 2 |
| Capital | | | | |
| Voted | | | | |
| Original | 15,00,02 | 4.5.00.00 | | 45.00.00 |
| Supplementary | | 15,00,02 | | - 15,00,02 |
| Amount surrendered during the year (31 March 2011) | | | | 15,00,02 |

Notes and comments:

Revenue

Voted

- 1. Out of final saving of ₹ 42,31.63 lakh, a sum of ₹ 65.40 lakh remained unsurrendered
- 2. Saving occurred mainly under the following heads :-

| | Head | | Total grant | Actual expenditure (₹in lakh) | Excess + Saving - |
|--------------|---|----------|-------------|-------------------------------|----------------------|
| 090. (02) | Secretariat-General Services Secretariat Department of Personnel Department of Personnel | | | | |
| | O R | 36,80.67 | 26,50.63 | 26,41.09 | - 9.54 |

GRANT No. 003 - (Contd.)

| | Head | | Total grant | Actual expenditure (₹in lakh) | Excess + Saving - |
|-----------------------|--|--------------------|-------------|-------------------------------|-------------------|
| 2052. 090. (03) | Secretariat-General Services Secretariat Organisation and Method Dep | artment | | | |
| ` , | 0 | 2,83.30 | 2,16.55 | 2,16.47 | - 0.08 |
| 090. (05) | R Secretariat Home Department | - 66.75 | | | |
| | O R | 4,36.10 - 53.61 | 3,82.49 | 3,82.45 | - 0.04 |
| 090. (06) | Secretariat Revenue Department | - 33.01 | | | |
| | O R | 4,75.40 - 62.87 | 4,12.53 | 4,12.50 | - 0.03 |
| 090. (08) | Secretariat Departmental Enquiry Departmental | | | | |
| | O R | 2,19.50 - 66.10 | 1,53.40 | 1,53.36 | - 0.04 |
| | | | | | |

An anticipated saving of ₹ 12,79.37 lakh under the above five heads was attributed mainly to posts remaining vacant and non-payment of arrears of increased dearness allowance.

Reasons for the final saving of $\stackrel{?}{}$ 9.54 lakh under head "2052-090(02)[01]" have not been intimated (August 2011).

- 090. Secretariat
- (02) Department of Personnel
- [03] Honourable Justice N. N. Mathur Commission

Entire provision of ₹ 80.52 lakh was surrendered on 31 March 2011 due to no expenditure was incurred as the matter of Mathur Commission was subjudice under the Hon'ble Supreme Court.

- 090. Secretariat
- (14) Assistance received from IDF for

'Public Financial Management/

Procurement Capacity Building'

Project

An anticipated saving of ₹ 1,72.53 lakh was attributed mainly to less/ non-payment of fees to lawyers and non-purchase of computers/ machineries.

GRANT No. 003 - (Contd.)

| | Head | | Total grant | Actual expenditure (₹in lakh) | Excess + Saving - |
|-----------------------|--|--------------------|-------------|-------------------------------------|-------------------|
| 2251. 090. (01) | | | | | |
| | O R | 6,80.90 - 71.10 | 6,09.80 | 6,09.55 | - 0.25 |
| 090. (02) | 90. Secretariat 02) Medical and Public Health Department | | | | |
| | 0 | 4,28.10 | 3,51.63 | 3,51.25 | - 0.38 |
| | R | - 76.47 | | | |

An anticipated saving of ₹ 1,47.57 lakh under the above two heads was attributed mainly to posts remaining vacant and non-payment of arrears of increased dearness allowance.

- 3451. Secretariat- Economic Services
- 090. Secretariat
- (01) State Level Planning Machinery
- [01] State Level Planning Machinery

| O | 4,86.26 | | | |
|---|---------|---------|---------|--------|
| | | 4,29.00 | 4,28.95 | - 0.05 |
| R | - 57.26 | | | |

- 090. Secretariat
- (07) Agriculture cum Co-operative

Department

| 0 | 5,45.60 | | | |
|---|---------|---------|---------|--------|
| | | 4,89.42 | 4,88.81 | - 0.61 |
| R | - 56.18 | | | |

- 090. Secretariat
- (08) Forest Department

| O | 2,40.10 | | | |
|---|-----------|---------|---------|--------|
| | | 1,09.92 | 1,09.90 | - 0.02 |
| R | - 1,30.18 | | | |

An anticipated saving of ₹ 2,43.62 lakh under the above three heads was attributed mainly to posts remaining vacant and non-payment of arrears of increased dearness allowance.

- 090. Secretariat
- (13) Schemes recommended by State

Planning Board

[01] Through the Planning Department

Provision of ₹ 10,00.01 lakh was estimated in anticipation of implementation of schemes to be recommended by the State Planning Board but due to non-recommendation of the schemes by the State Planning Board, the entire provision of ₹ 10,00.01 lakh was surrendered (₹ 7,01.60 lakh) and re-appropriated to other heads

(₹2,98.41 lakh) on 31 March 2011.

GRANT No. 003 - (Contd.)

| | Head | | Total grant | Actual expenditure (<i>₹in lakh</i>) | Excess + Saving - |
|------|--|-----------|-------------|--|-------------------|
| 102. | Secretariat- Economic Service District Planning Machinery Expenditure of District Pove Alleviation Project Phase-II world Bank Assistance | rty | | | |
| | O | 10,00.00 | 97.09 | 97.09 | |
| | R | - 9,02.91 | | | |

An anticipated saving of ₹ 9,02.91 lakh was attributed mainly to (i) delay in agreement between World Bank, Government of India and State Government in respect of *Rajasthan Gramin Aajeevika Pariyojana*, (ii) late receipt of sanction for proposed sanction posts and (iii) non-receipt of sanction for office renovation work.

3. Saving mentioned in note (3) above was offset by excess expenditure which occurred mainly under the following head:-

| | Head | | Total grant | Actual expenditure (<i>₹in lakh</i>) | Excess + Saving - |
|------|---|---------|-------------|--|----------------------|
| 090. | Secretariat-General Services Secretariat Law Department | | | | |
| | 0 | 5,62.61 | 6,20.57 | 6,19.88 | - 0.69 |
| | R | 57.96 | 0,20.37 | 0,17.00 | 0.07 |

Additional funds of ₹ 57.96 lakh were provided through re-appropriation on 31 March 2011 mainly for payment of arrears and payment of pay and allowances to newly appointed employees.

4. In view of final saving under the following head, augmentation of provision was unnecessary:-

| | Head | | Total grant | Actual expenditure (<i>₹in lakh</i>) | Excess + Saving - |
|------|--|---------|-------------|--|----------------------|
| 090. | Secretariat-Social Services Secretariat Town Planning Department | | | | |
| | O R | 2,29.40 | 2,93.62 | 2,20.29 | - 73.33 |

Additional funds of ₹ 64.22 lakh were provided through re-appropriation on 31 March 2011 mainly for payment of arrears and payment of pay and allowances to newly appointed employees.

Reasons for the final saving of ₹ 73.33 lakh have not been intimated (August 2011).

GRANT No. 003 - (Concld.)

Capital

1. Saving occurred mainly under the following head:-

| | Head | | Total grant | Actual expenditure (<i>₹in lakh</i>) | Excess + Saving - |
|-------|------------------------------|----------|-------------|--|----------------------|
| 5475. | Capital Outlay on Other Gene | eral | | | |
| | Economic Services | | | | |
| 800. | Other expenditure | | | | |
| (12) | Schemes recommended by Sta | ate | | | |
| | Planning Board | | | | |
| [01] | Through the Planning Depart | ment | | | |
| | 0 | 15,00.01 | | | |
| | R - | 15,00.01 | •• | •• | •• |

Provision of $\stackrel{?}{\stackrel{?}{$\sim}} 15,00.01$ lakh was estimated in anticipation of implementation of schemes to be recommended by the State Planning Board but due to non-recommendations of the schemes by the State Planning Board, the entire provision of $\stackrel{?}{\stackrel{?}{\stackrel{?}{$\sim}}} 15,00.01$ lakh was surrendered on 31 March 2011.

GRANT No. 004 - DISTRICT ADMINISTRATION

Major head: Revenue - 2053. District Administration

| | | Total grant or appropriation | Actual expenditure (₹in thousand) | Excess + Saving - |
|--|------------|---|-----------------------------------|-------------------|
| Revenue | | | | |
| Voted | | | | |
| Original | 2,87,20,49 | 2,96,12,04 | 2,65,31,80 | - 30,80,24 |
| Supplementary | 8,91,55 | _,,,,,,,,,,,,,,,,,,,,,,,,,,,,,,,,,,,,,, | 2,00,01,00 | 20,00,2 |
| Amount surrendered during the year (31 March 2011) | | | | 30,80,44 |
| Charged | | | | |
| Original | 3 | 13,45 | 10,94 | - 2,51 |
| Supplementary | 13,42 | | | |
| Amount surrendered during the year (31 March 2011) | | | | 2,50 |

Notes and comments:

Revenue

Voted

- 1. Supplementary grant of ₹ 8,91.55 lakh obtained in March 2011 mainly to meet expenditure on payment of arrears, dearness allowance at increased rate and outstanding reimbursement claims was unnecessary as the actual expenditure was even less than the original budget estimates.
- 2. Saving occurred mainly under the following heads:-

| | Head | | Total grant | Actual expenditure (₹in lakh) | Excess + Saving - |
|------|---|----------------------------------|-------------|-------------------------------------|-------------------|
| 093. | District Administration District Establishments Collectorate Office | | | | |
| | O S R | 64,67.48 2,09.90 - 6,16.86 | 60,60.52 | 60,56.94 | - 3.58 |

Supplementary grant of $\stackrel{?}{\stackrel{?}{?}}$ 2,09.90 lakh obtained in March 2011 mainly to meet expenditure on payment of arrears, dearness allowance at increased rate and outstanding reimbursement claims was unnecessary in view of the anticipated saving of $\stackrel{?}{\stackrel{?}{?}}$ 6,16.86 lakh.

An anticipated saving of $\stackrel{?}{\stackrel{?}{\sim}} 6,16.86$ lakh was attributed mainly to 332 posts remaining vacant under various cadres, out of 2098 sanctioned posts.

093. District Establishments

(02) Magistrate

| O | 6,05.15 | | | |
|---|-----------|---------|---------|--------|
| S | 74.00 | 5,37.25 | 5,36.89 | - 0.36 |
| R | - 1,41.90 | | | |

GRANT No. 004 - (Concld.)

Supplementary grant of ₹ 74.00 lakh obtained in March 2011 mainly to meet expenditure on payment of arrears and outstanding reimbursement claims was unnecessary in view of the anticipated saving of ₹ 1,41.90 lakh.

An anticipated saving of ₹ 1,41.90 lakh was attributed mainly to 62 posts remaining vacant under various cadres, out of 202 sanctioned posts and less number of man power engaged on contract basis.

| Head | | Total grant | Actual expenditure (₹in lakh) | Excess + Saving - |
|--|----------------------------------|-------------|-------------------------------------|----------------------|
| District Administration Other Establishments Sub Divisional Establishmen | nts | | | |
| O S R | 45,02.16 3,70.90 - 7,23.50 | 41,49.56 | 41,44.59 | - 4.97 |

Supplementary grant of $\ge 3,70.90$ lakh obtained in March 2011 mainly to meet expenditure on payment of arrears and dearness allowance at increased rate was unnecessary in view of the anticipated saving of $\ge 7,23.50$ lakh.

An anticipated saving of ₹ 7,23.50 lakh was attributed mainly to 589 posts remaining vacant under various cadres, out of 1739 sanctioned posts and less utilisation of funds by various sub divisional offices on modernisation.

Reasons for the final saving of ₹ 4.97 lakh have not been intimated (August 2011).

094. Other Establishments

(02) Tehsil Offices

| O | 1,63,08.02 | | | |
|---|------------|------------|------------|--------|
| S | 2,06.76 | 1,50,29.38 | 1,50,38.68 | + 9.30 |
| R | - 14,85.40 | | | |

Supplementary grant of ₹ 2,06.76 lakh obtained in March 2011 mainly to meet expenditure on payment of arrears, dearness allowance at increased rate and outstanding reimbursement claims was unnecessary in view of the anticipated saving of ₹ 14,85.40 lakh.

An anticipated saving of ₹ 14,85.40 lakh was attributed mainly to 1925 posts remaining vacant under various cadres, out of 7875 sanctioned posts and less utilisation of funds by various sub divisional offices on modernisation.

Reasons for the final excess of ₹ 9.30 lakh have not been intimated (August 2011).

101. Commissioners

| 0 | 7,87.65 | | | |
|---|---------|---------|---------|--------|
| S | 29.99 | 7,51.46 | 7,51.28 | - 0.18 |
| R | - 66.18 | | | |

Supplementary grant of ₹ 29.99 lakh obtained in March 2011 for purchases of new vehicles was unnecessary in view of the anticipated saving of ₹ 66.18 lakh.

An anticipated saving of ₹ 66.18 lakh was attributed mainly to 24 posts remaining vacant under various cadres, out of 192 sanctioned posts.

GRANT No. 005 - ADMINISTRATIVE SERVICES

Major heads: Revenue - 2052. Secretariat - General Services and

2070. Other Administrative Services

Capital - 5053. Capital Outlay on Civil Aviation

| | Cupitai S | occi. Capital Gallay | on Civil riviation | |
|---|-----------|------------------------------|-----------------------------------|----------------------|
| | | Total grant or appropriation | Actual expenditure (₹in thousand) | Excess + Saving - |
| Revenue | | | | |
| Voted | | | | |
| Original | 89,35,69 | 99,47,38 | 94,34,86 | - 5,12,52 |
| Supplementary | 10,11,69 | <i>99</i> ,47,30 | 74,34,60 | - 5,12,52 |
| Amount surrendered during the year (31 March 2011) | | | | 4,47,37 |
| Charged | | | | |
| Original | 4 | 1.07 | 1.04 | - 3 |
| Supplementary | 1,03 | 1,07 | 1,04 | - 3 |
| Amount surrendered during the year (31 March 2011) | | | | 3 |
| Capital | | | | |
| Voted | | | | |
| Original | | 5,00 | 5,00 | |
| Supplementary | 5,00 | 2,00 | 2,00 | •• |
| Amount surrendered during the year | | | | |

Notes and comments:

Revenue

Voted

- 1. In view of final saving of ₹ 5,12.52 lakh, supplementary grant of ₹ 10,11.69 lakh obtained in March 2011 for purchase of motor vehicles was excessive.
- 2. Out of final saving of ₹ 5,12.52 lakh, a sum of ₹ 65.15 lakh remained unsurrendered.
- 3. Saving occurred mainly under the following heads :-

| | Head | | Total grant | Actual expenditure (<i>₹in lakh</i>) | Excess + Saving - |
|-------|-----------------------------|----------------|-------------|--|-------------------|
| 2070. | Other Administrative Serv | ices | | | |
| 003. | Training | | | | |
| (01) | Harish Chandra Mathur Ra | ajasthan State | | | |
| | Institute of Public Adminis | stration, | | | |
| | Jaipur | | | | |
| [02] | Firm Training | | | | |
| | О | 2,50.00 | 57.96 | 57.74 | - 0.22 |
| | R | - 1,92.04 | | | |

GRANT No. 005 - (Concld.)

An anticipated saving of ₹ 1,92.04 lakh was attributed mainly to the training programme of Rajasthan Civil Services batch 2007 started delayed from 27 December 2010 as the matter was subjudice under Hon'ble High Court.

| | Head | | Total grant | Actual expenditure (₹in lakh) | Excess + Saving - |
|-------|------------------------------|-----------|-------------|-------------------------------------|-------------------|
| 2070. | Other Administrative Service | S | | | |
| 114. | Purchase and Maintenance of | • | | | |
| | Transport | | | | |
| (02) | Collection of Vehicles | | | | |
| | 0 | 23,97.54 | 21,31.45 | 21,21.80 | - 9.65 |
| | R | - 2,66.09 | , | , | 2.00 |

Reasons for the anticipated saving of $\stackrel{?}{\stackrel{?}{\sim}} 2,66.09$ lakh and final saving of $\stackrel{?}{\stackrel{?}{\sim}} 9.65$ lakh have not been intimated (August 2011).

115. Guest Houses, Government

Hostels etc.

(03) Circuit House

An anticipated saving of ₹ 1,39.38 lakh was attributed mainly to posts remaining vacant.

4. Saving mentioned in note (3) above was offset by excess expenditure, which occurred mainly under the following head:-

| Head | | | Total grant | Actual expenditure (<i>₹in lakh</i>) | Excess + Saving - |
|------|---|---------|-------------|--|----------------------|
| 114. | 2070. Other Administrative Services114. Purchase and Maintenance of Transport(05) Aeroplanes / Helicopter on rent | | | | |
| | O R | 4,90.00 | 6,19.93 | 6,19.93 | |

Additional funds of ₹ 1,29.93 lakh were provided through re-appropriation on 31 March 2011 for payment of outstanding claims of Civil Aviation Corporation limited (₹ 70.00 lakh) and to meet increased expenditure on hiring the aeroplanes/ helicopters on rent.

GRANT No. 006 - ADMINISTRATION OF JUSTICE

Major head: Revenue - 2014. Administration of Justice

| | | Total grant or appropriation | Actual expenditure (<i>₹in thousand</i>) | Excess + Saving - |
|--|------------|------------------------------|--|-------------------|
| Revenue | | | | |
| Voted | | | | |
| Original | 2,99,29,39 | 4,18,71,46 | 4,07,14,22 | - 11,57,24 |
| Supplementary | 1,19,42,07 | .,,, | , , , | ,, |
| Amount surrendered during the year (31 March 2011) | | | | 9,52,46 |
| Charged | | | | |
| Original | 40,38,67 | 48,71,39 | 46, 79, 88 | - 1,91,51 |
| Supplementary | 8,32,72 | ,,,, . | ,,,,,, | -,, -, |
| Amount surrendered during the year (31 March 2011) | | | | 1,90,88 |

Notes and comments:

Revenue

Voted

- 1. In view of final saving of ₹ 11,57.24 lakh, supplementary grant of ₹ 1,19,42.07 lakh obtained in March 2011 was excessive.
- 2. Out of final saving of ₹ 11,57.24 lakh, a sum of ₹ 2,04.78 lakh remained unsurrendered.
- 3. Saving occurred mainly under the following heads :-

| | Head | | Total grant | Actual expenditure (<i>₹in lakh</i>) | Excess + Saving - |
|-------|-------------------------------|-------------|-------------|--|----------------------|
| 2014. | Administration of Justice | | | | |
| 105. | Civil and Session Courts | | | | |
| (01) | District and Additional Distr | rict Judges | | | |
| | Courts | | | | |
| | 0 | 74,31.07 | | | |
| | S | 33,82.51 | 1,08,38.75 | 1,07,73.87 | - 64.88 |
| | R | 25.17 | | | |

Additional funds of $\stackrel{?}{_{\sim}} 25.17$ lakh were provided through re-appropriation on 31 March 2011 for payment of reimbursement claims of travelling and medical bills. However, there was final saving of $\stackrel{?}{_{\sim}} 64.88$ lakh under the head due to posts of presiding officers and other staffs in District and Additional District Judges Courts remaining vacant.

- 105. Civil and Session Courts
- (02) Civil and Additional Civil Judges' and Chief Judicial Magistrates' Courts

| O | 45,87.17 | | | |
|---|----------|----------|----------|---------|
| S | 23,00.00 | 68,88.27 | 68,38.67 | - 49.60 |
| R | 1.10 | | | |

Final saving of ₹ 49.60 lakh was due to posts of presiding officers and other staffs in Civil and Additional Civil Judges' Court remaining vacant.

GRANT No. 006 - (Contd.)

| | Head | | Total grant | Actual expenditure (₹in lakh) | Excess + Saving - |
|-------|------------------------------|-------------|-------------|-------------------------------------|-------------------|
| 2014. | Administration of Justice | | | | |
| 105. | Civil and Session Courts | | | | |
| (03) | Muncif and Judicial Magistra | ates Courts | | | |
| | 0 | 75,61.10 | | | |
| | S | 30,63.82 | 1,04,74.44 | 1,04,02.37 | - 72.07 |
| | R | - 1,50.48 | | | |

Supplementary grant of $\ge 30,63.82$ lakh obtained in March 2011 to meet expenditure on payment of arrears of Sixth Pay Commission, bonus and dearness allowance at increased rate was excessive in view of the anticipated saving and final saving under the head.

Total saving of ₹ 2,22.55 lakh (₹ 1,50.48 lakh and ₹ 72.07 lakh) was due to some posts of presiding officers and other staff remaining vacant.

- 105. Civil and Session Courts
- (09) Special Courts for Scheduled Castes and Scheduled Tribes (Atrocity Eradication)

| 0 | 4,67.90 | | | |
|---|---------|---------|---------|--------|
| S | 3,75.00 | 7,78.23 | 7,77.05 | - 1.18 |
| R | - 64.67 | | | |

Supplementary grant of ₹ 3,75.00 lakh obtained in March 2011 to meet expenditure on payment of arrears of Sixth Pay Commission, bonus and dearness allowance at increased rate was excessive in view of the anticipated saving under the head.

Reasons for the anticipated saving of ₹ 64.67 lakh have not been intimated (August 2011).

- 105. Civil and Session Courts
- (17) Village Court

An anticipated of $\ge 2,83.77$ lakh was attributed mainly to non-posting of judicial officers and staff in 10 Village Courts.

- 105. Civil and Session Courts
- (18) Various schemes under the recommendations of XIII Finance Commission
- [02] Lok Adalat

Supplementary grant of $\ge 2,11.10$ lakh obtained in March 2011 for establishing the Lok Adalat's was excessive in view of the anticipated saving under the head.

Reasons for the anticipated saving of ₹ 1,06.38 lakh have not been intimated (August 2011).

GRANT No. 006 - (Concld.)

| Head | | | Total grant | Actual expenditure (<i>₹in lakh</i>) | Excess + Saving - |
|------|---|-----------|-------------|--|-------------------|
| 114. | Administration of Justice Legal Advisers and Counsels Through the Law Departmen | | | | |
| | O | 17,78.29 | 15,87.87 | 15,91.53 | + 3.66 |
| | R | - 1,90.42 | | | |

An anticipated saving of ₹ 1,90.42 lakh was attributed mainly to 84 posts of subordinates remaining vacant and less increase in fees of advisers than originally estimated.

- 114. Legal Advisers and Counsels
- (02) Through the Home Department
- [01] Prosecution Staff

| O | 41,06.32 | | | |
|---|-----------|----------|----------|--------|
| S | 2,61.55 | 41,69.11 | 41,68.78 | - 0.33 |
| R | - 1,98.76 | | | |

Supplementary grant of $\stackrel{?}{\underset{?}{?}}$ 2,61.55 lakh obtained in March 2011 to meet expenditure on payment of arrears of Sixth Pay Commission, bonus and dearness allowance at increased rate was excessive in view of anticipated saving under the head.

An anticipated saving of ₹ 1,98.76 lakh was attributed mainly to posts remaining vacant.

Charged

- 1. In view of final saving of ₹ 1,91.51 lakh, supplementary appropriation of ₹ 8,32.72 lakh obtained in March 2011 was excessive.
- 2. Saving occurred mainly under the following head:-

| Head | | Total appropriation | Actual expenditure (₹in lakh) | Excess + Saving - |
|---|----------------------------------|------------------------|-------------------------------------|----------------------|
| 2014. Administration of Justice102. High Courts(01) High Court Administration | | | | |
| O S R | 40,38.64 6,91.85 - 1,43.21 | 45,87.28 | 45,86.68 | - 0.60 |

Supplementary appropriation of ₹ 6,91.85 lakh obtained in March 2011 to meet expenditure on payment of arrears of Sixth Pay Commission, bonus and dearness allowance at increased rate was excessive in view of anticipated saving under the head.

An anticipated saving of ₹ 1,43.21 lakh was attributed mainly to posts of Hon'ble Judges and some judicial staff remaining vacant and less tour programmes conducted in the state interest.

GRANT No. 007 - ELECTIONS

Major heads: Revenue - 2015. Elections and

2515. Other Rural Development

Programmes

| | | Total grant or appropriation | Actual expenditure (₹in thousand) | Excess + Saving - |
|---|----------|------------------------------|-----------------------------------|-------------------|
| Revenue | | | | |
| Voted | | | | |
| Original | 30,36,94 | 41,81,95 | 40,43,27 | - 1,38,68 |
| Supplementary | 11,45,01 | , , | , , | , , |
| Amount surrendered during the year (31 March 2011) | | | | 1,53,53 |
| Charged | | | | |
| Original | 2 | 2 | | - 2 |
| Supplementary | | | | |
| Amount surrendered during the year (31 March 2011) | | | | 2 |

Notes and comments:

Revenue

Voted

- 1. In view of final saving of ₹ 1,38.68 lakh, supplementary grant of ₹ 11,45.01 lakh obtained in March 2011 mainly to meet expenditure on payment of increased honorarium to block level officers by the Election Commission and payment of outstanding liabilities of Panchayat elections was excessive.
- 2. In the context of final saving of ₹ 1,38.68 lakh, the surrender of ₹ 1,53.53 lakh was excessive resulting in excess expenditure under heads "2015-102- Electoral Officers (₹ 8.20 lakh)" and "103- Preparation and Printing of Electoral Rolls (₹ 14.82 lakh)".
- 3. Saving occurred mainly under the following heads:-

| Head | | Total grant | Actual expenditure (₹in lakh) | Excess + Saving - |
|---------------------------------|-----------|-------------|-------------------------------------|-------------------|
| Elections Electoral Officers | | | | |
| O | 13,38.49 | 12,33.82 | 12,42.02 | + 8.20 |
| R | - 1,04.67 | 12,33.02 | 12,42.02 | ⊤ 6.20 |

An anticipated saving of \ge 1,04.67 lakh was attributed mainly to posts of officers and other staff remaining vacant.

Reasons for the final excess of ₹ 8.20 lakh have not been intimated (August 2011).

GRANT No. 007 - (Concld.)

| | Head | | Total grant | Actual expenditure (₹in lakh) | Excess + Saving - |
|--------------|--|-------------------------------|-------------|-------------------------------------|----------------------|
| 800. (01) | Other Rural Development F Other expenditure Expenditure on Panchayat I General Election | | | | |
| | O S R | 2,50.00 4,27.15 - 60.15 | 6,17.00 | 6,12.57 | - 4.43 |

An anticipated saving of $\stackrel{?}{\stackrel{?}{\sim}} 60.15$ lakh was attributed to pending claims of personnel died while on election duty.

Reasons for the final saving of ₹ 4.43 lakh have not been intimated (August 2011).

GRANT No. 008 - REVENUE

Major heads: Revenue - 2029. Land Revenue and

2052. Secretariat-General Services

| | | Total grant or appropriation | Actual expenditure (₹in thousand) | Excess + Saving - |
|---|------------|------------------------------|---|-------------------|
| Revenue | | | | |
| Voted | | | | |
| Original | 5,63,22,74 | 5,63,22,74 | 3,92,45,35 | - 1,70,77,39 |
| Supplementary | | , , , | , , , | , , , |
| Amount surrendered during the year (31 March 2011) | | | | 1,70,17,16 |
| Charged | | | | |
| Original | 3 | 1,67 | 1,65 | - 2 |
| Supplementary | 1,64 | | | |
| Amount surrendered during the year (31 March 2011) | | | | 2 |

Notes and comments:

Revenue

Voted

- 1. Out of final saving of ₹ 1,70,77.39 lakh, a sum of ₹ 60.23 lakh remained unsurrendered.
- 2. Saving occurred mainly under the following heads :-

| | Head | | Total grant | Actual expenditure (₹in lakh) | Excess + Saving - |
|------|---|----------|-------------|-------------------------------------|----------------------|
| 102. | Land Revenue Survey and Settlement Op Head office Staff | erations | | | |
| | O | 4,38.97 | 3,88.74 | 3,88.44 | - 0.30 |
| | R | - 50.23 | 2,0017 | 2,001.1 | 0.00 |

An anticipated saving of ₹ 50.23 lakh was attributed mainly to posts remaining vacant and less man power engaged on contract basis.

102. Survey and Settlement Operations

(02) District Staff

An anticipated saving of \ge 6,73.51 lakh was attributed mainly to (i) non-receipt of sanction for fulfil the vacant posts of land measurement, (ii) non-conducting of survey and settlement work at prescribed standards because mostly staff were busy in census/ election/ watching of distribution of food material work and (iii) late receipt of sanction for deputing the guards on contract basis in the department.

GRANT No. 008 - (Contd.)

| | Head | | Total grant | Actual expenditure (₹in lakh) | Excess + Saving - |
|------|--|------------|-------------|-------------------------------------|----------------------|
| 103. | Land Revenue Land Records District expenditure | | | | |
| | 0 | 3,62,07.79 | 3,20,23.90 | 3,19,61.71 | - 62.19 |
| | R | - 41,83.89 | , , | , , | |

Total saving of ₹ 42,46.08 lakh (₹ 41,83.89 lakh and ₹ 62.19 lakh) was attributed mainly to 3960 posts remaining vacant against 14233 sanctioned posts under various cadres and reduction in plan ceiling of modernisation of Revenue administration.

- 103. Land Records
- (03) Training School
- [03] Revenue Research and Training Institute, Ajmer

An anticipated saving of $\stackrel{?}{\stackrel{?}{?}}$ 1,01.52 lakh was attributed mainly to late starting of infrastructural/institutional training programme of 100 newly appointed Nayab Tahasildars which resulted in less expenditure incurred on scholarships.

Reasons for the final excess of ₹ 2.14 lakh have not been intimated (August 2011).

- 103. Land Records
- (04) Land Record Improvement Scheme (through the Land Settlement Commissioner)
- [02] Modernisation of Land Settlement

Department (50:50)

Entire provision of $\stackrel{?}{\stackrel{?}{?}}$ 99,70.10 lakh was surrendered ($\stackrel{?}{\stackrel{?}{?}}$ 96,85.81 lakh) and re-appropriated to other heads

(₹ 2,84.29 lakh) on 31 March 2011 due to non-posting of state level consultant in the department resulting in non-conducting of survey work under N. L. R. M. P. Scheme.

- 103. Land Records
- (07) Computerisation of Land Record under Pilot Project

Entire provision of ₹ 18,13.96 lakh was surrendered on 31 March 2011 due to reduction in plan ceiling under the N. L. R. M. P. Scheme.

GRANT No. 008 - (Concld.)

| | | Total grant | Actual expenditure (₹in lakh) | Excess + Saving - |
|---|---|---|--|--|
| Secretariat-General Services Board of Revenue Board and their establishment | : | | | |
| 0 | 14,49.22 | 12,35.99 | 12,33.87 | - 2.12 |
| | Board of Revenue Board and their establishment | Board of Revenue Board and their establishment O 14,49.22 | Secretariat-General Services Board of Revenue Board and their establishment O 14,49.22 12,35.99 | expenditure (₹in lakh) Secretariat-General Services Board of Revenue Board and their establishment O 14,49.22 12,35.99 12,33.87 |

An anticipated saving of \ge 2,13.23 lakh was attributed mainly to 73 posts remaining vacant against the 371 sanctioned posts under various cadres.

- 099. Board of Revenue
- (02) Revenue Appellate Officer

An anticipated saving of ₹ 52.30 lakh was attributed mainly to posts remaining vacant.

Reasons for the final excess of ₹ 3.84 lakh have not been intimated (August 2011).

GRANT No. 009 - FOREST

Major heads: Revenue - 2406. Forestry and Wild Life

Capital - 4406. Capital Outlay on Forestry and Wild Life

| | cupium 11000 cupium cutung on 10100019 umu 1111 mm | | | |
|---|--|------------------------------|-----------------------------------|-------------------|
| | | Total grant or appropriation | Actual expenditure (₹in thousand) | Excess + Saving - |
| Revenue | | | | |
| Voted | | | | |
| Original | 4,17,14,20 67,73,66 | 4,84,87,86 | 4,18,84,62 | - 66,03,24 |
| Supplementary | 67,73,66 | 1,01,07,00 | 1,10,01,02 | 00,03,21 |
| Amount surrendered during the year (31 March 2011) | | | | 66,32,32 |
| Charged | | | | |
| Original | 20,00 | 20,00 | 15,53 | - 4,47 |
| Supplementary | | | , | -, -, |
| Amount surrendered during the year (31 March 2011) | | | | 4,41 |
| Capital | | | | |
| Voted | | | | |
| Original | 72,69,17 | 72,69,18 | 23,25,63 | - 49,43,55 |
| Supplementary | 1 | ,2,0,,10 | 25,25,05 | 15, 15,55 |
| Amount surrendered during the year (31 March 2011) | | | | 49,79,06 |

Notes and comments:

Revenue

Voted

- 1. In view of final saving of ₹ 66,03.24 lakh, supplementary grant of ₹ 67,73.66 lakh obtained in March 2011 was excessive.
- 2. In the context of final saving of ₹ 66,03.24 lakh, the surrender of ₹ 66,32.32 lakh was excessive.
- 3. Saving occurred mainly under the following heads:-

| | Head | | Total grant | Actual expenditure (₹in lakh) | Excess + Saving - |
|-------------|--|-------------------------------------|-------------|-------------------------------------|----------------------|
| 01. 001. | Forestry and Wild Life Forestry Direction and Administrati Subordinate and expert sta | | | | |
| | O S R | 2,68,21.97 3,20.00 - 14,27.43 | 2,57,14.54 | 2,57,81.50 | + 66.96 |

GRANT No. 009 - (Contd.)

Supplementary grant of ₹ 3,20.00 lakh obtained in March 2011 for payment of arrears of dearness allowance and other arrears to work charged employees was unnecessary in view of anticipated saving under the head.

An anticipated saving of ₹ 14,27.43 lakh was attributed mainly to posts remaining vacant and delay in appointment of contract personnels.

Reasons for the final excess of ₹ 66.96 lakh have not been intimated (August 2011).

| | Head | | Total grant | Actual expenditure (<i>₹in lakh</i>) | Excess + Saving - |
|-------|---------------------------|----------------|-------------|--|----------------------|
| 2406. | Forestry and Wild Life | | | | |
| 01. | Forestry | | | | |
| 101. | Forest Conservation, D | evelopment and | | | |
| | Regeneration | | | | |
| (11) | Integrated Forest Protect | ction Scheme | | | |
| | (1:3) | | | | |
| | 0 | 3,00.01 | | | |
| | | , | 1,23.20 | 1,21.70 | - 1.50 |
| | R | - 1,76.81 | | · | |

Provision of $\ge 3,00.01$ lakh was estimated for forests protection works in anticipation of funds received from the Government of India. However, due to less receipt of funds from the Government of India there was an anticipated saving of $\ge 1,76.81$ lakh under the head.

- 01. Forestry
- 101. Forest Conservation, Development and Regeneration
- (12) Fuel and Charcoal Trade Scheme

An anticipated saving of ₹ 1,09.89 lakh was attributed mainly to less transportation of wood.

- 01. Forestry
- 101. Forest Conservation, Development and Regeneration
- (17) Conservation of forestry under the recommendations of XIII Finance Commission

Provision of ₹ 2,25.71 lakh was surrendered on 31 March 2011 due to less expenditure on maintenance.

Reasons for the final excess of ₹ 11.79 lakh have not been intimated (August 2011).

- 02. Environmental Forestry and Wild Life
- 110. Wild Life Preservation
- (01) Tiger Project, Ranthambhore

| O | 42,10.00 | | | |
|---|------------|----------|----------|--------|
| S | 27,02.83 | 43,63.36 | 43,73.10 | + 9.74 |
| R | - 25,49.47 | | | |

GRANT No. 009 - (Contd.)

Provision of $\ref{4}$ 42,10.00 lakh was estimated for the development, maintenance and protection of habitat. Further, supplementary grant of $\ref{2}$ 27,02.83 lakh obtained in March 2011 in anticipation of receipt of sanction for repatriation of villages and annual work plan of project from the Government of India was excessive in view of anticipated saving under the head.

An anticipated saving of ₹ 25,49.47 lakh was attributed to less receipt of sanction from the Government of India.

Reasons for the final excess of ₹ 9.74 lakh have not been intimated (August 2011).

| | Head | | Total grant | Actual expenditure (<i>₹in lakh</i>) | Excess + Saving - |
|-------|---------------------------|--------------|-------------|--|----------------------|
| 2406. | Forestry and Wild Life | | | | |
| 02. | Environmental Forestry ar | nd Wild Life | | | |
| 110. | Wild Life Preservation | | | | |
| (02) | Tiger Project, Sariska | | | | |
| | 0 | 3,40.00 | | | |
| | S | 25,81.64 | 14,11.90 | 14,11.79 | - 0.11 |
| | R | - 15,09.74 | | | |

Provision of \ge 3,40.00 lakh was estimated for maintenance, improvement and protection of habitat in the Tiger Project, Sariska. Further, supplementary grant of \ge 25,81.64 lakh obtained in March 2011 in anticipation of receipt of sanction for repatriation of villages and annual work plan of project from the Government of India was excessive in view of anticipated saving under the head. An anticipated saving of \ge 15,09.74 lakh was due to non-receipt of sanction from the Government of India.

- 02. Environmental Forestry and Wild Life
- 110. Wild Life Preservation
- (03) Maintenance of Forest Areas

Reasons for the anticipated saving of $\stackrel{?}{\underset{?}{?}}$ 2,70.23 lakh and final excess of $\stackrel{?}{\underset{?}{?}}$ 4.08 lakh have not been intimated (August 2011).

- 02. Environmental Forestry and Wild Life
- 110. Wild Life Preservation
- (04) Development of Ghana Bird Sanctuary

- 02. Environmental Forestry and Wild Life
- 110. Wild Life Preservation
- (05) Development of National Desert Park

Provision of ₹ 90.00 lakh was estimated to develop and maintain the National Desert Park. However, due to less receipt of funds from the Government of India there was an anticipated saving of ₹ 55.68 lakh.

GRANT No. 009 - (Contd.)

| | Head | | Total grant | Actual expenditure (<i>₹in lakh</i>) | Excess + Saving - |
|-------|---|----------|-------------|--|-------------------|
| 2406. | Forestry and Wild Life | | | | |
| 02. | 2. Environmental Forestry and Wild Life | | | | |
| 112. | 12. Public Garden | | | | |
| (01) | Through the agency of Publi | ic Works | | | |
| | Department | | | | |
| | 0 | 13,92.82 | | | |
| | | , | 12,93.34 | 12,61.35 | - 31.99 |
| | R | - 99.48 | | · | |

An anticipated saving of ₹ 99.48 lakh was attributed mainly to posts remaining vacant.

Reasons for the final saving of ₹ 31.99 lakh have not been intimated (August 2011).

Capital

Voted

- 1. In the context of final saving of ₹ 49,43.55 lakh, the surrender of ₹ 49,79.06 lakh was excessive.
- 2. Persistent savings were noticed during the years 2006-07, 2007-08, 2008-09, 2009-10 and 2010-11 to the extent of ₹ 5,94.77 lakh, ₹ 1,03.37 lakh, ₹ 35,16.69 lakh, ₹ 59,29.99 lakh and ₹ 49,43.55 lakh respectively ranging from 4.02 *percent* to 68.01 *percent* of the total budget under the Grant. The reasons for the persistent saving over these years were stated to be the less receipt of funds from the Government of India and reduction in annual plan outlay.
- 3. Saving occurred mainly under the following heads: -

| | Head | | Total grant | Actual expenditure (₹in lakh) | Excess + Saving - |
|-------|-----------------------------|------------|-------------|-------------------------------------|-------------------|
| 4406. | Capital Outlay on Forestry | and and | | | |
| | Wild Life | | | | |
| 01. | Forestry | | | | |
| 800. | Other expenditure | | | | |
| (02) | Different Projects for Fore | est/ CAMPA | | | |
| | 0 | 1,30.00 | | | |
| | | | 29.46 | 77.48 | + 48.02 |
| | R | - 1,00.54 | | | |

Provision of ₹ 1,30.00 lakh was estimated for deposition of amount of NPV etc. in CAMPA fund due to diversion of forestlend to other departments. However, due to reduction in plan ceiling, an anticipated saving of ₹ 1,00.54 lakh was surrendered on 31 March 2011.

Reasons for the final excess of ₹ 48.02 lakh have not been intimated (August 2011).

- 02. Environmental Forestry and Wild Life
- 110. Wild Life
- (04) Development of Kevladev National Park

Provision of ₹ 30,00.00 lakh was estimated for construction of Goverdhan Drain to supply water to Kevladev National Park. However, due to reduction in plan ceiling, the entire provision of ₹ 30,00.00 lakh was surrendered (₹ 24,20.71 lakh) and re-appropriated to other heads (₹ 5,79.29 lakh) on 31 March 2011.

GRANT No. 009 - (Concld.)

| | Head | | Total grant | Actual expenditure (₹in lakh) | Excess + Saving - |
|-------|------------------------------|-------------|-------------|-------------------------------------|----------------------|
| 4406. | Capital Outlay on Forestry a | nd | | | |
| | Wild Life | | | | |
| 02. | Environmental Forestry and | | | | |
| 110. | Wild Life | | | | |
| (05) | Water Conservation Project | financed by | | | |
| | NABARD | - | | | |
| | O | 25,00.00 | 78.12 | 77.23 | - 0.89 |
| | R | - 24,21.88 | | - | |

Provision of ₹ 25,00.00 lakh was estimated to develop the National Desert Park. However, due to reduction in plan ceiling, the provision of ₹ 24,21.88 lakh was surrendered on 31 March 2011.

4. Saving mentioned in note (3) above was offset by excess expenditure, which occurred mainly under the following head: -

| | Head | | Total grant | Actual expenditure (₹in lakh) | Excess + Saving - | |
|-------|--------------------------------|----------|-------------|-------------------------------|----------------------|--|
| 4406. | Capital Outlay on Forestry an | d | | | | |
| | Wild Life | | | | | |
| 01. | . Forestry | | | | | |
| 101. | Forest Conservation, Develop | ment and | | | | |
| | Regeneration | | | | | |
| (01) | Re-afforestation of degraded t | Forests | | | | |
| | 0 | 0.01 | 2,69.36 | 2,71.80 | + 2.44 | |
| | R | 2,69.35 | 2,07.50 | 2,71.00 | . 2.77 | |

A token provision of $\stackrel{?}{\stackrel{?}{?}}$ 0.01 lakh was estimated initially for rehabilitation of degraded forests which was further increased by $\stackrel{?}{\stackrel{?}{?}}$ 2,69.35 lakh through re-appropriation on 31 March 2011 due to increase in plan ceiling.

GRANT No. 010 - MISCELLANEOUS GENERAL SERVICES

Major head: Revenue - 2075. Miscellaneous General Services

| | | Total grant | Actual expenditure (<i>₹in thousand</i>) | Excess + Saving - |
|--|----------|-------------|--|-------------------|
| Revenue | | | | |
| Voted | | | | |
| Original | 30,90,71 | 38,03,92 | 37,96,86 | - 7,06 |
| Supplementary | 7,13,21 | 20,02,72 | 27,70,00 | 7,00 |
| Amount surrendered during the year (31 March 2011) | | | | 6,90 |

GRANT No. 011 - MISCELLANEOUS SOCIAL SERVICES

Major heads: Revenue - 2250. Other Social Services,

3425. Other Scientific Research and 3435. Ecology and Environment

Capital - 4250. Capital Outlay on Other Social Services and

5425. Capital Outlay on Other Scientific and

Environmental Research

| | | Total grant or appropriation | Actual expenditure (₹in thousand) | Excess + Saving - |
|--|----------|------------------------------|-----------------------------------|----------------------|
| Revenue | | | | |
| Voted | | | | |
| Original | 23,55,26 | 22.66.71 | 21.56.02 | 2 00 00 |
| Supplementary | 10,11,45 | 33,66,71 | 31,56,83 | - 2,09,88 |
| Amount surrendered during the year (31 March 2011) | | | | 1,85,23 |
| Charged | | | | |
| Original | 3 | 1,54 | 1,51 | - 3 |
| Supplementary | 1,51 | 1,54 | 1,31 | - 3 |
| Amount surrendered during the year (31 March 2011) | | | | 2 |
| Capital | | | | |
| Voted | | | | |
| Original | 2,75,00 | 6,32,59 | 5,72,96 | - 59,63 |
| Supplementary | 3,57,59 | 0,32,39 | 3,72,90 | - 39,03 |
| Amount surrendered during the year (31 March 2011) | | | | 59,00 |

Notes and comments:

Revenue

Voted

- 1. In view of final saving of ₹ 2,09.88 lakh, supplementary grant of ₹ 10,11.45 lakh obtained in March 2011 mainly for release of grants for *National Lake Conservation Scheme* and *National River Conservation Scheme* was excessive.
- 2. Out of final saving of ₹ 2,09.88 lakh, a sum of ₹ 24.65 lakh remained unsurrendered.

GRANT No. 011 - (Concld.)

3. Saving occurred mainly under the following heads:-

| | Head | | Total grant | Actual expenditure (<i>₹in lakh</i>) | Excess + Saving - |
|------|--|-----------|-------------|--|-------------------|
| | Other Scientific Research Survey of India | | | | |
| | Other expenditure | | | | |
| (01) | Science and Technology | | | | |
| | 0 | 8,89.94 | | | |
| | S | 0.01 | 7,30.13 | 7,28.72 | - 1.41 |
| | R | - 1,59.82 | | | |

An anticipated saving of ₹ 1,59.82 lakh was attributed mainly to posts remaining vacant and less receipt of funds from the Government of India.

Capital

Voted

- 1. In view of final saving of ₹ 59.63 lakh, supplementary grant of ₹ 3,57.59 lakh obtained in March 2011 was excessive.
- 2. Saving occurred mainly under the following head:-

| | Head | | Total grant | Actual expenditure (<i>₹in lakh</i>) | Excess + Saving - |
|-------|-------------------------------|------------|-------------|--|----------------------|
| 4250. | Capital Outlay on Other Socia | l Services | | | |
| 800. | Other expenditure | | | | |
| (01) | Facilities to Pilgrims | | | | |
| [01] | Through the Religious Town | | | | |
| | Development Committee | | | | |
| | 0 | 1,25.00 | | | |
| | S | 3,57.59 | 4,40.91 | 4,40.28 | - 0.63 |
| | R | - 41.68 | | | |

Supplementary grant of ₹ 3,57.59 lakh obtained in March 2011 for increase in state share under the scheme was excessive in view of the anticipated saving under the head.

Reasons for the anticipated saving of ₹ 41.68 lakh have not been intimated (August 2011).

GRANT No. 012 - OTHER TAXES

Major heads: Revenue - 2030. Stamps and Registration,

2041. Taxes on Vehicles,

2045. Other Taxes and Duties on

Commodities and Services and

3055. Road Transport

| | | Total grant or appropriation | Actual expenditure (<i>₹in thousand</i>) | Excess + Saving - |
|--|------------|------------------------------|--|----------------------|
| Revenue | | | | |
| Voted | | | | |
| Original | 1,17,86,70 | 1,73,20,20 | 1,51,53,16 | - 21,67,04 |
| Supplementary | 55,33,50 | -,,, | _,,_ ,_ , | ,,,,,, |
| Amount surrendered during the year (31 March 2011) | | | | 19,06,99 |
| Charged | | | | |
| Original | 3 | 3 | | - 3 |
| Supplementary | | 3 | •• | - 3 |
| Amount surrendered during the year (31 March 2011) | | | | 3 |

Notes and comments:

Revenue

Voted

- 1. In view of final saving of ₹ 21,67.04 lakh, supplementary grant of ₹ 55,33.50 lakh obtained in March 2011 was excessive.
- 2. Out of final saving of ₹ 21,67.04 lakh, a sum of ₹ 2,60.05 lakh remained unsurrendered.
- 3. Saving occurred mainly under the following heads :-

| | Head | | Total grant | Actual expenditure (<i>₹in lakh</i>) | Excess + Saving - |
|-----|--|----------|-------------|--|-------------------|
| 02. | Stamps and Registration Stamps- Non Judicial Costs of Stamps | | | | |
| | O | 11,00.00 | 10,49.24 | 10,49.24 | |
| | R | - 50.76 | , | , | |

Provision of ₹ 50.76 lakh was surrendered on 31 March 2011 due to non-receipt of bill of printing of stamps from Central Press, Nasik

- 03. Registration
- 001. Direction and Administration
- (02) District Organisation

| O | 15,04.81 | | | |
|---|-----------|----------|----------|--------|
| | | 13,69.42 | 13,68.29 | - 1.13 |
| R | - 1,35.39 | | | |

An anticipated saving of ₹ 1,35.39 lakh was attributed to posts remaining vacant.

GRANT No. 012 - (Contd.)

| | Head | | Total grant | Actual expenditure (<i>₹in lakh</i>) | Excess + Saving - |
|-------|----------------------------|-----------|-------------|--|-------------------|
| 2041. | Taxes on Vehicles | | | | |
| 101. | Collection Charges | | | | |
| (01) | Regional Transport Officer | | | | |
| | 0 | 36,58.95 | | | |
| | S | 11,34.33 | 39,33.06 | 38,52.70 | - 80.36 |
| | R | - 8,60.22 | | | |

Supplementary grant of ₹ 11,34.33 lakh obtained in March 2011 was excessive in view of anticipated saving and final saving under the head.

An anticipated saving of $\stackrel{?}{\underset{?}{?}}$ 8,60.22 lakh was attributed mainly to (i) non-drawal of arrears on account of selection grade pay by the officers of Transport Department, (ii) non-supply of interceptor, breath analiser and A.C. in time by the suppliers and (iii) non-receipt of sanction for advance payment for 283 information assistants from the Finance Department.

Reasons for the final saving of ₹ 80.36 lakh have not been intimated (August 2011).

- 102. Inspection of Motor Vehicles
- (01) Add- Share of expenditure transferred from 101- Collection Charges

| O | 7,31.79 | | | |
|---|---------|---------|---------|-----------|
| S | 2,31.04 | 9,83.27 | 7,70.54 | - 2,12.73 |
| R | 20.44 | | | |

Supplementary grant of $\stackrel{?}{\underset{?}{?}}$ 2,31.04 lakh obtained in March 2011 and additional funds of $\stackrel{?}{\underset{?}{?}}$ 20.44 lakh provided through re-appropriation on 31 March 2011 for adjustment of collection charges was excessive in view of final saving.

Reasons for the final saving of $\ge 2,12.73$ lake have not been intimated (August 2011).

2045. Other Taxes and Duties on

Commodities

and Services

- 103. Collection Charges- Electricity Duty
- (02) Divisional Staff

An anticipated saving of $\stackrel{?}{\stackrel{?}{$\sim}}$ 80.19 lakh was attributed mainly to posts of assistants/ junior electric inspectors remaining vacant

- 103. Collection Charges- Electricity Duty
- (03) Proportionate Expenditure of joint establishment transferred from Major Head 2040-Sales Tax

Provision of ₹ 91.93 lakh was surrendered on 31 March 2011 due to less expenditure on joint establishment resulted in less adjustment of proportionate expenditure.

GRANT No. 012 - (Concld.)

| | Head | | Total grant | Actual expenditure (<i>₹in lakh</i>) | Excess + Saving - |
|------|-----------------------------|-------------|-------------|--|-------------------|
| 3055 | Road Transport | | | | |
| 800. | Other expenditure | | | | |
| (05) | Reimbursement of difference | e amount of | | | |
| | VAT on Diesel | | | | |
| | 0 | 10,00.00 | | | |
| | S | 12,68.00 | 12,23.59 | 12,23.59 | |
| | R | - 10,44.41 | | | |

Supplementary grant of ₹ 12,68.00 lakh obtained in March 2011 for reimbursement of difference amount of VAT on Diesel in road transport was excessive in view of anticipated saving under the head.

An anticipated saving of ₹ 10,44.41 lakh was attributed to less release of grants.

4. Saving mentioned in note (3) above was offset by excess expenditure which occurred mainly under the following heads: -

| | Head | | Total grant | Actual expenditure (<i>₹in lakh</i>) | Excess + Saving - |
|------|---|-----------------------------|------------------------|--|-------------------|
| 02. | Stamps and Registration Stamps- Non Judicial Expenses on Sale of Stamps | | | | |
| | O S R | 4,00.00 1,00.00 10.00 | 5,10.00 | 5,40.71 | + 30.71 |
| 3055 | Reasons for the final excess of Road Transport | of ₹ 30.71 lakh h | ave not been intimated | l (August 2011). | |

3055 Road Transport

800. Other expenditure

(01) Grants-in-aid for the reimbursement of amount of free/ concessional travels in buses of RSRTC

| O | 10,00.00 | | | |
|---|----------|----------|----------|--|
| S | 24,65.27 | 37,59.39 | 37,59.39 | |
| R | 2,94.12 | | | |

Supplementary grant of ₹ 24,65.27 lakh obtained in March 2011 for reimbursement of amount of free/ concessional travels in buses of RSRTC. Further, funds were increased by ₹ 2,94.12 lakh through re-appropriation on 31 March 2011 due to release of more grants.

GRANT No. 013 - EXCISE

Major heads: Revenue - 2039. State Excise

Capital - 5465. Investment in General Financial and

Trading Institutions

| | | Total grant or appropriation | Actual expenditure (<i>₹in thousand</i>) | Excess + Saving - |
|--|------------|------------------------------|--|--|
| Revenue | | | | |
| Voted | | | | |
| Original | 1,10,74,98 | | | |
| Supplementary | 2,83,61 | 1,13,58,59 | 92,14,45 | - 21,44,14 |
| Amount surrendered during the year (31 March 2011) | | | | 22,02,59 |
| Charged | | | | |
| Original | 1 | | | |
| Supplementary | 28,32 | 28,33 | 28,88 (Exc | + 55 ess ₹ 54 ,78 3) |
| Amount surrendered during the year (31 March 2011) | | | | 1 |
| Capital | | | | |
| Voted | | | | |
| Original | 1 | | | |
| Supplementary | | 1 | | - 1 |
| Amount surrendered during the year (31 March 2011) | | | | 1 |

Notes and comments:

Revenue

Voted

- 1. Supplementary grant of $\stackrel{?}{}$ 2,83.61 lakh obtained in March 2011 was unnecessary as the actual expenditure was even less than the original budget estimates.
- 2. In the context of final saving of ₹ 21,44.14 lakh, the surrender of ₹ 22,02.59 lakh was excessive resulted in an excess expenditure occurred under heads "2039-001(02) Preventive Force (₹ 30.39 lakh) and 001(03) Other establishment (₹ 29.81 lakh)".
- 3. Saving occurred mainly under the following heads :-

| | Head | | Total grant | Actual expenditure (₹in lakh) | Excess + Saving - |
|------|---|----------------------------------|-------------|-------------------------------|----------------------|
| 001. | State Excise Direction and Administration Other establishment | 1 | | | |
| | O S R | 25,50.30 1,49.97 - 1,36.79 | 25,63.48 | 25,93.29 | + 29.81 |

GRANT No. 013 - (Concld.)

Supplementary grant of $\stackrel{?}{\underset{?}{?}}$ 1,49.97 lakh obtained in March 2011 was excessive in view of anticipated saving under the head.

Reasons for the anticipated saving of $\ge 1,36.79$ lakh and final excess of ≥ 29.81 lakh have not been intimated (August 2011).

| | Head | | Total grant | Actual expenditure (₹in lakh) | Excess + Saving - |
|------|---|------------|-------------|-------------------------------------|----------------------|
| 800. | State Excise Other expenditure Navjeevan Yojana | | | | |
| | 0 | 25,00.00 | 4,68.50 | 4,68.58 | + 0.08 |
| | R | - 20,31.50 | | | |

Reasons for the anticipated saving of ₹ 20,31.50 lakh have not been intimated (August 2011).

Charged

1. The expenditure exceeded the appropriation by ₹ 54,783 which requires regularisation. The excess expenditure occurred under head 2039-001(01) Head Office (Provision: ₹ 28.32 lakh; Expenditure: ₹ 28.88 lakh).

GRANT No. 014 - SALES TAX

Major head: Revenue - 2040. Taxes on Sales, Trade etc.

| • | | • | | | |
|--|------------|------------------------------|-----------------------------------|----------------------|--|
| | | Total grant or appropriation | Actual expenditure (₹in thousand) | Excess + Saving - | |
| Revenue | | | | | |
| Voted | | | | | |
| Original | 1,38,50,17 | 2,40,90,10 | 2,31,44,33 | - 9,45,77 | |
| Supplementary | 1,02,39,93 | _,,, | _,,, | -,, | |
| Amount surrendered during the year (31 March 2011) | | | | 9,82,42 | |
| Charged | | | | | |
| Original | 2 | 53 | 50 | - <i>3</i> | |
| Supplementary | 51 | | | | |
| Amount surrendered during the year (31 March 2011) | | | | 2 | |

Notes and comments:

Revenue

Voted

- 1. In view of final saving of ₹ 9,45.77 lakh, supplementary grant of ₹ 1,02,39.93 lakh obtained in March 2011 was excessive.
- 2. In the context of final saving of ₹ 9,45.77 lakh, the surrender of ₹ 9,82.42 lakh was excessive resulting in excess expenditure incurred under heads "2040-001(02) Divisional staff (₹ 13.06 lakh)", "101(02) Other District Executive staff (₹ 13.61 lakh)" and "101(04) Expenditure on collection of tax on contract basis (₹ 10.09 lakh)".
- 3. Persistent savings were noticed during the years 2006-07, 2007-08, 2008-09, 2009-10 and 2010-11 to the extent of ₹ 9,76.13 lakh, ₹ 18,38.07 lakh, ₹ 47,07.53 lakh ₹ 13,94.89 lakh and ₹ 9,45.77 lakh respectively ranging from 3.93 *percent* to 20.17 *percent* of the total budget under the Grant. Reasons for the persistent savings over these years were stated to be due to posts remaining vacant and reduction in plan ceiling.
- 4. Saving occurred mainly under the following heads:-

| | Head | | Total grant | Actual expenditure (<i>₹in lakh</i>) | Excess + Saving - |
|------|--|----------|-------------|--|-------------------|
| 001. | Taxes on Sales, Trade etc. Direction and Administration Divisional Staff | ı | | | |
| | O R | 13,84.43 | 12,72.07 | 12,85.13 | + 13.06 |

An anticipated saving of ₹ 1,12.36 lakh was attributed mainly to posts remaining vacant..

Final excess of ₹ 13.06 lakh was due to salary drawn by the staff of Dy. Commissioner (Appeals) Offices under this head where as these offices has already been abolished by the State Government.

GRANT No. 014 - (Concld.)

| | Head | | Total grant | Actual expenditure (<i>₹in lakh</i>) | Excess + Saving - |
|-------|-------------------------------|-----------|-------------|--|-------------------|
| 2040. | Taxes on Sales, Trade etc. | | | | |
| | Collection Charges | | | | |
| (02) | Other District Executive Stat | f | | | |
| | 0 | 82,52.25 | | | |
| | | | 76,91.86 | 77,05.47 | + 13.61 |
| | R | - 5,60.39 | | | |

An anticipated saving of ₹ 5,60.39 lakh was attributed mainly to posts remaining vacant.

Final excess of ₹ 13.61 lakh was due to non receipt of information in time for drawal of salary by the officers posted in the month of February/ March 2011.

- 101. Collection Charges
- (04) Expenditure on collection of tax on contract basis

An anticipated saving of $\sqrt{9}$,89.35 lakh was attributed to withdrawal of all contracts from 1 January 2011 resulted in less expenditure on deduction of tax on contract.

Final excess of $\stackrel{?}{\sim}$ 10.09 lakh was due to payment of outstanding liabilities remained after withdrawal of all contracts as per the directions of the State Government.

5. Saving mentioned in note (4) above was offset by excess expenditure, which occurred mainly under the following head: -

| Head | | Total grant | Actual expenditure (<i>₹in lakh</i>) | Excess + Saving - |
|---|--------------------------------|-------------|--|-------------------|
| Taxes on Sales, Trade etc. Direction and Administration Head office | | | | |
| O S R | 13,51.63 2,21.93 6,69.44 | 22,43.00 | 22,42.91 | - 0.09 |

Additional funds of $\stackrel{?}{\stackrel{?}{\stackrel{}}{\stackrel{}}}$ 6,69.44 lakh were provided through re-appropriation on 31 March 2011 for increasing the capacity of computer server.

GRANT No. 015 - PENSIONS AND OTHER RETIREMENT BENEFITS

Major head: Revenue - 2071. Pensions and Other Retirement Benefits

| | | Total grant or appropriation | Actual expenditure (₹in thousand) | Excess + Saving - |
|--|-------------|------------------------------|-----------------------------------|----------------------|
| Revenue | | | | |
| Voted | | | | |
| Original | 49,95,33,61 | 53,47,33,61 | 51,58,98,46 | - 1,88,35,15 |
| Supplementary | 3,52,00,00 | ,,, | | _,, |
| Amount surrendered during the year (31 March 2011) | | | | 3,48,48 |
| Charged | | | | |
| Original | 80,04 | 1,20,08 | 1,22,73 | + 2,65 |
| Supplementary | 40,04 | | (Exc | cess ₹2,64,990) |
| Amount surrendered during the year | | | | |

Notes and comments:

Revenue

Voted

- 1. In view of final saving of ₹ 1,88,35.15 lakh, supplementary grant of ₹ 3,52,00.00 lakh obtained in March 2011 to meet increased expenditure on payment of arrears of pay fixation to judiciary department and dearness relief at increased rate was very excessive.
- 2. Out of final saving of ₹ 1,88,35.15 lakh, a sum of ₹ 1,84,86.67 lakh remained unsurrendered.
- 3. Saving occurred mainly under the following head:-

| | Head | | Total grant | Actual expenditure (<i>₹in lakh</i>) | Excess + Saving - | |
|-------|---|--------------|-------------|--|----------------------|--|
| 2071. | 771. Pensions and Other Retirement Benefits | | | | | |
| 01. | Civil | | | | | |
| 101. | Superannuation and Retir | ement | | | | |
| | Allowances | | | | | |
| (01) | Pensions to State employe | ees | | | | |
| | 0 | 28,00,00.00 | | | | |
| | S | 3,52,00.00 | 29,87,86.74 | 28,76,57.05 | - 1,11,29.69 | |
| | R | - 1,64,13.26 | | | | |

Supplementary grant of \gtrless 3,52,00.00 lakh obtained in March 2011 to meet increased expenditure on payment of arrears of pay fixation to judiciary department and dearness relief at increased rate. However, out of supplementary grant, an anticipated saving of \gtrless 1,64,13.26 lakh and final saving of \gtrless 1,11,29.69 lakh was due to non-finalisation of entire pension cases received during the year as 30 employees of department were deputed in census work and payment could not be made in respect of pension authorities issued in the month of March 2011.

GRANT No. 015 - (Contd.)

4. In view of final saving under the following heads, augmentation of provision through re-appropriation was excessive/ unnecessary:-

| | Head | | Total grant | Actual expenditure (₹in lakh) | Excess + Saving - |
|-----|---|------------|-------------|-------------------------------------|----------------------|
| 01. | Pensions and Other Retirer Civil Commuted value of Pensio | | | | |
| | O | 4,73,00.00 | A 77 27 66 | 4 50 25 50 | 10 12 16 |
| | R | 4,37.66 | 4,77,37.66 | 4,59,25.50 | - 18,12.16 |

Additional funds of ₹ 4,37.66 lakh were provided through re-appropriation on 31 March 2011 in anticipation of payment of commuted value of pension. However, due to non finalisation of entire pension cases received during the year as 30 employees of department were deputed in census work resulting in funds could not be utilised and there was final saving of ₹ 18,12.16 lakh remained under the head.

- 01. Civil
- 104. Gratuities
- (01) Gratuity to State employees

Additional funds of $\ge 53,31.74$ lakh were provided through re-appropriation on 31 March 2011 in anticipation of payment of gratuity. However, due to non-finalisation of entire pension cases received during the year as 30 employees of department were deputed in census work resulting in funds could not be utilised and there was final saving of $\ge 22,58.70$ lakh remained under the head.

- 01. Civil
- 105. Family Pensions

- 01. Civil
- 115. Leave Encashment Benefits

Additional funds of $\stackrel{?}{\stackrel{\checkmark}}$ 43,47.01 lakh were provided through re-appropriation on 31 March 2011 keeping in view of increased trend of monthly expenditure upto February 2011. However, due to less finalisation of retirement cases, there was final saving of $\stackrel{?}{\stackrel{\checkmark}}$ 7,24.32 lakh remained under the head.

GRANT No. 015 - (Concld.)

5. Saving mentioned in note (3 and 4) above was offset by excess expenditure, which occurred mainly under the following head:-

| | Head | | Total grant | Actual expenditure (<i>₹in lakh</i>) | Excess + Saving - |
|------|------------------------------|--------------|-------------|--|-------------------|
| 2071 | Pensions and Other Retireme | ent Benefits | | | |
| 01. | Civil | | | | |
| 110. | Pensions of Employees of Lo | ocal Bodies | | | |
| (01) | Pensions to employees of Zil | a | | | |
| | Parishads and Panchayat San | | | | |
| | 0 | 45,00.00 | | | |
| | | , l | 48,87.56 | 48,87.11 | - 0.45 |
| | R | 3,87.56 | · | • | |

Additional funds of ₹ 3,87.56 lakh were provided through re-appropriation on 31 March 2011 for payment of dearness relief at increased rate.

Charged

1 The expenditure exceeded the appropriation by ₹ 2,64,990 which requires regularisation. The excess occurred under the head 2071-01-106- Pensionery charges in respect of High Court Judges (Provision: ₹ 1,20.08 lakh; Expenditure: ₹ 1,22.73 lakh).

GRANT No. 016 - POLICE

Major heads: Revenue - 2055. Police and

2070. Other Administrative Services

Capital - 4055. Capital Outlay on Police

| | | Total grant or appropriation | Actual expenditure (₹in thousand) | Excess + Saving - |
|--|----------------------|------------------------------|---|----------------------|
| Revenue | | | | |
| Voted | | | | |
| Original | 20,86,46,02 31,68,79 | 21 10 14 01 | 20 47 02 25 | 70 21 56 |
| Supplementary | 31,68,79 | 21,18,14,81 | 20,47,93,25 | - 70,21,56 |
| Amount surrendered during the year (31 March 2011) | | | | 68,70,91 |
| Charged | | | | |
| Original | 3 | 41,78 | 41,75 | - 3 |
| Supplementary | 41,75 | 71,70 | 71,73 | - 3 |
| Amount surrendered during the year (31 March 2011) | | | | 3 |
| Capital | | | | |
| Voted | | | | |
| Original | 68,42,76 | 69,07,75 | 69,07,71 | - 4 |
| Supplementary | 64,99 | 09,07,73 | 09,07,71 | - 4 |
| Amount surrendered during the year (31 March 2011) | | | | 3 |

Notes and comments:

Revenue

Voted

- 1. Supplementary grant of ₹ 31,68.79 lakh obtained in March 2011 was unnecessary as the actual expenditure was even less than the original budget estimates.
- 2. Out of final saving of ₹ 70,21.56 lakh, a sum of ₹ 1,50.65 lakh remained unsurrendered.
- 3. Saving occurred mainly under the following heads:-

| Head | | Total grant | Actual expenditure (₹in lakh) | Excess + Saving - |
|--|------------|-------------|-------------------------------------|-------------------|
| Police Special Police Sepoy Unit | | | | |
| O | 3,39,03.00 | 3,33,77.61 | 3,33,71.12 | - 6.49 |
| R | - 5,25.39 | 5,55,77.01 | 5,55,71.12 | 0.47 |

An anticipated saving of ₹ 5,25.39 lakh was attributed mainly to posts remaining vacant.

Final saving of ₹ 6.49 lakh was due to receipt of less railway warrants in the month of March 2011.

GRANT No. 016 - (Contd.)

| | Head | | Total grant | Actual expenditure (<i>₹in lakh</i>) | Excess + Saving - |
|--------------|---|-------------|-------------|--|-------------------|
| 109. (01) | Police District Police General Police General Police (Direction) | | | | |
| | O R | 13,77,94.02 | 12,65,21.79 | 12,64,56.35 | - 65.44 |

An anticipated saving of ₹ 1,12,72.23 lakh was attributed mainly to posts remaining vacant.

Final saving of ₹ 65.44 lakh was due to less expenditure on pay and allowances and receipt of less railway warrants.

- 115. Modernisation of Police Force
- (04) Modernisation of General Police

| 0 | 0.01 | | | |
|---|-----------|----------|----------|---------|
| S | 20,81.91 | 19,65.26 | 19,17.69 | - 47.57 |
| R | - 1,16.66 | | | |

Supplementary grant of ₹ 20,81.91 lakh obtained in March 2011 in anticipation of funds received from the Government of India for modernisation of Police Force was excessive in view of the anticipated saving and final saving under the head.

Reasons for the anticipated saving of ₹ 1,16.66 lakh have not been intimated (August 2011).

Final saving of ₹ 47.57 lakh was due to cheques not encashed by the two firms.

4. Saving mentioned in note (3) above was offset by excess expenditure which occurred mainly under the following heads:-

| Head | | Total grant | Actual expenditure (₹in lakh) | Excess + Saving - |
|---|----------|-------------|-------------------------------------|----------------------|
| Police Direction and Administration Superintendence | | | | |
| 0 | 15,49.21 | 17,85.06 | 17,85.06 | |
| R | 2,35.85 | , | • | |

Additional funds of ₹ 2,35.85 lakh were provided through re-appropriation on 31 March 2011 for payment of dearness allowance at increased rate and *Rajasthan Police Hitkari Nidhi* as per the announcement in the Legislature.

- 003. Education and Training
- (01) Rajasthan Police Academy

Reasons for providing additional funds of ₹ 1,01.63 lakh through re-appropriation on 31 March 2011 have not been intimated (August 2011).

- 003. Education and Training
- (02) Police Training School

Additional funds of ₹ 89.14 lakh were provided through re-appropriation on 31 March 2011 due to meet increased expenditure on pay and allowances.

GRANT No. 016 - (Contd.)

| | Head | | Total grant | Actual expenditure (<i>₹in lakh</i>) | Excess + Saving - |
|------|---|-------------|-------------|--|-------------------|
| 101. | Police Criminal Investigation and Criminal Branch | d Vigilance | | | |
| | O | 78,55.37 | 87,38.47 | 87,34.66 | - 3.81 |
| | R | 8,83.10 | | | |

Additional funds of ₹ 8,83.10 lakh were provided through re-appropriation on 31 March 2011 for payment of dearness allowance at increased rate.

- 101. Criminal Investigation and Vigilance
- (02) Anti Corruption Bureau

Additional funds of ₹ 90.59 lakh were provided through re-appropriation on 31 March 2011 for payment of dearness allowance at increased rate.

Final saving of ₹ 11.46 lakh was due to 2 posts of Superintendent of Police at Headquarter remaining vacant throughout the year.

- 109. District Police
- (01) General Police
- [03] Payment of Vehicle/ Warrant to Rajasthan State Road Transport Corporation

Additional funds of ₹ 1,87.43 lakh were provided through re-appropriation on 31 March 2011 for payment of bus warrant/ outstanding liabilities of Roadways.

- 109. District Police
- (02) Security guards for Central Office,

Banks etc.

[01] Central Office

Additional funds of ₹ 1,15.24 lakh were provided through re-appropriation on 31 March 2011 for payment of dearness allowance at increased rate.

- 109. District Police
- (03) Mewar Bhil Bodies

Additional funds of ₹ 2,37.38 lakh were provided through re-appropriation on 31 March 2011 for payment of dearness allowance at increased rate.

GRANT No. 016 - (Contd.)

| | Head | | Total grant | Actual expenditure (₹in lakh) | Excess + Saving - |
|------|---|----------|-------------|-------------------------------------|-------------------|
| 109. | Police District Police Traffic Police | | | | |
| | O | 61,16.00 | 67,83.45 | 67,79.37 | - 4.08 |
| | R | 6,67.45 | | | |
| 111. | Railway Police | | | | |
| | 0 | 31,79.10 | 34,40.18 | 34,40.18 | |
| | R | 2,61.08 | - 1, 121-0 | , | |

Additional funds of $\stackrel{?}{\stackrel{?}{?}}$ 9,28.53 lakh under the above two heads were provided through re-appropriation on 31 March 2011 for payment of dearness allowance at increased rate and other outstanding liabilities.

- 114. Wireless and Computers
- (01) Wireless (Special Police)

Additional funds of ₹ 8,32.94 lakh were provided through re-appropriation on 31 March 2011 for (i) payment of dearness allowance at increased rate, (ii) Spectrum charges and licence fees and (iii) payment of other outstanding liabilities.

- 114. Wireless and Computers
- (03) Computer

Additional funds of ₹ 75.29 lakh were provided through re-appropriation on 31 March 2011 for payment of dearness allowance at increased rate.

- 115. Modernisation of Police Force
- (02) Modernisation of Criminal Branch

- 115. Modernisation of Police Force
- (05) Modernisation of General Police (Wireless)

Additional funds of $\stackrel{?}{}$ 4,26.78 lakh under the above two heads were provided through re-appropriation on 31 March 2011 for modernisation of Police force.

GRANT No. 016 - (Concld.)

| | Head | | Total grant | Actual expenditure (<i>₹in lakh</i>) | Excess + Saving - |
|------|---|--------------------|-------------|--|----------------------|
| 107. | Other Administrative Services Home Guards Border Home Defence | | | | |
| | O R | 7,37.08 4,85.70 | 12,22.78 | 12,22.81 | + 0.03 |

Additional funds of ₹ 4,85.70 lakh were provided through re-appropriation on 31 March 2011 mainly for (i) deputing border home guards in Bihar Assembly elections, (ii) advance payment received for deployment of Border Home Guards in Tamilnadu/ West Bengal elections to be held in April 2011 and (iii) deployment of border home guards in Gurjar Aandolan against the vacant post in Police department.

GRANT No. 017 - JAILS

Major head: Revenue - 2056. Jails

| Wajor no | uu i Revenue 2 | oco. ouns | | |
|--|----------------|------------------------------|-----------------------------------|----------------------|
| | | Total grant or appropriation | Actual expenditure (₹in thousand) | Excess + Saving - |
| Revenue | | | | |
| Voted | | | | |
| Original | 62,76,76 | 72,95,21 | 69,00,88 | - 3,94,33 |
| Supplementary | 10,18,45 | 12,93,21 | 03,00,00 | 3,71,33 |
| Amount surrendered during the year (31 March 2011) | | | | 3,53,88 |
| Charged | | | | |
| Original | 1 | 1 | | - 1 |
| Supplementary | | | | |
| Amount surrendered during the year (31 March 2011) | | | | 1 |

Notes and comments:

Revenue

Voted

- 1. In view of final saving of ₹ 3,94.33 lakh, supplementary grant of ₹ 10,18.45 lakh obtained in March 2011 was excessive.
- 2. Out of final saving of ₹ 3,94.33 lakh, a sum of ₹ 40.45 lakh remained unsurrendered.
- 3. Saving occurred mainly under the following heads :-

| | Head | | Total grant | Actual expenditure (<i>₹in lakh</i>) | Excess + Saving - |
|-----------------------|--------------------------------|----------------------------------|-------------|--|-------------------|
| 2056. 101. (01) | Jails Jails Central Jail | | | | |
| | O S R | 30,27.63 7,29.66 - 2,25.82 | 35,31.47 | 35,10.82 | - 20.65 |

An anticipated saving of ₹ 2,25.82 lakh was attributed mainly to (i) reduction in sanctioned strength of border home guards and volunteers, (ii) non-supply of materials and (iii) non upgradation of Jemmers into 3G.

Reasons for the final saving of ₹ 20.65 lakh have not been intimated (August 2011).

101. Jails

(02) District Jail

| O | 15,58.34 | | | |
|---|----------|----------|----------|--------|
| S | 86.00 | 15,87.02 | 15,77.22 | - 9.80 |
| R | - 57.32 | | | |

An anticipated saving of ₹ 57.32 lakh was attributed to posts remaining vacant.

Reasons for the final saving of ₹ 9.80 lakh have not been intimated (August 2011).

GRANT No. 017 - (Concld.)

| | Head | | Total grant | Actual expenditure (<i>₹in lakh</i>) | Excess + Saving - |
|-----------------------|----------------------------|------------------------------|-------------|--|-------------------|
| 2056. 101. (03) | Jails Jails Lock-ups | | | | |
| | O S R | 11,63.00 89.00 - 57.72 | 11,94.28 | 11,84.28 | - 10.00 |

An anticipated saving of ₹ 57.72 lakh was attributed to posts remaining vacant.

Reasons for the final saving of ₹ 10.00 lakh have not been intimated (August 2011).

GRANT No. 018 - PUBLIC RELATION

Major head: Revenue - 2220. Information and Publicity

| | | Total grant or appropriation | Actual expenditure (₹in thousand) | Excess + Saving - |
|--|----------|------------------------------|-----------------------------------|-------------------|
| Revenue | | | | |
| Voted | | | | |
| Original | 25,46,84 | 37,21,14 | 36,51,16 | - 69,98 |
| Supplementary | 11,74,30 | , , | , , | , |
| Amount surrendered during the year (31 March 2011) | | | | 65,60 |
| Charged | | | | |
| Original | 1 | 1 | | - 1 |
| Supplementary | | | | |
| Amount surrendered during the year (31 March 2011) | | | | 1 |

Notes and comments:

Revenue

Voted

- 1. In view of final saving of ₹ 69.98 lakh, supplementary grant of ₹ 11,74.30 lakh obtained in March 2011 was excessive.
- 2. Saving occurred mainly under the following head:-

| | Head | | Total grant | Actual expenditure (<i>₹in lakh</i>) | Excess + Saving - |
|-----|--|------------------------------|-------------|--|-------------------|
| 60. | Information and Publicity Others Field Publicity | | | | |
| | O S R | 6,52.95 7.04 - 1,14.78 | 5,45.21 | 5,44.84 | - 0.37 |

An anticipated saving of ₹ 1,14.78 lakh was attributed mainly to 23 posts remaining vacant under various cadres.

3. Saving mentioned in note (2) above was offset by excess expenditure which occurred mainly under the following head:-

| | Head | | Total grant | Actual expenditure (<i>₹in lakh</i>) | Excess + Saving - |
|-----|---|-------------------------------|-------------|--|----------------------|
| 60. | Information and Publicity Others Direction and Administration | | | | |
| | O S R | 15,36.22 11,67.26 79.45 | 27,82.93 | 27,82.70 | - 0.23 |

Additional funds of $\ref{7}9.45$ lakh were provided through re-appropriation on 31 March 2011 to meet expenditure on advertisement, sale and publicity.

19,93,17

GRANT No. 019 - PUBLIC WORKS

Major heads: Revenue - 2059. Public Works

Capital - 4055. Capital Outlay on Police,

4059. Capital Outlay on Public Works,

4070. Capital Outlay on Other Administrative Services,

4202. Capital Outlay on Education, Sports, Art and Culture,

4210. Capital Outlay on Medical and Public Health,

4215. Capital Outlay on Water Supply and Sanitation,

4220. Capital Outlay on Information and Publicity,

4225. Capital Outlay on Welfare of Scheduled Castes, Scheduled Tribes and Other Backward Classes,

4235. Capital Outlay on Social Security and Welfare,

4250. Capital Outlay on Other Social Services,

4403. Capital Outlay on Animal Husbandry,

4405. Capital Outlay on Fisheries,

4515. Capital Outlay on Other Rural Development Programmes,

4700. Capital Outlay on Major Irrigation

4853. Capital Outlay on Non - Ferrous Mining and Metallurgical Industries and

5475. Capital Outlay on Other General Economic Services

| | | Total grant or appropriation | Actual expenditure (₹in thousand) | Excess + Saving - |
|---|------------|------------------------------|---|----------------------|
| Revenue | | | | |
| Voted | | | | |
| Original | 3,15,03,27 | 3,23,58,51 | 2,86,14,46 | - 37,44,05 |
| Supplementary | 8,55,24 | , , , | , , , | , , |
| Amount surrendered during the year (31 March 2011) | | | | 34,39,35 |
| Charged | | | | |
| Original | 5,00 | 5,00 | 2,20 | - 2,80 |
| Supplementary | | 3,00 | 2,20 | - 2,00 |
| Amount surrendered during the year (31 March 2011) | | | | 2,80 |
| Capital | | | | |
| Voted | | | | |
| Original | 94,46,70 | 1,53,99,75 | 1,31,66,80 | - 22,32,95 |
| Supplementary | 59,53,05 | 1,00,77,70 | 1,51,00,00 | ,,_ |
| Amount surrendered during | | | | |

the year (31 March 2011)

Notes and comments:

Revenue

Voted

1. Supplementary grant of ₹ 8,55.24 lakh obtained in March 2011 was unnecessary as the actual expenditure was even less than the original budget estimates.

- 2. Out of final saving of ₹ 37,44.05 lakh, a sum of ₹ 3,04.70 lakh remained unsurrendered.
- 3. Saving occurred mainly under the following heads:-

| | Head | | Total grant | Actual expenditure (₹in lakh) | Excess + Saving - |
|-------|---------------------------|------------|-------------|-------------------------------|----------------------|
| 2059. | Public Works | | | | |
| 80. | General | | | | |
| 001. | Direction and Administrat | ion | | | |
| (01) | Direction | | | | |
| [03] | Execution | | | | |
| | 0 | 1,47,04.91 | | | |
| | S | 3,12.00 | 1,37,29.14 | 1,34,79.03 | - 2,50.11 |
| | R | - 12,87.77 | | | |

Supplementary grant of ₹ 3,12.00 lakh obtained in March 2011 was unnecessary in view of the anticipated saving as well as final saving under the head.

An anticipated saving of ₹ 12,87.77 lakh was attributed mainly to posts remaining vacant.

Reasons for the final saving of $\ge 2,50.11$ lake have not been intimated (August 2011).

- 80. General
- 051. Construction
- (02) Justice Administration Department

Provision of ₹ 57.33 lakh was surrendered on 31 March 2011 due to less execution of minor works.

- 80. General
- 052. Machinery and Equipment
- (01) Maintenance of Machinery
- [02] Restoration and freight expenses

Reasons for the anticipated saving of ₹ 1,26.00 lakh have not been intimated (August 2011).

- 80. General
- 053. Maintenance and Repairs
- (04) Registrar, Revenue Board

Provision of ₹ 1,71.06 lakh was surrendered on 31 March 2011 due to less execution of maintenance works at office buildings of Revenue Officers.

+ 0.06

GRANT No. 019 - (Contd.)

| | Head | | Total grant | Actual expenditure (₹in lakh) | Excess + Saving - |
|-----------------------------|---|---------------------------------|---------------------|-------------------------------|-------------------|
| 80. 053. | Public Works General Maintenance and Repairs Department of Personnel, Se | ecretariat | | | |
| | O S R | 2,00.00 3,39.00 - 1,49.59 | 3,89.41 | 3,89.41 | |
| works. | Provision of ₹ 1,49.59 lakh | was surrendered or | n 31 March 2011 due | to less execution of | maintenance |
| 80. 799. (02) [02] | General Suspense Stock Charges | | | | |
| | O R | 10,00.00 | 1,29.60 | 1,29.55 | - 0.05 |

799. Suspense (03) Miscellaneous Public Works Advances

[01] Charges

80. General

O 8,00.00 51.70 51.76 R - 7,48.30

An anticipated saving of ₹ 16,18.70 lakh under the above two heads was attributed mainly to less actual adjustment of suspense account than estimated.

4. In view of final saving/ excess under the following heads, augmentation/ reduction of provision was excessive/ unnecessary:-

| | Head | | Total grant | Actual expenditure (₹in lakh) | Excess + Saving - |
|-------|-----------------------------|----------|-------------|-------------------------------------|----------------------|
| 2059. | Public Works | | | | |
| 80. | General | | | | |
| 053. | Maintenance and Repairs | | | | |
| (01) | Through Public Works Depa | rtment | | | |
| | for other departments | | | | |
| [01] | Special and General Repairs | | | | |
| | 0 | 40,90.30 | | | |
| | S | 1,74.76 | 43,72.01 | 43,07.38 | - 64.63 |
| | R | 1,06.95 | | | |

Additional funds of ₹ 1,06.95 lakh were provided through re-appropriation on 31 March 2011 for more execution of maintenance works.

Reasons for the final saving of ₹ 64.63 lakh have not been intimated (August 2011).

| | Head | | Total grant | Actual expenditure (<i>₹in lakh</i>) | Excess + Saving - |
|-------|-----------------------------|---------|-------------|--|-------------------|
| 2059. | Public Works | | | | |
| 80. | General | | | | |
| 053. | Maintenance and Repairs | | | | |
| (18) | Registrar, Rajasthan High C | Court, | | | |
| | Jodhpur | | | | |
| | 0 | 90.00 | | | |
| | | | 23.08 | 85.53 | + 62.45 |
| | R | - 66.92 | | | |

Provision of ₹ 66.92 lakh was surrendered on 31 March 2011 due to less execution of maintenance works.

Reasons for the final excess of ₹ 62.45 lakh have not been intimated (August 2011).

- **5.** Suspense The Minor head "Suspense" temporarily accommodates receipts and disbursements which are in the nature of interim transactions, however, further payment or adjustments of values are necessary before the transactions can be completed and finally accounted for. Accordingly, the amounts under "Suspense" are carried forward from year to year.
 - In Public Works accounts, the "Suspense" head has three sub-divisions viz.- (i) Stock, (ii) Miscellaneous Public Works Advance and (iii) Workshop Suspense as explained below:-
- (i) **Stock** Under this head the value of materials, which are required not for any particular works, but for general use in the division, are accounted for. The value of materials issued for use on specific works or sold or transferred to other divisions is cleared from the accounts by transfer under this sub-division. A detailed head purchase, is also now operated to record the value of the materials received, but not paid for within the Month. The sub-division "Stock" will, therefore, show a balance indicating the book value (as distinct from market value) of the materials held in stock and unadjusted charges connected with manufacture, if any, and Charged to this sub-division thereby reducing the value of the materials received but still to be paid for or adjusted.
- (ii) Miscellaneous Public Works Advances Under this head, the value of stores sold on credit, expenditure incurred on deposit works in excess of deposits received, value of cash lost or stores still to be written off, sums recoverable from Government Servants, etc. are accounted for. The balance represents the amounts which is recoverable.
- (iii) **Workshop Suspense** Charges for jobs executed or other operations in the workshop of the Public Works Department are booked under this sub-head pending recovery or adjustment of the charges.

The break-up of "Suspense" transactions in this grant in 2010-11 is given below together with the opening and closing balances, under the different sub-heads of 'Suspense':-

| Sub-division of the Minor head "Suspense" | Opening balance Debit (+) Credit (-) | Debits during the year | Credits during the year | Closing balance Debit (+) Credit (-) |
|--|---|------------------------------|-------------------------------|--------------------------------------|
| | | (₹in la | kh) | |
| Stock | (+) 4,66.01 | 1,29.55 | 1,23.69 | (+) 4,71.87 |
| Miscellaneous Public Works Advances | (+) 2,60.88 | 51.76 | 76.57 | (+) 2,36.07 |
| Total | (+) 7,26.89 | 1,81.31 | 2,00.26 | (+) 7,07.94 |

Capital

Voted

- 1. In view of final saving of ₹ 22,32.95 lakh, supplementary grant of ₹ 59,53.05 lakh obtained in March 2011 was excessive.
- 2. Out of final saving of ₹ 22,32.95 lakh, a sum of ₹ 2,39.78 lakh remained unsurrendered.
- 3. Persistent savings were noticed during the years 2006-07, 2007-08, 2008-09, 2009-10 and 2010-11 to the extent of ₹ 31,95.59 lakh, ₹ 13,72.11 lakh, ₹ 17,15.33 lakh ₹ 47,82.45 lakh and ₹ 22,32.95 lakh respectively ranging from 8.41 *percent* to 40.16 *percent* of the total budget of the Grant. The savings were stated to be mainly due to slow progress/ less execution of works than originally estimated.
- 4. Saving occurred mainly under the following heads: -

| | Head | | Total grant | Actual expenditure (<i>₹in lakh</i>) | Excess + Saving - |
|---------------------|--|----------------------|-------------|--|----------------------|
| 80. 001. (01) | Capital Outlay on Public Wo General Direction and Administration Percentage Charges Percentage Charges for estable expenditure (2059) | l | | | |
| | O R | 5,80.44 | 2,80.99 | 2,77.46 | - 3.53 |
| 001. (01) | General Direction and Administration Percentage Charges Percentage Charges for Road Bridges (3054) | | | | |
| | O R | 2,17.68 - 1,12.30 | 1,05.38 | 1,04.05 | - 1.33 |

An anticipated saving of ₹ 4,11.75 lakh under the above two heads was attributed to actual calculation of percentage charges on works outlay.

- 80. General
- 051. Construction
- (01) General Building (Land Revenue)
- [01] Through Chief Engineer, Public Works Department

| O | 9,91.61 | | | |
|---|-----------|---------|---------|--------|
| | | 7,07.49 | 7,07.28 | - 0.21 |
| R | - 2,84.12 | | | |

- 80. General
- 051. Construction
- (05) General Building (Police Administrative Service)
- [01] Through the Chief Engineer, Public Works Department

| 0 | 15,92.92 | | | |
|---|------------|---------|---------|---------|
| | | 3,26.28 | 2,87.38 | - 38.90 |
| R | - 12,66.64 | | | |

| | Head | | Total grant | Actual expenditure (₹in lakh) | Excess + Saving - |
|---------------------|--|----------------------|-------------|-------------------------------------|----------------------|
| 80. 051. (29) | Capital Outlay on Public Wo General Construction General Building (Construction Transport building) Construction of Building and track | on of | | | |
| | O R | 1,82.30 - 1,22.78 | 59.52 | 59.51 | - 0.01 |
| works. | An anticipated saving of ₹ 1 Reasons for the final savin at 2011). | | | | |
| 051. | General Construction Construction work of Person (Secretariat) Department | nel | | | |
| | O R | 2,21.24 | 53.28 | 53.28 | |
| 051. (48) | General Construction Construction of Judicial Buil recommendations of XIII Fin Commission District Alternative Dispute | nance | | | |
| | S R | 4,90.92 | 2,99.75 | 3,00.21 | + 0.46 |
| 052. (01) | General Machinery and Equipment Percentage Charges Percentage Charges for Tool Plants (2059) | s and | | | |
| | 0 | 1,45.11 | 70.25 | 69.36 | - 0.89 |
| | R | - 74.86 | | | |

An anticipated saving of $\stackrel{?}{_{\sim}}$ 4,33.99 lakh under the above three heads was attributed to slow progress of works.

| | Head | | Total grant | Actual expenditure (<i>₹in lakh</i>) | Excess + Saving - |
|-------|---------------------------|----------|-------------|--|----------------------|
| 4210. | Capital Outlay on Medica | l and | | | |
| | Public Health | | | | |
| 01. | Urban Health Services | | | | |
| 110. | Hospital and Dispensaries | } | | | |
| (05) | Allopathy (Director, Med | ical and | | | |
| | Health Services) | | | | |
| [90] | Construction Work | | | | |
| | 0 | 10,50.88 | | | |
| | | | 5,37.76 | 5,61.63 | + 23.87 |

An anticipated saving of ₹ 5,13.12 lakh was attributed to slow progress of works.

- 5,13.12

Final excess of ₹ 23.87 lakh was due to late receipt of information for expenditure from Lakheri Division (₹ 9.91 lakh) and Dausa Division (₹ 13.95 lakh).

02. Rural Health Services

(Directorate of Medical and

Health Services)

- 101. Health Sub Centres
- (01) Building

R

[90] Construction Work

Provision of \ge 1,67.19 lakh was estimated to increase the efficiency of staff and to improve the quality of health care centre by construction of sub-centre buildings. The target was 454 sub-centres. Though, an expenditure of \ge 1.12 lakh only was incurred under the head resulting in a sum of \ge 1,36.15 lakh was surrendered on 31 March 2011 and \ge 29.92 lakh remained as final saving.

Reasons for both the anticipated saving as well as final saving have not been intimated (August 2011).

02. Rural Health Services

(Directorate of Medical and

Health Services)

- 103. Primary Health Centres
- (01) Building
- [90] Construction Work

An anticipated saving of ₹ 10.08 lakh was attributed to slow progress of works.

Final saving of ₹ 1,50.01 lakh was due to deposit of unspent amount of ₹ 1,50.00 lakh by the Rajasthan Housing Board, which was lying their Personal Deposit Account since 1996-97.

- 03. Medical Education, Training and
- Research
- 105. Allopathy
- (01) Medical College, Jaipur
- [90] Construction Work

76

O 6,31.36 4,85.79 4,85.79 R -1,45.57

| | Head | | Total grant | Actual expenditure (<i>₹in lakh</i>) | Excess + Saving - |
|-------|---------------------------------------|-----------|-------------|--|-------------------|
| 4210. | Capital Outlay on Medical | l and | | | |
| | Public Health | | | | |
| ` 03. | ` 03. Medical Education, Training and | | | | |
| | Research | | | | |
| 105. | Allopathy | | | | |
| (05) | Medical College, Jodhpur | | | | |
| [90] | Construction Work | | | | |
| | 0 | 4,79.38 | | | |
| | | | 1,88.70 | 1,88.69 | - 0.01 |
| | R | - 2,90.68 | | | |

Provision of ₹ 4,36.25 lakh under the above two heads was surrendered on 31 March 2011 due to slow progress of works.

4225. Capital Outlay on Welfare of Scheduled

Castes, Scheduled Tribes and Other

Backward Classes

- 03. Welfare of Backward Classes
- 277. Education
- (01) Construction of Hostel Building
- [90] Construction Work

Provision of ₹ 1,66.92 lakh was surrendered on 31 March 2011 due to less execution of works.

4235. Capital Outlay on Social Security and

Welfare

- 02. Social Welfare
- 102. Child Welfare
- (01) Building
- [90] Construction Work

Provision of $\stackrel{?}{\stackrel{\checkmark}}$ 4,42.49 lakh was estimated to construct observation home. However, due to non-execution of works, the entire provision of $\stackrel{?}{\stackrel{\checkmark}}$ 4,42.49 lakh was re-appropriated to other heads on 31 March 2011.

4853. Capital Outlay on Non-Ferrous Mining

and Metallurgical Industries

- 01. Mineral Exploration and Development
- 004. Research and Development
- (02) Approach Roads
- [90] Construction Work

Provision of $\ge 2,35.30$ lakh was estimated for construction of mines approach roads to provide infrastructure in mining area. However, due to less execution of works, a sum of ≥ 70.70 lakh was surrendered on 31 March 2011.

5. Saving mentioned in note (4) above was offset by excess expenditure which occurred mainly under the following heads:-

| | Head | | Total grant | Actual expenditure (<i>₹in lakh</i>) | Excess + Saving - |
|---------------------|---|------------------------------|-------------|--|----------------------|
| 80. 051. (02) | Capital Outlay on Pu General Construction General Building (O Administrative Servi Administrative Build Through the Chief E Works Department | ther ces-General ling) | | | |
| | O R | 3,89.38 | 4,78.25 | 4,78.25 | |
| 051. | General Construction General Building (AdJustice) | dministration of | | | |
| | O R | 38,53.14 7,32.52 | 45,85.66 | 45,85.42 | - 0.24 |
| 051. (04) | General Construction General Building (Ja Through the Chief E Works Department | | | | |
| | O R | 0.02 1,83.84 | 1,83.86 | 1,83.86 | |
| 051. | General Construction General Building (Construction Building under Policischeme) | e Modernisation | | | |
| | O R | 0.01 4,06.99 | 4,07.00 | 4,06.99 | - 0.01 |
| 051. | General Construction General Building (So Empowerment Depa | | | | |
| | 0 | 12.30 | 3,24.34 | 3,20.33 | - 4.01 |
| | R | 3,12.04 | 3,24.34 | 3,20.33 | - 4.01 |

| | Head | | Total grant | Actual expenditure (<i>₹in lakh</i>) | Excess + Saving - |
|-------|-------------------------|-----------------|-------------|--|----------------------|
| 4059. | Capital Outlay on Publ | ic Works | | | |
| 80. | General | | | | |
| 051. | Construction | | | | |
| (48) | Construction of Judicia | al Buildings | | | |
| under | | | | | |
| | the recommendations of | of XIII Finance | | | |
| | Commission | | | | |
| [02] | Rajasthan Judicial Aca | demy | | | |
| | S | 0.01 | 3,00.00 | 3,00.00 | |
| | R | 2,99.99 | • | • | |

Additional funds of ₹ 20,24.25 lakh under the above six heads were provided through re-appropriation on 31 March 2011 due to accelerated progress of works.

4202. Capital Outlay on Education, Sports

Art and Culture

- 01. General Education
- 203. University and Higher Education
- (01) Building
- [90] Construction Work

Additional funds of $\mathbf{7}$ 1,40.11 lakh were provided through re-appropriation on 31 March 2011 due to accelerated progress of works.

Reasons for the final excess of ₹ 48.98 lakh have not been intimated (August 2011).

- 4250. Capital Outlay on Other Social Services
- 203. Employment
- (08) Vocational Training Improvement (through World Bank assistance)
- [90] Construction Work

Additional funds of ₹ 2,05.06 lakh were provided through re-appropriation on 31 March 2011 due to accelerated progress of works.

GRANT No. 020 - HOUSING

Major heads: Revenue - 2216. Housing

Capital - 4216. Capital Outlay on Housing

| | | Total grant or appropriation | Actual expenditure (₹in thousand) | Excess + Saving - |
|---|----------|------------------------------|---|--------------------------------|
| Revenue | | | | |
| Voted | | | | |
| Original | 51,55,18 | 51,55,18 | 42,80,39 | - 8,74,79 |
| Supplementary | | , , | , , | , , |
| Amount surrendered during the year (31 March 2011) | | | | 7,07,49 |
| Charged | | | | |
| Original | 1 | 1 | | - 1 |
| Supplementary | | | | |
| Amount surrendered during the year (31 March 2011) | | | | 1 |
| Capital | | | | |
| Voted | | | | |
| Original | 6,72,83 | | | |
| Supplementary | | 6,72,83 | 8,88,52 (Exces | + 2,15,69 ss ₹ 2,15,69,325) |
| Amount surrendered during the year | | | | |

Notes and comments:

Revenue

Voted

- 1. Out of final saving of ₹ 8,74.79 lakh, a sum of ₹ 1,67.30 lakh remained unsurrendered.
- 2. Saving occurred mainly under the following heads :-

| | Head | | Total grant | Actual expenditure (<i>₹in lakh</i>) | Excess + Saving - |
|-------|---|----------|-------------|--|-------------------|
| 2216. | Housing | | | | |
| 05. | General Pool Accommodation | 1 | | | |
| 053. | Maintenance and Repairs | | | | |
| (01) | Public Works Department (General Expenditure) | | | | |
| [01] | Work charged establishment | | | | |
| | O | 11,55.25 | 10,57.79 | 10,51.01 | - 6.78 |
| | R | - 97.46 | ŕ | ŕ | |

Reasons for the anticipated saving of \ge 97.46 lakh and final saving of \ge 6.78 lakh have not been intimated (August 2011).

| | Head | | Total grant | Actual expenditure (₹in lakh) | Excess + Saving - |
|---------------------|--|--------------------|---------------------------|-------------------------------------|-------------------|
| 05. 053. (01) | Housing General Pool Accommodation Maintenance and Repairs Public Works Department (General Expenditure) Proportionate expenditure relat Major Head 2059 - Establishme | | | | |
| | O 1 | 5,86.63 | 13,71.22 | 12,10.71 | - 1,60.51 |
| prorata | An anticipated saving of ₹ 5,86 charges than originally estimate | 6.63 lakh | and final saving of ₹ 1,6 | 60.51 lakh was due to les | s adjustment of |
| 053. (03) | General Pool Accommodation Maintenance and Repairs Parliamentary Affairs Departm Other maintenance expenditure | | | | |
| | 0 | 1,50.00 1,13.69 | 36.31 | 36.31 | |
| Affairs Assemb | An anticipated saving of ₹ 1,5 Department for changes/ modi | 13.69 lakl | | | |
| 053. (02) | General Pool Accommodation Maintenance and Repairs Judicial Department Other maintenance expenditure | | | | |
| | O R | 2,55.00 | 1,94.95 | 1,96.01 | + 1.06 |
| 800. (01) | General Pool Accommodation Other expenditure Works For Chief Minister and Minister Bunglow | · | | | |
| | 0 | 1,00.00 | 31.63 | 31.63 | |
| 800. (01) | R General Pool Accommodation Other expenditure Works For Type V to VI and other accommodations | - 68.37 | | | |
| | 0 | 1,00.00 | 43.30 | 43.30 | |
| | R | - 56.70 | | | |

An anticipated saving of $\stackrel{?}{_{\sim}}$ 1,85.12 lakh under the above three heads was attributed to less execution of minor works.

3. Saving mentioned in note (2) above was offset by excess expenditure which occurred mainly under the following heads:-

| | Head | | Total grant | Actual expenditure (<i>₹in lakh</i>) | Excess + Saving - |
|---------------------|--|--------------------|-------------|--|----------------------|
| 05. 053. (01) | Housing General Pool Accommodation Maintenance and Repairs Public Works Department (Ge expenditure) For Type I to IV and equivaler accommodations | | | | |
| | O R | 6,04.00 1,93.92 | 7,97.92 | 7,97.25 | - 0.67 |
| | General Pool Accommodation Maintenance and Repairs Public Works Department (Ge expenditure) For Type V to VI and equivale or other accommodations | | | | |
| | O R | 2,87.00 51.86 | 3,38.86 | 3,38.91 | + 0.05 |

Additional funds of $\ge 2,45.78$ lakh under the above two heads were provided through re-appropriation on 31 March 2011 due to more execution of minor works.

Capital

Voted

- 1. The expenditure exceeded the grant by ₹ 2,15,69,325 which requires regularisation.
- 2. Excess occurred mainly under the following head: -

| | Head | | Total grant | Actual expenditure (<i>₹in lakh</i>) | Excess + Saving - |
|-------|-------------------------------|---------|-------------|--|-------------------|
| 4216. | Capital Outlay on Housing | | | | |
| 01. | Government Residential Build | ings | | | |
| 106. | General Pool Accommodation | | | | |
| (01) | General Residential Buildings | | | | |
| [90] | Construction work (through th | ie | | | |
| | Chief Engineer, Public Works | | | | |
| | Department) | | | | |
| | 0 | 1,88.32 | 4,58.89 | 6,78.75 | + 2,19.86 |
| | R | 2,70.57 | | | |

Additional funds of $\ge 2,70.57$ lakh were provided through re-appropriation on 31 March 2011 due to accelerated progress of works.

Reasons for the final excess of ₹ 2,19.86 lakh have not been intimated (August 2011).

GRANT No. 020 - (Concld.)

3. Excess mentioned in note (2) above was offset by saving which occurred mainly under the following head:-

| Head | | Total grant | Actual expenditure (<i>₹in lakh</i>) | Excess + Saving - |
|--------------------------|--|---|---|---|
| Capital Outlay on Housi | ng | | | |
| Government Residential | Buildings | | | |
| Other Housing | | | | |
| General Residential Buil | dings | | | |
| (Judicial Housing) | | | | |
| Construction work (thro | ugh the | | | |
| Chief Engineer, Public | Works | | | |
| Department) | | | | |
| 0 | 4.07.08 | | | |
| | , | 1,11.57 | 1,07.56 | - 4.01 |
| R | - 2,95.51 | • | • | |
| | Capital Outlay on Housi Government Residential Other Housing General Residential Buil (Judicial Housing) Construction work (thro Chief Engineer, Public V Department) | Capital Outlay on Housing Government Residential Buildings Other Housing General Residential Buildings (Judicial Housing) Construction work (through the Chief Engineer, Public Works Department) O 4,07.08 | Capital Outlay on Housing Government Residential Buildings Other Housing General Residential Buildings (Judicial Housing) Construction work (through the Chief Engineer, Public Works Department) O 4,07.08 | Capital Outlay on Housing Government Residential Buildings Other Housing General Residential Buildings (Judicial Housing) Construction work (through the Chief Engineer, Public Works Department) O 4,07.08 1,11.57 1,07.56 |

An anticipated saving of ₹ 2,95.51 lakh was attributed to less execution of works.

Reasons for the final saving of ₹ 4.01 lakh have not been intimated (August 2011).

GRANT No. 021 - ROADS AND BRIDGES

Major heads: Revenue - 3054. Roads and Bridges

Capital - 4851. Capital Outlay on Village and Small

Industries and

5054. Capital Outlay on Roads and Bridges

| | | Total grant or appropriation | Actual expenditure (₹in thousand) | Excess + Saving - |
|---|------------|------------------------------|---|-------------------|
| Revenue | | | | |
| Voted | | | | |
| Original | 7,53,40,79 | 8,79,64,64 | 8,36,56,45 | - 43,08,19 |
| Supplementary | 1,26,23,85 | -,,,. | 0,20,20,12 | ,, |
| Amount surrendered during the year (31 March 2011) | | | | 48,20,82 |
| Charged | | | | |
| Original | 1 | 49,38 | 48,64 | - <i>74</i> |
| Supplementary | 49,37 | 75,00 | 10,01 | , . |
| Amount surrendered during the year (31 March 2011) | | | | 72 |
| Capital | | | | |
| Voted | | | | |
| Original | 9,22,93,94 | 10,04,77,31 | 9,65,05,40 | - 39,71,91 |
| Supplementary | 81,83,37 | -,-,,- | .,,, | , ,- |
| Amount surrendered during the year (31 March 2011) | | | | 5,78,57 |

Notes and comments:

Revenue

Voted

- 1. In view of final saving of ₹ 43,08.19 lakh, supplementary grant of ₹ 1,26,23.85 lakh obtained in March 2011 was excessive.
- 2. In the context of final saving of ₹ 43,08.19 lakh, the surrender of ₹ 48,20.82 lakh was excessive.
- 3. Saving occurred mainly under the following heads:-

| | Head | | Total grant | Actual expenditure (<i>₹in lakh</i>) | Excess + Saving - | |
|-------|---------------------------|-------------|-------------|--|-------------------|--|
| 3054. | Roads and Bridges | | | | | |
| 02. | Strategic and Border Road | S | | | | |
| 337. | 77. Road Works | | | | | |
| (01) | Through the Border Road | Development | | | | |
| | Board (100 % Central) | | | | | |
| [01] | Maintenance and Restorati | on | | | | |
| | 0 | 1,30,30.73 | | | | |
| | S | 26,00.74 | 1,20,61.26 | 1,29,41.06 | + 8,79.80 | |
| | R | - 35,70.21 | | | | |

Provision of ₹ 35,70.21 lakh was surrendered (₹ 32,31.30 lakh) and re-appropriated to other heads (₹ 3,38.91 lakh) on 31 March 2011 as per the trend of previous years expenditure because the expenditure was incurred directly on roads by the Border Road Development Board at international border areas for which the sanction was issued by the Government of India with the result of same there was final excess of ₹ 8,79.80 lakh.

| | Head | | Total grant | Actual expenditure (₹in lakh) | Excess + Saving - |
|-------|-----------------------------|-------------|-------------|-------------------------------------|----------------------|
| 3054. | Roads and Bridges | | | | |
| | District and Other Roads | | | | |
| 800. | Other expenditure | | | | |
| (01) | Maintenance and Restoration | of District | | | |
| | Roads | | | | |
| [01] | District Roads | | | | |
| | 0 | 29,26.60 | | | |
| | S | 14,25.00 | 42,01.29 | 42,01.66 | + 0.37 |
| | R | - 1,50.31 | | | |

An anticipated saving of $\stackrel{?}{}$ 1,50.31 lakh was mainly attributed to less execution of maintenance works on district and other roads.

- 80. General
- 001. Direction and Administration
- (01) Proportionate expenditure exhibited under Major head "2059 Public Works"
- [01] Establishment

Reasons for the final saving of ₹ 3,56.65 lakh have not been intimated (August 2011).

- 80. General
- 797. Transfer to/from Reserve Fund/

Deposit Account

(03) Transfer to Central Road Fund (100% Central)

Supplementary grant of $\ref{25,64.80}$ lakh obtained in March 2011 in anticipation of funds received from the Government of India. However, a sum of $\ref{11,70.80}$ lakh was surrendered on 31 March 2011 due to less receipt of funds from the Government of India under Central Road Fund.

- 80. General
- 800. Other expenditure
- (04) Repairs of Roads cut

| O | 0.01 | | | |
|---|-----------|---------|---------|--------|
| S | 2,49.99 | 1,40.16 | 1,40.17 | + 0.01 |
| R | - 1,09.84 | | | |

Provision of ₹ 1,09.84 lakh was surrendered on 31 March 2011 due to less execution of maintenance works.

4. Saving mentioned in note (3) above was offset by excess expenditure which occurred mainly under the following head:-

| | Head | | Total grant | Actual expenditure (<i>₹in lakh</i>) | Excess + Saving - |
|---------------------|---|---------------------------------|-------------|--|----------------------|
| 04. 800. (02) | Roads and Bridges District and Other Roads Other expenditure Rural Roads Repairs of Rural Roads | | | | |
| | O S R | 42,30.35 21,50.00 2,57.49 | 66,37.84 | 66,37.49 | - 0.35 |

Additional funds of ₹ 2,57.49 lakh were provided through re-appropriation on 31 March 2011 for execution of more maintenance works.

5. **Subvention from Central Road Fund** - A part of the revenue realised from excise and import duties on motor spirit is credited to the 'Central Road Fund' which is constituted by Government of India. From that Fund, 80 *percent* of the proceeds are given out as subventions to the States for expenditure on schemes of road development approved by Government of India. The amount received as subvention is credited to the accounts as grants received from Government of India and is, transferred to the deposit head "Subventions from Central Road Fund" under the Public Account against provision for such transfer made in this grant.

Expenditure booked under this grant every year is met to the extent decided by Government by transfer of amount from the deposit head towards reduction of expenditure under this grant. The subvention of ₹ 1,78,79.00 lakh was received during the year. ₹ 2,00,04.78 lakh were spent during the year on approved schemes.

The balance against the deposit head on 31 March 2011 was ₹ 4,36.65 lakh.

An account of the transactions relating to the deposit head during 2010-11 appears in Statement No. 18 of Finance Accounts 2010-11 under Major Head "8449".

Capital

Voted

- 1. In view of final saving of ₹ 39,71.91 lakh, supplementary grant of ₹ 81,83.37 lakh obtained in March 2011 was excessive.
- 2. Out of final saving of ₹ 39,71.91 lakh, a sum of ₹ 33,93.34 lakh remained unsurrendered.
- 3. Saving occurred mainly under the following heads :-

| | Head | | Total grant | Actual expenditure (<i>₹in lakh</i>) | Excess + Saving - |
|-------------|---|--------------------------|-------------|--|-------------------|
| 02. 337. | Capital Outlay on Roads at Strategic and Border Road Road Works Through Border Road Dev Board | | | | |
| | O R | 1,78,62.73 - 98,48.27 | 80,14.46 | 46,27.28 | - 33,87.18 |

Provision of $\stackrel{?}{\stackrel{?}{?}}$ 98,48.27 lakh was re-appropriated to other heads on 31 March 2011 as per the trend of previous years expenditure because the expenditure was incurred directly on roads by the Border Road Development Board at international border areas for which the sanction was issued by the Government of India with the result of same there was final saving of $\stackrel{?}{\stackrel{?}{?}}$ 33,87.18 lakh under the head.

| | Head | | Total grant | Actual expenditure (<i>₹in lakh</i>) | Excess + Saving - |
|---------------------|--|--------------------------|-------------|--|-------------------|
| 04. 800. (02) | Capital Outlay on Roads an District and Other Roads Other expenditure Other Road Construction P Externally Aided Project | - | | | |
| | O | 44,24.78 | | | |
| | R | - 44,24.78 | | | •• |
| 800. (11) | District and Other Roads Other expenditure Roads of R.I.D.F. finance NABARD Road Renovation Project (Panchdasham) | 1 by | | | |
| | O R | 1,46,90.27 - 78,34.21 | 68,56.06 | 68,56.08 | + 0.02 |
| 800. | District and Other Roads Other expenditure Roads financed by State Ro Development Fund | | | | |
| | O | 80,00.00 | 44,70.30 | 44,71.55 | + 1.25 |
| | R | - 35,29.70 | 77,70.30 | 77,71.33 | 1 1.23 |
| 337. | Roads Road Works Construction of Inter State | Roads | | | |
| | 0 | 10,00.00 | 5 29 60 | 5 29 60 | |
| | R | - 4,61.40 | 5,38.60 | 5,38.60 | |

An anticipated saving of $\ref{1,62,50.09}$ lakh under the above four heads was attributed mainly to less receipt of funds from the Government of India and reduction in plan ceiling.

4. Saving mentioned in note (3) above was offset by excess expenditure, which occurred mainly under the following heads:-

| | Head | | Total grant | Actual expenditure (<i>₹in lakh</i>) | Excess + Saving - |
|-----|---|---------------------|-------------|--|----------------------|
| 03. | Capital Outlay on Ro State Highways Road Works Works | ads and Bridges | | | |
| | O R | 39,20.14 3,88.65 | 43,08.79 | 43,52.00 | + 43.21 |

| | Head | | Total grant | Actual expenditure (<i>₹in lakh</i>) | Excess + Saving - |
|---------------------|---|------------------------------------|-------------|--|----------------------|
| 03. 337. | Capital Outlay on Roads and State Highways Road Works Provision for renewalisation modernisation of roads | Ū | | | |
| | O R | 9,47.20 10,74.54 | 20,21.74 | 20,41.92 | + 20.18 |
| 337. | State Highways Road Works Roads financed by Central | Road Fund | | | |
| | O S R | 1,64,85.00 22,36.80 12,82.99 | 2,00,04.79 | 2,00,04.78 | - 0.01 |
| 03. 337. (07) | State Highways Road Works Roads financed by State Ro Development Fund | oad | | | |
| | 0 | 1,20,00.00 | 1 66 70 22 | 1 66 71 04 | . 0.71 |
| | R | 46,70.33 | 1,66,70.33 | 1,66,71.04 | + 0.71 |

Provision of ₹ 3,33,52.34 lakh under the above four heads was estimated for widening, strengthening and renewal of roads. Further, additional funds of ₹ 74,16.51 lakh under the above four heads were provided through

re-appropriation on 31 March 2011 for accelerated progress of works.

Reasons for the final excess of ₹ 63.39 lakh under heads "03-337(01) and 03-337(04)" have not been intimated (August 2011).

- 04. District and Other Roads
- 800. Other expenditure

(Dwadasham)

0

R

- (02) Other Road Construction Programme

| [01] | Rural Roads | , | | | |
|------|--|----------|----------|----------|--------|
| | O | 10,61.95 | 18,97.19 | 18,97.20 | + 0.01 |
| | R | 8,35.24 | 7. | - ,- | |
| | District and Other Roads Other expenditure Urban Roads | | | | |
| | O | 0.01 | 1,16.58 | 1,16.58 | |
| | R | 1,16.57 | | | |
| 800. | District and Other Roads Other expenditure | | | | |
| (11) | Roads of R.I.D.F. financed by NABARD | / | | | |
| [80] | Road Renovation Project | | | | |

2,26.98

2,26.99

+ 0.01

66.37

1,60.61

| | Head | | Total grant | Actual expenditure (₹in lakh) | Excess + Saving - |
|---------------------|--|------------------------------------|-------------|-------------------------------------|----------------------|
| 04. 800. (11) | Capital Outlay on Roads at District and Other Roads Other expenditure Roads of R.I.D.F. finance NABARD Road Renovation Project (Trayodasham) | | | | |
| | O R | 1,32.74 5,40.60 | 6,73.34 | 6,73.32 | - 0.02 |
| 800. (11) | District and Other Roads Other expenditure Roads of R.I.D.F. finance NABARD Road Renovation Project (Chaturdasham) | | | | |
| | O | 3,98.23 | 13,44.14 | 13,44.14 | |
| 800. (11) | R District and Other Roads Other expenditure Roads of R.I.D.F. finance NABARD Road Renovation Project (Shashtdasham) | 9,45.91 d by | | | |
| | O S R | 67,92.03 59,40.82 1,28,54.26 | 2,55,87.11 | 2,55,23.69 | - 63.42 |

Provision of ₹ 84,51.33 lakh under the above six heads was estimated for widening, strengthening and renewal of district and other roads. Further, additional funds of ₹ 1,54,53.19 lakh under the above six heads were provided through re-appropriation on 31 March 2011 for accelerated progress of works.

Reasons for the final saving of \ge 63.42 lakh under head "04-800(11)[12]" have not been intimated (August 2011).

- 04. District and Other Roads
- 800. Other expenditure
- (16) Construction of Air Strips

Additional funds of \ge 2,90.08 lakh were provided through re-appropriation on 31 March 2011 for accelerated progress of works for air strips.

- 80. General
- 001. Direction and Administration
- (01) Percentage Charges
- [91] Percentage Charges for establishment expenditure (2059)

| 0 | 26,12.39 | | | |
|---|----------|----------|----------|--------|
| S | 3.53 | 34,59.65 | 34,56.29 | - 3.36 |
| R | 8,43.73 | | | |

| | Head | | Total grant | Actual expenditure (<i>₹in lakh</i>) | Excess + Saving - |
|---------------------|---|----------------------------|-------------|--|----------------------|
| 80. 001. (01) | Capital Outlay on Roads and General Direction and Administration Percentage Charges Percentage Charges for Road Bridges (3054) | - | | | |
| | O S R | 9,79.65 1.33 3,16.39 | 12,97.37 | 12,96.11 | - 1.26 |

Additional funds of \ge 11,60.12 lakh under the above two heads were provided through re-appropriation on 31 March 2011 for adjustment of percentage charges as per works outlay.

- 80. General
- 190. Investments in Public Sector and other Undertakings
- (02) Rajasthan State Road Development and Construction Corporation Limited

Additional funds of $\stackrel{?}{\stackrel{?}{?}}$ 9,99.99 lakh were provided through re-appropriation on 31 March 2011 for investments in Rajasthan State Road Development and Construction Corporation Limited.

GRANT No. 022 - AREA DEVELOPMENT

Major heads: Revenue - 2575. Other Special Area Programmes and 2705. Command Area Development

Capital - 4575. Capital Outlay on Other Special

Areas Programmes and

4705. Capital Outlay on Command Area

Development

| | | Total grant or appropriation | Actual expenditure (₹in thousand) | Excess + Saving - |
|---|------------|------------------------------|-----------------------------------|-------------------|
| Revenue | | | | |
| Voted | | | | |
| Original | 17,49,08 | 17,55,15 | 16,76,88 | - 78,27 |
| Supplementary | 6,07 | ,, - | -, -, | -, |
| Amount surrendered during the year (31 March 2011) | | | | 77,72 |
| Charged | | | | |
| Original | 4 | 4 | | - 4 |
| Supplementary | | , | •• | , |
| Amount surrendered during the year (31 March 2011) | | | | 4 |
| Capital | | | | |
| Voted | | | | |
| Original | 2,43,04,32 | 2,43,04,32 | 2,20,34,67 | - 22,69,65 |
| Supplementary | | , -,- ,- | , -,- ,- | , , |
| Amount surrendered during the year (31 March 2011) | | | | 22,68,20 |
| Charged | | | | |
| Original | 9 | 1,71 | 1,64 | - 7 |
| Supplementary | 1,62 | 1,/1 | 1,07 | , |
| Amount surrendered during the year (31 March 2011) | | | | 7 |

Notes and comments:

Capital

Voted

1. Persistent savings were noticed during the years 2006-07, 2007-08, 2008-09, 2009-10 and 2010-11 to the extent of ₹ 36,59.75 lakh, ₹ 36,09.25 lakh, ₹ 32,29.94 lakh, ₹ 70,73.52 lakh and ₹ 22,69.65 lakh respectively ranging from 9.34 *percent* to 27.66 *percent* of the total budget under the Grant. One of the reasons for the persistent savings over these years was reduction in plan ceiling.

2. Saving occurred mainly under the following heads :-

| | Head | | Total grant | Actual expenditure (<i>₹in lakh</i>) | Excess + Saving - |
|-------|------------------------------|------------|-------------|--|----------------------|
| 4575. | Capital Outlay on Other Spec | cial Areas | | | |
| | Programmes | | | | |
| 06. | Border Area Development | | | | |
| | (Central Assistance) | | | | |
| 800. | Other expenditure | | | | |
| (01) | For Zila Parishad | | | | |
| , , | (Rural Development Cell) | | | | |
| | 0 | 65,16.98 | | | |
| | | | 60,84.60 | 60,84.60 | |
| | R | - 4,32.38 | , | , | |

Provision of ₹ 4,32.38 lakh was surrendered (₹ 2,43.24 lakh) and re-appropriated to other heads (₹ 1,89.14 lakh) on 31 March 2011 due to less release of funds by the Government of India.

4705. Capital Outlay on Command Area

Development

- 102. Development of Chambal Area
- (01) Through the agency of Area Development Commissioner
- [01] Land Development

Provision of ₹ 13,28.50 lakh was estimated for improvement of land and water management.

An anticipated saving of ₹ 2,52.30 lakh was attributed mainly to (i) average contract premium of farm improvement work received less than 10 to 11 *percent* and (ii) delay in work of scattered seeds and non-cutting of wheat crops before March 2011.

103. Development of Bhakra and Gang

Areas

- (03) Amarsingh Jassana Distributory
- [02] Amarsingh Jassana Project

Provision of ₹ 35,24.75 lakh was estimated mainly for irrigation facilities at the cultivators field by construction of lined watercourses in 14600 hectares area.

An anticipated saving of $\ref{7,05.15}$ lakh was due to non-receipt of sanction for revised construction cost i.e. $\ref{18,000}$ per hectare to $\ref{22,000}$ per hectare resulting in the work of lined watercourses executed only in 8995 hectares area.

105. Sidhmukh Nohar Project

(04) Through the Chief Engineer, Area Development (Indira Gandhi Nahar Project), Bikaner



Provision of ₹ 44,80.82 lakh was estimated mainly for irrigation facilities at the cultivators field by construction of lined watercourses in 20000 hectares area.

An anticipated saving of $\ge 3,61.45$ lakh was due to non-receipt of sanction for revised construction cost i.e. $\ge 18,000$ per hectare to $\ge 22,000$ per hectare resulting in the work of lined watercourses executed only in 15216 hectares area.

| | Head | | Total grant | Actual expenditure (₹in lakh) | Excess + Saving - |
|-------|-----------------------------|-----------|-------------|-------------------------------|-------------------|
| 4705. | Capital Outlay on Command | Area | | | |
| | Development | | | | |
| 106. | Development of Bisalpur Are | ea | | | |
| (01) | Through the Development | | | | |
| | Commissioner cum Area Dev | velopment | | | |
| | Commissioner | | | | |
| [02] | Land Development Work | | | | |
| | O | 21,70.06 | 19,98.92 | 19,97.74 | - 1.18 |
| | R | - 1,71.14 | | | |

Provision of $\ge 21,70.06$ lakh was estimated for construction of watercourses in 16000 hectares area. However, due to non-payment of some works which were completed in the month of March 2011, there was an anticipated saving of $\ge 1,71.14$ lakh remained under the head.

- 107. Gang Nahar Project
- (01) Through the Chief Engineer, Command Area Development (Indira Gandhi Nahar Project)
- [01] Land Development Work (through the area of Gang Nahar Project)

Provision of ₹ 22,42.60 lakh was estimated mainly for irrigation facilities at the cultivators field by construction of lined watercourses in 8000 hectares area.

However, due to non-receipt of administrative sanction from the State Government, the work could not be executed under Gang Nahar Project area resulting in an anticipated saving of $\stackrel{?}{\underset{?}{$\sim}}$ 21,48.64 lakh.

3. Saving mentioned in note (2) above was offset by excess expenditure which occurred mainly under the following head:-

| | Head | | Total grant | Actual expenditure (<i>₹in lakh</i>) | Excess + Saving - |
|-------|----------------------------------|-------|-------------|--|----------------------|
| 4575. | Capital Outlay on Other Special | | | | |
| 01 | Areas Programmes Dangs Districts | | | | |
| | Development of Dang Areas | | | | |
| (01) | Work Execution | | | | |
| [01] | | | | | |
| | (Rural Development Cell) | | | | |
| | 0 | 56.71 | | | |
| | | | 1,26.81 | 1,26.81 | |
| | R | 70.10 | | | |

| | Head | | Total grant | Actual expenditure (₹in lakh) | Excess + Saving - |
|-----------------------------|---|--------------------|-------------|-------------------------------------|----------------------|
| 02. 102. | Work Execution | al | | | |
| 02. 103. (01) [01] | O R Backward Areas Magra Area Development Work Execution For Zila Parishad | 3,51.00 1,59.10 | 5,10.10 | 5,10.10 | |
| [01] | (Rural Development Cell) O R | 2,80.90 | 3,51.00 | 3,51.00 | |

Additional funds of $\ge 2,99.30$ lakh under the above three heads were provided through re-appropriation on 31 March 2011 for development work under these areas in compliance to announcement made in the budget speech.

- 4705. Capital Outlay on Command Area Development
- 101. Development of Indira Gandhi Nahar Area
- (05) Land Development Work through the agency of Chief Engineer, Command Area Development, IGNP
- [01] Land Development Work Stage-I

Provision of ₹ 3,52.00 lakh was estimated to provide irrigation facilities at the cultivator's field by construction of lined watercourses in 2000 hectares area.

Further, as per the decision of Budget Finalising Committee, the IGNP Stage-I Project was closed on 30-06-2010 resulting in the additional funds of ₹ 1,22.16 lakh were provided through re-appropriation on 31 March 2011 for payment of outstanding liabilities.

- 101. Development of Indira Gandhi Nahar Area
- (05) Land Development Works through the agency of Chief Engineer, Command Area Development, IGNP
- [03] Land Development Work Stage-II

| O | 15,25.42 | | | |
|---|----------|----------|----------|--------|
| | | 27,91.51 | 27,91.46 | - 0.05 |
| R | 12,66.09 | | | |

GRANT No. 022 - (Concld.)

Provision of ₹ 15,25.42 lakh was estimated to provide irrigation facilities at the cultivator's field by construction of lined watercourses in 3000 hectares area.

Further, as per the decision of Budget Finalising Committee, the IGNP Stage-II Project was closed on 30-06-2010 resulting in the additional funds of ₹ 12,66.09 lakh were provided through re-appropriation on 31 March 2011 for payment of outstanding liabilities.

| | Head | | Total grant | Actual expenditure (₹in lakh) | Excess + Saving - |
|-------|------------------------------|-------------|-------------|-------------------------------------|----------------------|
| 4705. | Capital Outlay on Command | Area | | | |
| | Development | | | | |
| 106. | Development of Bisalpur Area | ì | | | |
| (01) | Through the Development | | | | |
| () | Commissioner cum Area Deve | elonment | | | |
| | Commissioner | o o p m o m | | | |
| [01] | | | | | |
| [UI] | Treadquarter | | | | |
| | 0 | 5,74.52 | | | |
| | | | 6,75.00 | 6,75.74 | + 0.74 |
| | R | 1,00.48 | | | |

Reasons for providing the additional funds of ₹ 1,00.48 lakh through re-appropriation on 31 March 2011 have not been intimated (August 2011).

4. Mandi Development Fund-

The *Mandi* Development Fund was established in 1965-66 for ensuring speedy development of *Mandis* commanded or benefited by the Chambal Irrigation Project.

The fund, which is a non-interest bearing reserve, is fed by annual contribution from revenue of an amount equal to 50 *percent* of the estimated sale proceeds of land in the *Mandis*.

No contribution was made to the fund during 2010-11. No expenditure was incurred during the year on development of *Mandis*. The balance at the credit of the fund on 31 March 2011 was ₹ 3.10 lakh, which appears in Statement No. 19 of the Finance Accounts 2010-11.

GRANT No. 023 - LABOUR AND EMPLOYMENT

Major heads: Revenue - 2230. Labour and Employment and

3475. Other General Economic Services

Capital – 4250. Capital Outlay on Other Social Services

| | | Total grant or appropriation | Actual expenditure (₹in thousand) | Excess + Saving - |
|---|------------|------------------------------|-----------------------------------|-------------------|
| Revenue | | | | |
| Voted | | | | |
| Original | 1,15,68,80 | | | |
| Supplementary | 7,66,30 | 1,23,35,10 | 1,17,33,46 | - 6,01,64 |
| Amount surrendered during the year (31 March 2011) | | | | 6,21,29 |
| Charged | | | | |
| Original | 3 | 3 | | - 3 |
| Supplementary | | | | |
| Amount surrendered during the year (31 March 2011) | | | | 3 |
| Capital | | | | |
| Voted | | | | |
| Original | 8,05,00 | 8,05,00 | 4,21,62 | - 3,83,38 |
| Supplementary | | 0,03,00 | 7,21,02 | 3,03,30 |
| Amount surrendered during the year (31 March 2011) | | | | 3,83,41 |

Notes and comments:

Revenue

Voted

- 1. In view of final saving of ₹ 6,01.64 lakh, supplementary grant of ₹ 7,66.30 lakh obtained in March 2011 to meet expenditure on *Vishvakarma Contributory Pension Scheme* and increase in plan ceiling of *Unemployment Allowance Scheme* was excessive.
- 2. In the context of final saving of ₹ 6,01.64 lakh, the surrendered of ₹ 6,21.29 lakh was excessive, resulted excess mainly occurred under heads "2230-01-101(01) Divisional and District Office (₹ 12.34 lakh)" and "01-101(02) Mobile Industrial Court (₹ 3.92 lakh)".
- 3. Saving occurred mainly under the following heads :-

| | Head | | Total grant | Actual expenditure (<i>₹in lakh</i>) | Excess + Saving - |
|-------------|---|---------|-------------|--|----------------------|
| 01. 101. | Labour and Employment Labour Industrial Relations Divisional and District Office | | | | |
| | O R | 7,29.82 | 6,78.30 | 6,90.64 | + 12.34 |

An anticipated saving of ₹ 51.52 lakh was attributed mainly for posts remaining vacant.

Reasons for the final excess of ₹ 12.34 lakh have not been intimated (August 2011).

| | Head | | Total grant | Actual expenditure (<i>₹in lakh</i>) | Excess + Saving - |
|-------|----------------------------|---------|-------------|--|----------------------|
| 2230. | Labour and Employment | | | | |
| 01. | Labour | | | | |
| 102. | Working Conditions and Saf | ety | | | |
| (01) | Inspector of Workers | • | | | |
| | 0 | 6,81.38 | | | |
| | | | 6,02.72 | 6,04.21 | + 1.49 |
| | R | - 78.66 | | | |

An anticipated saving of ₹ 78.66 lakh was attributed mainly to posts remaining vacant and non-sanction of ACP to officers and employees.

- 01. Labour
- 103. General Labour Welfare
- (06) Vishvakarma Contributory Pension Scheme

Supplementary grant of ₹ 2,86.60 lakh obtained in March 2011 for *Vishvakarma Contributory Pension Scheme* was excessive in view of the anticipated saving under the head.

An anticipated saving of ₹ 1,45.73 lakh was attributed mainly to modification in *Vishwakarma Contributory Pension Scheme*.

- 03. Training
- 003. Training of Craftsmen and Supervisors
- (01) Crafts Training Scheme

An anticipated saving of ₹ 1,52.92 lakh was attributed mainly to posts remaining vacant.

- 3475. Other General Economic Services
- 108. Urban Oriented Employment

Programmes

- (01) Swarn Jayanti Shahari Rozgar Yojana
- [10] Development Work

A provision of $\stackrel{?}{_{\sim}}$ 22,98.10 lakh was estimated to provide self-employment opportunities, development of various basic and physical amenities and social activities to uplift the urban population living below the poverty line. However, due to less receipt of funds from the Government of India which resulted in less state share released by the State Government, the provision of $\stackrel{?}{\sim}$ 4,76.15 lakh was re-appropriated to other heads on 31 March 2011.

GRANT No. 023 - (Concld.)

4. Saving mentioned in note (3) above was offset by excess expenditure which occurred mainly under the following head:-

| | Head | | Total grant | Actual expenditure (<i>₹in lakh</i>) | Excess + Saving - |
|-------------|--|--------------------|-------------|--|-------------------|
| 01. 101. | Labour and Employment Labour Industrial Relations Mobile Industrial Court | | | | |
| | O R | 3,38.91 1,99.10 | 5,38.01 | 5,41.93 | + 3.92 |

Additional funds of \mathbb{Z} 1,99.10 lakh were provided through re-appropriation on 31 March 2011 for implementation of recommendations of Padamnaman Samiti constituted for revision of pay scales of Hon'ble Judges.

Capital

Voted

1. Saving occurred mainly under the following head:-

| | Head | | Total grant | Actual expenditure (₹in lakh) | Excess + Saving - |
|------|--|-----------|-------------|-------------------------------------|----------------------|
| 203. | Capital Outlay on Other Soci Employment Vocational Training Improve Project (under World Bank a | ement | | | |
| [01] | Tools and Plants | | | | |
| | 0 | 6,95.00 | 3,54.47 | 3,54.50 | + 0.03 |
| | R | - 3,40.53 | | | |

Provision of $\not\in$ 6,95.00 lakh was estimated for Vocational Training Improvement Project in 10 ITI's. However, due to (i) non receipt of sufficient tenders, (ii) less receipt of materials from the firms against purchase orders and (iii) some of the materials supplied by the firms were rejected due to technical reasons, there was an anticipated saving of $\not\in$ 3,40.53 lakh under the head.

GRANT No. 024 - EDUCATION, ART AND CULTURE

Major heads: Revenue - 2070. Other Administrative Services,

2202. General Education,2203. Technical Education,

2204. Sports and Youth Services and

2205. Art and Culture

Capital - 4202. Capital Outlay on Education, Sports,

Art and Culture

| | | Total grant or appropriation | Actual expenditure (<i>₹in thousand</i>) | Excess + Saving - |
|--|-------------|--|--|-------------------|
| Revenue | | | | |
| Voted | | | | |
| Original | 97,65,16,86 | 99,37,03,48 | 96,79,61,73 | - 2,57,41,75 |
| Supplementary | 1,71,86,62 | <i>,,,,,,,,,,,,,,,,,,,,,,,,,,,,,,,,,,,,,</i> | 30,73,01,73 | 2,57,11,75 |
| Amount surrendered during the year (31 March 2011) | | | | 2,59,40,21 |
| Charged | | | | |
| Original | 7 | | | |
| Supplementary | 1,75 | 1,82 | 1,72 | - 10 |
| Amount surrendered during the year (31 March 2011) | | | | 10 |
| Capital | | | | |
| Voted | | | | |
| Original | 29,27,59 | 26 14 00 | 26 00 42 | 12 66 |
| Supplementary | 6,86,50 | 36,14,09 | 36,00,43 | - 13,66 |
| Amount surrendered during the year (31 March 2011) | | | | 4,72 |

Notes and comments:

Revenue

Voted

- 1. Supplementary grant of ₹ 1,71,86.62 lakh obtained in March 2011 was unnecessary as the actual expenditure was even less than the original budget estimates.
- 2. In view of final saving of ₹ 2,57,41.75 lakh, the surrender of ₹ 2,59,40.21 lakh was excessive which resulted in excess expenditure occurred under head "2202-01-101(01) Upper Primary Schools for Boys".
- 3. Saving occurred mainly under the following heads:-

| | Head | | Total grant | Actual expenditure (<i>₹in lakh</i>) | Excess + Saving - |
|-------|-------------------------|--------------|-------------|--|-------------------|
| 2202. | General Education | | | | |
| 01. | Elementary Education | | | | |
| 101. | Government Primary Sch | ools | | | |
| (01) | Upper Primary Schools f | or Boys | | | |
| | 0 | 19,71,37.15 | | | |
| | | 15,71,67716 | 18,24,19.27 | 18,26,27.44 | +2,08.17 |
| | R | - 1,47,17.88 | , , , | , , . | , |

| | Head | | Total grant | Actual expenditure (<i>₹in lakh</i>) | Excess + Saving - |
|------|---------------------------|------------|-------------|--|----------------------|
| | General Education | | | | |
| | Elementary Education | | | | |
| | Government Primary School | | | | |
| (02) | Upper Primary Schools for | Girls | | | |
| | 0 | 2,46,73.33 | | | |
| | | | 2,07,97.99 | 2,07,92.17 | - 5.82 |
| | R | - 38,75.34 | | | |

An anticipated saving of ₹ 1,85,93.22 lakh under the above two heads was attributed mainly to (i) posts remaining vacant, (ii) non-promotion of II grade teachers and (iii) non appointments on the posts of teachers.

Reasons for the final excess of ₹ 2,08.17 lakh under head "01-101(01)" and final saving of ₹ 5.82 lakh under head "01-101(02)" have not been intimated (August 2011).

- 01. Elementary Education
- 101. Government Primary Schools
- (03) Primary Schools for Boys

An anticipated saving of ₹81,75.60 lakh was attributed mainly to posts remaining vacant.

Reasons for the final saving of ₹ 6.96 lakh have not been intimated (August 2011).

- 01. Elementary Education
- 800. Other expenditure
- (05) Madarsa School

Provision of ₹ 12,00.00 lakh was estimated for honorarium to Madarsa Para teachers. The target was 2619 Madarsa Para teachers. However, due to less release of grants to Madarsa schools, provision of ₹ 4,19.94 lakh was re-appropriated to other heads on 31 March 2011.

- 01. Elementary Education
- 800. Other expenditure
- (06) Woman Para teachers

Provision of $\not\in$ 5,00.00 lakh was estimated for honorarium to female Para teachers. The target was 1839 female Para teachers. However, as the payment was made from balance amount of previous years lying under Personal Deposit Account, the entire provision of $\not\in$ 5,00.00 lakh was re-appropriated to other heads on 31 March 2011. The provision of $\not\in$ 5,00.00 lakh was also re-appropriated during 2009-10 on same reason.

- 02. Secondary Education
- 101. Inspection
- (01) General expenditure

An anticipated saving of ₹ 3,06.27 lakh was attributed to abolition of self finance scheme for computer training in schools and the matter was under litigation.

| Head 2202. General Education 02. Secondary Education 107. Scholarships (07) Pre-metric Scholarships to students of | | | Total grant | Actual expenditure (<i>₹in lakh</i>) | Excess + Saving - |
|---|------------------------|-------------|-------------|--|-------------------|
| | | students of | | | |
| | Other Backward Classes | | | | |
| | 0 | 9,86.40 | 5.02.00 | 5.00.05 | 0.01 |
| | R | - 3.93.42 | 5,92.98 | 5,92.97 | - 0.01 |

Provision of \gtrless 9,86.40 lakh was estimated for pre-metric scholarships for OBC students. The target was 176450 students. However, due to less number of beneficiaries, a provision of \gtrless 3,93.42 lakh was re-appropriated to other heads on 31 March 2011.

- 02. Secondary Education
- 109. Government Secondary Schools
- (01) Boys School

An anticipated saving of ₹ 2,96,90.26 lakh was attributed mainly to (i) posts remaining vacant, (ii) non-payment of arrears of Sixth Pay Commission and (iii) less receipt of claims.

Reasons for the final excess of ₹ 41.08 lakh have not been intimated (August 2011).

- 02. Secondary Education
- 109. Government Secondary Schools
- (02) Girls School

An anticipated saving of ₹ 31,72.36 lakh was attributed mainly to posts remaining vacant.

- 02. Secondary Education
- 109. Government Secondary Schools
- (07) National Secondary Education Expedition

Provision of $\ge 21,60.00$ lakh was estimated for up gradation of 1900 upper primary schools to secondary schools and construction of additional 1000 class rooms as per the announcement in budget speech. In the scheme, 75 percent share was Government of India and State share was 25 percent. However, due to non-receipt of funds from the Government, entire provision of $\ge 16,20.00$ lakh under CSS was re-appropriated to other heads

- 31 March 2011 and only state share was increased by ₹ 3,35.00 lakh through re-appropriation on 31 March 2011 resulted in there was an anticipated saving of ₹ 12,85.00 lakh.
 - 03. University and Higher Education
 - 102. Assistance to Universities
 - (04) Grants to Open University, Kota

| O | 3,50.00 | | | |
|---|-----------|-------|-------|--|
| | | 87.50 | 87.50 | |
| R | - 2,62.50 | | | |

| | Head | | Total grant | Actual expenditure (₹in lakh) | Excess + Saving - |
|-------------|---|-----------|-------------|-------------------------------------|----------------------|
| 03. 102. | General Education University and Higher Educa Assistance to Universities Grants to Maharshi Dayanan Saraswati University, Ajmer | d | | | |
| | O R | 3,40.00 | 1,70.00 | 1,70.00 | |
| 102. | University and Higher Educa Assistance to Universities Grants to Sanskrit University | | | | |
| | O R | 2,26.00 | 1,21.69 | 1,21.69 | |
| 102. | University and Higher Educa Assistance to Universities Grants to Kota University | ntion | | | |
| | 0 | 1,50.00 | 37.50 | 37.50 | |
| | R | - 1,12.50 | | | |

Provision of \ref{thmu} 6,49.31 lakh under the above four heads was re-appropriated to other heads on 31 March 2011 to finance the difference amount of income and expenditure of University as per the decision taken by subcommittee of co-ordination committee of Rajasthan constituted by the Hon'ble Chancellor. The saving occurred due to payment of grant from the amount which remained as balance after adjustment of percentage of income of University from the total expenditure to be incurred on sanctioned posts by the State Government.

- 03. University and Higher Education
- 103. Government Colleges and Institutes
- (01) Basic Training College

Provision of ₹ 1,05.53 lakh was re-appropriated to other heads on 31 March 2011 due to less receipt of funds from the Government of India.

- 03. University and Higher Education
- 103. Government Colleges and Institutes
- (02) Government College (for men)

Provision of ₹ 8,15.24 lakh was re-appropriated to other heads on 31 March 2011 mainly due to non-release of orders for payment of 40 *percent* arrear of pay fixation to lecturers which was due from 01-01-2006 to 30-09-2009 as per the recommendation of Sixth Pay Commission (UGC).

| Head | | | Total grant | Actual expenditure (₹in lakh) | Excess + Saving - |
|-------------|---|--------------------|-------------|-------------------------------------|----------------------|
| 04. 200. | General Education Adult Education Other Adult Education Prog Through the Director, Liter Continuous Education | | | | |
| | O R | 6,35.31 - 96.76 | 5,38.55 | 5,38.54 | - 0.01 |

The provision of \ref{thmu} 6,35.31 lakh was estimated to literate the persons of 15-35 age group illiterates through Continuous Education Centres specially literate the women to prepare them for self employment through vocational training, teach them to take care of health and family welfare through dialogs in camps and to get free the society from illiteracy. However, due to posts remaining vacant and non-compliance the government directions, the provision of \ref{thmu} 96.76 lakh was re-appropriated to other heads on 31 March 2011.

- 04. Adult Education
- 200. Other Adult Education Programme
- (02) Literate India Expedition

- 05. Language Development
- 103. Sanskrit Education
- (03) Sanskrit School

An anticipated saving of ₹ 2,78.83 lakh was attributed mainly to non-payment of additional instalment of dearness allowance during 2010-11 w.e.f. January 2011, as the orders was released on 23 March 2011.

2203. Technical Education

102. Assistance to University for Technical Education

(05) Rajasthan Technical University, Kota

A provision of ₹ 3,38.50 lakh was re-appropriated to other heads on 31 March 2011 due to non-release of grant as the University have sufficient funds of previous years.

4. Saving mentioned in note (3) above was offset by excess expenditure, which occurred mainly under the following heads:-

| | Head | | Total grant | Actual expenditure (₹in lakh) | Excess + Saving - |
|-----|--|---------------------|-------------|-------------------------------------|-------------------|
| 01. | General Education Elementary Education Direction and Administration General expenditure | | | | |
| | O R | 40,60.96 7,50.04 | 48,11.00 | 48,10.43 | - 0.57 |

Additional funds of ₹ 7,50.04 lakh were provided through re-appropriation on 31 March 2011 for payment of supply of course books (Pathya Pustak) to Rajasthan Pathya Pustak Mandal.

- 01. Elementary Education
- 101. Government Primary Schools
- (05) Primary Schools (through the Director, Sanskrit Education)

O 60,52.00 63,55.00 63,55.00 .

Additional funds of ₹ 3,03.00 lakh were provided through re-appropriation on 31 March 2011 for payment of pay and allowances to newly appointed officials.

- 01. Elementary Education
- 101. Government Primary Schools
- (06) Public Schools

| O | 7,28.81 | | | |
|---|---------|---------|---------|--------|
| | | 8,26.69 | 8,26.05 | - 0.64 |
| R | 97.88 | | | |

Additional funds of ₹ 97.88 lakh were provided through re-appropriation on 31 March 2011 to meet expenditure on payment of dearness allowance at increased rate.

- 01. Elementary Education
- 102. Assistance to Non Government Primary Schools
- (01) Upper Primary Schools for boys

| 0 | 6,63.00 | | | |
|---|---------|----------|----------|--------|
| | | 16,47.97 | 16,47.94 | - 0.03 |
| R | 9,84.97 | | | |

- 01. Elementary Education
- 102. Assistance to Non Government Primary Schools
- (02) Upper Primary Schools for girls

| O | 5,94.00 | | | |
|---|---------|----------|----------|--------|
| | | 13,65.69 | 13,69.55 | + 3.86 |
| R | 7,71.69 | | | |

| | Head | | Total grant | Actual expenditure (₹in lakh) | Excess + Saving - |
|------|---|--------------------|-------------|-------------------------------------|-------------------|
| 102. | General Education Elementary Education Assistance to Non Governm Schools Primary Schools for boys | ent Primary | | | |
| | O R | 6,91.00 9,72.56 | 16,63.56 | 16,63.55 | - 0.01 |
| 102. | Elementary Education Assistance to Non Governm Schools Primary Schools for girls | ent Primary | | | |
| | O R | 4,33.00 6,77.22 | 11,10.22 | 11,10.22 | |
| 102. | Elementary Education Assistance to Non Governm Schools Specific Schools | ent Primary | | | |
| | O | 6,09.00 | 16,21.17 | 16,21.16 | - 0.01 |
| | R | 10,12.17 | , | • | |

Additional funds of $\stackrel{?}{\stackrel{\checkmark}}$ 44,18.61 lakh under the above five heads were provided through re-appropriation on 31 March 2011 for payment of outstanding liabilities of officials of aided institutions by the State Government.

- 01. Elementary Education
- 103. Assistance to Local Bodies for Primary Education
- (01) Assistance to Panchayat Samitis for Primary Schools

| 0 | 17,50,00.01 | | | |
|---|-------------|-------------|-------------|--|
| | | 18,00,00.00 | 18,00,00.00 | |
| R | 49,99.99 | | | |

- 01. Elementary Education
- 104. Inspection
- (01) General expenditure

| 0 | 52,45.25 | | | |
|---|----------|----------|----------|--------|
| | | 62,01.47 | 61,99.98 | - 1.49 |
| R | 9,56.22 | | | |

Additional funds of ₹ 59,56.21 lakh under the above two heads were provided through re-appropriation on 31 March 2011 to meet expenditure on payment of dearness allowance at increased rate.

| | Head | | Total grant | Actual expenditure (<i>₹in lakh</i>) | Excess + Saving - |
|-------------|--|--------------------|-------------|--|----------------------|
| 01. 109. | General Education Elementary Education Scholarships and Incentives Pre-metric Scholarships for ch of Scheduled Caste | ildren | | | |
| | O R | 1,83.50 7,19.42 | 9,02.92 | 9,02.92 | |
| 109. | Elementary Education Scholarships and Incentives Pre-metric Scholarships for ch of Scheduled Tribe | ildren | | | |
| | 0 | 1,28.50 | 7,53.67 | 7,53.67 | |
| | R | 6,25.17 | 1,55.01 | 1,33.01 | •• |

Additional funds of ₹ 13,44.59 lakh under the above two heads were provided through re-appropriation on 31 March 2011 due to increase in rates of scholarship by the State Government.

- 01. Elementary Education
- 111. Serva Shiksha Abhiyan
- (04) Grants under XIII Finance Commission
- [01] Serva Shiksha Abhiyan- general expenditure

Additional funds of \ge 1,15,13.42 lakh were provided through re-appropriation on 31 March 2011 due to receipt of more funds from the Government of India for implementation of recommendations of XIII Finance Commission.

- 02. Secondary Education
- 001. Direction and Administration
- (01) General expenditure

Additional funds of ₹ 1,33.98 lakh were provided through re-appropriation on 31 March 2011 due to increase in number of girls students for *Gargi Awards* who scored more than 75 *percent* marks.

- 02. Secondary Education
- 107. Scholarships
- (05) Pre-metric Scholarships to students of Scheduled Castes

| O | 9,80.00 | | | |
|---|---------|----------|----------|--|
| | | 15,90.53 | 15,90.53 | |
| R | 6,10.53 | | | |

| | Head | 1 | Fotal grant | Actual expenditure (<i>₹in lakh</i>) | Excess + Saving - |
|-------|---------------------------------|----------|-------------|--|-------------------|
| 2202. | General Education | | | | |
| 02. | Secondary Education | | | | |
| 107. | Scholarships | | | | |
| (06) | Pre-metric Scholarships to stud | dents of | | | |
| | Scheduled Tribes | | | | |
| | O | 7,00.00 | 13,06.39 | 13,08.15 | + 1.76 |
| | R | 6,06.39 | | | |

Provision of ₹ 16,80.00 lakh under the above two heads was estimated for pre-metric scholarships to the 145363 students of SC and 176450 students of ST. Further, additional funds of ₹ 12,16.92 lakh under the above two heads were provided through re-appropriation on 31 March 2011 for payment of scholarships at increased rate as per the announcement in budget speech.

- 02. Secondary Education
- 107. Scholarships
- (11) Pre-metric Scholarships to students of minority class

Provision of $\stackrel{?}{\stackrel{?}{?}}$ 4,00.00 lakh was estimated for pre-metric scholarships to the students of minority. Further, additional funds of $\stackrel{?}{\stackrel{?}{?}}$ 3,27.39 lakh were provided through re-appropriation on 31 March 2011 for payment of scholarships as per actual number of beneficiaries.

- 02. Secondary Education
- 109. Government Secondary Schools
- (08) Girls Hostel

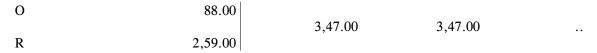
Provision of \ge 15,72.50 lakh was estimated for construction of girls hostels in 186 backward areas. The target was 112 schools. Further, additional funds of \ge 19,05.18 lakh were provided through re-appropriation on 31 March 2011 due to receipt of more funds from the Government of India.

- 02. Secondary Education
- 109. Government Secondary Schools
- (09) Model School



Additional funds of ₹ 10,87.98 lakh were provided through re-appropriation on 31 March 2011 due to establishing the model schools in backward areas.

- 02. Secondary Education
- 110. Assistance to Non-Government Secondary Schools
- (01) Sainik Schools



| | Head | | Total grant | Actual expenditure (<i>₹in lakh</i>) | Excess + Saving - |
|-------|----------------------------|----------|-------------|--|-------------------|
| 2202. | General Education | | | | |
| 02. | Secondary Education | | | | |
| 110. | Assistance to Non-Governme | nt | | | |
| | Secondary Schools | | | | |
| (02) | Other Schools | | | | |
| | 0 | 45,12.00 | 85,82.00 | 85,82.00 | |
| | R | 40,70.00 | , | , | |

Additional funds of $\stackrel{?}{\stackrel{\checkmark}}$ 43,29.00 lakh under the above two heads were provided through re-appropriation on 31 March 2011 due to release of more grants for payment of pay and allowances to the employees working in these institutions.

- 03. University and Higher Education
- 001. Direction and Administration
- (01) Directorate

Additional funds of ₹ 1,19.45 lakh were provided through re-appropriation on 31 March 2011 mainly for payment of arrears of pay fixation of Sixth Pay Commission, house rent allowance and dearness allowance at increased rate to lecturers.

- 03. University and Higher Education
- 102. Assistance to Universities
- (01) Grants to Rajasthan University

| 0 | 40,00.00 | | | |
|---|----------|----------|----------|--|
| | | 49,00.00 | 49,00.00 | |
| R | 9,00.00 | | | |

- 03. University and Higher Education
- 102. Assistance to Universities
- (02) Grants to Jai Narain Vyas University, Jodhpur

| O | 29,97.00 | | | |
|---|----------|----------|----------|--|
| | | 50,00.00 | 50,00.00 | |
| R | 20,03.00 | | | |

- 03. University and Higher Education
- 102. Assistance to Universities
- (03) Grants to Sukhadia University

| 0 | 12,15.00 | | | |
|---|----------|----------|----------|--|
| | | 18,00.00 | 18,00.00 | |
| R | 5,85.00 | | | |

- 03. University and Higher Education
- 102. Assistance to Universities
- (10) Grants to Law University

| 0 | 3,80.00 | | | |
|---|---------|---------|---------|--|
| | | 5,30.00 | 5,30.00 | |
| R | 1,50.00 | | | |

| | Head | | Total grant | Actual expenditure (₹in lakh) | Excess + Saving - |
|-------|------------------------------------|----------|-------------|-------------------------------|-------------------|
| 2202. | General Education | | | | |
| 03. | University and Higher Educa | ition | | | |
| 103. | Government Colleges and Ins | stitutes | | | |
| (03) | 3) Government Colleges (for women) | | | | |
| | 0 | 74,84.43 | 83,19.26 | 83,19.54 | + 0.28 |
| | R | 8,34.83 | 22,22.20 | , | |

Additional funds of ₹ 44,72.83 lakh under the above five heads were provided through re-appropriation on 31 March 2011 due to release of more grants.

- 03. University and Higher Education
- 104. Assistance to Non-Government Colleges and Institutes
- (01) Teachers Training Colleges

Provision of $\stackrel{?}{\underset{?}{?}}$ 2,86.20 lakh was estimated to improve teachers education. Further, additional funds of $\stackrel{?}{\underset{?}{?}}$ 1,31.77 lakh were provided through re-appropriation on 31 March 2011 due to release of more grants to training colleges.

- 03. University and Higher Education
- 104. Assistance to Non-Government Colleges and Institutes
- (02) Colleges

Additional funds of $\stackrel{?}{\underset{?}{?}}$ 14,35.79 lakh were provided through re-appropriation on 31 March 2011 to meet expenditure on pay and allowances of lecturers and non teaching staff of aided colleges.

- 05. Language Development
- 103. Sanskrit Education
- (04) Assistance to Non-Government Sanskrit Institutions
- [01] Other Institutions

| 0 | 4,25.00 | | | |
|---|---------|---------|---------|--|
| | | 8,99.97 | 8,99.97 | |
| R | 4,74.97 | | | |

Additional funds of ₹ 4,74.97 lakh were provided through re-appropriation on 31 March 2011 mainly for (i) payment of regular salary due from the year 2009-10 as per the orders of the State Government, (ii) payment of outstanding grants to Shri Digamber Jain Acharya Sanskrit College, Jaipur as per the decision of hon'ble court and (iii) payment of outstanding grants to Non-Government Aided Education Institutions under the department.

- 80. General
- 003. Training
- (03) District Education and Training School

| O | 21,90.34 | | | |
|---|----------|----------|----------|--------|
| | | 29,04.87 | 29,04.67 | - 0.20 |
| R | 7,14.53 | | | |

Additional funds of ₹ 7,14.53 lakh were provided through re-appropriation on 31 March 2011 for fulfilment of vacant posts by transfer in Teachers Training Institution and unexpected payment of dearness allowance at increased rate.

| | Head | | Total grant | Actual expenditure (₹in lakh) | Excess + Saving - |
|------|---|---------|-------------|-------------------------------------|----------------------|
| 001. | Technical Education Direction and Administration Board of Technical Education | | | | |
| | O | 2,50.59 | 3,37.28 | 3,37.50 | + 0.22 |
| | R | 86.69 | , | , | |

Additional funds of ₹ 86.69 lakh were provided through re-appropriation on 31 March 2011 due to payment of dearness allowance at increased rate.

- 105. Polytechnics
- (01) General expenditure

Additional funds of ₹ 6,81.02 lakh were provided through re-appropriation on 31 March 2011 for payment of arrears of AICTE pay scales to officers and lecturers of Polytechnic Colleges.

Reasons for the final excess of ₹ 13.55 lakh have not been intimated (August 2011).

- 2204. Sports and Youth Services
- 101. Physical Education
- (02) Sports Department- Various Sports Programme

Additional funds of ₹ 4,55.88 lakh were provided through re-appropriation on 31 March 2011 due to release of more grants.

- 104. Sports and Games
- (01) Grants to Rajasthan Sports Council

Additional funds of \ge 1,00.00 lakh were provided through re-appropriation on 31 March 2011 due to release of more grants to Rajasthan Sports Council.

- 2205. Art and Culture
- 102. Promotion of Arts and Culture
- (02) Incentive to Lalit Kala Academy

Additional funds of $\ge 2,01.33$ lakh were provided through re-appropriation on 31 March 2011 due to release of more grants to Academy.

| | Head | | Total grant | Actual expenditure (<i>₹in lakh</i>) | Excess + Saving - |
|------|---|-------|-------------|--|-------------------|
| 102. | Art and Culture Promotion of Arts and Cult Grants-in-aid to Autonomou and Voluntary Agencies | | | | |
| | O R | 10.00 | 1,19.98 | 1,19.98 | |

Additional funds of \mathbb{T} 1,09.98 lakh were provided through re-appropriation on 31 March 2011 due to release of more grants to Autonomous Bodies and Voluntary Agencies and grants for organise the Jaipur International Film Festival.

- 103. Archaeology
- (01) General Expenditure



Reasons for providing the additional funds of \ge 84.27 lakh through re-appropriation on 31 March 2011 have not been intimated (August 2011).

GRANT No. 025 - TREASURY AND ACCOUNTS ADMINISTRATION

Major head: Revenue - 2054. Treasury and Accounts Administration

| | | Total grant or appropriation | Actual expenditure (<i>₹in thousand</i>) | Excess + Saving - |
|---|------------|------------------------------|--|----------------------|
| Revenue | | | | |
| Voted | | | | |
| Original | 1,02,57,51 | 1,03,71,75 | 1,00,31,02 | - 3,40,73 |
| Supplementary | 1,14,24 | , , , | , , , | , , |
| Amount surrendered during the year (31 March 2011) | | | | 3,00,44 |
| Charged | | | | |
| Original | 4 | 27 | 15 | - 12 |
| Supplementary | 23 | | | |
| Amount surrendered during the year (31 March 2011) | | | | 3 |

Notes and comments:

Revenue

Voted

- 1. Supplementary grant of ₹ 1,14.24 lakh obtained in March 2011 mainly to meet expenditure on payment of dearness allowance at increased rate was unnecessary as the actual expenditure was even less than the original budget estimates.
- 2. Out of final saving of ₹ 3,40.73 lakh, a sum of ₹ 40.29 lakh remained unsurrendered.
- 3. Saving occurred mainly under the following heads :-

| | Head | | Total grant | Actual expenditure (<i>₹in lakh</i>) | Excess + Saving - |
|--------------|---|--|-------------|--|-------------------|
| 095. (01) | Treasury and Accour Directorate of Accou Director, Treasury an Rajasthan | nts and Treasuries | | | |
| | O R | 6,62.33 | 6,37.72 | 6,00.95 | - 36.77 |
| | An anticipated saving | - 24.01 g of ₹ 24.61 lakh was att saving of ₹ 36.77 lakh l | • 1 | C | |

Reasons for the final saving of $\stackrel{?}{\sim}$ 36.77 lakh have not been intimated (August 2011).

097. Treasury Establishment

(01) Treasury Establishment

| O | 60,90.46 | | | |
|---|-----------|----------|----------|--------|
| S | 1,00.00 | 60,68.34 | 60,65.27 | - 3.07 |
| R | - 1,22.12 | | | |

Supplementary grant of ₹ 1,00.00 lakh obtained in March 2011 to meet expenditure on payment of dearness allowance at increased rate was excessive in view of anticipated saving under the head.

An anticipated saving of ₹ 1,22.12 lakh was attributed mainly to (i) posts remaining vacant in Treasuries and Sub-Treasuries, (ii) non-receipt of sanction for purchase of furniture under Central Pension Payment Scheme, (iii) less receipt of claims from NIC for maintenance of computers in Treasuries and Sub-Treasuries and (iv) less receipt of claim for printing of cheques by Nasik Printing Press.

GRANT No. 025 - (Concld.)

| | Head | | Total grant | Actual expenditure (<i>₹in lakh</i>) | Excess + Saving - |
|------|---|-----------|-------------|--|-------------------|
| 098. | Treasury and Accounts Adn Local Fund Audit Director, Local Fund Accou | | | | |
| | O | 19,27.04 | 17,65.39 | 17,65.35 | - 0.04 |
| | R | - 1,61.65 | , | , | |

An anticipated saving of $\stackrel{?}{\stackrel{?}{\sim}} 1,61.65$ lakh was attributed mainly to 92 posts remaining vacant under Accounts Officer/ Assistant Accounts Officer/ Junior Accountant and other cadres.

GRANT No. 026 - MEDICAL AND PUBLIC HEALTH AND SANITATION

Major heads: Revenue - 2210. Medical and Public Health,

2211. Family Welfare and

3606. Aid Materials and Equipment

Capital - 4210. Capital Outlay on Medical and Public Health

| | | Total grant or appropriation | Actual expenditure (₹in thousand) | Excess + Saving - |
|--|-------------|------------------------------|-----------------------------------|-------------------|
| Revenue | | | | |
| Voted | | | | |
| Original | 28,06,94,86 | | | |
| Supplementary | 52 | 28,06,95,38 | 24,45,17,98 | - 3,61,77,40 |
| Amount surrendered during the year (31 March 2011) | | | | 3,57,68,38 |
| Charged | | | | |
| Original | 23,51 | | | |
| Supplementary | 1,26,69 | 1,50,20 | 1,34,69 | - 15,51 |
| Amount surrendered during the year (31 March 2011) | | | | 15,51 |
| Capital | | | | |
| Voted | | | | |
| Original | 4,16,60 | | | |
| Supplementary | 17,98,24 | 22,14,84 | 20,95,57 | - 1,19,27 |
| Amount surrendered during the year (31 March 2011) | | | | 1,22,17 |

Notes and comments:

Revenue

Voted

- 1. Out of final saving of ₹ 3,61,77.40 lakh, a sum of ₹ 4,09.02 lakh remained unsurrendered.
- 2. Saving occurred mainly under the following heads:-

| | Head | | Total grant | Actual expenditure <i>(₹in lakh)</i> | Excess + Saving - |
|-------|------------------------------|----------|-------------|--|-------------------|
| 2210. | Medical and Public Health | | | | |
| 01. | Urban Health Services- Allor | athy | | | |
| 110. | Hospital and Dispensaries | • | | | |
| (01) | Teaching Hospitals | | | | |
| [04] | P. B. M. Men's Hospital, Bil | kaner | | | |
| | 0 | 22,14.80 | | | |
| | S | 0.08 | 21,16.41 | 21,15.51 | - 0.90 |
| | R | - 98.47 | | | |

An anticipated saving of ₹ 98.47 lakh was attributed mainly to posts remaining vacant.

| | Head | | Total grant | Actual expenditure (<i>₹in lakh</i>) | Excess + Saving - |
|---------------------|--|------------------------------|------------------------|--|-------------------|
| 01. 110. (01) | Medical and Public Health Urban Health Services- Allop Hospital and Dispensaries Teaching Hospitals Sawai Man Singh Hospital, Ja | · | | | |
| | 0 | 88,52.51 | | | |
| | R - | 19,49.35 | 69,03.16 | 69,13.41 | + 10.25 |
| | An anticipated saving of ₹ 19 | ,49.35 lakh was | attributed mainly to p | osts remaining vacant. | |
| | Reasons for the final excess of | of ₹ 10.25 lakh ha | ave not been intimated | d (August 2011). | |
| 110. (01) | Urban Health Services- Allop Hospital and Dispensaries Teaching Hospitals T. B. Hospital, Jaipur | athy | | | |
| | 0 | 6,88.79 | 5 00 22 | 5 00 71 | 1.62 |
| | R | - 98.46 | 5,90.33 | 5,88.71 | - 1.62 |
| 110. (01) | Urban Health Services- Allop Hospital and Dispensaries Teaching Hospitals Mahatma Gandhi Hospital, Jo | · | | | |
| | O S R | 32,76.75 0.05 10,49.71 | 22,27.09 | 22,27.14 | + 0.05 |
| 110. (01) | Urban Health Services- Allop Hospital and Dispensaries Teaching Hospitals Maharao Bhim Singh Hospita | · | | | |
| | 0 | 17,42.66 | 16 25 22 | 16 24 60 | 0.55 |
| | R | - 1,07.43 | 16,35.23 | 16,34.68 | - 0.55 |
| 110. (01) | Urban Health Services- Allop Hospital and Dispensaries Teaching Hospitals New Hospital, Kota | athy | | | |
| | 0 | 1,27.26 | CA 21 | (4.21 | 0.10 |
| | R | - 62.95 | 64.31 | 64.21 | - 0.10 |
| 110. (01) | Urban Health Services- Allop Hospital and Dispensaries Teaching Hospitals Pandit Deendayal Upadhyay Hospital, Jaipur | athy | | | |
| | 0 | 2,18.06 | 1 60 52 | 1 60 62 | . 0.10 |
| | R | - 57.54 | 1,60.52 | 1,60.62 | + 0.10 |

An anticipated saving of $\stackrel{?}{_{\sim}}$ 13,76.09 lakh under the above five heads was attributed mainly to posts remaining vacant.

| | Head | | Total grant | Actual expenditure (<i>₹in lakh</i>) | Excess + Saving - |
|-------------|---|----------------------------------|-------------|--|-------------------|
| 01. 110. | Medical and Public Health Urban Health Services- Al Hospital and Dispensaries Other Hospitals and Dispensaries General Hospital | lopathy | | | |
| | O S R | 3,43,72.90 0.01 - 85,23.45 | 2,58,49.46 | 2,57,82.08 | - 67.38 |

An anticipated saving of ₹85,23.45 lakh was attributed mainly to posts remaining vacant.

Reasons for the final saving of ₹ 67.38 lakh have not been intimated (August 2011).

- 01. Urban Health Services- Allopathy
- 110. Hospital and Dispensaries
- (03) Other Hospitals and Dispensaries
- [03] T.B. Clinic

An anticipated saving of ₹ 1,69.95 lakh was attributed mainly to posts remaining vacant.

02. Urban Health Services-

Other System of Medicine

- 101. Ayurveda
- (01) Direction and Administration

An anticipated saving of \ge 1,43.55 lakh was attributed mainly to less payment of ACP arrears to officers/ staff of subordinate offices.

- 03. Rural Health Services- Allopathy
- 101. Health Sub-Centres
- (01) Health Sub-Centre

- 03. Rural Health Services- Allopathy
- 103. Primary Health Centres
- (01) Primary Health Centre

An anticipated saving of ₹ 97,41.53 lakh under the above two heads was attributed mainly to posts remaining vacant.

Reasons for the final saving of ₹ 1,33.15 lakh under head "03-103(01)" have not been intimated (August 2011).

| GRANT No. 026 - (Contd.) | | | | | |
|--------------------------|---|--------------------------------|-------------------------|--|----------------------|
| | Head | | Total grant | Actual expenditure (<i>₹in lakh</i>) | Excess + Saving - |
| 04. 101. | Medical and Public Health Rural Health Services- Other Systems of Medicine Ayurveda Hospital and Dispensaries | | | | |
| | 0 | 3,26,18.96 | | | |
| | R | - 69,84.68 | 2,56,34.28 | 2,56,30.53 | - 3.75 |
| | An anticipated saving of ₹ 6 | 9,84.68 lakh was | attributed mainly to re | eduction in plan ceiling. | |
| 105. (01) | Medical Education, Training Research Allopathy Education Medical College, Jaipur | g and | | | |
| | O S R | 89,83.32 0.01 - 13,72.22 | 76,11.11 | 76,05.86 | - 5.25 |
| | An anticipated saving of ₹ 1 | 3,72.22 lakh was | attributed mainly to p | osts remaining vacant. | |
| | Reasons for the final saving | of ₹ 5.25 lakh hav | ve not been intimated | (August 2011). | |
| 105. (01) | Medical Education, Training Research Allopathy Education Medical College, Bikaner | g and | | | |
| | 0 | 41,92.55 | 20.27.22 | 20.27.12 | 0.00 |
| | S R | 0.01 - 12,65.34 | 29,27.22 | 29,27.13 | - 0.09 |
| | An anticipated saving of ₹ 1 | | attributed mainly to p | osts remaining vacant. | |
| 105. (01) | Medical Education, Training Research Allopathy Education Medical College, Udaipur | | | Ç | |
| | O S | 38,95.38 0.01 | 27,80.31 | 27,80.26 | - 0.05 |
| | R | - 11,15.08 | | | _ |
| deployi | An anticipated saving of ment of man power on contra | | | nly to posts remaining | g vacant and |
| 105. (01) | Medical Education, Training Research Allopathy Education Medical College, Ajmer | g and | | | |
| | 0 | 26,99.99 | | | |

An anticipated saving of ₹ 2,48.83 lakh was attributed mainly to posts remaining vacant.

- 2,48.83

R

24,51.16

24,52.44

+ 1.28

| | Head | | Total grant | Actual expenditure (<i>₹in lakh</i>) | Excess + Saving - |
|-------|-----------------------------|------------|-------------|--|-------------------|
| 2210. | Medical and Public Health | | | | |
| 05. | Medical Education, Training | ng and | | | |
| | Research | | | | |
| 105. | Allopathy | | | | |
| (01) | Education | | | | |
| [05] | Medical College, Jodhpur | | | | |
| | 0 | 39,57.21 | | | |
| | S | 0.01 | 27,52.72 | 27,53.75 | + 1.03 |
| | R | - 12,04.50 | | | |

An anticipated saving of ₹ 12,04.50 lakh was attributed mainly to posts remaining vacant.

- 06. Public Health
- 101. Prevention and Control of Diseases
- (01) National Malaria Eradication

Programme

An anticipated saving of $\stackrel{?}{_{\sim}}$ 4,99.31 lakh was attributed mainly to posts remaining vacant and less receipt of materials from the Government of India.

Reasons for the final saving of ₹ 21.79 lakh have not been intimated (August 2011).

- 06. Public Health
- 101. Prevention and Control of Diseases
- (05) National Leprosy Control Programme

An anticipated saving of ₹ 68.91 lakh was attributed mainly to posts remaining vacant.

Reasons for the final saving of ₹ 11.33 lakh have not been intimated (August 2011).

- 06. Public Health
- 101. Prevention and Control of Diseases
- (12) Divisional Chief Medical Officer

An anticipated saving of ₹ 90.14 lakh was attributed mainly to posts remaining vacant.

Reasons for the final saving of ₹ 50.45 lakh have not been intimated (August 2011).

- 06. Public Health
- 101. Prevention and Control of Diseases
- (14) Externally Aided Schemes
- [01] Health Development Programme-State Level

An anticipated saving of ₹ 16,66.39 lakh was attributed mainly to less receipt of funds from the Government of India.

| | Head | | Total grant | Actual expenditure (<i>₹in lakh</i>) | Excess + Saving - |
|-----------------------|--|-----------|-------------|--|-------------------|
| 2211. 001. (03) | Family Welfare Direction and Administration District Family Welfare | | | | |
| | 0 | 22,85.18 | 20,98.99 | 20,98.84 | - 0.15 |
| | R | - 1,86.19 | 20,98.99 | 20,96.64 | - 0.13 |
| 003. (02) | Training Training of Auxiliary Nurse, Dai and Female Health Super | | | | |
| | 0 | 12,25.32 | 11,58.23 | 11,58.24 | + 0.01 |
| | R | - 67.09 | 11,50.25 | 11,50.24 | 1 0.01 |
| 101. (01) | Rural Family Welfare Service Rural Family Welfare Centre Primary Health Centre | | | | |
| | 0 | 17,69.19 | 14 72 42 | 14.72.26 | 0.16 |
| | R | - 2,96.77 | 14,72.42 | 14,72.26 | - 0.16 |

An anticipated saving of ₹ 5,50.05 lakh under the above three heads was attributed mainly to posts remaining vacant.

- 200. Other Services and Supplies
- (01) Conventional Contraceptives

A provision of \mathbf{T} 14,00.00 lakh was estimated in anticipation of material to be received from the Government of India but due to non-receipt of materials in time from the Government of India, there was an anticipated saving of \mathbf{T} 10,40.89 lakh.

However, material was received only for ₹ 4,74.84 lakh from the Government of India which resulted in an excess expenditure of ₹ 1,15.73 lakh.

3. Saving mentioned in note (2) above was offset by excess expenditure, which occurred mainly under the following heads:-

| | Head | | Total grant | Actual expenditure (<i>₹in lakh</i>) | Excess + Saving - |
|-------------|--|------------------------------|-------------|--|-------------------|
| 01. 001. | Medical and Public Health Urban Health Services- Allop Direction and Administration Head Office establishment | | | | |
| | O S R | 37,92.11 0.02 10,00.19 | 47,92.32 | 47,85.59 | - 6.73 |

Additional funds of $\stackrel{?}{\stackrel{?}{?}}$ 10,00.19 lakh were provided through re-appropriation on 31 March 2011 for (i) payment of grants to Jhalawar Medical College Society for building construction and development and (ii) payment of pay and allowances.

Reasons for the final saving of ₹ 6.73 lakh have not been intimated (August 2011).

| | Head | | Total grant | Actual expenditure (<i>₹in lakh</i>) | Excess + Saving - |
|-------------|--|---------------------|-------------|--|----------------------|
| 01. 102. | Medical and Public Health Urban Health Services- Allo Employees State Insurance S Hospital and Dispensaries | 1 " | | | |
| | O R | 42,87.68 1,02.64 | 43,90.32 | 43,91.48 | + 1.16 |

Additional funds of ₹ 1,02.64 lakh were provided through re-appropriation on 31 March 2011 due to hike in drug prices and consumption of more medicines.

- 01. Urban Health Services- Allopathy
- 110. Hospital and Dispensaries
- (03) Other Hospitals and Dispensaries
- [06] Dispensaries and Aid Posts

| O | 38,06.23 | | | |
|---|----------|----------|----------|---------|
| S | 0.01 | 39,03.15 | 38,68.40 | - 34.75 |
| R | 96.91 | | | |

Additional funds of ₹ 96.91 lakh were provided through re-appropriation on 31 March 2011 due to payment of dearness allowance at increased rate.

Reasons for the final saving of ₹ 34.75 lakh have not been intimated (August 2011).

- 02. Urban Health Services-Other System of Medicine
- 101. Ayurveda
- (02) Hospital and Dispensaries
- [01] Hospital and Dispensaries (through the Director, Ayurveda Department

Additional funds of \ge 3,72.68 lakh were provided through re-appropriation on 31 March 2011 due to payment of arrear of ACP to doctors, compounders and other staff deputed in subordinated hospital and dispensaries.

02. Urban Health Services-

Other System of Medicine

- 101. Ayurveda
- (06) Grants-in aid
- [01] Grants to Rajasthan Ayurvedic University, Jodhpur



Additional funds of $\mathbf{7}$ 1,11.00 lakh were provided through re-appropriation on 31 March 2011 due to release of more grants to University.

| | Head | | Total grant | Actual expenditure (<i>₹in lakh</i>) | Excess + Saving - |
|-------------|---|-------------------------------|-------------|--|-------------------|
| 03. 104. | Medical and Public Health Rural Health Services- Allo Community Health Centres Community Health Centre | | | | |
| | O S R | 1,85,66.76 0.01 6,12.76 | 1,91,79.53 | 1,90,35.30 | - 1,44.23 |

Additional funds of ₹ 6,12.76 lakh were provided through re-appropriation on 31 March 2011 due to payment of dearness allowance at increased rate.

Reasons for the final saving of ₹ 1,44.23 lakh have not been intimated (August 2011).

- 06. Public Health
- 104. Drug Control
- (01) Drug Control Establishment
- [01] Through the Director, Medical and Health Services

Additional funds of ₹ 86.12 lakh were provided through re-appropriation on 31 March 2011 due to payment of dearness allowance at increased rate.

Reasons for the final saving of ₹ 6.30 lakh have not been intimated (August 2011).

- 2211. Family Welfare
- 101. Rural Family Welfare Services
- (02) Rural Sub-Centre

Additional funds of ₹ 3,69.68 lakh were provided through re-appropriation on 31 March 2011 for payment of arrears of Sixth Pay Commission and payment of dearness allowance at increased rate.

Reasons for the final excess of ₹ 26.44 lakh have not been intimated (August 2011).

Capital

Voted

- 1. In view of final saving of ₹ 1,19.27 lakh, supplementary grant of ₹ 17,98.24 lakh obtained in March 2011 was excessive.
- 2. In the context of final saving of ₹ 1,19.27 lakh, the surrender of ₹ 1,22.17 lakh was excessive resulted in excess expenditure occurred under head "4210-03-105(07)[01] Medical College, Jaipur".

GRANT No. 027 - DRINKING WATER SCHEME

Major heads: Revenue - 2215. Water Supply and Sanitation

Capital - 4215. Capital Outlay on Water Supply and

Sanitation

| | | Total grant or appropriation | Actual expenditure (₹in thousand) | Excess + Saving - |
|--|-------------|------------------------------|---|-------------------|
| Revenue | | | | |
| Voted | | | | |
| Original | 15,63,12,13 | 16,04,85,57 | 16,20,55,10 | + 15,69,53 |
| Supplementary 15,69,53,452) | 41,73,44 | 10,04,63,37 | (Excess | |
| Amount surrendered during the year | | | | |
| Charged | | | | |
| Original | 5,00 | 5,00 | 2,50 | 2.50 |
| Supplementary | | 3,00 | 2,30 | - 2,50 |
| Amount surrendered during the year (31 March 2011) | | | | 2,45 |
| Capital | | | | |
| Voted | | | | |
| Original | 17,34,64,72 | 18,34,14,70 | 11,28,90,01 | - 7,05,24,69 |
| Supplementary | 99,49,98 | 10,5 1,1 1,70 | 11,20,70,01 | .,,,. |
| Amount surrendered during the year (31 March 2011) | | | | 4,24,00,57 |

Notes and comments:

Revenue

Voted

- 1. The expenditure exceeded the grant by ₹ 15,69,53,452 which requires regularisation.
- 2. In view of final excess of ₹ 15,69.53 lakh, supplementary grant of ₹ 41,73.44 lakh obtained in March 2011 was inadequate.
- 3. Excess occurred mainly under the following heads:-

| | Head | | Total grant | Actual expenditure (<i>₹in lakh</i>) | Excess + Saving - |
|-------|-----------------------------|------------|-------------|--|-------------------|
| 2215. | Water Supply and Sanitation | on | | | |
| 01. | Water Supply | | | | |
| 102. | Rural Water Supply Progra | ammes | | | |
| (01) | Other Rural Water Supply | Schemes | | | |
| | 0 | 5,35,34.00 | | | |
| | S | 20,00.00 | 5,76,99.13 | 5,95,74.33 | $+\ 18,75.20$ |
| | R | 21,65.13 | | | |

Additional funds of $\raiset 21,65.13$ lakh were provided through re-appropriation on 31 March 2011 mainly for (i) payment of increased pay and allowances, (ii) increase in rates of water and power charges and its more consumption and (iii) expenditure for providing regular water supply.

Reasons for the final excess of ₹ 18,75.20 lakh have not been intimated (August 2011).

| | Head | | Total grant | Actual expenditure (₹in lakh) | Excess + Saving - |
|---------------------|--|---------------------------------|-------------|-------------------------------------|----------------------|
| 01. 101. | Water Supply and Sanitation Water Supply Urban Water Supply Progra Water Supply Scheme, Alw | mmes | | | |
| | O R | 17,31.39 1,02.22 | 18,33.61 | 18,34.23 | + 0.62 |
| 101. | Water Supply Urban Water Supply Progra Water Supply Scheme, Bhar | | | | |
| | 0 | 9,53.99 | 10,64.51 | 10 64 66 | . 0.15 |
| | R | 1,10.52 | 10,04.31 | 10,64.66 | + 0.15 |
| 101. | Water Supply Urban Water Supply Progra Water Supply Scheme, Jodh | | | | |
| | O | 41,44.80 | 42,94.14 | 42,93.47 | - 0.67 |
| | R | 1,49.34 | 12,51111 | 12,55.11 | 0.07 |
| 101. | Water Supply Urban Water Supply Progra Jodhpur Lift Canal, Jodhpur | | | | |
| | O S R | 50,73.66 18,00.00 2,32.07 | 71,05.73 | 71,04.93 | - 0.80 |
| 01. 101. (12) | Water Supply Urban Water Supply Progra Other Urban Water Supply | | | | |
| | O | 2,90,06.28 | 2,98,35.38 | 2,98,40.70 | + 5.32 |
| | R | 8,29.10 | 2,70,33.30 | 2,30,40.70 | ⊤ 3.32 |

Additional funds of ₹ 14,23.25 lakh under the above five heads were provided through re-appropriation on 31 March 2011 to meet expenditure on increased rates of water and power charges and its more consumption.

Reasons for the final excess of ≥ 5.32 lakh under head "2215-01-101(12)" have not been intimated (August 2011).

4. Excess mentioned in note (3) above was offset by saving which occurred mainly under the following heads :-

| | (/ | • | C | • | U |
|-------------|--|-----------|-------------|--|-----------------------|
| | Head | | Total grant | Actual expenditure (<i>₹in lakh</i>) | Excess + Saving - |
| 01. 101. | Water Supply and Sanitation Water Supply Urban Water Supply Program Water Supply Scheme, Ajme | | | | |
| | 0 | 55,51.81 | 50,74.14 | 50,66.41 | - 7.73 |
| | R | - 4,77.67 | | | |
| 101. | Water Supply Urban Water Supply Program Water Supply Scheme, Kota | nmes | | | |
| | O | 32,37.41 | 30,65.42 | 30,60.50 | - 4.92 |
| | R | - 1,71.99 | · | • | |
| 101. | Water Supply Urban Water Supply Program Water Supply Scheme, Udaip | | | | |
| | O | 33,13.37 | 31,14.16 | 31,13.42 | - 0.74 |
| | R | - 1,99.21 | 31,17.10 | J1,1J.7 <u>2</u> | 0.7 - T |
| | | | | | |

An anticipated saving of ₹ 8,48.87 lakh under the above three heads was attributed to posts remaining vacant and less expenditure on power and water charges.

Reasons for the final saving of \ge 12.65 lakh under heads "2215-01-101(01) and (10)" have not been intimated (August 2011).

- 02. Sewerage and Sanitation
- 001. Direction and Administration
- (01) Direction

| O | 19,97.68 | | | |
|---|-----------|----------|----------|---------|
| | | 18,36.95 | 18,15.01 | - 21.94 |
| R | - 1,60.73 | | | |

- 02. Sewerage and Sanitation
- 001. Direction and Administration
- (02) Supervision

- 02. Sewerage and Sanitation
- 001. Direction and Administration
- (03) Execution

| O | 1,63,27.77 | | | |
|---|------------|------------|------------|--------|
| S | 5.90 | 1,42,94.12 | 1,43,01.88 | + 7.76 |
| R | - 20.39.55 | | | |

An anticipated saving of \ge 23,06.68 lakh under the above three heads was attributed to posts remaining vacant.

Reasons for the final saving/excess under the above three heads have not been intimated (August 2011).

| | Head | | Total grant | Actual expenditure (<i>₹in lakh</i>) | Excess + Saving - |
|-----|---|----------------------------------|-------------|--|-------------------|
| 02. | Water Supply and Sanitation Sewerage and Sanitation Direction and Administration Shilp Shala | | | | |
| | O S R | 38,81.14 3,57.69 - 6,65.24 | 35,73.59 | 35,90.38 | + 16.79 |

Supplementary grant of $\ge 3,57.69$ lakh obtained in March 2011 to meet expenditure on payment of pay fixation was unnecessary in view of the anticipated saving under the head. An anticipated saving of $\ge 6,65.24$ lakh was attributed mainly to posts remaining vacant.

Reasons for the final excess of ₹ 16.79 lakh have not been intimated (August 2011).

5. In view of final saving under the following heads, augmentation of provision through re-appropriation was unnecessary/ excessive:-

| | Head | | Total grant | Actual expenditure (<i>₹in lakh</i>) | Excess + Saving - |
|------|-------------------------|------------|-------------|--|-------------------|
| | Water Supply and Sanita | ation | | | |
| 01. | Water Supply | | | | |
| 101. | Urban Water Supply Pro | ogrammes | | | |
| | Water Supply Scheme, . | | | | |
| | 0 | 1,16,95.73 | | | |
| | | | 1,17,79.79 | 1,15,76.91 | - 2,02.88 |
| | R | 84.06 | • | • | • |

Additional funds of \ge 84.06 lakh were provided through re-appropriation on 31 March 2011 to meet increased expenditure on pay and allowances and increase in rates of water and power charges and its more consumption.

Reasons for the final saving of ₹ 2,02.88 lakh have not been intimated (August 2011).

- 01. Water Supply
- 197. Assistance to Block Panchayats/ Intermediate Level Panchayats
- (01) Grants to Panchayat Samitis

(for maintenance of hand pumps)

Additional funds of ₹ 1,17.00 lakh were provided through re-appropriation on 31 March 2011 to meet expenditure for providing regular water supply.

Reasons for the final saving of ₹ 1,00.01 lakh have not been intimated (August 2011).

Capital

Voted

- 1. Supplementary grant of ₹ 99,49.98 lakh, which was obtained in March 2011 was unnecessary as the actual expenditure was even less than the original budget estimates.
- 2. Out of final saving of ₹ 7,05,24.69 lakh, a sum of ₹ 2,81,24.12 lakh remained unsurrendered.

- 3. Persistent savings were noticed during the years 2006-07, 2007-08, 2008-09, 2009-10 and 2010-11 to the extent of ₹ 1,99,57.26 lakh, ₹ 3,50,84.98, ₹ 2,22,82.84 lakh, ₹ 10,71,44.25 lakh and ₹ 7,05,24.69 lakh respectively ranging from 8.19 *percent to* 38.45 *percent* of the total budget of the Grant. The savings were stated to be mainly due to less execution of works than that was estimated.
- 4. Saving occurred mainly under the following heads :-

| | Head | | Total grant | Actual expenditure (<i>₹in lakh</i>) | Excess + Saving - |
|---------------------|--|-------------|-------------|--|----------------------|
| 01. 101. (01) | Capital Outlay on Water Su Sanitation Water Supply Urban Water Supply General Urban Water Supply Other Urban Water Supply | ly Schemes | | | |
| | O R | 1,77,95.82 | 81,00.61 | 83,06.49 | + 2,05.88 |
| 101. (01) | Water Supply Urban Water Supply General Urban Water Suppl Water Supply to Jaipur from Bisalpur Project (JBIC) | ly Schemes | | | |
| | О | 50,00.00 | 37,01.39 | 38,88.98 | + 1,87.59 |
| | R | - 12,98.61 | 21,021 | , | , |
| 101. (01) | Water Supply Urban Water Supply General Urban Water Suppl Replacement of old and pol pipe lines and facility for cl consumers | luted waste | | | |
| | 0 | 15,00.00 | 3,12.00 | 2,42.93 | - 69.07 |
| | R | - 11,88.00 | 3,12.00 | 2,72.73 | 07.07 |
| 101. (01) | Water Supply Urban Water Supply General Urban Water Suppl Chambal Project, Bharatpun | | | | |
| | 0 | 18,40.00 | (70 00 | 6 60 21 | 0.60 |
| | R | - 11,70.00 | 6,70.00 | 6,69.31 | - 0.69 |
| 101. | Water Supply Urban Water Supply General Urban Water Suppl Jawai- Pali- Jalore Water St Scheme (Jawai- Jodhpur Pip Project) | upply | | | |
| | 0 | 31,40.00 | 0.57.00 | 0.57.72 | 0.20 |
| | R | - 22,83.00 | 8,57.00 | 8,56.72 | - 0.28 |

| | Head | | Total grant | Actual expenditure (<i>₹in lakh</i>) | Excess + Saving - |
|---------------------|---|--------------------------|-------------|--|-------------------|
| 01. 101. (01) | Capital Outlay on Water Sup Sanitation Water Supply Urban Water Supply General Urban Water Supply Chambal-Baler-Sawai Madho Supply Scheme | y Schemes | | | |
| | 0 | 25,00.00 | 19,32.00 | 19,31.06 | - 0.94 |
| 101. (01) | R Water Supply Urban Water Supply General Urban Water Supply State Share: A. U. W. S. P. | - 5,68.00 y Schemes | | | |
| | 0 | 3,00.01 | 1,16.00 | 1,06.98 | - 9.02 |
| | R | - 1,84.01 | 1,10.00 | 1,00.50 | 9.02 |
| 101. (01) | Water Supply Urban Water Supply General Urban Water Supply Narmada Project | Schemes | | | |
| | 0 | 10,00.00 | 6,36.00 | 6,36.62 | + 0.62 |
| | R | - 3,64.00 | 0,30.00 | 0,30.02 | + 0.02 |
| 101. (01) | Water Supply Urban Water Supply General Urban Water Supply Water Supply Scheme to Spe Economic Zone (SEZ), Jaipu | ecial | | | |
| | 0 | 5,00.00 | | | |
| | R | - 5,00.00 | •• | | •• |
| 101. (01) | Water Supply Urban Water Supply General Urban Water Supply For completion of remaining Water Supply of Kota City | | | | |
| | O | 8,00.00 | 4,50.00 | 4,47.80 | - 2.20 |
| | R | - 3,50.00 | 1,50.00 | 1,17.00 | 2.20 |
| 101. (01) | Water Supply Urban Water Supply General Urban Water Supply Ramganj Mandi Panchpahad Supply Scheme | | | | |
| | 0 | 3,25.00 | 73.00 | 90.76 | + 17.76 |
| | R | - 2,52.00 | 73.00 | 7 0.70 | 1 17.70 |

| | Head | | Total grant | Actual expenditure (<i>₹in lakh</i>) | Excess + Saving - |
|-------|--------------------------------|---------|-------------|--|----------------------|
| 4215. | Capital Outlay on Water Supply | and and | | | |
| | Sanitation | | | | |
| 01. | Water Supply | | | | |
| 101. | Urban Water Supply | | | | |
| (01) | General Urban Water Supply So | chemes | | | |
| [61] | Urban Water Supply Scheme, J | odhpur | | | |
| | O 7 | 0,00.00 | | | |
| | | | 4,90.00 | 4,93.63 | + 3.63 |
| | R - 6 | 5,10.00 | | | |

An anticipated saving of $\ge 2,43,62.83$ lakh under the above twelve heads was attributed to slow progress of works.

Reasons for the final excess of ₹ 4,11.23 lakh under heads "4215-01-101(01)[02], [12] & [60]" and final saving of ₹ 78.09 lakh under heads "4215-01-101(01)[17] & [38]" have not been intimated (August 2011).

- 01. Water Supply
- 101. Urban Water Supply
- (01) General Urban Water Supply Scheme,
- [20] Purchase of Water Meters

Provision of ₹ 3,71.91 lakh was surrendered on 31 March 2011 due to purchase of less water meters.

- 01. Water Supply
- 101. Urban Water Supply
- (08) Restoration of Water Supply Schemes against Depreciation Reserve Fund

Reasons for the anticipated saving of \gtrless 82,64.00 lakh and final excess of \gtrless 3,36.69 lakh have not been intimated (August 2011).

- 01. Water Supply
- 102. Rural Water Supply
- (01) Accelerated Rural Water Supply Scheme
- [01] General

- 01. Water Supply
- 102. Rural Water Supply
- (01) Accelerated Rural Water Supply Scheme
- [08] Chambal Project, Bharatpur

| | Head | | Total grant | Actual expenditure (<i>₹in lakh</i>) | Excess + Saving - |
|---------------------|---|------------|-------------|--|-------------------|
| 01. 102. (01) | Capital Outlay on Water Sanitation Water Supply Rural Water Supply Accelerated Rural Water Scheme Fluoride Control Project A Kishangarh | Supply | | | |
| | 0 | 50.00 | | - 70.72 | 70.72 |
| | R | - 50.00 | •• | - 70.72 | - 70.72 |
| 102. (01) | Water Supply Rural Water Supply Accelerated Rural Water Scheme Fluoride Control Project, Masuda Phase- II | | | | |
| | O | 2,00.00 | 1,01.00 | 1,00.61 | - 0.39 |
| | R | - 99.00 | 1,01.00 | 1,00.01 | 0.27 |
| 102. (01) | Water Supply Rural Water Supply Accelerated Rural Water Scheme Indroka- Manaklav-Dantiv | | | | |
| | Supply Scheme O | 25,00.00 | | | |
| | R | - 10,25.00 | 14,75.00 | 14,75.29 | + 0.29 |
| 102. (01) | Water Supply Rural Water Supply Accelerated Rural Water Scheme Kalikhar- Jhalawar Water Scheme | Supply | | | |
| | O | 15,00.00 | 12.75.00 | 12 74 72 | 0.27 |
| | R | - 2,25.00 | 12,75.00 | 12,74.73 | - 0.27 |
| 102. (01) | Water Supply Rural Water Supply Accelerated Rural Water Scheme Aaspur-Dungarpur and Sa Water Supply Scheme fro Amba Dam | agwada | | | |
| | 0 | 2,00.00 | 1,08.00 | 1,06.82 | - 1.18 |
| | R | - 92.00 | 1,00.00 | 1,00.02 | - 1.10 |

| | Head | | Total grant | Actual expenditure (₹in lakh) | Excess + Saving - |
|---------------------|--|----------------------------|-------------|-------------------------------------|----------------------|
| 01. 102. (01) | Capital Outlay on W Sanitation Water Supply Rural Water Supply Accelerated Rural W Scheme Keru-Beru-Joliyali-J Water Supply Scheme | Vater Supply Phase II | | | |
| | 0 | 15,00.00 | 12,80.00 | 12,77.30 | - 2.70 |
| 102. (01) | R Water Supply Rural Water Supply Accelerated Rural V Scheme Tiveri-Mathania-Os Bhopalgarh Water S | Vater Supply ian-Bavdi- | | | |
| | O R | 25,00.00 - 6,05.00 | 18,95.00 | 18,95.58 | + 0.58 |
| 102. (03) | Water Supply Rural Water Supply Other Rural Water S | Supply Programmes | | | |
| | O R | 2,20,69.50 | 92,10.00 | 92,67.24 | + 57.24 |
| 102. (03) | 01. Water Supply 102. Rural Water Supply (03) Other Rural Water Supply Programmes [05] Maintenance Percentage charges (O&M) for Rural Schemes transferred from Major Head 2215- Water Supply and Sanitation-01-102 O 18,44.26 | | 15.00 5- | | 0.50.15 |
| | R | - 2,74.99 | 15,69.27 | 7,11.12 | - 8,58.15 |
| 102. (04) | Water Supply Rural Water Supply Water Supply Scher assistance from KFN Project Managemen | nes with the W Germany | | | |
| | 0 | 5,00.00 | | | |
| | R | - 5,00.00 | | | • • |

| | Head | | Total grant | Actual expenditure (₹in lakh) | Excess + Saving - |
|---------------------|---|-----------------------|-------------|-------------------------------|-------------------|
| 01. 102. (05) | Capital Outlay on Water Supp Sanitation Water Supply Rural Water Supply Water Supply Schemes with a assistance from KFW Germa (through the Chief Engineer, Management Cell, Churu) Construction works | ihe ny | | | |
| [01] | O R | 5,49.00 | 82.20 | 78.78 | - 3.42 |
| 102. | Water Supply Rural Water Supply Bisalpur-Dudu Water Supply (NABARD) | Scheme | | | |
| | O R | 15,00.00 - 2,80.00 | 12,20.00 | 12,21.43 | + 1.43 |

An anticipated saving of ₹ 1,70,55.96 lakh under the above fourteen heads was attributed to less receipt of funds from the Government of India and slow progress of works.

Reasons for the final excess of \mathbb{Z} 57.24 lakh under head "4215-01-102(03)[01]", final saving of \mathbb{Z} 8,58.15 lakh under head "4215-01-102(03)[05]" and minus expenditure of \mathbb{Z} 70.72 lakh under head "4215-01-102(01)[19]" have not been intimated (August 2011).

- 01. Water Supply
- 799. Suspense
- (01) Stock

O 3,90,00.00 3,90,00.00 1,02,96.53 - 2,87,03.47

Reasons for the final saving of ₹ 2,87,03.47 lakh have not been intimated (August 2011).

- 02. Sewerage and Sanitation
- 106. Sewerage Services
- (02) Complete Cleaning Expedition

An anticipated saving of ₹ 6,55.00 lakh was attributed to slow progress of works.

Reasons for the final saving of ₹ 75.79 lakh have not been intimated (August 2011).

5. Saving mentioned in note (4) above was offset by excess expenditure, which occurred mainly under the following heads:-

| 1011 | Head | | Total grant | Actual | Excess + |
|---------------------|---|----------|-------------|---------------------------|----------|
| | | | | expenditure (₹in lakh) | Saving - |
| 01. 101. (01) | Capital Outlay on Water Sup Sanitation Water Supply Urban Water Supply General Urban Water Supply Jodhpur Rajiv Gandhi Lift Co Phase II | Schemes | | | |
| | O | 1,60.00 | 4,35.00 | 4,31.70 | - 3.30 |
| | R | 2,75.00 | 1,22100 | 1,011.0 | |
| 101. (01) | Water Supply Urban Water Supply General Urban Water Supply Ajmer- Bisalpur Water Supply Phase II (JNNURM) | | | | |
| | O | 20,00.00 | 26,95.00 | 26,93.22 | - 1.78 |
| | R | 6,95.00 | 20,73.00 | 20,73.22 | 1.70 |
| 101. (01) | Water Supply Urban Water Supply General Urban Water Supply Pokaran-Phalodi Water Supp Scheme | | | | |
| | O | 21,55.00 | 24,34.00 | 24,33.52 | - 0.48 |
| | R | 2,79.00 | 21,31.00 | 21,33.32 | 0.10 |
| 102. (01) | Water Supply Rural Water Supply Accelerated Rural Water Sup Scheme Dang Area Water Supply Scl | | | | |
| | Dholpur (NABARD) O | 28,25.00 | | | |
| | | | 43,85.00 | 43,83.73 | - 1.27 |
| 01 | R Water Supply | 15,60.00 | | | |
| 102. (01) | Rural Water Supply Accelerated Rural Water Sup Scheme | | | | |
| [25] | Ummaid Sagar Water Supply | | | | |
| | 0 | 20,00.00 | 33,40.00 | 33,40.35 | + 0.35 |
| | R | 13,40.00 | | | |

| | Head | | Total grant | Actual expenditure (<i>₹in lakh</i>) | Excess + Saving - |
|---------------------|--|----------------------------------|-------------|--|-------------------|
| 01. 102. (01) | Capital Outlay on Water Supp Sanitation Water Supply Rural Water Supply Accelerated Rural Water Sup Scheme Gulendi- Jhalawar Water Sup Scheme | ply | | | |
| | O R | 11,12.00 | 12,80.00 | 12,79.26 | - 0.74 |
| 102. (01) | Water Supply Rural Water Supply Accelerated Rural Water Sup Scheme Rewa Water Supply Scheme | • | | | |
| | 0 | 3,00.00 | 4,28.00 | 4,28.03 | + 0.03 |
| 102. (01) | R Water Supply Rural Water Supply Accelerated Rural Water Sup Scheme Dewas Project- Phase-II (NA) | | | | |
| | O S R | 50,00.00 22,68.32 27,31.68 | 1,00,00.00 | 1,00,00.00 | |
| 102. | Water Supply Rural Water Supply Summer Season Contingency | | | | |
| | 0 | 36,25.00 | 43,50.00 | 45,82.11 | + 2,32.11 |
| 102. | R Water Supply Rural Water Supply Re-establishment of Pumps ar | 7,25.00 nd Motors | | | |
| | 0 | 3,00.00 | 7,20.00 | 6,36.68 | - 83.32 |
| | R | 4,20.00 | 7,20.00 | 0,30.08 | - 63.32 |
| 102. | Water Supply Rural Water Supply Narmada Project (NABARD) | | | | |
| | 0 | 25,00.00 | 20.14.00 | 20.12.76 | 0.24 |
| | R | 4,14.00 | 29,14.00 | 29,13.76 | - 0.24 |

Additional funds of ₹ 87,35.68 lakh under the above eleven heads were provided through reappropriation on 31 March 2011 due to accelerated progress of works.

Reasons for the final excess of ₹ 2,32.11 lakh under head "01-102(08)" and final saving of ₹ 83.32 lakh under head "01-102(09)" have not been intimated (August 2011).

| | Head | | Total grant | Actual expenditure (<i>₹in lakh</i>) | Excess + Saving - |
|-------------|--|--------------------|-------------|--|-------------------|
| 01. 799. | Capital Outlay on Water Supp Sanitation Water Supply Suspense Miscellaneous Public Works | | | | |
| | O R | 4,50.00 7,50.00 | 12,00.00 | 11,69.95 | - 30.05 |

Additional funds of $\ \ 7,50.00$ lakh were provided through re-appropriation on 31 March 2011 due to adjustment of suspense accounts.

Reasons for the final saving of ₹ 30.05 lakh have not been intimated (August 2011).

6. In view of the final saving/ excess under the following heads, augmentation/ reduction in provision was excessive/ unnecessary:-

| | Head | | Total grant | Actual expenditure (₹in lakh) | Excess + Saving - |
|-----|--|---------------------|-------------|-------------------------------------|----------------------|
| 01. | Capital Outlay on Water Su Sanitation Water Supply Urban Water Supply Summer Contingency | upply and | | | |
| | O R | 20,00.00 3,50.00 | 23,50.00 | 21,95.08 | - 1,54.92 |

Additional funds of \ge 3,50.00 lakh were provided through re-appropriation on 31 March 2011 due to accelerated progress of works.

Reasons for the final saving of $\ge 1,54.92$ lake have not been intimated (August 2011).

- 01. Water Supply
- 102. Rural Water Supply
- (01) Accelerated Rural Water Supply Scheme
- [22] Jhalarapatan Water Supply Scheme-Chapi to Jhalawar

| O | 1,00.00 | | | |
|---|---------|-------|---------|----------|
| | | 11.00 | 3,10.10 | +2,99.10 |
| R | - 89.00 | | | |

| | Head | | Total grant | Actual expenditure (<i>₹in lakh</i>) | Excess + Saving - |
|-----------------------------------|---|-----------|-------------|--|-------------------|
| 4215. | Capital Outlay on Water Sup Sanitation | ply and | | | |
| 01. | Water Supply | | | | |
| | Rural Water Supply | | | | |
| | Rural Water Supply Schemes | 3 | | | |
| through Pipelines | | | | | |
| [03] Percentage Charges (Prorata) | | | | | |
| | transferred from Major Head | | | | |
| | Water Supply and Sanitation | | | | |
| | 02-001(09) | | | | |
| | O | 16,54.05 | | | |
| | | | 10,15.00 | 17,29.90 | +7,14.90 |
| | R | - 6,39.05 | | | |

An anticipated saving of $\ \ 7,28.05$ lakh under the above two heads was attributed mainly to slow progress of works.

Reasons for the final excess of \ge 10,14.00 lakh under the above two heads have not been intimated (August 2011).

7. In the following heads, final saving/ excess was unnecessary:-

| | Head | | Total grant | Actual expenditure (₹in lakh) | Excess + Saving - |
|---------------------|---|---------|-------------|-------------------------------|----------------------|
| 01. 102. (01) | Capital Outlay on Water Supp Sanitation Water Supply Rural Water Supply Accelerated Rural Water Supp Scheme Kolayat (Nokha) Water Supply O | oly | | | |
| | R | - 97.00 | 1,53.00 | | - 1,53.00 |
| 102. (01) | Water Supply Rural Water Supply Accelerated Rural Water Supp Scheme Kolayat Tehsil Water Supply S | • | | | |
| | O R | 2,50.00 | | 1,52.66 | + 1,52.66 |

An anticipated saving of \ge 3,47.00 lakh under the above two heads was attributed mainly to slow progress of works.

Reasons for the final saving/ excess under the above two heads have not been intimated (August 2011).

8. *Suspense Transactions*: The break-up of `Suspense' transactions accounted for in the Capital Section in 2010-11 is given below together with the opening and closing balance under the different suspense sub-heads:-

| Sub-division of the Minor head "Suspense" | Opening balance Debit (+) Credit (-) | Debits during the year | Credits during the year | Closing balance Debit (+) Credit (-) |
|--|---|------------------------------|-------------------------------|---|
| | | (₹in l | akh) | |
| Stock | (+) 56,43.77 | 1,02,96.53 | 1,34,11.06 | (+) 25,29.24 |
| Miscellaneous Public Works Advances | (+) 29,51.44 | 11,69.95 | 7,76.02 | (+) 33,45.37 |
| Total | (+) 85,95.21 | 1,14,66.48 | 1,41,87.08 | (+) 58,74.61 |

GRANT No. 028 - SPECIAL PROGRAMMES FOR RURAL DEVELOPMENT

Major heads: Revenue - 2501. Special Programmes for Rural Development,

2515. Other Rural Development Programmes and

2810. Non-Conventional Sources of Energy

Capital - 4515. Capital Outlay on Other Rural
Development Programmes

| | | Development 11 | ogi ammes | |
|---|------------|------------------------------|---|----------------------|
| | | Total grant or appropriation | Actual expenditure (₹in thousand) | Excess + Saving - |
| Revenue | | | | |
| Voted | | | | |
| Original | 47,44,58 | 74,03,21 | 75,93,32 | + 1,90,11 |
| Supplementary | 26,58,63 | 7 1,00,21 | | ₹ 1,90,10,903) |
| Amount surrendered during the year | | | | |
| Charged | | | | |
| Original | 1 | 1 | | - 1 |
| Supplementary | | - | | - |
| Amount surrendered during the year (31 March 2011) | | | | 1 |
| Capital | | | | |
| Voted | | | | |
| Original | 1,15,00,00 | 1,57,36,36 | 1,56,54,17 | - 82,19 |
| Supplementary | 42,36,36 | 1,07,00,00 | 1,00,01,11 | 02,13 |
| Amount surrendered during | | | | |

Notes and comments:

Revenue

the year

Voted

- 1. The expenditure exceeded the grant by ₹ 1,90,10,903 which requires regularisation.
- 2. In view of final excess of ₹ 1,90.11 lakh, supplementary grant of ₹ 26,58.63 lakh obtained in March 2011 was inadequate.
- 3. Excess occurred mainly under the following heads :-

| Head | Total grant | Actual | Excess + |
|------|-------------|-------------|----------|
| | | expenditure | Saving - |
| | | (₹in lakh) | |

- 2501. Special Programmes for Rural
 - Development
 - 06. Self Employment Programme (State Share)
- 196. Assistance to Zila Parishads/ District Level Panchayats
- (01) Swarn Jayanti Gram Swarozgar Yojana
- [01] Grants

136

O 15,18.00 | 17,12.44 17,12.44 ...
R 1,94.44 |

GRANT No. 028 - (Concld.)

Additional funds of ₹ 1,94.44 lakh were provided through re-appropriation on 31 March 2011 due to release of state share in proportionate to funds received from the Government of India.

| | Head | | Total grant | Actual expenditure (<i>₹in lakh</i>) | Excess + Saving - |
|-------|---------------------------------------|------------|-------------|--|-------------------|
| 2515. | Other Rural Development | Programmes | | | |
| 800. | Other expenditure | _ | | | |
| (03) | 03) District Rural Development Agency | | | | |
| | Administration | | | | |
| [01] | Head Quarters | | | | |
| | O | 3,01.69 | 2.02.55 | 4.00.66 | . 1 00 11 |
| | R | 0.86 | 3,02.55 | 4,92.66 | + 1,90.11 |

Reasons for the final excess of ₹ 1,90.11 lakh have not been intimated (August 2011).

4. Excess mentioned in note (3) above was offset by saving which occurred mainly under the following head :-

| Head | | Total grant | Actual expenditure (<i>₹in lakh</i>) | Excess + Saving - |
|-------|--|-------------|--|-------------------|
| 2501. | Special Programmes for Rural | | | |
| | Development | | | |
| 05. | Waste Land Development (State Share) | | | |
| 196. | Assistance to Zila Parishads/ District | | | |
| | Level Panchayats | | | |
| (01) | For Development of National Barren | | | |
| | Land | | | |
| [01] | Functional related | | | |
| | O 2,46.00 | | | |
| | S 8.78 | 43.88 | 43.88 | |

Provision of ₹ 2,10.90 lakh was re-appropriated to other heads on 31 March 2011 due to less receipt of matching share from the Government of India.

Capital

Voted

R

1. Entire final saving of ₹82.19 lakh remained unsurrendered.

- 2,10.90

2. Saving occurred mainly under the following head:-

| Head | | | Total grant | Actual expenditure (<i>₹in lakh</i>) | Excess + Saving - |
|------|--|------------------------|-------------|--|-------------------|
| 101. | 4515. Capital Outlay on Other Rural Development Programmes 101. Panchayati Raj (11) MLA Local Area Development Programme | | | | |
| | O S | 1,12,40.00 42,05.00 | 1,54,45.00 | 1,53,62.81 | - 82.19 |

Final saving of ₹ 82.19 lakh was due to non-transfer of ₹ 81.65 lakh in the Personal Deposit Account by the Treasury Officer, Dausa.

GRANT No. 029 - URBAN PLAN AND REGIONAL DEVELOPMENT

Major heads: Revenue - 2217. Urban Development

Capital - 4217. Capital Outlay on Urban Development and

6217. Loans for Urban Development

| | | Total grant or appropriation | Actual expenditure (₹in thousand) | Excess + Saving - |
|---|-------------|------------------------------|-----------------------------------|-------------------|
| Revenue | | | | |
| Voted | | | | |
| Original | 10,51,21,80 | 13,29,96,20 | 11,51,77,57 | - 1,78,18,63 |
| Supplementary | 2,78,74,40 | | | |
| Amount surrendered during the year (31 March 2011) | | | | 1,78,15,75 |
| Charged | | | | |
| Original | I | 2 | | - 2 |
| Supplementary | 1 | | | |
| Amount surrendered during the year (31 March 2011) | | | | 2 |
| Capital | | | | |
| Voted | | | | |
| Original | 8,97,16,11 | 9,61,62,98 | 6,92,56,32 | - 2,69,06,66 |
| Supplementary | 64,46,87 | | - ,- , ,- | |
| Amount surrendered during the year (31 March 2011) | | | | 1,03,85,63 |
| Charged | | | | |
| Original | 1 | 1 | | - 1 |
| Supplementary | | | | |
| Amount surrendered during the year (31 March 2011) | | | | 1 |

Notes and comments:

Revenue

Voted

1. In view of final saving of ₹ 1,78,18.63 lakh, supplementary grant of ₹ 2,78,74.40 lakh obtained in March 2011 mainly for payment of outstanding amount of local bodies on account of Power Companies, implementation of recommendations of XIII Finance Commission and grants released under the recommendations of State Finance Commission was excessive.

2. Saving occurred mainly under the following heads:-

| Head | | Total grant | Actual expenditure (<i>₹in lakh</i>) | Excess + Saving - |
|--------------------------------|--|--|--|--|
| Urban Development | | | | |
| General | | | | |
| Assistance to Municipal Corp | orations | | | |
| General infrastructural grants | under the | | | |
| XIII Finance Commission | | | | |
| S | 34.01.08 | | | |
| ~ | 2 1,01100 | 31.56.33 | 31.56.33 | |
| R | - 2,44.75 | , | , | |
| | Urban Development General Assistance to Municipal Corp General infrastructural grants XIII Finance Commission S | Urban Development General Assistance to Municipal Corporations General infrastructural grants under the XIII Finance Commission S 34,01.08 | Urban Development General Assistance to Municipal Corporations General infrastructural grants under the XIII Finance Commission S 34,01.08 | Urban Development General Assistance to Municipal Corporations General infrastructural grants under the XIII Finance Commission S 34,01.08 31,56.33 31,56.33 |

An anticipated saving of ₹ 2,44.75 lakh was attributed to less release of grants under XIII Finance Commission.

- 80. General
- 192. Assistance to Municipalities/

Municipal Councils

(22) Urban Integrated Development Scheme of Small and Medium Towns (UIDSSMT) (10:10:80)

Provision of $\ge 1,73,76.00$ lakh was estimated for urban infrastructure development of small and medium towns for all cities except Jaipur, Ajmer and Pushkar. However, an expenditure of ≥ 0.36 lakh only was incurred under the scheme resulted in an anticipated saving of $\ge 1,73,75.64$ lakh was surrendered ($\ge 1,70,06.07$ lakh) and re-appropriated to other heads ($\ge 3,69.57$ lakh) on 31 March 2011.

- 80. General
- 800. Other expenditure
- (01) Urban and Native Planning Organisation (0:100)

| O | 13,31.59 | | | |
|---|-----------|----------|----------|--------|
| S | 7,78.96 | 17,06.88 | 17,07.31 | + 0.43 |
| R | - 4.03.67 | | | |

Supplementary grant of $\mathbf{7}$ 7,78.96 lakh obtained in March 2011 for expenditure on preparing the draft master plan of 97 towns/cities from outsourcing. However, due to non-completion of entire work during the year there was less expenditure on payment of consultancy services resulting in an anticipated saving of $\mathbf{7}$ 4,03.67 lakh under the head.

3. Saving mentioned in note (2) above was offset by excess expenditure which occurred mainly under the following head:-

| | Head | | Total grant | Actual expenditure (<i>₹in lakh</i>) | Excess + Saving - |
|-------|------------------------------|---------------|-------------|--|----------------------|
| 2217. | Urban Development | | | | |
| 80. | General | | | | |
| 192. | Assistance to Municipalities | s/Municipal | | | |
| | Councils | | | | |
| (28) | General infrastructural gran | its under the | | | |
| | XIII Finance Commission | | | | |
| | S | 77,16.92 | | | |
| | | , | 79,61.67 | 79,61.67 | |
| | R | 2,44.75 | , | , | |

Additional funds of ₹ 2,44.75 lakh were provided through re-appropriation on 31 March 2011 due to release of more grant for implementation of recommendations of XIII Finance Commission.

Capital

Voted

- 1. Supplementary grant of ₹ 64,46.87 lakh obtained in March 2011 was unnecessary as the actual expenditure was even less than the original budget estimates.
- 2. Out of final saving of ₹ 2,69,06.66 lakh, a sum of ₹ 1,65,21.03 lakh remained unsurrendered.
- 3. Saving occurred mainly under the following heads:-

| | Head | | Total grant | Actual expenditure (₹in lakh) | Excess + Saving - |
|-------|------------------------------|------------|-------------|-------------------------------------|----------------------|
| 4217. | Capital Outlay on Urban De | velopment | | | |
| | Integrated Development of S | | | | |
| | Medium Towns | | | | |
| 190. | Investments in Public Sector | and other | | | |
| | Undertakings | | | | |
| (03) | Rajasthan Urban Developme | ent Fund | | | |
| | (RUDF) | | | | |
| | 0 | 50,00.00 | | | |
| | R | - 50,00.00 | | •• | •• |

Reasons for surrendering the entire provision of $\ge 50,00.00$ lakh on 31 March 2011 have not been intimated (August 2011).

- 03. Integrated Development of Small and Medium Towns
- 800. Other expenditure
- (03) Jawahar Lal Nehru National Urban Renewal Mission (JNNURM)
- [01] Development work through Local Self Government Department

Provision of $\ge 3,07,58.00$ lakh was estimated to develop infrastructure and providing basic services to Jaipur, Ajmer and Pushkar. However, there was an anticipated saving of $\ge 2,29,59.13$ lakh remained under the head, reasons for which have not been intimated (August 2011).

- 04. Slum Area Improvement
- 800. Other expenditure
- (01) Integrated House and Slum Development Plan (I.H.S.D.P.)

Provision of ₹ 1,33,01.97 lakh was estimated to strive for slum less cities with a healthy and enabling urban environment by providing adequate shelter and basic infrastructure facilities to the slum dwellers of the identified urban areas in all Urban Local Bodies except Jaipur, Ajmer and Pushkar. However, due to less receipt of funds from the Government of India, a sum of ₹ 17,93.00 lakh was surrendered on 31 March 2011.

| | Head | | Total grant | Actual expenditure (<i>₹in lakh</i>) | Excess + Saving - |
|-------|----------------------------|------------|-------------|--|----------------------|
| 4217. | Capital Outlay on Urban De | evelopment | | | |
| | Other Urban Development S | - | | | |
| 050. | Land | | | | |
| (02) | Development of Six main ci | | | | |
| | Works- through the Rajasth | an Urban | | | |
| | Infrastructure Development | Project | | | |
| | (RUIDP) | | | | |
| | 0 | 0.01 | 14,76.24 | - 1,48,41.99 | - 1.63.18.23 |
| | R | 14,76.23 | 14,70.24 | - 1,40,41.99 | - 1,03,16.23 |

Additional funds of ₹ 14,76.23 lakh were provided through re-appropriation on 31 March 2011 for accelerated progress of work. However, minus expenditure of ₹ 1,48,41.99 lakh was classified under the head.

Minus expenditure of ₹ 1,48,41.99 lakh was due to progressive expenditure of ₹ 1,47,62.22 lakh which was incurred by RUIDP in Phase-I for local bodies during the years 2000 to 2009 was converted into loan and transferred to their respective loan heads. Besides, an unspent amount of ₹ 7,83.16 lakh was deposited by Exen. PHED Construction Division, Udaipur regarding contribution of Mansi Vakal project and ₹ 3,44.39 lakh was deposited by UIT, Ajmer on account of contribution of first stage. Further, the RUIDP is also executing the work for Local Bodies in Phase-II and the expenditure of ₹ 12,59.37 lakh which was incurred during 2010-11 has also been transferred to their loan heads

- 60. Other Urban Development Schemes
- 050. Land
- (03) Rajasthan Urban Sector Development Investment Programme (RUSDIP) RUIDP Second Stage (EAP) Construction work

Provision of ₹ 2,24,99.99 lakh was estimated to optimise social and economic development in urban Rajasthan. However, due to reduction in plan ceiling, there was an anticipated saving of ₹ 13,33.89 lakh remained under the head.

Reasons for the final saving of ₹ 1,95.80 lakh have not been intimated (August 2011).

4. Saving mentioned in note (3) above was offset by excess expenditure, which occurred mainly under the following heads:-

| | Head | | Total grant | Actual expenditure (<i>₹in lakh</i>) | Excess + Saving - |
|-------|-----------------------------|-----------|-------------|--|-------------------|
| 4217. | Capital Outlay on Urban Dev | velopment | | | |
| 03. | Integrated Development of S | mall and | | | |
| | Medium Towns | | | | |
| 800. | Other expenditure | | | | |
| (01) | Assistance to Local Bodies, | | | | |
| | Corporations, Urban Develo | 1 | | | |
| | Authorities, Urban Improver | nent | | | |
| | Trusts etc. | | | | |
| [02] | Shahari Jan Shahabhagi Yoja | ına | | | |
| | 0 | 1,00.00 | | | |
| | S | 8,37.61 | 23,25.39 | 23,25.39 | |
| | R | 13,87.78 | | | |

Provision of ₹ 1,00.00 lakh was estimated to develop the infrastructure and facilities at the places of heritage and tourist importance in the 31 selected cities of Rajasthan. Further, funds of ₹ 22,25.39 lakh were obtained by supplementary grant (₹ 8,37.61 lakh) in March 2011 and through re-appropriation (₹ 13,87.78 lakh) on 31 March 2011 for release of more grants under *Shahari Jan Shahabhagi Yojana*.

| | Head | | Total grant | Actual expenditure (₹in lakh) | Excess + Saving - | |
|-------|----------------------------|-------------------|--------------------|-------------------------------------|----------------------|----|
| 4217. | Capital Outlay on Urban D | evelopment | | | | |
| 03. | Integrated Development of | Small and | | | | |
| | Medium Towns | | | | | |
| 800. | Other expenditure | | | | | |
| (02) | Urban roads and drainage e | etc. | | | | |
| [07] | For various urban bodies | | | | | |
| | 0 | 0.01 | | | | |
| | | | 17,90.00 | 17,86.02 | - 3.98 | |
| | R | 17,89.99 | | | | |
| | Additional funds of ₹ 17 | 89 99 lakh were i | provided through r | e-appropriation on 31 | March 2011 | fο |

Additional funds of ₹ 17,89.99 lakh were provided through re-appropriation on 31 March 2011 for infrastructure development of Jhalawar, Dholpur and Baran district.

6217. Loans for Urban Development 03. Integrated Development of Small and Medium Towns 191. Loans to Municipal Corporations (01) Loans to Municipal Corporations-**RUIDP Phase-I** [01] Municipal Corporation, Ajmer S 0.01 6.18.72 6,18.72 R 6,18.71 03. Integrated Development of Small and Medium Towns 191. Loans to Municipal Corporations (01) Loans to Municipal Corporations-**RUIDP Phase-I** [02] Municipal Corporation, Bikaner S 0.01 1,85.26 1,85.26 R 1,85.25 03. Integrated Development of Small and Medium Towns 191. Loans to Municipal Corporations (01) Loans to Municipal Corporations-**RUIDP Phase-I** [03] Municipal Corporation, Jaipur S 0.01

10,51.88

R

10,51.89

10,51.89

| | Head | | Total grant | Actual expenditure (₹in lakh) | Excess + Saving - |
|---------------------|--|-------------------------------------|-------------|-------------------------------------|----------------------|
| 03. 191. (01) | Loans for Urban Development Integrated Development of Sma Medium Towns Loans to Municipal Corporation Loans to Municipal Corporation RUIDP Phase-I Municipal Corporation, Jodhpu | 1S 1S- | | | |
| | S | 0.01 | 15,43.71 | 15,43.71 | |
| 191. (01) | Integrated Development of Sma Medium Towns Loans to Municipal Corporation Loans to Municipal Corporation RUIDP Phase-I Municipal Corporation, Kota | ns ns- | | | |
| | S R 1 | 0.01 6,34.71 | 16,34.72 | 16,34.72 | |
| | Additional funds of ₹ 50,34.25 March 2011 for conversion of ca Integrated Development of Sma | lakh under the pital expenditure | | | re-appropriation |
| 192. (01) | Medium Towns Loans to Municipalities/ Munic Councils Loans to Municipalities/ Munic Councils-RUIDP Phase-2 Municipalities/ Municipal Councils | ipal ipal | | | |
| | S R | 0.01 | 1,35.86 | 1,35.86 | |
| 192. (01) | Integrated Development of Sma Medium Towns Loans to Municipalities/ Munic Councils Loans to Municipalities/ Munic Councils-RUIDP Phase-2 Municipalities/ Municipal Cour Bharatpur | ll and ipal ipal | | | |
| | S | 0.01 | 2,21.92 | 2,21.92 | |
| | R | 2,21.91 | | | |

| | Head | | Total grant | Actual expenditure (<i>₹in lakh</i>) | Excess + Saving - |
|------|--|----------|-------------|--|----------------------|
| | Loans for Urban Developmen Integrated Development of Sn Medium Towns | | | | |
| 192. | Loans to Municipalities/ Municipalities/ Municipalities/ | cipal | | | |
| (01) | Loans to Municipalities/ Municipalities/ Municipalities/ Phase-2 | cipal | | | |
| [06] | Municipalities/ Municipal Cou Jhalawar | incils, | | | |
| | S | 0.01 | 1 00 21 | 1 00 21 | |
| | R | 1,08.20 | 1,08.21 | 1,08.21 | •• |
| 03. | Integrated Development of Sn Medium Towns | nall and | | | |
| 192. | Loans to Municipalities/ Municipalities/ Municipalities/ | cipal | | | |
| (01) | Loans to Municipalities/ Munic | cipal | | | |
| [11] | Municipalities/ Municipal Cou Jaisalmer | incils, | | | |
| | S | 0.01 | 5,65.19 | 5,65.19 | |
| | R | 5,65.18 | 2,22.25 | 2,00.22 | |
| 03. | Integrated Development of Sn Medium Towns | nall and | | | |
| 192. | Loans to Municipalities/ Municipalities/ Municipalities/ Municipalities/ Municipalities/ Municipalities/ | cipal | | | |
| (01) | Loans to Municipalities/ Municipalities/ Municipalities/ Phase-2 | cipal | | | |
| [13] | Municipalities/ Municipal Cou Sikar | incils, | | | |
| | S | 0.01 | 2 10 41 | 2 10 41 | |
| | R | 2,18.40 | 2,18.41 | 2,18.41 | •• |

Additional funds of ₹ 12,49.54 lakh under the above five heads were provided through re-appropriation on 31 March 2011 for conversion of capital expenditure into loan incurred for local bodies.

03. Integrated Development of Small and

Medium Towns

800. Other Loans

(03) Rajasthan Urban Infrastructure Development Project (RUIDP) Phase -I.

[01] Urban Improvement Trust, Ajmer

| | Head | | Total grant | Actual expenditure (<i>₹in lakh</i>) | Excess + Saving - |
|------|---|---------|-------------|--|-------------------|
| | Loans for Urban Development Integrated Development of Sma Medium Towns | ll and | | | |
| | Other Loans Rajasthan Urban Infrastructure Development Project (RUIDP) Phase -I. | | | | |
| [02] | Jaipur Development Authority | | | | |
| | S | 0.01 | 36,62.67 | 36,62.67 | |
| | R 3 | 6,62.66 | | | |
| | Integrated Development of Sma Medium Towns Other Loans | ll and | | | |
| | Rajasthan Urban Infrastructure Development Project (RUIDP) Phase -I. | | | | |
| [03] | Jodhpur Development Authority | y | | | |
| | S | 0.01 | 21,23.31 | 21,23.31 | |
| | R 2 | 1,23.30 | | | |
| | Integrated Development of Sma Medium Towns | ıll and | | | |
| | Other Loans Rajasthan Urban Infrastructure Development Project (RUIDP) Phase -I. | | | | |
| [04] | Urban Improvement Trust, Kot | a | | | |
| | S | 0.01 | 31,01.17 | 31,01.17 | |
| | R 3 | 1,01.16 | | | |
| | Integrated Development of Sma Medium Towns | ll and | | | |
| (03) | Other Loans Rajasthan Urban Infrastructure Development Project (RUIDP) Phase -I. | | | | |
| [05] | Urban Improvement Trust, Uda | iipur | | | |
| | S | 0.01 | 73.91 | 73.91 | |
| | R | 73.90 | | | |

Additional funds of ₹ 97,27.87 lakh under the above five heads were provided through re-appropriation on 31 March 2011 for conversion of capital expenditure into loan incurred for local bodies.

GRANT No. 030 - TRIBAL AREA DEVELOPMENT

- Major heads: Revenue 2052. Secretariat-General Services,
 - 2202. General Education,
 - 2204. Sports and Youth Services,
 - 2205. Art and Culture,
 - 2210. Medical and Public Health,
 - 2211. Family Welfare,
 - 2217. Urban Development,
 - 2220. Information and Publicity,
 - 2225. Welfare of Scheduled Castes, Scheduled Tribes and other Backward Classes,
 - 2230. Labour and Employment,
 - 2235. Social Security and Welfare,
 - 2236. Nutrition,
 - 2401. Crop Husbandry,
 - 2402. Soil and Water Conservation,
 - 2403. Animal Husbandry,
 - 2405. Fisheries,
 - 2406. Forestry and Wild Life,
 - 2415. Agricultural Research and Education,
 - 2425. Co-operation,
 - 2501. Special Programmes for Rural Development,
 - 2505. Rural Employment,
 - 2515. Other Rural Development Programmes,
 - 2700. Major Irrigation,
 - 2702. Minor Irrigation,
 - 2851. Village and Small Industries,
 - 2852. Industries,
 - 2853. Non-ferrous Mining and Metallurgical Industries,
 - 3425. Other Scientific Research,
 - 3435. Ecology and Environment,
 - 3452. Tourism,
 - 3454. Census Surveys and Statistics and
 - 3475. Other General Economic Services
 - Capital 4210. Capital Outlay on Medical and Public Health,
 - 4215. Capital Outlay on Water Supply and Sanitation,
 - 4217. Capital Outlay on Urban Development,
 - 4225. Capital Outlay on Welfare of Scheduled Castes, Scheduled Tribes and Other Backward Classes,
 - 4401. Capital Outlay on Crop Husbandry,
 - 4402. Capital Outlay on Soil and Water Conservation,
 - 4406. Capital Outlay on Forestry and Wild Life,
 - 4425. Capital Outlay on Co-operation,
 - 4515. Capital Outlay on Other Rural Development Programmes,
 - 4575. Capital Outlay on Other Special Areas Programmes,
 - 4700. Capital Outlay on Major Irrigation,
 - 4701. Capital Outlay on Medium Irrigation,
 - 4702. Capital Outlay on Minor Irrigation,
 - 4853. Capital Outlay on Non-ferrous Mining and Metallurgical Industries,
 - 4885. Other Capital Outlay on Industries and Minerals,
 - 5054. Capital Outlay on Roads and Bridges,
 - 5452. Capital Outlay on Tourism,

6408. Loans for Food Storage and Warehousing and 6885. Other Loans to Industries and Minerals

| | | Total grant or appropriation | Actual expenditure (₹in thousand) | Excess + Saving - |
|--|-------------|------------------------------|-----------------------------------|-------------------|
| Revenue | | | | |
| Voted | | | | |
| Original | 15,33,33,59 | | | |
| Supplementary | 4 | 15,33,33,63 | 14,89,70,95 | - 43,62,68 |
| Amount surrendered during the year (31 March 2011) | | | | 43,33,37 |
| Charged | | | | |
| Original | 2 | | | |
| Supplementary | | 2 | 2 | |
| Amount surrendered during the year | | | | |
| Capital | | | | |
| Voted | | | | |
| Original | 2,11,92,16 | 2,76,20,39 | 2,56,40,73 | - 19,79,66 |
| Supplementary | 64,28,23 | 2,10,20,39 | 2,30,40,73 | - 19,79,00 |
| Amount surrendered during the year (31 March 2011) | | | | 19,04,99 |

Notes and comments:

Revenue

Voted

- 1. Out of final saving of ₹ 43,62.68 lakh, ₹ 29.31 lakh remained unsurrendered.
- 2. Saving occurred mainly under the following heads :-

| | Head | | Total grant | Actual expenditure (₹in lakh) | Excess + Saving - |
|-------------|--|------------|-------------|-------------------------------|----------------------|
| 01. 796. | General Education Elementary Education Tribal Area Sub-plan Upper Primary boys School | ol | | | |
| | O R | 1,76,91.16 | 1,50,19.58 | 1,50,17.86 | - 1.72 |

An anticipated saving of $\ge 26,71.58$ lakh was attributed mainly to posts remaining vacant and non-promotion on some posts as DPC was not conducted.

| | Head | | Total grant | Actual expenditure (<i>₹in lakh</i>) | Excess + Saving - |
|-------|----------------------------|------------|-------------|--|-------------------|
| 2202. | General Education | | | | |
| 01. | Elementary Education | | | | |
| 796. | Tribal Area Sub-plan | | | | |
| (07) | Establishment of Ashram Sc | hool | | | |
| [02] | Assistance under Maharasht | ra pattern | | | |
| | O | 54,64.76 | 42,87.20 | 42,87.45 | + 0.25 |
| | R | - 11,77.56 | • | • | |

Provision of ₹ 54,64.76 lakh was estimated to provide (i) free boarding and lodging facilities to tribal students who lives in school-less villages, (ii) financial assistance for room rent to students who have not got admission in hostels and (iii) admission in reputed schools for overall development of talented students.

However, provision of ₹ 11,77.56 lakh was re-appropriated to other heads on 31 March 2011 due mainly to non-starting of residential schools and model public schools and posts remaining vacant.

- 02. Secondary Education
- 796. Tribal Area Sub-plan
- (02) Government Secondary school
- [01] Boys School

- 02. Secondary Education
- 796. Tribal Area Sub-plan
- (02) Government Secondary school
- [02] Girls School

An anticipated saving of ₹ 6,18.77 lakh under the above two heads was attributed mainly to posts remaining vacant in schools situated at remote tribal areas.

- 03. University and Higher Education
- 796. Tribal Area Sub-plan
- (01) Government College (for men)

An anticipated saving of ₹ 1,83.01 lakh was attributed mainly to non-release of orders for payment of 40 *percent* arrears of Sixth Pay Commission (UGC) for the period of 01-01-2006 to 30-09-2009 to lecturers.

- 2210. Medical and Public Health
 - 01. Urban Health Services- Allopathy
- 796. Tribal Area Sub-plan
- (02) Other Hospital

An anticipated saving of ₹ 4,85.77 lakh was attributed mainly to posts remaining vacant.

Reasons for the final saving of ₹ 8.40 lakh have not been intimated (August 2011).

| | Head | | Total grant | Actual expenditure (<i>₹in lakh</i>) | Excess + Saving - |
|-------|-----------------------------------|---------|-------------|--|----------------------|
| 2210. | Medical and Public Health | | | | |
| 01. | Urban Health Services- Allopat | hy | | | |
| 796. | Tribal Area Sub-plan | | | | |
| (09) | Maharashtra pattern based sche | mes in | | | |
| | Tribal Areas | | | | |
| [04] | Distribution of iodine salt in Tr | ibal | | | |
| | Sub-plan Area | | | | |
| | 0 | 1,38.56 | 9 47 | 9 47 | |
| | R - | 1,30.09 | 8.47 | 8.47 | •• |

Provision of ₹ 1,38.56 lakh was estimated for distribution of iodized salt to scheduled tribes families for reduction of diseases caused by deficiency of iodine. However, due to less distribution of salt, an anticipated saving of ₹ 1,30.09 lakh was re-appropriated to other heads on 31 March 2011.

02. Urban Health Services-

Other systems of medicines

- 796. Tribal Area Sub-plan
- (02) Hospitals and Dispensaries

An anticipated saving of ₹ 1,23.43 lakh was attributed mainly to non payment of arrears of ACP.

2225. Welfare of Scheduled Castes,

Scheduled Tribes and other Backward

Classes

- 02. Welfare of Scheduled Tribes
- 796. Tribal Area Sub-plan

(through the Commissioner, Tribal

Area Development) (S.C.A.)

(02) Grants-in-aid for Schemes of

Tribal Area Sub-plan

[43] Economic assistance to Schedule Tribe persons for self employment (S.C.A.)

Provision of ₹ 5,85.00 lakh was estimated to provide vocational training in different trades and to ensure rights of 4000 labours migrating to other states through help centres and improvement of their skills. However, due to non-receipt of approval of *Rajasthan State Certificate Course in I.T.* and *Ligva Lab Self Employment Scheme* from the Government of India, a sum of ₹ 1,25.00 lakh was re-appropriated to other heads on 31 March 2011.

- 02. Welfare of Scheduled Tribes
- 796. Tribal Area Sub-plan

(through the Commissioner, Tribal Area Development) (S.C.A.)

(03) Modified Area Development Approach Programme (MADA)

[03] Grants to District Rural Development

Agencies for development of Tribal Small Development Division (S.C.A.)

O 6,38.94 R 5,45.94 5,28.49 - 17.45

Head **Total grant** Excess + Actual expenditure Saving -(₹in lakh) 2225. Welfare of Scheduled Castes, Scheduled Tribes and other **Backward Classes** 02. Welfare of Scheduled Tribes 796. Tribal Area Sub-plan (through the Commissioner, Tribal Area Development) (S.C.A.) (04) Assistance for development of Tribal Community except area of Tribal Sub-plan, MADA and Saharia O 8,41.17 7.14.17 7.14.17 R - 1.27.00

Provision of ₹ 14,80.11 lakh under the above two heads was estimated to increase income and improvement in milk production by integrated efforts, increase in production of vegetables to raise income of ST families and increase in production by improving agro technique and use of quality seeds etc.

However, due to non receipt of approval of Rajasthan State Certificate Course in I.T. and Ligva Lab Self Employment Scheme from the Government of India, a sum of ₹ 2,20.00 lakh under the above two heads was re-appropriated to other heads on 31 March 2011.

Reasons for the final saving of ₹ 17.45 lakh under head "02-796(03)[03]" have not been intimated (August 2011).

- 02. Welfare of Scheduled Tribes
- 796. Tribal Area Sub-plan

(through the Commissioner, Tribal

Area Development) (S.C.A.)

(09) Programme under Special Plan for Tribal Area Development

(Maharashtra pattern)

[12] Assistance for Saharia Development

O 7,30.07 5,08.06 5,28.62 + 20.56

Provision of ₹ 7,30.07 lakh was estimated to provide (i) free boarding and lodging facilities to tribal students who lives in school-less villages, (ii) admission in reputed schools for overall development of talented students and (iii) to motivate Saharia children to attend educational institutions under *Maa* - *Badi Yojana*.

However, due to utilisation of unspent amount lying under Personal Deposit Account of scheme, an anticipated saving of ₹ 2,22.01 lakh was ra-appropriated to other heads on 31 March 2011.

Reasons for the final excess of ₹ 20.56 lakh have not been intimated (August 2011).

- 2230. Labour and Employment
 - 03. Training
- 796. Tribal Area Sub-plan
- (05) Course for Tribal Youths (Maharashtra Pattern)

O 1,43.35 26.08 26.08 ...

An anticipated saving of ₹ 1,17.27 lakh was attributed to non-receipt of sanction for operation of new ITI at Kushalgarh.

| Head | | Total grant | Actual expenditure (<i>₹in lakh</i>) | Excess + Saving - | |
|-------|------------------------------|-------------|--|----------------------|--------|
| 2236. | Nutrition | | | | |
| 02. | Distribution of Nutritious F | ood and | | | |
| | Beverages | | | | |
| 796. | Tribal Area Sub-plan | | | | |
| (01) | Through the Integrated Chil | d | | | |
| | Development Services Depa | ırtment | | | |
| [02] | Integrated Child Developme | ent | | | |
| | Programme | | | | |
| | 0 | 34,47.29 | | | |
| | | , | 32,13.80 | 32,20.36 | + 6.56 |
| | R | - 2.33.49 | , | • | |

Provision of $\stackrel{?}{\sim} 34,47.29$ lakh was estimated for administrative expenses on service delivery system including pay and allowances and honorarium etc., training to ICDS functionaries for skill up-gradation and capacity building. However, due to less receipt of funds from the Government of India, an anticipated saving of $\stackrel{?}{\sim} 2,33.49$ lakh was re-appropriated to other heads on 31 March 2011.

Reasons for the final excess of ₹ 6.56 lakh have not been intimated (August 2011).

02. Distribution of Nutritious Food and Beverages

796. Tribal Area Sub-plan

(01) Through the Integrated Child Development Services Department

[07] Avayaska Balika Yojana

Provision of \ge 3,63.00 lakh was estimated in anticipation of receipt of funds from the Government of India for distribution of food grains in Dungarpur and Banswara districts to reduce malnutrition of the under weight adolescent girls. However, due to reduction in plan ceiling, the entire provision of \ge 3,63.00 lakh was re-appropriated to other heads on 31 March 2011.

2401. Crop Husbandry

796. Tribal Area Sub-plan

- (51) Through the Horticulture Department
- [03] National Horticulture Mission

(15% State share: 85% Central share)

Provision of $\ref{thmatcolor}$ 1,25.00 lakh was estimated for integrated development of horticulture in 24 districts. However, due to less receipt of funds from the Government of India subsequently lesser amount of matching grant released by the State Government, the provision of $\ref{thmatcolor}$ 1,00.00 lakh was re-appropriated to other heads on 31 March 2011.

2402. Soil and Water Conservation

196. Assistance to Zila Parishads/ District level Panchayats

(03) Grants for work plan in Tribal Area Sub-plan

[02] Plan for Soil Conservation Work (10:90)



An anticipated saving of ₹ 3,32.41 lakh was attributed to less receipt of Central share from the Government of India.

| | Head | | Total grant | Actual expenditure (<i>₹in lakh</i>) | Excess + Saving - |
|-------------|---|---------|-------------|--|-------------------|
| 01. 796. | Forestry and Wild Life Forestry Tribal Area Sub-plan Forest Conservation | | | | |
| | O R | 6,01.90 | 5,03.24 | 5,03.00 | - 0.24 |

An anticipated saving of ₹ 98.66 lakh was attributed mainly to posts remaining vacant.

- 2505. Rural Employment
 - 01. National Programmes
- 196. Assistance to Zila Parishads/ District level Panchayats
- (01) Indira Awas Yojana
- [01] Grant (State Plan)

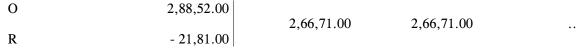
Provision of $\not\in$ 6,00.22 lakh was estimated for financial assistance to selected shelterless BPL families in the rural areas for construction/ up-gradation of houses. However, due to additional assistance of $\not\in$ 5,000 per house released by the State Government to tribal families residing in tribal areas for construction of house under *Indira Awas Yojana* resulted in a sum of $\not\in$ 3,46.77 lakh was re-appropriated to other heads on 31 March 2011.

Reasons for the final saving of ₹ 22.60 lakh have not been intimated (August 2011).

- 02. Gramin Rozgar Guarantee Yojana (State Share)
- 101. Rashtriya Gramin Rozgar Guarantee Yojana
- (01) Rashtriya Gramin Rozgar Guarantee Yojana
- [02] Functional related

Provision of $\stackrel{?}{\stackrel{\checkmark}}$ 40,00.00 lakh was estimated to provide at least 100 days of guaranteed wage employment in a financial year to every household whose adult member volunteered to do unskilled manual work. However, due to less receipt of funds from the Government of India, an anticipated saving of $\stackrel{?}{\stackrel{\checkmark}}$ 11,50.00 lakh was reappropriated to other heads on 31 March 2011.

- 2515. Other Rural Development Programmes
- 196. Assistance to Zila Parishads/ District level Panchayats
- (06) Backward District Development Fund (Central Assistance)
- [02] Functional/ Activities



Provision of ₹ 2,88,52.00 lakh was estimated to mitigate regional imbalance in selected 12 districts by fundamental works and conducting job oriented training programme. However, due to less receipt of funds from the Government of India, the provision of ₹ 21,81.00 lakh was re-appropriated to other heads on 31 March 2011.

| | Head | | Total grant | Actual expenditure (₹in lakh) | Excess + Saving - |
|-------------|---|-----------|-------------|-------------------------------|-------------------|
| 27. 796. | Major Irrigation Mahi Project (Commercial) Tribal Area Sub-plan Unit-II (Canals) | | | | |
| | O | 15,46.02 | 13,83.35 | 13,90.51 | + 7.16 |
| | R | - 1,62.67 | • | · | |

An anticipated saving of ₹ 1,62.67 lakh was attributed mainly to posts remaining vacant.

Reasons for the final excess of ₹ 7.16 lakh have not been intimated (August 2011).

3. Saving mentioned in note (2) above was offset by the excess expenditure which occurred mainly under the following heads:-

| | Head | | Total grant | Actual expenditure (<i>₹in lakh</i>) | Excess + Saving - |
|----------------------------|---------------------------------|----------|-------------|--|-------------------|
| 2225. | Welfare of Scheduled Castes, | | | | |
| | Scheduled Tribes and other | | | | |
| | Backward Classes | | | | |
| 02. | Welfare of Scheduled Tribes | | | | |
| 796. Tribal Area Sub-plan- | | | | | |
| | (through the Commissioner, T | ribal | | | |
| | Area Development) (S.C.A.) | | | | |
| (02) | | | | | |
| | Tribal Area Sub-plan | | | | |
| [44] | Assistance to the persons of So | cheduled | | | |
| | Tribes for plantation (S.C.A.) | | | | |
| | 0 | 2,00.00 | | | |
| | | | 4,10.45 | 4,10.45 | |
| | R | 2,10.45 | | | |

Provision of \gtrless 2,00.00 lakh was estimated for production of fodder, MFP and fruit plantation to raise income. Further, additional funds of \gtrless 2,10.45 lakh were provided through re-appropriation on 31 March 2011 due to receipt of more funds from the Government of India under Special Central Assistance.

02. Welfare of Scheduled Tribes

796. Tribal Area Sub-plan-

(through the Commissioner, Tribal Area Development) (S.C.A.)

(02) Grants-in-aid for Schemes of Tribal Area Sub-plan

[45] Assistance to Scheduled Tribes persons for Fisheries and Animal Husbandry

O 95.00 2,13.96 2,13.96 ...

Provision of ₹ 95.00 lakh was estimated to provide training to Fishermen for fisheries and Milkman to increase in income by improvement in milk production through integrated efforts. Further, additional funds of ₹ 1,18.96 lakh were provided through re-appropriation on 31 March 2011 due to receipt of more funds from the Government of India under Special Central Assistance.

| | Head | Total grant | Actual expenditure (₹in lakh) | Excess + Saving - |
|-------|--|-------------|-------------------------------------|----------------------|
| 2225. | Welfare of Scheduled Castes, | | | |
| | Scheduled Tribes and other | | | |
| | Backward Classes | | | |
| 02. | Welfare of Scheduled Tribes | | | |
| 796. | Tribal Area Sub-plan- | | | |
| | (through the Commissioner, Tribal | | | |
| | Area Development) (S.C.A.) | | | |
| (06) | Through the Director, Social Justice and | | | |
| | Empowerment Department | | | |
| [01] | Scholarships | | | |
| | O 3,00.00 | | | |
| | , | 5,95.36 | 5,93.37 | - 1.99 |
| | R 2.95.36 | <i>,</i> | , | |

Additional funds of \ge 2,95.36 lakh were provided through re-appropriation on 31 March 2011 for payment of committed liabilities.

- 2401. Crop Husbandry
- 796. Tribal Area Sub-plan
- (28) Crop Insurance

(50% State share: 50% Central share)

Provision of ₹ 13,50.01 lakh was estimated to provide premium subsidy for crop insurance against the losses suffered by Natural Calamities in the crops. Further, additional funds of ₹ 14,99.99 lakh were provided through re-appropriation on 31 March 2011 due to increase in plan ceiling.

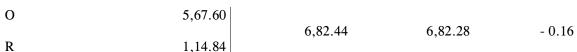
- 2406. Forestry and Wild Life
 - 01. Forestry
- 796. Tribal Area Sub-plan
- (17) Externally aided Rajasthan Forestry and Bio-logical Project

Additional funds of ₹ 1,49.99 lakh were provided through re-appropriation on 31 March 2011 due to receipt of external aid from Government of India for project.

2501. Special Programmes for

Rural Development

- 03. Desert Development Programme
- 196. Assistance to Zila Parishads/ District level Panchayats
- (03) Functional related



Provision of $\ref{thmodeless}$ 5,67.60 lakh was estimated for harvesting of every drop of rain water, overall development of land, employment generation, poverty alleviation and to check desertification under Desert Development Programme. Further, additional funds of $\ref{thmodeless}$ 1,14.84 lakh were provided through re-appropriation on 31 March 2011 due to receipt of more funds from the Government of India subsequently more matching grant released by the State Government.

| | | GRANT | No. 030 - (Contd.) | | |
|--|--|--------------------|-------------------------|--|----------------------|
| | Head | | Total grant | Actual expenditure (<i>₹in lakh</i>) | Excess + Saving - |
| 05. 196. (02) | Special Programmes for Rural Development Waste Land Development Assistance to Zila Parishads/ District level Panchayats For Integrated Catchment Dev Operational related | elopment | | | |
| | O R | 0.01 3,56.44 | 3,56.45 | 3,56.45 | |
| receipt | Additional funds of ₹ 3,56.44 of more funds from the Govern | lakh were p | | ropriation on 31 Mar | rch 2011 due to |
| 01. 196. (01) | Rural Employment National Programmes Assistance to Zila Parishads/ District level Panchayats Indira Awas Yojana Grant (State share) | | | | |
| | O R | 4,24.32 9,30.90 | 13,55.22 | 13,45.46 | - 9.76 |
| Provision of ₹ 4,24.32 lakh was estimated for financial assistance to selected shelter-less BPL families in the rural areas for construction/ up-gradation of houses. Further, additional funds of ₹ 9,30.90 lakh were provided through re-appropriation on 31 March 2011 due to increase in State share in proportion to Central share received from the Government of India. | | | | | |
| | Reasons for the final saving of | ₹ 9.76 lakh l | have not been intimated | (August 2011). | |
| | Other Rural Development Prog Assistance to Zila Parishads/ I level Panchayats | | | | |

level Panchayats

(04) Assistance to Zila Parishads under the recommendations of State Finance Commission (3% of total provision)

[03] Functional/ Activities

56.25 0 1,54.35 1,54.35 R 98.10

197. Assistance to Block Panchayat/ Intermediate level Panchayats

(05) Grants- in- aid to Panchayat Samitis under the recommendations of State Finance Commission (12% of total provision)

[03] Functional/ Activities



| | Head | | Total grant | Actual expenditure (<i>₹in lakh</i>) | Excess + Saving - |
|-------|-------------------------------------|----------|-------------|--|-------------------|
| 2515. | Other Rural Development Pro | ogrammes | | | |
| 198. | Assistance to Gram Panchaya | ts | | | |
| (03) | Grants to Gram Panchayats u | | | | |
| | recommendations of State Fir | iance | | | |
| [02] | Commission Eurotional / Activities | | | | |
| [03] | Functional/ Activities | | | | |
| | O | 15,93.75 | | | |
| | | | 43,73.25 | 43,73.25 | |
| | R | 27,79.50 | | | |

Provision of \ge 18,75.00 lakh under the above three heads was estimated for grants-in-aid to Panchayati Raj Institutions for meeting their liabilities for maintenance of various services in rural areas. Further, additional funds of \ge 32,70.00 lakh under the above three heads were provided through re-appropriation on 31 March 2011 due to increase in plan ceiling.

Capital

Voted

- 1. In view of final saving of ₹ 19,79.66 lakh, supplementary grant of ₹ 64,28.23 lakh obtained in March 2011 was excessive.
- 2. Out of final saving of ₹ 19,79.66 lakh, a sum of ₹ 74.67 lakh remained unsurrendered.
- 3. Saving occurred mainly under the following heads:-

| | Head | | Total grant | Actual expenditure (<i>₹in lakh</i>) | Excess + Saving - |
|-------|-------------------------------|----------|-------------|--|----------------------|
| 4210. | Capital Outlay on Medical and | l Public | | | |
| | Health | | | | |
| 02. | Rural Health Services | | | | |
| 796. | Tribal Area Sub-plan | | | | |
| | Primary Health Centre | | | | |
| | Construction works | | | | |
| | 0 | 1,03.85 | 26.55 | 25.75 | . 0.04 |
| | _ | | 26.55 | 26.56 | + 0.01 |
| | R | - 77.30 | | | |

Provision of ₹ 1,03.85 lakh was estimated to increase the efficiency and improvement in quality of health care services by construction of Primary Health Centre buildings. However, due to reduction in plan ceiling, an anticipated saving of ₹ 77.30 lakh was surrendered on 31 March 2011.

4215. Capital Outlay on Water Supply and

Sanitation

01. Water Supply

796. Tribal Area Sub-plan

- (01) Rural Water Supply Schemes
- [01] Rural Water Supply Scheme

Provision of ₹ 14,85.00 lakh was estimated to provide safe drinking water in tribal areas. However, due to reduction in plan ceiling, an anticipated saving of ₹ 5,15.00 lakh was surrendered on 31 March 2011.

Reasons for the final excess of ₹ 13.50 lakh have not been intimated (August 2011).

| | Head | | Total grant | Actual expenditure (₹in lakh) | Excess + Saving - |
|-------|---------------------------------|-------------|-------------|-------------------------------------|----------------------|
| 4225. | Capital Outlay on Welfare of | Scheduled | | | |
| | Castes, Scheduled Tribes and | | | | |
| | Backward Classes | | | | |
| 02. | Welfare of Scheduled Tribes | | | | |
| 796. | Tribal Area Sub-plan | | | | |
| (11) | Schemes for amount received | l from | | | |
| | Government of India under A | Article 275 | | | |
| | (i) of the Constitution of Indi | a (S.C.A.) | | | |
| | 0 | 70,67.00 | | | |
| | | | 68,71.39 | 68,71.39 | •• |
| | R | - 1,95.61 | | | |

Provision of ₹ 70,67.00 lakh was estimated for expansion of infrastructure development facilities in tribal areas. However, due to less receipt of funds from the Government of India under Article 275(i) of the Constitution of India, an anticipated saving of ₹ 1,95.61 lakh was surrendered on 31 March 2011.

- 02. Welfare of Scheduled Tribes
- 796. Tribal Area Sub-plan
- (20) Special Scheme Programme for the development of tribal areas (Maharashtra pattern)
- [01] Schemes for Tribal Area Development

Provision of ₹ 3,53.50 lakh was estimated for construction of new ITI and LAMPs buildings, modernisation of meeting hall and record room in Commissioner's office. However, due to reduction in plan ceiling of Tribal Welfare Fund and non-receipt of funds from the Government of India for construction of hostels, an anticipated saving of ₹ 1,18.50 lakh was surrendered on 31 March 2011.

- 02. Welfare of Scheduled Tribes
- 796. Tribal Area Sub-plan
- (20) Special Scheme Programme for the development of tribal areas (Maharashtra pattern)
- [02] Construction of hostel building of scheduled tribes boys/ girls (C.S.S.)

| 0 | 24,81.50 | | | |
|---|------------|----------|----------|--------|
| S | 30,33.87 | 44,16.46 | 44,20.32 | + 3.86 |
| R | - 10.98.91 | | | |

Provision of $\stackrel{?}{\stackrel{?}{?}}$ 24,81.50 lakh was estimated to provide lodging and boarding facility in girls hostels, reconstruction of obsolete hostel buildings and construction of reading rooms in hostels. Further, supplementary grant of $\stackrel{?}{\stackrel{?}{?}}$ 30,33.87 lakh was obtained in March 2011 for schemes operated under CSS.

However, due to non-receipt of funds from the Government of India for construction of hostels, an anticipated saving of $\stackrel{?}{\underset{?}{$\sim}}$ 10,98.91 lakh remained under the head.

| | Head | | Total grant | Actual expenditure (<i>₹in lakh</i>) | Excess + Saving - |
|---------------------|---|----------------------------|-------------------------|--|----------------------|
| 24. 796. (01) | Capital Outlay on Medium I Somkamla Amba Project (Co Tribal Area Sub-plan Direction and Administration Construction works | ommercial) | | | |
| | O | 3,06.00 | 61.49 | 61.49 | |
| | R An anticipated saving of ₹ 2. | - 2,44.51 44.51 lakh was a | attributed to slow prog | gress of works. | |

4702. Capital Outlay on Minor Irrigation

- 796. Tribal Area Sub-plan
- (01) Minor Irrigation Construction Work (through the Chief Engineer, Irrigation)
- [02] Construction Work

An anticipated saving of ₹ 37.95 lakh was attributed to slow progress of works.

Reasons for the final saving of ₹ 59.89 lakh have not been intimated (August 2011).

- 796. Tribal Area Sub-plan
- (03) Accelerated Irrigation Benefit Programme
- [01] Construction Work

Provision of ₹ 8,20.46 lakh was surrendered (₹ 3,62.89 lakh) and re-appropriated to other heads (₹ 4,57.57 lakh) on 31 March 2011 due to less execution of work.

4. Saving mentioned in note (3) above was offset by excess expenditure which occurred mainly under the following heads :-

| | Head | | Total grant | Actual expenditure (₹in lakh) | Excess + Saving - |
|-------|---------------------------------|-----------|-------------|-------------------------------------|-------------------|
| 4225. | Capital Outlay on Welfare of | Scheduled | | | |
| | Castes, Scheduled Tribes and | Other | | | |
| | Backward Classes | | | | |
| 02. | 02. Welfare of Scheduled Tribes | | | | |
| | Tribal Area Sub-plan | | | | |
| (20) | Special Scheme Programme f | or the | | | |
| | development of tribal areas | | | | |
| | (Maharashtra pattern) | | | | |
| [08] | Capital works in Saharia Area | a | | | |
| | O | 6,94.88 | 11,54.33 | 11,33.40 | - 20.93 |
| | R | 4,59.45 | <i>y-</i> | ,- 2000 | |

Provision of ₹ 6,94.88 lakh was estimated for construction of reading room in 21 Hostels and other capital works. Further, additional funds of ₹ 4,59.45 lakh were provided through re-appropriation on 31 March 2011 due to receipt of more funds from the Government of India to achieve the targets in Saharia area.

Reasons for the final saving of ₹ 20.93 lakh have not been intimated (August 2011).

- 4515. Capital Outlay on Other Rural Development Programmes
- 796. Tribal Area Sub-plan
- (05) MLA Local Area Development Programme
- [01] For Zila Parishad (Rural Development Cell)

Additional funds of $\ref{7,57.00}$ lakh were provided through re-appropriation on 31 March 2011 due to increase in plan ceiling.

Final saving of ₹ 14.65 lakh was due to non-transfer of amount in the Personal Deposit Account by Treasury, Dausa.

- 796. Tribal Area Sub-plan
- (06) Drought Prone Area Development Programme (State share)
- [01] For Zila Parishad (Rural Development Cell)

| O | 1,55.00 | | | |
|---|---------|---------|---------|--|
| S | 96.03 | 3,65.03 | 3,65.03 | |
| R | 1,14.00 | | | |

Additional funds of \ge 1,14.00 lakh were provided through re-appropriation on 31 March 2011 due to receipt of more funds from the Government of India.

GRANT No. 031 - REHABILITATION AND RELIEF

UNDER THIS GRANT NO PROVISION WAS MADE

GRANT No. 032 - CIVIL SUPPLIES

Major heads: Revenue - 3456. Civil Supplies

Capital - 5475. Capital Outlay on other General

Economic Services and

7475. Loans for Other General Economic

Services

| | | Total grant or appropriation | Actual expenditure (<i>₹in thousand</i>) | Excess + Saving - |
|--|------------|------------------------------|--|-------------------|
| Revenue | | | | |
| Voted | | | | |
| Original | 55,60,60 | 2.06.74.25 | 2 24 45 67 | 22 29 59 |
| Supplementary | 2,51,13,65 | 3,06,74,25 | 2,84,45,67 | - 22,28,58 |
| Amount surrendered during the year (31 March 2011) | | | | 20,49,56 |
| Charged | | | | |
| Original | 1 | 1 | | - 1 |
| Supplementary | | 1 | •• | - I |
| Amount surrendered during the year(31 March 2011) | | | | 1 |
| Capital | | | | |
| Voted | | | | |
| Original | 10,46 | 50.00.02 | 50.70.60 | 20.22 |
| Supplementary | 50,88,36 | 50,98,82 | 50,70,60 | - 28,22 |
| Amount surrendered during the year (31 March 2011) | | | | 27,13 |

Notes and comments:

Revenue

Voted

- 1. In view of final saving of ₹ 22,28.58 lakh, supplementary grant of ₹ 2,51,13.65 lakh obtained in March 2011 for increase in rates of commission and distribution of wheat to BPL families at concessional rates as per the announcement in budget speech was excessive.
- 2. Out of final saving of ₹ 22,28.58 lakh, a sum of ₹ 1,79.02 lakh remained unsurrendered.
- 3. Saving occurred mainly under the following heads:-

| | Head | | Total grant | Actual expenditure (<i>₹in lakh</i>) | Excess + Saving - |
|--------------|--|---------|-------------|--|-------------------|
| 001. (01) | Civil Supplies Direction and Administration Through the Food Commissio Headquarters Staff | ner | | | |
| | O R | 3,40.89 | 2,89.12 | 2,89.12 | |

GRANT No. 032 - (Concld.)

| | Head | | Total grant | Actual expenditure (<i>₹in lakh</i>) | Excess + Saving - |
|-------|------------------------------|-----------|-------------|--|----------------------|
| 3456. | Civil Supplies | | | | |
| 001. | Direction and Administration | 1 | | | |
| (01) | Through the Food Commissi | oner | | | |
| [02] | District Staff | | | | |
| | 0 | 19,37.53 | 15,03.74 | 15,03.74 | |
| | R | - 4,33.79 | 15,05.74 | 13,03.74 | •• |

An anticipated saving of \ge 4,85.56 lakh under the above two heads was attributed mainly to posts remaining vacant.

- 102. Civil Supplies Scheme
- (01) Food Storage Scheme
- [02] Distribution

Supplementary grant of $\stackrel{?}{\underset{?}{?}}$ 2,51,13.65 lakh obtained in March 2011 for distribution of wheat to BPL families at concessional rate as per the announcement in budget speech was excessive in view of anticipated saving and final saving under the head.

- 102. Civil Supplies Scheme
- (01) Food Storage Scheme
- [04] Annapurna Yojana

Provision of ₹ 6,89.57 lakh was estimated to provide 10 kg wheat per month free of cost to a person who is entitled to get old age pension and his age is 65 years or above but is not getting the pension or any benefits in other schemes.

However, due to reduction in plan ceiling, there was an anticipated saving of ₹ 1,12.31 lakh under the head.

GRANT No. 033 - SOCIAL SECURITY AND WELFARE

Major heads: Revenue - 2225. Welfare of Scheduled Castes, Scheduled

Tribes and Other Backward Classes,

| | Capital | 2235. 2236. - 4225. 4235. 4236. 6225. | 2230. Labour and Employment, 2235. Social Security and Welfare and 2236. Nutrition 4225. Capital Outlay on Welfare of Scheduled Castes, Scheduled Tribes and Other Backward Classes, 4235. Capital Outlay on Social Security and Welfare, 4236. Capital Outlay on Nutrition, 6225. Loans for Welfare of Scheduled Castes, Scheduled Tribes and Other Backward Classes and 6235. Loans for Social Security and Welfare | | |
|---|-------------|--|---|--|-------------------|
| | | | Total grant or appropriation | Actual expenditure (<i>₹in thousand</i>) | Excess + Saving - |
| Revenue | | | | | |
| Voted | | | | | |
| Original | 15,94,78,57 | | 17.54.06.60 | 15.01.00.17 | 1 (2 00 42 |
| Supplementary | 1,60,08,03 | | 17,54,86,60 | 15,91,98,17 | - 1,62,88,43 |
| Amount surrendered during the year (31 March 2011) | | | | | 1,54,65,36 |
| Charged | | | | | |
| Original | 44 | | 4,39 | 4,20 | - 19 |
| Supplementary | 3,95 | | 1,59 | 1,20 | 17 |
| Amount surrendered during the year (31 March 2011) | | | | | 15 |
| Capital | | | | | |
| Voted | | | | | |
| Original | 44,31,39 | | 49 97 04 | 40.01.04 | 7.05.10 |
| Supplementary | 4,55,65 | | 48,87,04 | 40,91,94 | - 7,95,10 |
| Amount surrendered during the year (31 March 2011) | | | | | 8,37,79 |

Notes and comments:

Revenue

Voted

- 1. Supplementary grant of $\stackrel{?}{}$ 1,60,08.03 lakh obtained in March 2011 was unnecessary as the actual expenditure was even less than the original budget estimates.
- 2. Out of the final saving of ₹ 1,62,88.43 lakh, a sum of ₹ 8,23.07 lakh remained unsurrendered.

3. Saving occurred mainly under the following heads:-

| | Head | | Total grant | Actual expenditure (₹in lakh) | Excess + Saving - |
|-------|------------------------------|-----------|-------------|-------------------------------------|-------------------|
| 2225. | Welfare of Scheduled Castes | , | | | |
| | Scheduled Tribes and Other | | | | |
| | Backward Classes | | | | |
| 01. | Welfare of Scheduled Castes | | | | |
| 001. | Direction and Administration | 1 | | | |
| | | | | | |
| | O | 11,94.23 | | | |
| | S | 0.01 | 10,83.37 | 10,82.49 | - 0.88 |
| | R | - 1,10.87 | | | |

An anticipated saving of ₹ 1,10.87 lakh was attributed mainly to posts remaining vacant.

- 01. Welfare of Scheduled Castes
- 277. Education
- (02) Maintenance of Hostels

An anticipated saving of ₹ 3,15.95 lakh was attributed mainly to delay in supply of computers for Adarsh Hostels by the firms and less expenditure incurred on modernisation of hostels.

Final saving of ₹ 7.25 lakh was due to posts remaining vacant.

- 02. Welfare of Scheduled Tribes
- 277. Education
- (01) Scholarships and Stipends
- [01] Through the Commissioner, Social Justice and Empowerment Department

Provision of ₹ 73,42.70 lakh was estimated to provide post-metric scholarship to 197689 Scheduled Tribes students. However, due to less receipt of funds from the Government of India under *Scheduled Tribes Post-metric Scholarship Scheme* resulted in an anticipated saving of ₹ 5,92.31 lakh remained under the head.

Final saving of ₹ 14.77 lakh was due to non-payment of bills of some colleges which were passed on 31 March 2011.

- 02. Welfare of Scheduled Tribes
- 277. Education
- (02) Maintenance of Hostels

Reasons for the anticipated saving of ₹ 66.55 lakh have not been intimated (August 2011).

| | Head | | Total grant | Actual expenditure (<i>₹in lakh</i>) | Excess + Saving - |
|-------|-------------------------------|-----------|-------------|--|----------------------|
| 2225. | Welfare of Scheduled Castes | 5, | | | |
| | Scheduled Tribes and Other | | | | |
| | Backward Classes | | | | |
| 03. | Welfare of Backward Classe | es | | | |
| 277. | Education | | | | |
| (03) | Scholarship to boys of Mino | rity | | | |
| | Community | | | | |
| [01] | Scholarship for eligible stud | ent of | | | |
| | Minority Community for Vo | ocational | | | |
| | and Technical education | | | | |
| | 0 | 3,00.00 | 1.00 | 1.25 | + 0.25 |
| | R | - 2,99.00 | 1.00 | 1.23 | 1 0.23 |

Provision of ₹ 2,99.00 lakh was surrendered on 31 March 2011 due to less receipt of funds from the Government of India.

- 03. Welfare of Backward Classes
- 277. Education
- (03) Scholarship to boys of Minority Community
- [03] Post-metric Scholarship for students of Minority Community

Provision of ₹ 6,00.00 lakh was estimated for post-metric scholarship to students of minority community. However, due to less receipt of funds from the Government of India, an anticipated saving of ₹ 5,99.55 lakh was surrendered on 31 March 2011.

- 03. Welfare of Backward Classes
- 800. Other expenditure
- (05) Devnarain Yojana (through the Social Justice and Empowerment Department)
- [04] Post-metric Scholarship Scheme for Special Backward Class

Supplementary grant of ₹ 23,00.00 lakh was obtained in March 2011 for implementation of new scheme as per announcement made in budget speech for post-metric scholarships for other backward classes was excessive in view of anticipated saving and final saving under the head. An anticipated saving of ₹ 9,95.49 lakh was surrendered on 31 March 2011 due to less receipt of application from beneficiaries,.

Final saving of ₹ 87.92 lakh was due to non-payment of bills of some colleges which were passed on 31 March 2011.

- 03. Welfare of Backward Classes
- 800. Other expenditure
- (05) Devnarain Yojana (through the Social Justice and Empowerment Department)
- [05] Anuprati Yojana for Special Backward Class

| S | 1,00.00 | | | |
|---|---------|-------|-------|--|
| | | 21.20 | 21.20 | |
| R | - 78.80 | | | |

Supplementary grant of ₹ 1,00.00 lakh obtained in March 2011 for implementation of *Anuprati Yojana* as per announcement made in budget speech for post-metric scholarships for other backward classes was excessive in view of anticipated saving under the head.

An anticipated saving of ₹ 78.80 lakh was surrendered on 31 March 2011 due to reduction in plan ceiling.

| | Head | Total grant | Actual expenditure (<i>₹in lakh</i>) | Excess + Saving - |
|-------|---------------------------------------|-------------|--|-------------------|
| 2225. | Welfare of Scheduled Castes, | | | |
| | Scheduled Tribes and Other | | | |
| | Backward Classes | | | |
| 03. | Welfare of Backward Classes | | | |
| 800. | Other expenditure | | | |
| (07) | Operation of new I.T.I. centres under | | | |
| | Devnarain Yojana (through the | | | |
| | Technical Education Department) | | | |
| [01] | Operation of new I.T.I. centres | | | |
| | O 2,05.01 | | | |
| | S 0.20 | 92.56 | 92.56 | |
| | R - 1,12.65 | | | |

Provision of ₹ 1,12.65 lakh was surrendered on 31 March 2011 due to reduction in plan ceiling.

- 03. Welfare of Backward Classes
- 800. Other expenditure
- (10) Gopal Yojana under Devnarain Yojana (through the Animal Husbandry Department)
- [01] Gopal Yojana

Entire provision of ₹ 1,00.00 lakh was surrendered on 31 March 2011 due to reduction in plan ceiling.

- 2235. Social Security and Welfare
 - 02. Social Welfare
- 101. Welfare of Handicapped
- (34) Residential school for deaf, dumb and blind persons

Provision of $\stackrel{?}{\stackrel{?}{$\sim}}$ 1,90.00 lakh was estimated for assistance to deaf, dumb and visually handicapped. However, due to reduction in plan ceiling, a provision of $\stackrel{?}{\stackrel{?}{$\sim}}$ 1,40.00 lakh was surrendered on 31 March 2011.

- 02. Social Welfare
- 102. Child Welfare
- (04) Child Act Scheme



Provision of $\mathbf{7}$ 9,44.39 lakh was estimated for running of child homes under J.J. Act in anticipation of funds received from the Government of India. However, due to non-receipt of funds from the Government of India, an anticipated saving of $\mathbf{7}$ 3,87.42 lakh remained under the head.

Excess +

GRANT No. 033 - (Contd.)

Total grant

Actual

| | Treat | | Total grant | expenditure (₹in lakh) | Saving - |
|-------|--------------------------------|---------|-------------|---------------------------|----------|
| 2235. | Social Security and Welfare | | | | |
| 02. | Social Welfare | | | | |
| 102. | Child Welfare | | | | |
| (05) | Assistance to Executive Volum | ntary | | | |
| | Agencies in the area of welfar | e of | | | |
| | orphan child | | | | |
| | 0 | 2,10.00 | | a | 40.0= |
| | | | 1,05.58 | 86.71 | - 18.87 |

Provision of ₹ 2,10.00 lakh was estimated for running of observation homes through NGO in anticipation of funds received from the Government of India. However, due to less receipt of funds from the Government of India, an anticipated saving of ₹ 1,04.42 lakh remained under the head.

- 1.04.42

Final saving of ₹ 18.87 lakh was due to non-available the documents relating to grants by Institution and less expenditure incurred by District Officers than that was intimated.

02. Social Welfare

R

- 103. Women's Welfare
- (05) Women Development Programme
- [08] Kishori Shakti Yojana

Head

An anticipated saving of ₹ 98.08 lakh was attributed to less receipt of funds from the Government of India under *Kishori Shakti Yojana*.

- 02. Social Welfare
- 103. Women's Welfare
- (10) State Woman Commission

Provision of ₹ 70.00 lakh was surrendered on 31 March 2011 due to less release of grants by the State Government.

- 02. Social Welfare
- 103. Women's Welfare
- (12) Woman Self Help Group Institution

Provision of $\ref{3}$ 4,10.36 lakh was estimated to encourage Self Help Groups and to promote economic upliftment. However, due to less expenditure incurred on income generated activities training, exposure visit and income generated micro activities at divisional level, Amrita Centre Promotion activity and Self Help Group Professional/ Managerial training / workshops at district level for women of *Priyadarshini Model Self Help Group and Self Help Group*, an anticipated saving of $\ref{1}$,28.78 lakh remained under the head.

| Head | | | Total grant | Actual expenditure (<i>₹in lakh</i>) | Excess + Saving - |
|-------------|--|-----------|-------------|--|-------------------|
| 02. 104. | Social Security and Welfare Social Welfare Welfare of aged, infirm and Establishment of Old Age H Public Private Partnership S | ome under | | | |
| | O R | 1,79.21 | 18.61 | 18.61 | |

Provision of ₹ 1,79.21 lakh was estimated for establishment of Old Age Homes under P.P.P. Mode. However, due to less receipt of applications from Voluntary Organisations, an anticipated saving of ₹ 1,60.60 lakh was surrendered on 31 March 2011.

- 02. Social Welfare
- 196. Assistance to Zila Parishads/District level Panchayats
- (03) Assistance to Widows for Marriage of their daughter
- [02] Programme and Activities

Provision of \ge 2,47.60 lakh was surrendered on 31 March 2011 due to less release of grants by the State Government.

60. Other Social Security and Welfare

Programmes

102. Pensions under Social Security

Schemes

- (01) Through the Social Justice and Empowerment Department
- [01] Pension to Old Aged Persons

| 0 | 1,25,00.00 | | | |
|---|------------|------------|------------|-----------|
| S | 1,35,11.90 | 2,35,08.07 | 2,31,76.50 | - 3,31.57 |
| R | - 25.03.83 | | | |

Supplementary grant of ₹ 1,35,11.90 lakh obtained in March 2011 for more funds for *Prashashan Ganwon ke sang Abhiyan* under *Old Age Pension Scheme* was excessive in view of anticipated saving and final saving under the head.

Total saving of $\stackrel{?}{\underset{?}{?}}$ 28,35.40 lakh ($\stackrel{?}{\underset{?}{?}}$ 25,03.83 lakh and $\stackrel{?}{\underset{?}{?}}$ 3,31.57 lakh) was due to non-sanction of Pension to all beneficiaries under *Prashashan Ganwon ke sang Abhiyan* and non-drawal of pension payment by some pensioners.

- 60. Other Social Security and Welfare Programmes
- 102. Pensions under Social Security Schemes
- (01) Through the Social Justice and Empowerment Department
- [07] Indira Gandhi National Widow Pension

| O | 20,00.00 | | | |
|---|-----------|----------|----------|--------|
| | | 16,00.47 | 16,00.46 | - 0.01 |
| R | - 3,99.53 | | | |

Provision of $\stackrel{?}{\stackrel{?}{?}}$ 20,00.00 lakh was estimated by Government of India for 135409 beneficiaries under *Indira Gandhi National Widow Pension Scheme*. However, actual number of beneficiaries was approximate only 70000 resulted in there was an anticipated saving of $\stackrel{?}{\stackrel{?}{?}}$ 3,99.53 lakh remained under the head.

| | Head | Total grant | Actual expenditure (<i>₹in lakh</i>) | Excess + Saving - |
|-------|------------------------------------|-------------|--|-------------------|
| 2235. | Social Security and Welfare | | | |
| 60. | Other Social Security and Welfare | | | |
| | Programmes | | | |
| 102. | Pensions under Social Security | | | |
| | Schemes | | | |
| (01) | Through the Social Justice and | | | |
| | Empowerment Department | | | |
| [80] | Indira Gandhi National Handicapped | | | |
| | Pension | | | |
| | | | | |
| | O 13,31.00 | | | |
| | -5,5-1.55 | 2,83.37 | 2,83.36 | - 0.01 |
| | R - 10,47.63 | , | • | |

Provision of ₹ 13,31.00 lakh was estimated by Government of India for 85000 beneficiaries under *Indira Gandhi National Handicapped Pension Scheme*. However, actual number of beneficiaries was approximate only 12000 resulted in there was an anticipated saving of ₹ 10,47.63 lakh remained under the head.

- 60. Other Social Security and Welfare Programmes
- 105. Government Employees Insurance Scheme
- (01) State Insurance Department

An anticipated saving of ₹ 1,39.04 lakh was attributed mainly to (i) 19 posts under various cadres were transferred to General Insurance Scheme resulted in less expenditure on pay and allowances and (ii) non providing the Employees Master Format of state employees by the DDO's during the year resulted in payment of honorarium for feeding of employees master could not be made.

Reasons for the final excess of ₹ 4.41 lakh have not been intimated (August 2011).

- 2236. Nutrition
 - 02. Distribution of Nutritious Food and Beverages
- 101. Special Nutrition Programmes
- (01) Through the Integrated Child Development Services Department
- [01] Nutrition Crash Programme

Provision of $\ge 4,32,72.58$ lakh was estimated in anticipation of funds to be received from the Government of India to improve nutritional and health status of children in the age group of 0-6 years and to reduce the incidence of mortality, morbidity and malnutrition. However, due to less receipt of funds from the Government of India, an anticipated saving of $\ge 1,24,93.49$ lakh remained under the head.

| | Head | | Total grant | Actual expenditure (<i>₹in lakh</i>) | Excess + Saving - |
|-------|----------------------------|------------|-------------|--|-------------------|
| 2236. | Nutrition | | | | |
| 02. | Distribution of Nutritious | Food and | | | |
| | Beverages | | | | |
| 101. | Special Nutrition Program | mes | | | |
| (01) | Through the Integrated Ch | nild | | | |
| | Development Services Dep | partment | | | |
| [02] | Integrated Child Developm | nent | | | |
| | Scheme | | | | |
| | O | 2,85,30.71 | 2 20 00 42 | 2 40 00 12 | . 1 00 60 |
| | R | - 46,31.28 | 2,38,99.43 | 2,40,00.12 | + 1,00.69 |

Provision of \gtrless 2,85,30.71 lakh was estimated in anticipation of funds to be received from the Government of India for administrative expenses on service delivery system including pay, honorarium allowances etc. and training to ICDS functionaries for skill up-gradation and capacity building. However, due to less receipt of funds from the Government of India, an anticipated saving of \gtrless 46,31.28 lakh remained under the head.

Reasons for the final excess of ₹ 1,00.69 lakh have not been intimated (August 2011).

- 02. Distribution of Nutritious Food and Beverages
- 101. Special Nutrition Programmes
- (01) Through the Integrated Child Development Services Department
- [08] Honorarium to Sahayoginis

Provision of $\stackrel{?}{\stackrel{?}{?}}$ 19,85.92 lakh was estimated to provide health and nutritional services to pregnant women, nursing mothers and children under three years of age at their doorsteps. However, due to non-availability of VIII passed eligible women as Asha Sahayoginis and delay in selection of sahayoginis through Gram Sabha, an anticipated saving of $\stackrel{?}{\stackrel{?}{?}}$ 2,77.31 lakh was surrendered on 31 March 2011.

4. Saving mentioned in note (3) above was offset by excess expenditure which occurred mainly under the following heads:-

| | Head | | Total grant | Actual expenditure (₹in lakh) | Excess + Saving - |
|-------|--------------------------------|----------|-------------|-------------------------------|-------------------|
| 2225. | Welfare of Scheduled Castes | , | | | |
| | Scheduled Tribes and Other | | | | |
| | Backward Classes | | | | |
| 01. | Welfare of Scheduled Castes | | | | |
| 793. | Special Central Assistance for | or | | | |
| | Scheduled Castes Componen | t Plan | | | |
| (01) | Scheduled Castes Sub-plan | | | | |
| | O | 35,00.00 | 42,63.50 | 42,63.50 | |
| | R | 7,63.50 | • | , | |

Provision of $\stackrel{?}{_{\sim}} 35,00.00$ lakh was estimated to provide post-metric scholarship to scheduled castes students. Further, additional funds of $\stackrel{?}{_{\sim}} 7,63.50$ lakh were provided through re-appropriation on 31 March 2011 due to receipt of more funds from the Government of India.

| | Head | | Total grant | Actual expenditure (<i>₹in lakh</i>) | Excess + Saving - |
|-------|-----------------------------|----------|-------------|--|----------------------|
| 2225. | Welfare of Scheduled Castes | , | | | |
| | Scheduled Tribes and Other | | | | |
| | Backward Classes | | | | |
| 03. | Welfare of Backward Classes | 3 | | | |
| 277. | Education | | | | |
| (02) | Maintenance of Hostels | | | | |
| | O | 13,83.62 | 20,58.88 | 20,54.42 | - 4.46 |
| | R | 6,75.26 | - , | | |

Additional funds of ₹ 6,75.26 lakh were provided through re-appropriation on 31 March 2011 due to receipt of more funds for *Other Backward Classes Post-metric Scholarships* from the Government of India.

Reasons for the final saving of ₹ 4.46 lakh have not been intimated (August 2011).

- 2235. Social Security and Welfare
 - 02. Social Welfare
- 101. Welfare of Handicapped
- (06) Assistance to operational voluntary agencies in area of physically and mentally sufferers

Additional funds of \ge 1,51.00 lakh were provided through re-appropriation on 31 March 2011 due to release of more grants by the State Government.

- 02. Social Welfare
- 103. Women's Welfare
- (05) Women Development Programme
- [01] Women Development Programme

Additional funds of ₹ 2,16.43 lakh were provided through re-appropriation on 31 March 2011 for programmes of women development.

Reasons for the final saving of ₹ 8.22 lakh have not been intimated (August 2011).

- 02. Social Welfare
- 103. Women's Welfare
- (05) Women Development Programme
- [03] Community Marriage

Provision of \ref{total} 50.00 lakh was estimated to discourage dowry system in society, extravagant expenditure on marriage occasions and to prevent the child marriage. Further, additional funds of \ref{total} 1,05.00 lakh were provided through re-appropriation on 31 March 2011 due to more couples were being benefited through the scheme than originally estimated.

| | Head | | Total grant | Actual expenditure (<i>₹in lakh</i>) | Excess + Saving - |
|-------|-------------------------------|---------|-------------|--|-------------------|
| 2235. | Social Security and Welfare | | | | |
| 02. | Social Welfare | | | | |
| 196. | Assistance to Zila Parishads/ | | | | |
| | level Panchayats | | | | |
| (07) | Marking of handicapped | | | | |
| [02] | Programme and Activities | | | | |
| | 0 | 8.00 | 1,56.00 | 1,56.00 | |
| | R | 1,48.00 | _,_ 0.00 | -,- 0.00 | •• |

Additional funds of ₹ 1,48.00 lakh were provided through re-appropriation on 31 March 2011 for release of more grants to Zila Parishads/District level Panchayats.

60. Other Social Security and Welfare

Programmes

- 102. Pensions under Social Security Schemes
- (01) Through the Social Justice and Empowerment Department
- [02] Pension to handicapped and blind orphans

Additional funds of \ge 8,74.99 lakh were provided through re-appropriation on 31 March 2011 due to increase in number of beneficiaries.

Final saving of ₹ 94.13 lakh was due to non-sanction of pension to all beneficiaries under *Prashashan Ganwon ke sang Abhiyan* and non-drawal of pension payment by some pensioners.

60. Other Social Security and Welfare

Programmes

102. Pensions under Social Security Schemes

(01) Through the Social Justice and Empowerment Department

[03] National Senility Pension

Provision of \gtrless 1,00,00.00 lakh was estimated to provide old age pension to 480040 pensioners. Additional funds of \gtrless 24,46.96 lakh were provided through re-appropriation on 31 March 2011 due to increase in number of old age pensioner to 550000.

60. Other Social Security and Welfare

Programmes

- 102. Pensions under Social Security Schemes
- (01) Through the Social Justice and Empowerment Department
- [05] Widow Pension

Additional funds of ₹ 10,45.86 lakh were provided through re-appropriation on 31 March 2011 due to increase in number of benficiaries.

Final saving of ₹ 2,44.04 lakh was due to non-sanction of pension to all beneficiaries under *Prashashan Ganwon ke sang Abhiyan* and non-drawal of pension payment by some pensioners.

| Head | | | Total grant | Actual expenditure (<i>₹in lakh</i>) | Excess + Saving - | |
|---------------------------------------|--|-----------|-------------|--|-------------------|--|
| 2235. | Social Security and Welfare | | | | | |
| 60. | Other Social Security and We | elfare | | | | |
| | Programmes | | | | | |
| 102. | Pensions under Social Securi | ty | | | | |
| | Schemes | | | | | |
| (02) | (02) Through the Director, Pension and | | | | | |
| | Pensioners Welfare Department | | | | | |
| [02] | Grants-in-aid to Rajasthan Go | overnment | | | | |
| | Pensioners Medical Fund for indoor | | | | | |
| medical facility scheme to Pensioners | | | | | | |
| | of State Government | | | | | |
| | 0 | 10,00.00 | 20,00.00 | 20,00.00 | | |
| | R | 10,00.00 | 20,00.00 | 20,00.00 | •• | |

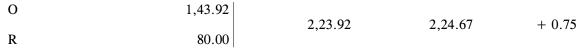
Additional funds of ₹ 10,00.00 lakh were provided through re-appropriation on 31 March 2011 due to release of more grants for payment of outstanding claims of medicine suppliers for medicines, which were lying in Treasuries and were to be provided to the pensioners.

- 60. Other Social Security and Welfare Programmes
- 107. Swatantrata Sainik Samman Pension Scheme
- (01) Pension to freedom fighters and their dependents etc. through the General Administrative Department

Additional funds of ₹ 1,25.00 lakh were provided through re-appropriation on 31 March 2011 due to increase in pension.

Final saving of ₹ 37.80 lakh was due to non-drawal of pension by the sanctioned pension holders.

- 60. Other Social Security and Welfare Programmes
- 110. Other Insurance Scheme
- (01) General Insurance Scheme



Additional funds of ₹ 80.00 lakh were provided through re-appropriation on 31 March 2011 due to 19 posts under various cadres transferred from Government Employees Insurance Schemes under cadre review resulted in more expenditure on pay and allowances.

| | Head | | Total grant | Actual expenditure (₹in lakh) | Excess + Saving - | |
|-------|--------------------------------|---------|-------------|-------------------------------|-------------------|--|
| 2235. | Social Security and Welfare | | | | | |
| 60. | Other Social Security and Wel | fare | | | | |
| | Programmes | | | | | |
| 200. | O. Other Programmes | | | | | |
| (01) | Board of Sailors, Soldiers and | Airmen | | | | |
| [05] | Pensions to Widows of deceas | ed | | | | |
| | soldiers during II World War | | | | | |
| | | | | | | |
| | O | 7,70.00 | | | | |
| | _ | | 9,14.19 | 9,01.63 | - 12.56 | |
| | R | 1,44.19 | | | | |

Additional funds of \ge 1,44.19 lakh were provided through re-appropriation on 31 March 2011 due to increase in pension.

Reasons for the final saving of ₹ 12.56 lakh have not been intimated (August 2011).

- 60. Other Social Security and Welfare Programmes
- 800. Other expenditure
- (02) Through the Directorate of State Insurance and Provident Fund Department
- [01] Mediclaim for Government employees appointed on or after 01.04.2004

Additional funds of ₹ 64.94 lakh were provided through re-appropriation on 31 March 2011 due to increase in number of beneficiaries from 71445 to 92240 than originally estimated resulted in more payment of premium.

- 60. Other Social Security and Welfare Programmes
- 800. Other expenditure
- (04) Through the Minorities Affairs Department
- [02] Scholarships to eligible students of minority communities for commercial and technical syllabus

| O | 0.01 | | | |
|---|---------|---------|---------|---------|
| | | 2,37.13 | 1,98.21 | - 38.92 |
| R | 2,37.12 | | | |

Additional funds of ₹ 2,37.12 lakh were provided through re-appropriation on 31 March 2011 for payment of scholarships to eligible students of minority communities for commercial and technical syllabus.

Reasons for the final saving of ₹ 38.92 lakh have not been intimated (August 2011).

| | Head | | Total grant | Actual expenditure (<i>₹in lakh</i>) | Excess + Saving - |
|-------|------------------------------|-----------|-------------|--|----------------------|
| 2235. | Social Security and Welfare | | | | |
| 60. | Other Social Security and We | elfare | | | |
| | Programmes | | | | |
| 800. | Other expenditure | | | | |
| (04) | Through the Minority Affairs | } | | | |
| | Department | | | | |
| [04] | Post-metric Scholarship to M | inorities | | | |
| | Community Students | | | | |
| | 0 | 0.01 | 5 12 47 | 4.02.79 | 1 00 60 |
| | R | 5,12.46 | 5,12.47 | 4,03.78 | - 1,08.69 |

Additional funds of ₹ 5,12.46 lakh were provided through re-appropriation on 31 March 2011 for payment of post-metric scholarship to minorities community students.

Reasons for the final saving of ₹ 1,08.69 lakh have not been intimated (August 2011).

- 2236. Nutrition
 - 02. Distribution of Nutritious Food and Beverages
- 101. Special Nutrition Programmes
- (01) Through the Integrated Child

Development Services Department

[12] Rajiv Gandhi Kishori Balika Enforcement and Nutrition Scheme

O 0.04 | 25,27.78 25,27.73 - 0.05 |

Reasons for providing additional funds of $\stackrel{?}{\stackrel{\checkmark}}$ 25,27.74 lakh through re-appropriation on 31 March 2011 have not been intimated (August 2011).

5. In view of final excess under the following head, reduction in provision was unnecessary:-

- 1,10.56

| | Head | , | Total grant | Actual expenditure (<i>₹in lakh</i>) | Excess + Saving - |
|-------|-----------------------------------|----|-------------|--|-------------------|
| 2235. | Social Security and Welfare | | | | |
| 60. | Other Social Security and Welfare | | | | |
| | Programmes | | | | |
| 800. | Other expenditure | | | | |
| (04) | Through the Minority Affairs | | | | |
| | Department | | | | |
| [01] | Administration | | | | |
| | O 1,44.0 | 02 | | | |
| | S 60. | 10 | 93.56 | 2,35.00 | + 1,41.44 |

Capital

Voted

- 1. Supplementary grant of ₹ 4,55.65 lakh obtained in March 2011 was unnecessary as the actual expenditure was even less than the original budget estimates.
- 2. In view of final saving of ₹ 7,95.10 lakh, the surrender of ₹ 8,37.79 lakh was excessive.
- 3. Saving occurred mainly under the following heads :-

| | Head | | Total grant | Actual expenditure (<i>₹in lakh</i>) | Excess + Saving - |
|-----------------------------|--|-----------|-------------|--|----------------------|
| 4225. | Capital Outlay on Welfare of Castes, Scheduled Tribes and Backward Classes | | | | |
| 02. | Welfare of Scheduled Tribes | | | | |
| 277. | Education | | | | |
| (03) | Through the Social Justice and Empowerment Department | 1 | | | |
| [01] | Building construction of Boys | Hostel | | | |
| | 0 | 3,32.84 | 1,81.98 | 1,81.98 | |
| | R | - 1,50.86 | , | , | |
| 02. 277. (03) [02] | Welfare of Scheduled Tribes Education Through the Social Justice and Empowerment Department Building construction of Girls | | | | |
| [02] | • | | | | |
| | O R | 4,23.09 | 3,56.31 | 3,56.30 | - 0.01 |
| | N. | - 00.78 | | | |

An anticipated saving of ₹ 2,17.64 lakh under the above two heads was attributed to less execution of works by Public Works Department.

- 02. Welfare of Scheduled Tribes
- 277. Education
- (03) Through the Social Justice and Empowerment Department
- [03] Construction of Hostel Building of College of boys/ girls

Provision of $\stackrel{?}{\stackrel{?}{?}}$ 5,00.01 lakh was estimated for construction of 13 college level hostel buildings. However, due to non-availability of land for construction of 5 hostel buildings, there was an anticipated saving of $\stackrel{?}{\stackrel{?}{?}}$ 1,72.83 lakh remained under the head.

- 02. Welfare of Scheduled Tribes
- 277. Education
- (03) Through the Social Justice and Empowerment Department
- [04] Construction of Hostel Building under NABARD Assistance Scheme

| O | 1,25.42 | | | |
|---|-----------|---------|---------|--------|
| S | 4,23.64 | 3,88.91 | 3,88.68 | - 0.23 |
| R | - 1,60.15 | | | |

Supplementary grant of ₹ 4,23.64 lakh was obtained in March 2011 for construction of hostel building under NABARD Financed Scheme was excessive in view of anticipated saving.

An anticipated saving of ₹ 1,60.15 lakh was surrendered on 31 March 2011 due to reduction in plan ceiling.

| | Head | | Total grant | Actual expenditure (<i>₹in lakh</i>) | Excess + Saving - |
|-------|-------------------------------|------------|-------------|--|-------------------|
| 4225. | Capital Outlay on Welfare of | Scheduled | | | |
| | Castes, Scheduled Tribes and | Other | | | |
| | Backward Classes | | | | |
| 80. | General | | | | |
| 800. | Other expenditure | | | | |
| (02) | Building construction of Soci | al Justice | | | |
| | and Empowerment Departme | nt | | | |
| [90] | Construction Work | | | | |
| | 0 | 1,20.00 | 50.00 | 50.00 | |
| | R | - 70.00 | 20.00 | 20.00 | |

Provision of ₹ 70.00 lakh was surrendered on 31 March 2011 due to slow progress of construction work of Directorate building through R.S.R.D.C.

- 4235. Capital Outlay on Social Security and
 - Welfare
 - 02. Social Welfare
- 103. Women's Welfare
- (10) Swayam Siddha building construction

An anticipated saving of ₹ 1,82.00 lakh was attributed mainly to reduction in plan ceiling.

- 02. Social Welfare
- 800. Other expenditure
- (03) Group or separate hostel construction for study of children of scheduled caste/scheduled tribes De-notified tribes

Provision of $\ref{thmosphip}$ 67.00 lakh was estimated for payment of second and final instalment of underconstruction building of hostels through PPP Mode. However, due to non compliance of terms and condition by Voluntary Institutions resulted in there was an anticipated saving of $\ref{thmosphip}$ 59.00 lakh remained under the head.

- 02. Social Welfare
- 800. Other expenditure
- (04) Construction of Old Age Home building



Provision of \ge 1,00.00 lakh was estimated for construction of Old age homes at divisional level district head quarters. However, due to non-availability of land the entire provision of \ge 1,00.00 lakh was surrendered on 31 March 2011.

4. Saving mentioned in note (3) above was offset by excess expenditure which occurred mainly under the following heads:-

| | Head | | Total grant | Actual expenditure (<i>₹in lakh</i>) | Excess + Saving - | |
|-------|--------------------------------|-----------|-------------|--|----------------------|--|
| 4225. | Capital Outlay on Welfare of | Scheduled | | | | |
| | Castes, Scheduled Tribes and | Other | | | | |
| | Backward Classes | | | | | |
| 03. | 3. Welfare of Backward Classes | | | | | |
| 800. | Other expenditure | | | | | |
| (01) | Devnarain Yojana (through th | e Social | | | | |
| | Justice and Empowerment Dep | partment) | | | | |
| [01] | Construction of new hostel bu | ilding | | | | |
| | O | 3,21.46 | 4,58.63 | 4.58.74 | + 0.11 | |
| | R | 1,37.17 | 1,20.05 | 1,50.74 | 1 0.11 | |

Provision of $\stackrel{?}{\stackrel{?}{?}}$ 3,21.46 lakh was estimated for construction of 12 hostel buildings under *Devnarain Yojana*. Further, additional funds of $\stackrel{?}{\stackrel{?}{?}}$ 1,37.17 lakh were provided through re-appropriation on 31 March 2011 for completion of construction work.

- 03. Welfare of Backward Classes
- 800. Other expenditure
- (05) Devnarain Yojana (through the Woman and Child Development Department)
- [01] Construction of Aanganbari Building

Reasons for the final excess of ₹ 41.70 lakh have not been intimated (August 2011).

GRANT No. 034 - RELIEF FROM NATURAL CALAMITIES

Major heads: Revenue - 2245. Relief on account of Natural Calamities

Capital - 6245. Loans for Relief on account of

Natural Calamities

| | | Total grant or appropriation | Actual expenditure (₹in thousand) | Excess + Saving - |
|--|-------------|------------------------------|-----------------------------------|-------------------|
| Revenue | | | | |
| Voted | | | | |
| Original | 10,15,27,64 | 1475 44 45 | 11 15 07 47 | 2 (0 2(00 |
| Supplementary | 4,60,16,81 | 14,75,44,45 | 11,15,07,47 | - 3,60,36,98 |
| Amount surrendered during the year (31 March 2011) | | | | 3,27,11,87 |
| Charged | | | | |
| Original | 1 | (71 | (71 | |
| Supplementary | 6,70 | 6,71 | 6,71 | |
| Amount surrendered during the year | | | | |
| Capital | | | | |
| Voted | | | | |
| Original | 3 | 9 60 03 | 7 47 91 | 02.21 |
| Supplementary | 8,59,99 | 8,60,02 | 7,67,81 | - 92,21 |
| Amount surrendered during the year (31 March 2011) | | | | 5,43 |

Notes and comments:

Revenue

Voted

- 1. In view of final saving of ₹ 3,60,36.98 lakh, supplementary grant of ₹ 4,60,16.81 lakh obtained in March 2011 was excessive. The final saving was remained under the grant due to non-receipt of second instalment
 - (₹ 2,25,25.00 lakh) on account of State Disaster Response Fund from the Government of India during 2010-11 and subsequently non-release of state share by the State Government (₹ 75,08.00 lakh).
- 2. Out of final saving of ₹ 3,60,36.98 lakh, a sum of ₹ 33,25.11 lakh remained unsurrendered.
- 3. Saving occurred mainly under the following heads:-

| Head | Total grant | Actual | Excess + |
|------|-------------|-------------|----------|
| | | expenditure | Saving - |
| | | (₹in lakh) | |

- 2245. Relief on account of Natural Calamities
 - 01. Drought
- 102. Drinking Water Supply
- (07) Emergency supply of drinking water in rural areas

180

O 20,00.01 3,51.28 3,51.28 R - 16,48.73

| | Head | | Total grant | Actual expenditure (₹in lakh) | Excess + Saving - |
|-------------|--|-------------------------------------|------------------------|-------------------------------------|----------------------|
| 01. 102. | Relief on account of Nati Drought Drinking Water Supply Emergency supply of dri in urban areas | | | | |
| | 0 | 1,00.00 | | | |
| | R | - 1,00.00 | | | •• |
| 104. | Drought Supply of Fodder Cattle Camp/Gaushala | | | | |
| | O S R | 71,00.00 1,00,00.00 - 9,79.95 | 1,61,20.05 | 1,61,15.03 | - 5.02 |
| 105. | Drought Veterinary Care Additional Cost on Drug Medicines | s and Vaccine | | | |
| | 0 | 9,00.00 | | | |
| | R | - 9,00.00 | | | |
| 282. | Drought Public Health Supply of Medicines | | | | |
| | 0 | 5,00.00 | 10.11 | | 10.11 |
| | R | - 4,81.89 | 18.11 | | - 18.11 |
| drough | An anticipated saving of affected areas. | f ₹ 41,10.57 lakh u | inder the above five l | heads was due to less | relief works is |

in drought affected areas.

Reasons for the final saving of ₹ 23.13 lakh under heads "01-104(06) and 282(02) " have not been intimated (August 2011).

- 02. Floods, Cyclones etc.
- 101. Gratuitous Relief
- (08) Other Items

0 1,00.00 R - 1,00.00

- 02. Floods, Cyclones etc.
- 101. Gratuitous Relief
- (11) Relief for aged, disabled and orphan children

| O | 2,00.00 | | | |
|---|-----------|----|----|-----|
| | | •• | •• | • • |
| R | - 2,00.00 | | | |

| | Head | | Total grant | Actual expenditure (₹in lakh) | Excess + Saving - |
|-------------|---|-------------|-------------|-------------------------------------|----------------------|
| 02. 101. | Relief on account of Natu Floods, Cyclones etc. Gratuitous Relief Relief for necessary comp food | | | | |
| | O | 1,00.00 | 7.93 | 7.21 | - 0.72 |
| | R | - 92.07 | 1.93 | 7.21 | - 0.72 |
| 105. | Floods, Cyclones etc. Veterinary Care Additional cost on drugs medicines | and vaccine | | | |
| | 0 | 8,00.00 | | | |
| | R | - 8,00.00 | | •• | •• |
| 106. | Floods, Cyclones etc. Repairs and restoration o roads and bridges Repairs and Restoration of | _ | | | |
| (02) | O Company and restoration of | 70,00.00 | | | |
| | R | - 40,41.74 | 29,58.26 | 29,38.26 | - 20.00 |
| 106. | Floods, Cyclones etc. Repairs and restoration or roads and bridges Purchase of Devices and for Search Rescue and Coetc. | Equipments | | | |
| | 0 | 30,00.01 | | | |
| | R | - 24,41.42 | 5,58.59 | 5,58.56 | - 0.03 |
| 106. | Floods, Cyclones etc. Repairs and restoration o roads and bridges Training | f damaged | | | |
| | O | 2,00.00 | 0.57 | 0.07 | 0.50 |
| | R | - 1,91.43 | 8.57 | 8.07 | - 0.50 |
| 02. 107. | Floods, Cyclones etc. Repairs and restoration o Government Office Build | | | | |
| | O | 3,50.00 | | | |
| | R | - 3,50.00 | | •• | •• |
| | | | | | |

| | Head | | Total grant | Actual expenditure (<i>₹in lakh</i>) | Excess + Saving - |
|--------------|---|--------------|-------------|--|----------------------|
| 02. | Relief on account of Natura Floods, Cyclones etc. Repairs and restoration of d water supply, drainage and works | lamaged | | | |
| | 0 | 2,50.00 | 62.23 | 49.70 | - 12.53 |
| | R | - 1,87.77 | 02.23 | 15.70 | 12.55 |
| 113. | Floods, Cyclones etc. Assistance for repairs / reco of Houses Fully damaged Ripe House | onstruction | | | |
| (-) | 0 | 10,00.00 | | | |
| | R | - 9,78.34 | 21.66 | 20.64 | - 1.02 |
| 114. | Floods, Cyclones etc. Assistance to Farmers for p Agricultural inputs Agriculture input grant to S Marginal Farmers for loss of | mall and | | | |
| | O | 30,00.00 | 3,14.46 | 3,05.41 | - 9.05 |
| | R | - 26,85.54 | 3,14.40 | 3,03.41 | - 7.03 |
| 114. (05) | Floods, Cyclones etc. Assistance to Farmers for p Agricultural inputs Agriculture input grant exce | | | | |
| Small | and Marginal Farmers (Floo | od/Ice-fall) | | | |
| | O | 17,99.50 | 2.60.42 | 2 (0 42 | |
| | R | - 14,39.08 | 3,60.42 | 3,60.42 | |
| 02. 115. | Floods, Cyclones etc. Assistance to Farmers to clearly salinity from land | ean sand/ | | | |
| | 0 | 1,00.00 | | | |
| | R | - 1,00.00 | | | •• |
| | Floods, Cyclones etc. Repairs and restoration of dirrigation and flood control | _ | | | |
| | O | 15,00.00 | 50.22 | 46.05 | 2.20 |
| | R | - 14,49.77 | 50.23 | 46.95 | - 3.28 |

| | Head | | Total grant | Actual expenditure (<i>₹in lakh</i>) | Excess + Saving - |
|------|---|-------------|-------------|--|----------------------|
| 02. | Relief on account of Natur Floods, Cyclones etc. Assistance to Municipal Co | | | | |
| | 0 | 10,00.00 | | | |
| | R | - 10,00.00 | | | |
| | Floods, Cyclones etc. Assistance to Municipalitie Councils | s/Municipal | | | |
| | 0 | 20,44.99 | | | |
| | R | - 20,44.99 | | | |
| | Floods, Cyclones etc. Assistance to Nagar Panch Notified Area Committees thereof | | | | |
| | 0 | 15,00.00 | | | |
| | R | - 15,00.00 | | | |
| 282. | Floods, Cyclones etc. Public Health Supply of Medicines | | | | |
| | 0 | 4,00.00 | | | |
| | R | - 4,00.00 | •• | | •• |

An anticipated saving of $\ge 2,00,02.15$ lakh under the above eighteen heads was attributed to less relief works in flood affected areas.

Reasons for the final saving of $\stackrel{?}{\stackrel{\checkmark}}$ 44.86 lakh under heads "02-106(02), 109, 114(02) and 122 " have not been intimated (August 2011).

- 05. State Disaster Response Fund
- 101. Transfer to Reserve Funds and Deposit Accounts- State Disaster Response Fund

| O | 5,05.21.00 | | | |
|---|--------------|------------|------------|--|
| S | 95,45.00 | 3,00,33.00 | 3,00,33.00 | |
| R | - 3,00,33.00 | | | |

An anticipated saving of $\stackrel{?}{\stackrel{?}{?}} 3,00,33.00$ lakh was attributed to non-receipt of second instalment ($\stackrel{?}{\stackrel{?}{?}} 2,25,25.00$ lakh) on account of *State Disaster Response Fund* from the Government of India during the year 2010-11 and subsequently non-release of state share ($\stackrel{?}{\stackrel{?}{?}} 75,08.00$ lakh) by the State Government, although supplementary grant of $\stackrel{?}{\stackrel{?}{?}} 95,45.00$ lakh obtained in March 2011 in anticipation of such instalment which will be received before closing of financial year 2010-11.

4. Saving mentioned in note (3) above was offset by excess expenditure which occurred mainly under the following heads:-

| | Head | | Total grant | Actual expenditure (₹in lakh) | Excess + Saving - |
|--------------|--|------------------------|-------------|-------------------------------|----------------------|
| 01. 104. | Relief on account of Natural Drought Supply of Fodder Cattle Feeding Centre | Calamities | | | |
| | O R | 16,00.00 23,99.65 | 39,99.65 | 39,78.35 | - 21.30 |
| 800. (01) | Drought Other expenditure Expenditure on relief works Other Special Relief Works | | | | |
| | O R | 5,00.01 17,28.08 | 22,28.09 | 22,28.09 | |

Additional funds of ₹ 41,27.73 lakh under the above two heads were provided through re-appropriation on 31 March 2011 for various relief works under drought affected areas.

Reasons for the final saving of $\stackrel{?}{\overline{}}$ 21.30 lakh under head "01-104(03)" have not been intimated (August 2011).

5. In view of the final saving under the following heads, augmentation of provision was excessive/ unnecessary:

| | Head | | Total grant | Actual expenditure (₹in lakh) | Excess + Saving - |
|---------------------|--|----------------------|-------------|-------------------------------------|----------------------|
| 01. 800. (01) | Relief on account of Natur Drought Other expenditure Expenditure on relief worl Purchase of Devices and F for Search Rescue and Co- etc. | ks Equipments | | | |
| | O R | 1,00.00 3,53.05 | 4,53.05 | 3,88.89 | - 64.16 |
| 101. | Drought Gratuitous Relief Relief for aged, disabled a children | nd orphan | | | |
| | O R | 21,00.00 11,03.83 | 32,03.83 | 31,30.00 | - 73.83 |

| | Head | | Total grant | Actual expenditure (<i>₹in lakh</i>) | Excess + Saving - |
|--------------|---|----------------------------------|-------------|--|-------------------|
| 01. 102. | Relief on account of Natura Drought Drinking Water Supply Water supply through the P and Engineering Departmen | ublic Health | | | |
| | 0 | 80,00.00 | 92,05.54 | 90,33.01 | - 1,72.53 |
| | R | 12,05.54 | 92,03.34 | 90,33.01 | - 1,72.33 |
| 104. | Drought Supply of Fodder Transport | | | | |
| | O S R | 20,00.00 53,69.38 70,83.71 | 1,44,53.09 | 1,42,92.37 | - 1,60.72 |
| 800. (01) | Drought Other expenditure Expenditure on relief works Agriculture input grant exce and marginal farmers for A Crops, Horticulture Crops a lease Crops | ept for small griculture | | | |
| | O R | 0.01 72,53.92 | 72,53.93 | 60,96.51 | - 11,57.42 |
| 800. (01) | Drought Other expenditure Expenditure on relief works Agriculture input grant exceand marginal farmers | | | | |
| | O S R | 0.01 2,04,99.99 8,33.50 | 2,13,33.50 | 1,97,82.04 | - 15,51.46 |

Additional funds of \ge 1,78,33.55 lakh under the above six heads were provided through re-appropriation on 31 March 2011 for various relief works under drought affected areas.

Reasons for the final saving of $\ge 31,80.12$ lakh under the above all six heads have not been intimated (August 2011).

6. State Disaster Response Fund: As per the recommendations of XIII Finance Commission, the existing Calamity Relief Fund was replaced by new scheme State Disaster Response Fund from 2010-11 for five years. Government of India is to contribute 75 per cent of the total yearly allocation in the form of non-plan grant and balance amount by the State Government. The fund will be interest bearing. The accretion to the Fund together with the income earned on the investment of the fund is bifurcated into one or more instalments till the Government of India issues contrary instructions. The balance of ₹ 1,93.70 lakh as on 31-03-2010 credited in erstwhile CRF was treated as opening balance of new scheme.

6. State Disaster Response Fund - (Concld.)

₹ 3,00.33 crore was credited to the fund by debit of "2245-05-101- Transfer to Reserve Fund and Deposit Accounts- State Disaster Response Fund" and the expenditure incurred on natural calamities amounting to ₹ 8,04.03 crore was met out of the fund during the year.

However, due to non-release of II instalment of SDRF by the Government of India and subsequently State share, a minus balance of ₹ 2,26.08 crore deposited under the SDRF as on 31st March 2011.

An account of the transactions of the above Funds appears in Statement No. 12 and Statement No. 18 of Finance Accounts 2010-11.

Capital

Voted

- 1. In view of the final saving of ₹ 92.21 lakh, supplementary grant of ₹ 8,59.99 lakh obtained in March 2011 was excessive.
- 2. Out of the final saving of ₹ 92.21 lakh, a sum of ₹ 86.78 lakh remained unsurrendered.
- 3 Saving occurred mainly under the following head:-

| Head | Total grant | Actual | Excess + |
|------|-------------|-------------|----------|
| | | expenditure | Saving - |
| | | (₹in lakh) | |

6245. Loans for Relief on account of Natural

Calamities

- 01. Drought
- 800. Other loans
- (07) Loans to Other Institutions-Famine

Advances

| 0 | 0.01 | | | |
|---|---------|---------|---------|---------|
| S | 8,59.99 | 8,54.59 | 7,67.81 | - 86.78 |
| R | - 5.41 | | | |

Supplementary grant of $\stackrel{?}{\stackrel{?}{\sim}}$ 8,59.99 lakh was obtained in March 2011 to provide loans for opening of Fodder Depot.

Reasons for the final saving of ₹ 86.78 lakh have not been intimated (August 2011).

GRANT No. 035 - MISCELLANEOUS COMMUNITY AND ECONOMIC SERVICES

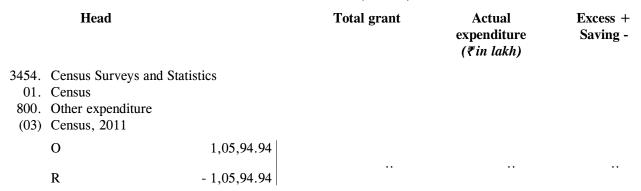
Major heads: Revenue - 2047. Other Fiscal Services,

3454. Census Surveys and Statistics and 3475. Other General Economic Services Capital - 4047. Capital Outlay on Other Fiscal Services, 5465. Investments in General Financial and **Trading Institutions and** 5475. Capital Outlay on Other General **Economic Services Total grant** Excess + Actual expenditure Saving -(₹in thousand) Revenue Voted Original 1,40,06,33 1,40,06,83 44,07,02 - 95,99,81 Supplementary 50 Amount surrendered during the year (31 March 2011) 95,96,43 Capital Voted Original 5,53,22,35 5,53,22,44 55,12,48 - 4,98,09,96 Supplementary Amount surrendered during the year (31 March 2011) 4,98,20,51 Notes and comments: Revenue Voted 1. Saving occurred mainly under the following heads :-Head **Total grant** Actual Excess + expenditure Saving -(₹in lakh) 2047. Other Fiscal Services 800. Other expenditure (01) Revenue Intelligence Department [01] Directorate O 1,90.67 1,04.72 1,03.86 - 0.86

An anticipated saving of ₹ 85.95 lakh was attributed mainly to posts remaining vacant.

- 85.95

R



Entire provision of ₹ 1,05,94.94 lakh was surrendered (₹ 90,52.24 lakh) and re-appropriated to other heads (₹ 15,42.70 lakh) on 31 March 2011 as the funds for expenditure on Census, 2011 were directly released to District Collectors by the Government of India instead of through state budget.

- 02. Surveys and Statistics
- 204. Central Statistical Organisation
- (02) E- gram Yojana

An anticipated saving of ₹ 81.27 lakh was attributed mainly to (i) posts remaining vacant and (ii) less expenditure occurred by districts.

- 02. Surveys and Statistics
- 800. Other expenditure
- (02) Through the Director, Planning

(Man Power) Department

Reasons for the anticipated saving of ₹ 1,10.48 lakh have not been intimated (August 2011).

2. Saving mentioned in note (1) above was offset by excess expenditure, which occurred mainly under the following head:-

| Head | Total grant | Actual | Excess + |
|------|-------------|-------------|----------|
| | | expenditure | Saving - |
| | | (₹in lakh) | |

- 3454. Census Surveys and Statistics
 - 02. Surveys and Statistics
- 203. Computer Services
- (01) Through the Director, Information,

Technology and Communication

Department

[04] U. I. D. Project under the

recommendations of XIII Finance

Commission



Additional funds of $\stackrel{?}{\stackrel{?}{\sim}}$ 13,48.98 lakh were provided through re-appropriation on 31 March 2011 for U.I.D. Project.

GRANT No. 035 - (Concld.)

Capital

Voted

1. Saving occurred mainly under the following heads :-

| | Head | | Total grant | Actual expenditure (<i>₹in lakh</i>) | Excess + Saving - |
|------|--|--------------|-------------|--|----------------------|
| 800. | 4047. Capital Outlay on Other Fiscal Services 800. Other expenditure (02) Transfer to Rajasthan State Investment Fund | | | | |
| | 0 | 4,92,32.00 | | | |
| | R | - 4,92,32.00 | | | |

Entire provision of ₹ 4,92,32.00 lakh was surrendered (₹ 4,84,28.56 lakh) and re-appropriated to other heads (₹ 8,03.44 lakh) on 31 March 2011 due to non-investment in Rajasthan State Investment Fund.

5475. Capital Outlay on Other General

Economic Services

800. Other expenditure

(05) Information Technology in State

Department

Provision of ₹ 13,77.78 lakh was surrendered on 31 March 2011 due to non-receipt of funds from the Government of India for NEGP.

Reasons for the final excess of ₹ 9.85 lakh have not been intimated (August 2011).

2. Saving mentioned in note (1) above was offset by excess expenditure, which occurred mainly under the following heads:-

| | Head | | Total grant | Actual expenditure (<i>₹in lakh</i>) | Excess + Saving - |
|-------|-------------------------------|----------|-------------|--|-------------------|
| 5475. | Capital Outlay on Other Gene | eral | | | |
| | Economic Services | | | | |
| 190. | Investment in Public Sector a | nd other | | | |
| | Undertakings | | | | |
| (04) | Investment in Rajcomp Info | Services | | | |
| (-) | Limited | | | | |
| | S | 0.01 | | | |
| | | | 5,00.00 | 5,00.00 | |
| | R | 4,99.99 | • | • | |

Additional funds of ₹ 4,99.99 lakh were provided through re-appropriation on 31 March 2011 for capital investment in Rajcomp Info Services.

800. Other expenditure

(03) Through the Information Technology

Department

Additional funds of \ge 3,03.38 lakh were provided through re-appropriation on 31 March 2011 due to increase in plan ceiling.

GRANT No. 036 - CO-OPERATION

Major heads: Revenue - 2408. Food Storage and Warehousing and

2425. Co-operation

Capital - 4408. Capital Outlay on Food Storage and Warehousing,

4425. Capital Outlay on Co-operation,

6408. Loans for Food Storage and Warehousing and

6425. Loans for Co-operation

| | | Total grant or appropriation | Actual expenditure (<i>₹in thousand</i>) | Excess + Saving - |
|--|----------|------------------------------|--|-------------------|
| Revenue | | | | |
| Voted | | | | |
| Original | 63,97,82 | 1 10 50 13 | 1 01 20 51 | 0.27.61 |
| Supplementary | 46,60,30 | 1,10,58,12 | 1,01,20,51 | - 9,37,61 |
| Amount surrendered during the year (31 March 2011) | | | | 9,14,16 |
| Charged | | | | |
| Original | 1 | 82 | 82 | |
| Supplementary | 81 | 02 | 02 | •• |
| Amount surrendered during the year | | | | |
| Capital | | | | |
| Voted | | | | |
| Original | 45,99,89 | 07.02.07 | 61 14 10 | 26.60.60 |
| Supplementary | 41,82,98 | 87,82,87 | 61,14,18 | - 26,68,69 |
| Amount surrendered during the year (31 March 2011) | | | | 26,68,68 |

Notes and comments:

Revenue

Voted

- 1. In view of final saving of ₹ 9,37.61 lakh, supplementary grant of ₹ 46,60.30 lakh obtained in March 2011 was excessive.
- 2. Out of final saving of ₹ 9,37.61 lakh, a sum of ₹ 23.45 lakh remained unsurrendered.
- 3. Saving occurred mainly under the following heads:-

| Head | | Total grant | Actual expenditure (₹in lakh) | Excess + Saving - |
|--|------------------------------|-------------|-------------------------------------|-------------------|
| 2425. Co-operation101. Audit of Co-operatives | | | | |
| O S R | 15,74.65 30.00 - 55.21 | 15,49.44 | 15,45.39 | - 4.05 |

An anticipated saving of ₹ 55.21 lakh was attributed mainly to posts remaining vacant.

| Head | | Total grant | Actual expenditure (₹in lakh) | Excess + Saving - |
|--|------------------------------------|-------------|-------------------------------|-------------------|
| 2425. Co-operation108. Assistance to Other Co-operatives(07) Assistance for Macro Co-operativeDevelopment | | | | |
| O S R | 12,28.27 10,38.81 - 10,56.26 | 12,10.82 | 12,10.81 | - 0.01 |

A provision of $\ref{1}2,28.27$ lakh was estimated to promote Co-operative Institutions in districts. Further, supplementary grant of $\ref{1}0,38.81$ lakh obtained in March 2011 in anticipation of funds received from the Government of India, was unnecessary as the funds were received lesser than the estimated from the Government of India resulting in an anticipated saving of $\ref{1}0,56.26$ lakh remained under the head.

4. Saving mentioned in note (3) above was offset by excess expenditure which occurred mainly under the following heads:-

| | Head | | Total grant | Actual expenditure (<i>₹in lakh</i>) | Excess + Saving - |
|-------|----------------------------------|---------|-------------|--|-------------------|
| 2425. | Co-operation | | | | |
| 107. | Assistance to Credit Co-opera | | | | |
| (21) | Assistance to Primary Co-ope | | | | |
| | Credit Institutions for re-const | | | | |
| | O | 5,87.94 | | | |
| | S | 2,81.43 | 10,84.63 | 10,84.63 | |
| | R | 2,15.26 | | | |

A provision of $\ge 5,87.94$ lakh was estimated for one time financial assistance for losses in Co-operative Credit Institutions. Further, funds were also raised by obtaining supplementary grant of $\ge 2,81.43$ lakh in March 2011 and $\ge 2,15.26$ lakh through re-appropriation on 31 March 2011 for the same reason.

Capital

Voted

- 1. In view of the final saving of ₹ 26,68.69 lakh, supplementary grant of ₹ 41,82.98 lakh obtained in March 2011 was excessive.
- 2. Saving occurred mainly under the following heads :-

| | Head | | Total grant | Actual expenditure (<i>₹in lakh</i>) | Excess + Saving - |
|------|--------|----------------------|-------------|--|-------------------|
| 107. | 1 | ratives ed Kraya- | | | |
| | S R | 2,00.00 | 1,50.00 | 1,50.00 | |

Provision of ₹ 2,00.00 lakh was estimated through supplementary grant in March 2011 to provide grants to RAJFED for establishing newly Kraya-Vikraya Co-operative Societies was excessive in view of anticipated saving under the head.

However, a sum of ₹ 50.00 lakh was surrendered on 31 March 2011 due to reduction in plan ceiling.

GRANT No. 036 - (Concld.)

| | Head | | Total grant | Actual expenditure (<i>₹in lakh</i>) | Excess + Saving - |
|-------|-----------------------------|--------------|-------------|--|----------------------|
| 4425. | Capital Outlay on Co-opera | ntion | | | |
| 108. | Investments in Other Co-or | peratives | | | |
| (07) | Investment for Integrated C | Co-operative | | | |
| | Development | | | | |
| | 0 | 16,46.40 | | | |
| | S | 14,50.00 | 16,46.40 | 16,46.40 | |
| | R | - 14,50.00 | | | |

A provision of ₹ 16,46.40 lakh was estimated for investment in Co-operative Institutions to promote these institutions in districts. Further, funds were raised by obtaining supplementary grant of ₹ 14,50.00 lakh in March 2011 in anticipation of funds received from the Government of India but due to non-receipt of funds from the Government of India, the entire supplementary grant had to be surrendered on 31 March 2011.

- 6425. Loans for Co-operation
- 107. Loans to Credit Co-operatives
- (03) Purchase of debentures issued by Rajasthan Rajya Sahakari Bhoomi

Vikas

Bank Limited, Jaipur

[02] Debentures of Special Schemes of ARC

A provision of ₹ 3,78.57 lakh was surrendered on 31 March 2011 due to reduction in plan ceiling.

- 108. Loans to Other Co-operatives
- (04) Loan for Planning of Macro

Co-operative Societies

| 0 | 11,37.36 | | | |
|---|-----------|----------|----------|--|
| S | 7,89.99 | 11,37.36 | 11,37.36 | |
| R | - 7,89.99 | | | |

A provision of \ge 11,37.36 lakh was estimated for loans to Co-operative Institutions to promote these institutions in districts. Further, funds were raised by obtaining supplementary grant of \ge 7,89.99 lakh in March 2011 in anticipation of funds received from the Government of India but due to non-receipt of funds from the Government of India, the entire supplementary grant had to be surrendered on 31 March 2011.

GRANT No. 037 - AGRICULTURE

Major heads: Revenue - 2401. Crop Husbandry,

2415. Agricultural Research and

Education and

2435. Other Agricultural Programmes

Capital - 4401. Capital Outlay on Crop Husbandry and

6401. Loans for Crop Husbandry

| | | Total grant or appropriation | Actual expenditure (<i>₹in thousand</i>) | Excess + Saving - |
|--|-------------|------------------------------|--|----------------------|
| Revenue | | | | |
| Voted | | | | |
| Original | 10,09,86,59 | 14,74,96,79 | 14,37,13,43 | - 37,83,36 |
| Supplementary | 4,65,10,20 | 11,71,50,75 | 11,57,15,15 | 37,03,50 |
| Amount surrendered during the year (31 March 2011) | | | | 33,81,41 |
| Charged | | | | |
| Original | 3 | 3,90 | 3,88 | - 2 |
| Supplementary | 3,87 | 3,70 | 3,00 | - <i>L</i> |
| Amount surrendered during the year (31 March 2011) | | | | 2 |
| Capital | | | | |
| Voted | | | | |
| Original | 86,71,07 | 1,99,50,18 | 1,63,12,24 | - 36,37,94 |
| Supplementary | 1,12,79,11 | 1,99,30,10 | 1,03,12,24 | 30,37,74 |
| Amount surrendered during the year (31 March 2011) | | | | 35,20,77 |

Notes and comments:

Revenue

Voted

- 1. In view of final saving of ₹ 37,83.36 lakh, supplementary grant of ₹ 4,65,10.20 lakh obtained in March 2011was excessive.
- 2. Out of final saving of ₹ 37,83.36 lakh, a sum of ₹ 4,01.95 lakh remained unsurrendered.
- 3. Saving occurred mainly under the following heads :-

| Head | | Total grant | Actual expenditure (<i>₹in lakh</i>) | Excess + Saving - |
|---|----------|-------------|--|-------------------|
| Crop Husbandry Direction and Administration Operation | 1 | | | |
| O R | 15,46.38 | 14,50.03 | 14,50.60 | + 0.57 |

| | Head | | Total grant | Actual expenditure (<i>₹in lakh</i>) | Excess + Saving - |
|------|---|------------------------------------|-------------|--|-------------------|
| 001. | Crop Husbandry Direction and Administrati District Organisation | on | | | |
| | O S R | 1,77,93.00 9,00.00 - 9,65.10 | 1,77,27.90 | 1,77,21.32 | - 6.58 |

An anticipated saving of ₹ 10,61.45 lakh under the above two heads was attributed to posts remaining vacant.

Reasons for the final saving of $\stackrel{?}{\stackrel{\checkmark}{=}} 6.58$ lakh under head "001(03)" have not been intimated (August 2011).

- 108. Commercial Crops
- (02) Intensive Cotton Development

Programme

(25% State Share: 75% Central Share)

Provision of \ge 1,90.55 lakh was estimated under the Centrally Sponsored Scheme to increase the productivity of cotton crops. However, due to less receipt of grants for *Intensive Cotton Development Programme* from the Government of India there was an anticipated saving of \ge 1,28.33 lakh remained under the head.

- 108. Commercial Crops
- (16) Work Plan

(10% State Share: 90% Central Share)

Provision of \ge 16,00.00 lakh was estimated to assist the State Government in implementing need based programmes for which funds are not available under other Centrally Sponsored Schemes. However, due to less receipt of funds from the Government of India, there was an anticipated saving of \ge 2,57.07 lakh remained under the head.

- 119. Horticulture and Vegetable Crops
- (25) National Horticulture Mission

(15% State Share: 85% Central Share)

Provision of $\ref{thmosphips}$ 9,15.00 lakh was estimated for integrated development of horticulture in 24 districts. However, due to less receipt of funds from the Government of India, there was an anticipated saving of $\ref{thmosphips}$ 4,15.00 lakh under the head.

- 800. Other expenditure
- (27) National Agriculture Development

Project (SCA)

[01] Through Agriculture Department

| O | 62,64.00 | | | |
|---|------------|------------|------------|--------|
| S | 2,31,51.47 | 2,87,20.98 | 2,87,26.40 | + 5.42 |
| R | - 6,94.49 | | | |

| | Head | | Total grant | Actual expenditure (<i>₹in lakh</i>) | Excess + Saving - |
|--------------|--|-----------------------------------|-------------|--|-------------------|
| 800. (27) | Crop Husbandry Other expenditure National Agriculture I Project (SCA) Through Horticulture | | | | |
| | O S R | 29,49.92 17,80.00 - 9,05.71 | 38,24.21 | 38,24.22 | + 0.01 |
| (27) | Other expenditure National Agriculture I Project (SCA) Through Animal Husb Department | | | | |
| | O S R | 7,99.97 4,50.04 - 3,85.01 | 8,65.00 | 8,45.99 | - 19.01 |
| (27) | Other expenditure National Agriculture I Project (SCA) Through Fisheries Dep | _ | | | |
| | O R | 3,00.00 - 2,21.90 | 78.10 | 78.09 | - 0.01 |

An anticipated saving of ₹ 22,07.11 lakh under the above four heads was attributed to receipt of less funds from the Government of India.

Reasons for the final excess of ≥ 5.42 lakh under head "800(27)[01]" and final saving of ≥ 19.01 lakh under head "800(27)[03]" have not been intimated (August 2011).

4. Saving mentioned in note (3) above was offset by excess expenditure which occurred mainly under the following heads:-

| | Head | | Total grant | Actual expenditure (<i>₹in lakh</i>) | Excess + Saving - |
|------|--|------------------|-------------|--|----------------------|
| 105. | Crop Husbandry Manures and Fertilisers Grants for Manures and Fert | ilisers | | | |
| | O R | 49.03 2,86.42 | 3,35.45 | 3,35.81 | + 0.36 |

Provision of \ref{thmu} 49.03 lakh was estimated to strengthen mechanism of quality control of agriculture inputs and existing labs. Further, additional funds of \ref{thmu} 2,86.42 lakh were provided through re-appropriation on 31 March 2011 due to establishment of machinery and equipments in 14 permanent Soil Conservation Lab, 12 Mobile Soil Conservative Lab and 1 Fertiliser Lab under National Project on Management of Soil Health and Fertility Scheme.

| | Head | | Total grant | Actual expenditure (<i>₹in lakh</i>) | Excess + Saving - |
|-------|----------------------------|----------|-------------|--|-------------------|
| 2401. | Crop Husbandry | | | | |
| 119. | Horticulture and Vegetab | le Crops | | | |
| (28) | Drip Irrigation State Sche | eme | | | |
| | 0 | 6,73.00 | | | |
| | S | 13,78.25 | 22,51.25 | 22,51.25 | |
| | R | 2,00.00 | | | |

Provision of $\stackrel{?}{\underset{?}{?}}$ 6,73.00 lakh was estimated to promote drip irrigation system for the proper use of precious water. Further, supplementary grant of $\stackrel{?}{\underset{?}{?}}$ 13,78.25 lakh obtained in March 2011 and additional funds of $\stackrel{?}{\underset{?}{?}}$ 2,00.00 lakh were provided through re-appropriation on 31 March 2011 due to encouragement of drip irrigation.

- 2415. Agricultural Research and Education
 - 01. Crop Husbandry
- 004. Research
- (02) Grant-in-aid to Maharana Pratap Agriculture and Technology University, Udaipur

Additional funds of ₹ 1,02.32 lakh were provided through re-appropriation on 31 March 2011 for release of more grants to Maharana Pratap Agriculture and Technology University, Udaipur.

5. In view of final saving under the following head, augmentation of provision was unnecessary:-

| | Head | | Total grant | Actual expenditure (<i>₹in lakh</i>) | Excess + Saving - |
|-------|------------------------------|-------------|-------------|--|-------------------|
| 2401. | Crop Husbandry | | | | |
| 108. | Commercial Crops | | | | |
| (17) | Integrated Scheme of Oil See | ed, Pulses, | | | |
| | Oilpalm and Maize | | | | |
| | (25% State Share: 75% Cen | tral Share) | | | |
| | 0 | 51,14.02 | 53,66.33 | 49,99.07 | - 3.67.26 |
| | R | 2,52.31 | ,-3.00 | ,- > • • • | -, - - |

Provision of ₹ 51,14.02 lakh was estimated under the Centrally Sponsored Scheme for increasing the productivity, attaining self-reliance in production of pulses, oilseeds and maize crops. Funds are also provided for demonstrations, training, plant protection and production of all type of seeds. Further, additional funds of ₹ 2,52.31 lakh were provided through re-appropriation on 31 March 2011 in anticipation of more funds received from the Government of India.

However, there was final saving of $\stackrel{?}{\stackrel{?}{\sim}} 3,67.26$ lakh under the head, reasons for which have not been intimated (August 2011).

Capital

Voted

1. In view of the final saving of ₹ 36,37.94 lakh, supplementary grant of ₹ 1,12,79.11 lakh obtained in March 2011 was excessive.

- 2. Out of the final saving of ₹ 36,37.94 lakh, a sum of ₹ 1,17.17 lakh remained unsurrendered.
- 3. Saving has occurred mainly under the following heads :-

| | Head | - | Total grant | Actual expenditure (<i>₹in lakh</i>) | Excess + Saving - |
|--------------|--|------------------------------------|-------------|--|-------------------|
| 800. (03) | Capital Outlay on Crop Husb Other expenditure National Agriculture Develop Project (SCA) Through the agency of Agric | oment | | | |
| | Department | 10.26.02 | | | |
| | 0 | 19,36.02 | 13,63.86 | 13,46.60 | - 17.26 |
| | R | - 5,72.16 | | | |
| (03) | Other expenditure National Agriculture Develop Project (SCA) | | | | |
| [02] | Through the agency of Hortic Department | culture | | | |
| | 0 | 10,50.02 | C 00 00 | 6 00 00 | |
| | R | - 3,50.04 | 6,99.98 | 6,99.98 | •• |
| (03) | Other expenditure National Agriculture Develop Project (SCA) Through the agency of Chief Water Resources Department | Engineer, | | | |
| | O S | 20,88.00 55,54.00 - 46,12.12 | 30,29.88 | 30,29.54 | - 0.34 |
| | Other expenditure National Agriculture Develop Project (SCA) | oment | | | |
| [06] | Through the University and F Education Department | Higher | | | |
| | O | 1,99.99 | 1 00 00 | | 1 00 00 |
| | R | - 99.99 | 1,00.00 | •• | - 1,00.00 |
| | Other expenditure National Agriculture Develop Project (SCA) Through Rajasthan State Seed Corporation | | | | |
| | O | 6,86.94 | | | |
| | | | | | |
| | R | - 6,86.94 | | | |

An anticipated saving of \ge 63,21.25 lakh under the above five heads was attributed to less receipt of funds from the Government of India.

Reasons for the final saving of $\stackrel{?}{\underset{?}{?}}$ 1,17.26 lakh under heads "800(03)[01] and [06]" have not been intimated (August 2011).

4. Saving mentioned in note (3) above was offset by excess expenditure which occurred mainly under the following heads:-

| | Head | | Total grant | Actual expenditure (<i>₹in lakh</i>) | Excess + Saving - |
|-------|----------------------------|---------------|-------------|--|----------------------|
| 4401. | Capital Outlay on Crop Hus | sbandry | | | |
| 105. | Manures and Fertilisers | | | | |
| (03) | Laboratory for Manures and | d Fertilisers | | | |
| | 0 | 0.01 | 1,59.45 | 1,59.45 | |
| | R 1,59.44 | | 1,57.75 | 1,55.15 | •• |

Additional funds of ₹ 1,59.44 lakh were provided through re-appropriation on 31 March 2011 due to establishment of machinery and equipments in 14 permanent Soil Conservation Lab, 12 Mobile Soil Conservation Lab and 1 Fertiliser Lab under National Project on Management of Soil Health and Fertility Scheme.

- 800. Other expenditure
- (03) National Agriculture Development Project (SCA)
- [05] Construction of rural godown through Co-operative Department

- 800. Other expenditure
- (03) National Agriculture Development Project (SCA)
- [07] Through Agriculture Marketing Board

| 0 | 5,50.00 | | | |
|---|----------|----------|----------|--|
| S | 11.71 | 20,50.00 | 20,50.00 | |
| R | 14,88.29 | | | |

Additional funds of $\stackrel{?}{\underset{?}{?}}$ 26,44.52 lakh under the above two heads were provided through re-appropriation on 31 March 2011 due to increase in plan ceiling.

GRANT No. 038 - MINOR IRRIGATION AND SOIL CONSERVATION

Major heads: Revenue - 2402. Soil and Water Conservation and

2702. Minor Irrigation

Capital - 4402. Capital Outlay on Soil and Water

Conservation and

4702

| 2. Capital Outlay of | on Minor Irrigation | |
|------------------------------|---|-------------------|
| Total grant or appropriation | Actual expenditure (₹in thousand) | Excess + Saving - |
| 1,11,99,68 | 89,35,57 | - 22,64,11 |
| | | 22,63,56 |
| | | |

Charged

Revenue

Voted

Original

Supplementary Amount surrendered during the year (31 March 2011)

> Original 2 2 - 2 Supplementary

1,11,99,68

Amount surrendered during the year (31 March 2011)

2

Capital

Voted

| Original | 17,35,90 | | | |
|---------------|----------|----------|----------|--------------------|
| • | | 19,89,19 | 19,90,22 | + 1,03 |
| Supplementary | 2,53,29 | | (I | Excess ₹ 1,03,398) |

Amount surrendered during the year (31 March 2011)

1,61

Notes and comments:

Revenue

Voted

1. Saving occurred mainly under the following heads :-

| Head | | Total grant | Actual expenditure (<i>₹in lakh</i>) | Excess + Saving - |
|---|-----------|-------------|--|-------------------|
| Soil and Water Conservation Direction and Administration | | | | |
| 0 | 6,05.49 | 1 16 51 | 1 16 51 | |
| R | - 1,58.95 | 4,46.54 | 4,46.54 | •• |

An anticipated saving of ₹ 1,58.95 lakh was attributed to the compliance to court stay oreder, the payment of salary was being made to those personnels by the directorate who had suit the case but the stay of some of them was vacated and they were transferred to other offices which resulted in less expenditure on pay and allowances.

| | Head | | Total grant | Actual expenditure (<i>₹in lakh</i>) | Excess + Saving - |
|-------|-------------------------------|-----------|-------------|--|----------------------|
| 2402. | Soil and Water Conservation | Į. | | | |
| 102. | Soil Conservation | | | | |
| (03) | Poverty Alleviation Project i | n West | | | |
| | Rajasthan (M POWER) (IFA | D Funded) | | | |
| | O | 14,00.00 | 8,31.97 | 8,31.68 | - 0.29 |
| | R | - 5,68.03 | , | , | |

An anticipated saving of ₹ 5,68.03 lakh was attributed mainly to late selection of FNGO and subsequently delay in posting of staff by FNGO resulting in non-organising the staff and village level training and *Yuva Aajeevika* Programme.

- 196. Assistance to Zila Parishads/District level Panchayats
- (01) Grants for Soil Conservation Works of Work Plan
- [01] Establishment expenditure

Provision of \ge 4,40.00 lakh was surrendered on 31 March 2011 due to less release of grants by the State Government.

- 196. Assistance to Zila Parishads/District
 - level Panchayats
- (01) Grants for Soil Conservation Works of Work Plan
- [02] Grant for Soil Conservation Work (10:90)

Provision of \ref{thmu} 17,55.00 lakh was estimated to improve rural livelihoods in anticipation of availability of funds from the Government of India . However, due to less receipt of funds from the Government of India and subsequently less matching grant released by the State Government, an anticipated saving of \ref{thmu} 12,75.36 lakh was surrendered (\ref{thmu} 8,95.69 lakh) and reappropriated to other heads (\ref{thmu} 3,79.67 lakh) on 31 March 2011.

2. Saving mentioned in note (1) above was offset by excess expenditure, which occurred mainly under the following heads:-

| | Head | | Total grant | Actual expenditure <i>(₹in lakh)</i> | Excess + Saving - |
|-------|------------------------------|---------|-------------|--|-------------------|
| 2402. | Soil and Water Conservation | | | | |
| 102. | Soil Conservation | | | | |
| (02) | Through the agency of Forest | | | | |
| | Department | | | | |
| [15] | Work Plan at Banas River (10 |):90) | | | |
| | O | 3,14.60 | 3,81.12 | 3,85.44 | + 4.32 |
| | R | 66.52 | 5,51.12 | 2,03.11 | . 1.32 |

GRANT No. 038 - (Concld.)

Provision of $\stackrel{?}{\stackrel{?}{?}}$ 3,14.60 lakh was estimated for soil conservation work at Banas River catchments to reduce flood. Further, provision was increased by $\stackrel{?}{\stackrel{?}{?}}$ 66.52 lakh through re-appropriation on 31 March 2011, reasons for the same have not intimated (August 2011).

| | Head | | Total grant | Actual expenditure (₹in lakh) | Excess + Saving - |
|-------|-------------------------------|---------|-------------|-------------------------------------|-------------------|
| 2402. | Soil and Water Conservation | | | | |
| 102. | Soil Conservation | | | | |
| (02) | Through the agency of Forest | | | | |
| | Department | | | | |
| [16] | Work Plan at River Valley (10 |):90) | | | |
| | 0 | 1,50.80 | 2,33.27 | 2,33.28 | + 0.01 |
| | R | 82.47 | • | • | |

Provision of ₹ 1,50.80 lakh was estimated for soil conservation work at Chambal, Mahi, Kadana and Banas River catchments to reduced flood. Further, provision was increased by ₹ 82.47 lakh through reappropriation on 31 March 2011, reasons for the same have not intimated (August 2011).

Capital

Voted

1. The expenditure exceeded the grant by ₹ 1,03,398 which requires regularisation.

GRANT No. 039 - ANIMAL HUSBANDRY AND MEDICAL

Major heads: Revenue - 2403. Animal Husbandry,

2404. Dairy Development,

2405. Fisheries and

2415. Agricultural Research and Education

Capital - 4405. Capital Outlay on Fisheries

| | | Total grant or appropriation | Actual expenditure (<i>₹in thousand</i>) | Excess + Saving - |
|--|------------|------------------------------|--|-------------------|
| Revenue | | | | |
| Voted | | | | |
| Original | 3,02,59,50 | 2.06.70.26 | 2 01 04 00 | 4.05.40 |
| Supplementary | 4,10,86 | 3,06,70,36 | 3,01,84,88 | - 4,85,48 |
| Amount surrendered during the year (31 March 2011) | | | | 4,39,74 |
| Charged | | | | |
| Original | 2 | | | |
| Supplementary | 15 | 17 | 16 | - 1 |
| Amount surrendered during the year (31 March 2011) | | | | 1 |
| Capital | | | | |
| Voted | | | | |
| Original | 11,21 | 44.05 | 40.00 | 4.0= |
| Supplementary | 64 | 11,85 | 10,00 | - 1,85 |
| Amount surrendered during the year (31 March 2011) | | | | 1,85 |

Notes and comments:

Revenue

Voted

- 1. Supplementary grant of ₹ 4,10.86 lakh obtained in March 2011 mainly to release grants to Rajasthan Veterinary and Animal Science University, Bikaner for payment of salary was unnecessary as the actual expenditure was even less than the original budget estimates.
- 2. Out of final saving of ₹ 4,85.48 lakh, a sum of ₹ 45.74 lakh remained unsurrendered.
- 3. Saving occurred mainly under the following heads :-

| | Head | | Total grant | Actual expenditure (₹in lakh) | Excess + Saving - |
|------|--|------------|-------------|-------------------------------------|----------------------|
| 101. | Animal Husbandry Veterinary Services and A Hospital and Dispensaries | | | | |
| | O | 2,29,73.11 | 2,22,33.19 | 2,21,98.68 | - 34.51 |
| | R | - 7,39.92 | | | |

An anticipated saving of ₹ 7,39.92 lakh was attributed mainly to some posts remaining vacant.

Reasons for the final saving of ₹ 34.51 lakh have not been intimated (August 2011).

| | Head | | Total grant | Actual expenditure (<i>₹in lakh</i>) | Excess + Saving - |
|------|--|---------|-------------|--|----------------------|
| 101. | Animal Husbandry Veterinary Services and A | | | | |
| (12) | Animal Disease Diagnosis | s Unit | | | |
| | O | 5,61.42 | | | |
| | | | 4,80.39 | 4,80.36 | - 0.03 |
| | R | - 81.03 | | | |

An anticipated saving of ₹ 81.03 lakh was attributed mainly to posts remaining vacant.

- 101. Veterinary Services and Animal Health
- (17) Animal Disease Control Scheme (ASCAD) (1:3)

O 3,42.82 | 1,99.96 1,99.89 - 0.07

Provision of ₹ 3,42.82 lakh was estimated for (i) strategic immunization of livestock against diseases, (ii) strengthening/ modernisation of biological production unit and (iii) State/ Regional Disease Diagnostic Laboratories. However, due to less receipt of Central share from the Government of India and consequential lesser share released by the State Government resulted in an anticipated saving of ₹ 1,42.86 lakh under the head.

- 2405. Fisheries
- 001. Direction and Administration
- (01) General Direction

An anticipated saving of $\stackrel{?}{\underset{?}{?}}$ 1,93.66 lakh was attributed to less expenditure on pay and allowances due to retirement of employees during the year and posts remaining vacant.

Final saving of $\stackrel{?}{\scriptstyle{\sim}} 5.05$ lakh was due to less expenditure on pay and allowances.

4. Saving mentioned in note (3) above was offset by excess expenditure which occurred mainly under the following heads:-

| | Head | | Total grant | Actual expenditure (<i>₹in lakh</i>) | Excess + Saving - |
|-------|------------------------------|---------|-------------|--|----------------------|
| 2403. | Animal Husbandry | | | | |
| 001. | Direction and Administration | | | | |
| (01) | Animal Husbandry | | | | |
| [11] | Assistance to Animal Husban | dry | | | |
| | University | | | | |
| | 0 | 1,00.00 | | | |
| | S | 4,10.85 | 9,87.90 | 9,87.90 | |
| | R | 4,77.05 | | | |

Additional funds of ₹ 4,77.05 lakh were provided through re-appropriation on 31 March 2011 for release of more grants to Rajasthan Veterinary and Animal Science University, Bikaner.

GRANT No. 039 - (Concld.)

| | Head | | Total grant | Actual expenditure (<i>₹in lakh</i>) | Excess + Saving - | |
|-------|------------------------------|---------|-------------|--|----------------------|--|
| 2403. | Animal Husbandry | | | | | |
| 113. | Administrative Investigation | and | | | | |
| | Statistics | | | | | |
| (01) | (01) Census of Cattles | | | | | |
| [02] | Through the Revenue Board | | | | | |
| | 0 | 92.31 | 2,11.88 | 2,12.73 | + 0.85 | |
| | R | 1,19.57 | 2,11.00 | 2,12.73 | 1 0.05 | |

Provision of ₹ 92.31 lakh was estimated to conduct livestock census. Further, funds were increased by ₹ 1,19.57 lakh due to payment of honorarium for livestock census.

- 2404. Dairy Development
- 191. Assistance to Co-operatives and other Bodies
- (01) Grants-in-aid to Rajasthan State Co-operative Dairy Federation

Additional funds of ₹ 1,19.99 lakh were provided through re-appropriation on 31 March 2011 for release of grants to Rajasthan State Co-operative Dairy Federation as per funds received from the Government of India.

GRANT No. 040 - STATE ENTERPRISES

Major heads: Revenue - 2852. Industries

Capital - 4860. Capital Outlay on Consumer Industries and

6860. Loans for Consumer Industries

| | | Total grant or appropriation | Actual expenditure (₹in thousand) | Excess + Saving - |
|--|----------|------------------------------|---|-------------------|
| Revenue | | | | |
| Voted | | | | |
| Original | 1,21,66 | 1.21.66 | 4.42.20 | 0.25 |
| Supplementary | | 1,21,66 | 1,12,29 | - 9,37 |
| Amount surrendered during the year (31 March 2011) | | | | 9,10 |
| Charged | | | | |
| Original | 1 | 1 | | - 1 |
| Supplementary | | | | |
| Amount surrendered during the year (31 March 2011) | | | | 1 |
| Capital | | | | |
| Voted | | | | |
| Original | 2 | 45.00.04 | 4.5.00.00 | |
| Supplementary | 15,19,99 | 15,20,01 | 15,20,00 | - 1 |
| Amount surrendered during the year (31 March 2011) | | | | 1 |

GRANT No. 041 - COMMUNITY DEVELOPMENT

Major heads: Revenue - 2515. Other Rural Development Programmes

Capital - 4515. Capital Outlay on Other Rural Development Programmes

| | | Total grant or appropriation | Actual expenditure (₹in thousand) | Excess + Saving - |
|--|-------------|------------------------------|-----------------------------------|-------------------|
| Revenue | | | | |
| Voted | | | | |
| Original | 10,36,52,40 | 17 20 72 52 | 17 12 42 74 | 7 29 70 |
| Supplementary | 6,84,20,13 | 17,20,72,53 | 17,13,43,74 | - 7,28,79 |
| Amount surrendered during the year (31 March 2011) | | | | 5,90,17 |
| Charged | | | | |
| Original | 1 | 37,45 | 37,45 | |
| Supplementary | 37,44 | 37,43 | 37,43 | •• |
| Amount surrendered during the year | | | | |
| Capital | | | | |
| Voted | | | | |
| Original | 50,00 | 5 (5 00 | 5 (5 00 | |
| Supplementary | 5,15,00 | 5,65,00 | 5,65,00 | |
| Amount surrendered during | | | | |
| the year | | | | |

Notes and comments:

Revenue

Voted

- 1. In view of final saving of ₹ 7,28.79 lakh, supplementary grant of ₹ 6,84,20.13 lakh obtained in March 2011 was excessive.
- 2. Out of final saving of ₹ 7,28.79 lakh, a sum of ₹ 1,38.62 lakh remained unsurrendered.

GRANT No. 042 - INDUSTRIES

Major heads: Revenue - 2851. Village and Small Industries and

2852. Industries

Capital - 4851. Capital Outlay on Village and

Small Industries,

4885. Other Capital Outlay on Industries and

Minerals,

6860. Loans for Consumer Industries and 6885. Other Loans to Industries and Minerals

44,39

| | 6885. Other Loans to Industries and Minerals | | | |
|---|--|------------------------------|-----------------------------------|----------------------|
| | | Total grant or appropriation | Actual expenditure (₹in thousand) | Excess + Saving - |
| Revenue | | | | |
| Voted | | | | |
| Original | 64,93,60 | 00.04.62 | 76.06.55 | 2.00.07 |
| Supplementary | 15,91,02 | 80,84,62 | 76,86,55 | - 3,98,07 |
| Amount surrendered during the year (31 March 2011) | | | | 3,69,45 |
| Charged | | | | |
| Original | 1 | , | | , |
| Supplementary | | 1 | •• | - 1 |
| Amount surrendered during the year (31 March 2011) | | | | 1 |
| Capital | | | | |
| Voted | | | | |
| Original | 1,14,22 | 11,89,19 | 11 42 01 | 45.29 |
| Supplementary | 10,74,97 | 11,09,19 | 11,43,91 | - 45,28 |

Notes and comments:

Amount surrendered during the year (31 March 2011)

Revenue

Voted

- 1. In view of final saving of ₹ 3,98.07 lakh, supplementary grant of ₹ 15,91,02 lakh obtained in March 2011 was excessive.
- 2. Out of final saving of ₹ 3,98.07 lakh, a sum of ₹ 28.62 lakh remained unsurrendered.

3. Saving occurred mainly under the following heads:-

| | Head | | Total grant | Actual expenditure (₹in lakh) | Excess + Saving - |
|------|--|-----------------------------|-------------|-------------------------------------|----------------------|
| 102. | Village and Small Industries Small Scale Industries For Cluster Development D Study | | | | |
| | O S R | 64.01 2,56.03 - 76.73 | 2,43.31 | 2,29.31 | - 14.00 |

Provision of $\not\in$ 64.01 lakh was estimated for formation of consortium of artisans for organising training for their skill development, upgradation of technology, design development and marketing support. Further, supplementary grant of $\not\in$ 2,56.03 lakh obtained in March 2011 for soft intervention for clusters was excessive in view of the anticipated saving of $\not\in$ 76.73 lakh, reasons for which have not been intimated (August 2011).

Reasons for the final saving of ₹ 14.00 lakh have not been intimated (August 2011).

- 103. Handloom Industries
- (09) Integrated Handloom Development

Programme

O 1,41.21 S 51.52 80.94 80.94 ...

Provision of ₹ 1,41.21 lakh was estimated under Integrated Handloom Development Programme for providing technology upgradation in weaving, dying, designing and management training to weavers of Ajmer, Pali, Nagaur, Jaipur, Jalore and Sawaimadhopur.

Further, supplementary grant of $\mathbf{\xi}$ 51.52 lakh obtained in March 2011 in anticipation of funds received from the Government of India was unnecessary as there was an anticipated saving of $\mathbf{\xi}$ 1,11.79 lakh, which was due to late receipt of funds from the Government of India resulting in late release of sanction by the State Government.

- 2852. Industries
 - 80. General
- 001. Direction and Administration
- (04) District Industry Centre

An anticipated saving of ₹ 1,08.17 lakh was attributed mainly to posts remaining vacant.

Reasons for the final saving of ₹ 12.55 lakh have not been intimated (August 2011).

Capital

Voted

1. In view of final saving of ₹ 45.28 lakh, supplementary grant of ₹ 10,74.97 lakh obtained in March 2011 was excessive.

GRANT No. 042 - (Concld.)

2. Saving occurred mainly under the following head:-

| | Head | | Total grant | Actual expenditure (<i>₹in lakh</i>) | Excess + Saving - |
|-------|---------------------------------|---------|-------------|--|----------------------|
| 4885. | Other Capital Outlay on Indust | ries | | | |
| | and Minerals | | | | |
| 60. | Others | | | | |
| 800. | Other expenditure | | | | |
| (02) | Building construction for Distr | rict | | | |
| ` ' | Industry Centres | | | | |
| | 0 | 70.00 | 16.65 | 16.56 | - 0.09 |
| | R | - 53.35 | | | 2127 |

An anticipated saving of $\stackrel{?}{\stackrel{?}{$\sim}} 53.35$ lakh was attributed to stay order of court on construction of District Industry Centre, Ajmer.

GRANT No. 043 - MINERALS

Major heads: Revenue - 2802. Petroleum and

2853. Non-ferrous Mining and Metallurgical Industries

Capital - 4853. Capital Outlay on Non-ferrous Mining and

Metallurgical Industries

| | | 111111111111111111111111111111111111111 | | |
|---|----------|---|--|-------------------|
| | | Total grant or appropriation | Actual expenditure (<i>₹in thousand</i>) | Excess + Saving - |
| Revenue | | | | |
| Voted | | | | |
| Original | 64,33,25 | 60.05.16 | 65.00.15 | 2.07.00 |
| Supplementary | 4,91,91 | 69,25,16 | 65,29,17 | - 3,95,99 |
| Amount surrendered during the year (31 March 2011) | | | | 3,59,65 |
| Charged | | | | |
| Original | 1,00 | | | |
| Supplementary | 24 | 1,24 | 1,23 | - 1 |
| Amount surrendered during the year (31 March 2011) | | | | 1 |
| Capital | | | | |
| Voted | | | | |
| Original | 60,00 | 60.00 | 20.02 | 20.05 |
| Supplementary | | 60,00 | 30,93 | - 29,07 |
| Amount surrendered during the year (31 March 2011) | | | | 29,08 |

Notes and comments:

Revenue

Voted

- 1. In view of final saving of ₹ 3,95.99 lakh, supplementary grant of ₹ 4,91.91 lakh obtained in March 2011 mainly for deployment of border home guards to prevent the illegal mining was excessive.
- 2. Out of final saving of ₹ 3,95.99 lakh, a sum of ₹ 36.34 lakh remained unsurrendered.
- 3. Saving occurred mainly under the following heads :-

| | Head | | Total grant | Actual expenditure (<i>₹in lakh</i>) | Excess + Saving - |
|-------|----------------------------------|--------------|-------------|--|-------------------|
| 2853. | Non-ferrous Mining and Me | etallurgical | | | |
| | Industries | | | | |
| 02. | Regulation and Developmen | t of Mines | | | |
| 001. | O1. Direction and Administration | | | | |
| (01) | Operation and Superintende | nce | | | |
| | 0 | 41,96.24 | | | |
| | S | 4,91.91 | 44,33.33 | 44,08.03 | - 25.30 |
| | R | - 2,54.82 | | | |

GRANT No. 043 - (Concld.)

Supplementary grant of ₹ 4,91.91 lakh obtained in March 2011 mainly for deployment of border home guards to prevent the illegal mining was excessive in view of anticipated saving under the head.

An anticipated saving of $\ge 2,54.82$ lakh was attributed mainly to (i) posts remaining vacant and (ii) as per the recommendations of Sixth Pay Commission the benefit of ACP was to be given to officers in 2010-11 but due to non release of sanction by the State Government, the arrear could not be released for which provision was estimated initially.

Reasons for the final saving of ₹ 25.30 lakh have not been intimated (August 2011).

| | Head | | Total grant | Actual expenditure (<i>₹in lakh</i>) | Excess + Saving - |
|-------|------------------------------|-------------|-------------|--|----------------------|
| 2853. | Non-ferrous Mining and Mer | tallurgical | | | |
| | Industries | | | | |
| 02. | Regulation and Development | of | | | |
| | Mines | | | | |
| 001. | Direction and Administration | 1 | | | |
| (02) | Expenditure on Collection of | fees by | | | |
| the | | | | | |
| | Department | | | | |
| | 0 | 13,19.30 | 12,74.55 | 12,67.76 | - 6.79 |
| | R | - 44.75 | 12,71.55 | 12,07.70 | 0.79 |

An anticipated saving of ₹ 44.75 lakh was attributed mainly to posts remaining vacant and non payment of arrears of selection grade pay to employees during the year even after the judgement of court.

Reasons for the final saving of ₹ 6.79 lakh have not been intimated (August 2011).

GRANT No. 044 - STATIONERY AND PRINTING

Major heads: Revenue - 2058. Stationery and Printing

Capital - 4058. Capital Outlay on Stationery and Printing

| | | Total grant or appropriation | Actual expenditure (<i>₹in thousand</i>) | Excess + Saving - |
|--|----------|------------------------------|--|----------------------|
| Revenue | | | | |
| Voted | | | | |
| Original | 25,06,31 | 25 25 00 | 22.09.24 | 1 26 74 |
| Supplementary | 28,77 | 25,35,08 | 23,98,34 | - 1,36,74 |
| Amount surrendered during the year (31 March 2011) | | | | 1,36,82 |
| Charged | | | | |
| Original | 1 | 7 | | 1 |
| Supplementary | | 1 | | - 1 |
| Amount surrendered during the year(31 March 2011) | | | | 1 |
| Capital | | | | |
| Voted | | | | |
| Original | 1 | 1 | | 1 |
| Supplementary | | 1 | •• | - 1 |
| Amount surrendered during the year (31 March 2011) | | | | 1 |

Notes and commensts:

Revenue

Voted

- 1. Supplementary grant of ₹ 28.77 lakh obtained in March 2011 was unnecessary as the actual expenditure was even less than the original budget estimates.
- 2. Saving occurred mainly under the following head:-

| Head | | Total grant | Actual expenditure (<i>₹in lakh</i>) | Excess + Saving - |
|---|--------------------------------|-------------|--|-------------------|
| Stationery and Printing Government Presses | | | | |
| O S R | 23,76.14 13.92 - 1,15.38 | 22,74.68 | 22,74.77 | + 0.09 |

An anticipated saving of ₹ 1,15.38 lakh was attributed mainly to (i) posts remaining vacant under various cadres, (ii) non payment of overtime amount during the year, (iii) non payment of 10 *percent* dues of firms as the laboratory test report of paper was not received, (iv) less printing job was received from Government Departments and (v) less execution of other printing jobs in the Government Presses because of printing work of electoral rolls of Municipality/ Panchayat elections 2010.

GRANT No. 045 - LOANS TO GOVERNMENT SERVANTS (ALL VOTED)

Major head: Capital - 7610. Loans to Government Servants etc.

| Major | Major head. Capital - 7010. Loans to dovernment servants etc. | | | | |
|--|---|---|-------------|--|----------------------|
| | | | Total grant | Actual expenditure (<i>₹in thousand</i>) | Excess + Saving - |
| Capital | | | | | |
| Original | | 9 | 9 | - 6 | - 15 |
| Supplementary | | | 9 | - 0 | - 13 |
| Amount surrendered during the year (31 March 2011) | | | | | 9 |

Note and comment:

Capital

1. *Minus* expenditure of ₹ 0.06 lakh was due to clearance of misclassification made by the State Government during 2010-11.

1,77

GRANT No. 046 - IRRIGATION

Major heads: Revenue - 2700. Major Irrigation, 2701. Medium Irrigation and

2702. Minor Irrigation

Capital - 4700. Capital Outlay on Major Irrigation,

4701. Capital Outlay on Medium Irrigation,4702. Capital Outlay on Minor Irrigation and4711. Capital Outlay on Flood Control Projects

| | | 1711. Cupital Gatlay on Flood Control Flogects | | | |
|--|-------------------------|--|--|----------------------|--|
| | | Total grant or appropriation | Actual expenditure (<i>₹in thousand</i>) | Excess + Saving - | |
| Revenue | | | | | |
| Voted | | | | | |
| Original | 12,77,54,26 | 12.26.60.00 | 12.00.77.76 | 46 02 12 | |
| Supplementary | 12,77,54,26 59,06,62 | 13,36,60,88 | 12,89,77,76 | - 46,83,12 | |
| Amount surrendered during the year (31 March 2011) | | | | 27,41,77 | |
| Charged | | | | | |
| Original | 30 | 14,77 | 11,91 | - 2,86 | |
| Supplementary | 14,47 | 17,// | 11,71 | - 2,00 | |
| Amount surrendered during the year (31 March 2011) | | | | 2,85 | |
| Capital | | | | | |
| Voted | | | | | |
| Original | 8,83,44,57 | 8,83,44,68 | 7 01 77 99 | - 1,81,66,80 | |
| Supplementary | 11 | 8,83,44,08 | 7,01,77,88 | - 1,81,00,80 | |
| Amount surrendered during the year (31 March 2011) | | | | 1,42,76,06 | |
| Charged | | | | | |
| Original | 51 | 13,51 | 11,73 | - 1,78 | |
| Supplementary | 13,00 | 10,01 | 11,75 | 1,70 | |
| Amount surrendered during | | | | | |

Notes and comments:

the year (31 March 2011)

Revenue

Voted

- 1. In view of final saving of ₹ 46,83.12 lakh, supplementary grant of ₹ 59,06.62 lakh obtained in March 2011 was excessive.
- 2. Out of final saving of ₹ 46,83.12 lakh, a sum of ₹ 19,41.35 lakh remained unsurrendered.

3. Saving occurred mainly under the following heads :-

| | Head | | Total grant | Actual expenditure (<i>₹in lakh</i>) | Excess + Saving - |
|-------------|---|---------|-------------|--|-------------------|
| 01. 001. | 2700. Major Irrigation 01. Bhakra Nangal Project (Commercial) 001. Direction and Administration (02) Revenue Staff | | | | |
| | O R | 4,21.61 | 2,97.30 | 2,98.01 | + 0.71 |

An anticipated saving of ₹ 1,24.31 lakh was attributed mainly to posts remaining vacant.

- 03. Beas Project (Commercial)
- 001. Direction and Administration
- (01) Irrigation Schemes (Expenditure by Bhakra Beas Management Board)
- [01] Irrigation general construction works

- 03. Beas Project (Commercial)
- 101. Maintenance and Repairs
- (01) Advance to Bhakra Beas Management Board
- [01] Other maintenance expenditure

| O | 24,50.00 | | | |
|---|----------|----------|----------|--|
| S | 20,93.64 | 44,44.66 | 44,44.66 | |
| R | - 98.98 | | | |

Reasons for the anticipated saving of $\stackrel{?}{\stackrel{?}{?}}$ 1,97.96 lakh under the above two heads and final saving of $\stackrel{?}{\stackrel{?}{?}}$ 3,04.59 lakh under head "03-001(01)[01]" have not been intimated (August 2011).

04. Indira Gandhi Nahar Project

(Commercial)

- 001. Direction and Administration
- (01) Indira Gandhi Nahar from 0 K.M. to 74 K.M.(through Chief Engineer, Irrigation (North) Department)
- [01] Revenue Staff

An anticipated saving of ₹ 97.35 lakh was attributed mainly to posts remaining vacant.

Reasons for the final excess of ₹ 9.49 lakh have not been intimated (August 2011).

| | Head | | Total grant | Actual expenditure (<i>₹in lakh</i>) | Excess + Saving - |
|-------|------------------------------|-----------------|-------------------------|--|----------------------|
| 2700. | Major Irrigation | | | | |
| | Indira Gandhi Nahar Project | | | | |
| | (Commercial) | | | | |
| 001. | Direction and Administration | l | | | |
| (02) | Expenditure on enforcement | and | | | |
| | maintenance of Loonkaransar | Lift | | | |
| | Scheme (Kanwarsen Lift) | | | | |
| | (through Chief Engineer, I.G | .N.P., | | | |
| | Bikaner) | | | | |
| [02] | Enforcement and maintenanc | e | | | |
| | expenditure | | | | |
| | 0 | 20,96.96 | | | |
| | - | 20,70.70 | 18,99.22 | 18,99.14 | - 0.08 |
| | R | - 1,97.74 | , | , | |
| | An anticipated saving of ₹ | 1 97 74 lakh wa | as attributed mainly to | o less operation of | numns in th |

An anticipated saving of \ge 1,97.74 lakh was attributed mainly to less operation of pumps in the Kanwarsen Lift due to less availability of water.

- 04. Indira Gandhi Nahar Project (Commercial)
- 101. Maintenance and Repairs
- (01) Indira Gandhi Nahar from 0 K.M. to 74 K.M.(through Chief Engineer, Irrigation (North) Department)
- [02] Work Charged establishment

- 04. Indira Gandhi Nahar Project (Commercial)
- 101. Maintenance and Repairs
- (03) Indira Gandhi Nahar from 74 K.M. to 189 K.M.(through Chief Engineer, Irrigation (North) Department)
- [02] Work Charged establishment

Provision of ₹ 1,61.67 lakh under the above two heads was re-appropriated to other heads on 31 March 2011 due to less expenditure on maintenance and repairs. However, detailed reasons for the same have not been intimated (August 2011).

Reasons for the final excess of \ge 31.01 lakh under the above two heads have not been intimated (August 2011).

- 04. Indira Gandhi Nahar Project (Commercial)
- 800. Other expenditure
- (01) Other expenditure

| O | 3,72,84.83 | | | |
|---|------------|------------|------------|-----------|
| | | 3,72,64.49 | 3,71,27.08 | - 1,37.41 |
| R | - 20.34 | | | |

An anticipated saving of ₹ 20.34 lakh was attributed to the adjustment of interest on capital as per works outlay.

Reasons for the final saving of ₹ 1,37.41 lakh have not been intimated (August 2011).

| | Head | | Total grant | Actual expenditure (<i>₹in lakh</i>) | Excess + Saving - |
|-------------|---|-----------------------|-------------|--|-------------------|
| 24. 800. | Major Irrigation Narbada Project (Comm Other expenditure Other expenditure | nercial) | | | |
| | O S | 1,58,17.87 3,42.74 | 1,61,60.61 | 1,53,55.78 | - 8,04.83 |
| | | | | | |

Reasons for the final saving of ₹ 8,04.83 lakh have not been intimated (August 2011).

31. Gang Canal (Commercial)

through the Irrigation (North)

Department

- 800. Other expenditure
- (01) Other expenditure

An anticipated saving of $\stackrel{?}{_{\sim}}$ 48.61 lakh was attributed to the adjustment of interest on capital as per works outlay.

Reasons for the final saving of ₹ 43.65 lakh have not been intimated (August 2011).

- 2701. Medium Irrigation
 - 63. Gardadha Project (Commercial)
- 800. Other expenditure
- (01) Other expenditure

An anticipated saving of ₹ 65.09 lakh was attributed to the adjustment of interest on capital as per works outlay.

Reasons for the final saving of ₹ 12.43 lakh have not been intimated (August 2011).

- 66. Takali Project (Commercial)
- 800. Other expenditure
- (01) Other expenditure

| 0 | 1,44.98 | | | |
|---|---------|---------|---------|-----------|
| | | 4,79.35 | 3,33.10 | - 1,46.25 |
| S | 3,34.37 | | | |

| | TT 1 | GIUITT | , | A | . |
|--------------|---|--------------|------------------------|--|----------------------|
| | Head | | Total grant | Actual expenditure (<i>₹in lakh</i>) | Excess + Saving - |
| 72. 800. | Medium Irrigation Gagrin Project (Commercial) Other expenditure Other expenditure | | | | |
| | O | 3,94.48 | 7,20.57 | 5,06.51 | - 2,14.06 |
| | S | 3,26.09 | , | , | , |
| (Augus | Reasons for the final saving t 2011). | of ₹ 3,60.31 | lakh under the above t | wo heads have no | ot been intimated |
| 001. (01) | General Direction and Administration Through the Chief Engineer, Water Resources Department, Rajasthan, Jaipur Superintendence | | | | |
| | 0 | 9,21.46 | 8,11.27 | 8,13.93 | + 2.66 |
| 00 | | - 1,10.19 | | | |
| 001. (01) | General Direction and Administration Through the Chief Engineer, Water Resources Department, Rajasthan, Jaipur Execution | | | | |
| | O | 65,74.27 | 57,10.80 | 57,16.77 | + 5.97 |
| | R | - 8,63.47 | 37,10.80 | 37,10.77 | + 3.97 |
| 001. (02) | General Direction and Administration Through the Chief Engineer, I (North) Department Execution | rrigation | | | |
| | 0 | 2,66.93 | 2,02.92 | 2,02.95 | + 0.03 |
| | R | - 64.01 | _, = | _,=_;= | . 0.02 |
| 005. (01) | General Survey Through the Chief Engineer, Water Resources Department, Rajasthan, Jaipur Execution | | | | |
| | 0 | 8,90.50 | 7.06.57 | 7.06.61 | . 0.04 |
| | R | - 93.93 | 7,96.57 | 7,96.61 | + 0.04 |

An anticipated saving of $\ref{11,31.60}$ lakh under the above four heads was attributed mainly to posts remaining vacant.

GRANT No. 046 - (Contd.)

| | Head | Total grant | Actual expenditure (₹in lakh) | Excess + Saving - |
|-------|---------------------------------|-------------|-------------------------------|----------------------|
| 2701. | Medium Irrigation | | | |
| 80. | General | | | |
| 197. | Assistance to Block Panchayats/ | | | |
| | Intermediate Level Panchayats | | | |
| (01) | Grants to Panchayat Samitis | | | |
| [01] | Establishment expenditure | | | |
| | | | | |

0 2,60.00 50.00 37.70 -12.30R - 2,10.00

Provision of ₹ 2,10.00 lakh was re-appropriated to other heads on 31 March 2011 due to less release of grants-in-aid to Panchayat Samitis.

Reasons for the final saving of ₹ 12.30 lakh have not been intimated (August 2011).

- 80. General
- 799. Suspense
- (01) Through the Chief Engineer, Water Resources Department, Rajasthan, Jaipur

An anticipated saving of ₹ 2,35.71 lakh was attributed to less adjustment of suspense account.

Reasons for the final excess of ₹ 14.79 lakh have not been intimated (August 2011).

- 80. General
- 800. Other expenditure
- (01) Colonisation Schemes

An anticipated saving of ₹ 3,77.03 lakh was attributed to 169 posts, out of 560 posts, remaining vacant.

Reasons for the final saving of ₹ 34.84 lakh have not been intimated (August 2011).

- 2702. Minor Irrigation
 - 01. Surface Water
- 800. Other expenditure
- (01) Other Irrigation Construction Work
- [02] Proportionate expenditure transferred from sub head "2701-80-General"

An anticipated saving of ₹ 1,73.38 lakh was attributed to less adjustment of proportionate expenditure than originally estimated.

Reasons for the final saving of ₹ 2,72.69 lakh have not been intimated (August 2011).

| | Head | | Total grant | Actual expenditure (<i>₹in lakh</i>) | Excess + Saving - |
|-------------|--|---------------------|-----------------------|--|----------------------|
| 01. 800. | Minor Irrigation Surface Water Other expenditure Lift Irrigation Scheme | | | | |
| | O R | 2,90.33 | 2,04.25 | 2,04.19 | - 0.06 |
| | An anticipated saving of ₹ 8 | 6.08 lakh was attri | ibuted to less expend | iture on power and wa | ter charges. |
| 01. | Surface Water | | | | |

- 800. Other expenditure
- (05) State Partnership Irrigation Programme
- [01] Through the Additional Chief Engineer, S.W.R.P.D.

Reasons for the anticipated saving of ₹ 4,17.12 lakh have not been intimated (August 2011).

4. Saving mentioned in note (3) above was offset by excess expenditure which occurred mainly under the following heads:-

| | Head | | Total grant | Actual expenditure (<i>₹in lakh</i>) | Excess + Saving - |
|-------------|--|------------------|-------------|--|----------------------|
| 01. 001. | Major Irrigation Bhakra Nangal Project (Con Direction and Administration Engineer and related staff | • | | | |
| | O R | 3,72.71 21.92 | 3,94.63 | 6,25.36 | + 2,30.73 |
| 001. | Bhakra Nangal Project (Cor Direction and Administration Expenditure through Bhakra Management Board | on | | | |
| | 0 | 8,18.86 | 8,18.86 | 11,26.05 | + 3,07.19 |

Reasons for the final excess of \ge 5,37.92 lakh under the above two heads have not been intimated (August 2011).

- 01. Bhakra Nangal Project (Commercial)
- 101. Maintenance and Repairs
- (06) Advance to Bhakra Beas Management Board
- [01] Other Maintenance expenditure

Additional funds of ₹ 78.09 lakh were provided through re-appropriation on 31 March 2011 due to increase in expenditure on maintenance.

| | Head | | Total grant | Actual expenditure (<i>₹in lakh</i>) | Excess + Saving - |
|-------|---------------------------------------|--------|-------------|--|----------------------|
| 2700. | Major Irrigation | | | | |
| 01. | 1. Bhakra Nangal Project (Commercial) | | | | |
| 799. | Suspense | | | | |
| (02) | Bhakra Beas Management Board | [| | | |
| | 0 | 0.02 | | 1,62.58 | + 1,62.58 |
| | R | - 0.02 | | , | , = = 0 |

Reasons for the expenditure of $\stackrel{?}{\stackrel{?}{\sim}} 1,62.58$ lakh incurred without provision have not been intimated (August 2011).

05. Indira Gandhi Nahar Feeder (Punjab portion) (through the Chief Engineer, Irrigation Department (Canals) Punjab/ Chief Engineer, Irrigation (North) Department)

- 001. Direction and Administration
- (01) Maintenance expenditure
- [01] Indira Gandhi Nahar Feeder

Additional funds of ₹ 1,22.11 lakh were provided through re-appropriation on 31 March 2011 to meet increased expenditure on pay and allowances.

Reasons for the final excess of ₹ 48.85 lakh have not been intimated (August 2011).

- 2701. Minor Irrigation
 - 67. Lahasi Project (Commercial)
- 800. Other expenditure
- (01) Other expenditure

Additional funds of ₹ 77.17 lakh were provided through re-appropriation on 31 March 2011 for adjustment of interest on capital as per works outlay.

- 80. General
- 003. Training
- (01) Irrigation Management and Training

Centres

Additional funds of \ge 1,05.00 lakh were provided through re-appropriation on 31 March 2011 due to release of more grants.

5. In view of the final saving under the following heads, an augmentation of provision through re-appropriation was excessive/ unnecessary:-

| | Head | | Total grant | Actual expenditure (<i>₹in lakh</i>) | Excess + Saving - |
|-------------|--|------------------|-------------|--|-------------------|
| 02. 800. | Major Irrigation Chambal Project (Comme Other expenditure Other expenditure | ercial) | | | |
| | O R | 23,00.81 2,26.01 | 25,26.82 | 23,01.51 | - 2,25.31 |

Additional funds of \gtrless 2,26.01 lakh were provided through re-appropriation on 31 March 2011 in anticipation of adjustment of interest on capital account. However, due to adjustment of interest on capital account as per works outlay resulted in there was final saving of \gtrless 2,25.31 lakh remained under the head.

- 2701. Minor Irrigation
 - 62. Regeneration/Upgradation/

Modernisation/Renewal of Projects

(Commercial)

- 800. Other expenditure
- (01) Other expenditure

| 0 | 5,18.70 | | | |
|---|---------|---------|---------|-----------|
| | | 6,01.56 | 4,98.06 | - 1,03.50 |
| R | 82.86 | | | |

- 71. Peeplad Project (Commercial)
- 800. Other expenditure
- (01) Other expenditure

| 0 | 3,43.85 | | | |
|---|---------|---------|---------|-----------|
| | | 5,80.73 | 3,83.68 | - 1,97.05 |
| R | 2,36.88 | | | |

Additional funds of \gtrless 3,19.74 lakh under the above two heads were provided through re-appropriation on 31 March 2011 in anticipation of adjustment of interest on capital account. However, due to adjustment of interest on capital account as per works outlay resulted in there was final saving of \gtrless 3,00.55 lakh remained under the above two heads.

6. *Suspense Transactions*-The nature of "Suspense" transaction has been explained in note (5) of Revenue Section below "Grant No. 19-Public Works" of the Appropriation Accounts.

The break up of "Suspense" transactions in the Revenue Section of the grant in 2010-11 is given below together with the opening and closing balance under the different sub-heads of "Suspense":-

| Sub heads of "Suspense" under | Opening balance Debit (+) Credit (-) | Debits during the year | Credits during the year | Closing balance Debit (+) Credit (-) |
|-------------------------------|---|------------------------------|-------------------------------|---|
| | | (₹in la | kh) | |
| Revenue* | | | | |
| Stock | (+) 5,08.78 | 89.72 | 1,17.31 | (+) 4,81.19 |
| Miscellaneous Public | | | | |
| Works Advances | (+) 3,24.45 | 1,14.62 | 1,01.25 | (+) 3,37.82 |
| Total | (+) 8,33.23 | 2,04.34 | 2,18.56 | (+) 8,19.01 |

^{*} It includes suspense transactions of Major heads 2700 and 2701.

Capital

Voted

- 1. Out of final saving of ₹ 1,81,66.80 lakh, a sum of ₹ 38,90.74 lakh remained unsurrendered.
- 2. Persistent savings were noticed during the years 2006-07, 2007-08, 2008-09, 2009-10 and 2010-11 to the extent of ₹ 2,49,23.86 lakh, ₹ 1,72,54.03 lakh, ₹ 2,30,18.42 lakh, ₹ 1,85,79.37 lakh and ₹ 1,81,66.80 lakh respectively ranging from 17.47 *percent* to 26.11 *percent* of the total budget under the Grant. The saving was stated to be mainly due to less execution of works.
- 3. Saving occurred mainly under the following heads:-

| | Head | | Total grant | Actual expenditure (<i>₹in lakh</i>) | Excess + Saving - |
|-------|---------------------------------|------------|-------------|--|----------------------|
| 4700. | Capital Outlay on Major Irri | gation | | | |
| 02. | 2. Chambal Project (Commercial) | | | | |
| 001. | Direction and Administration | 1 | | | |
| (04) | Through the Area Developm | ent | | | |
| | Commissioner, Chambal (Ri | ght Canal) | | | |
| [01] | Main Canal | | | | |
| | 0 | 12,00.01 | 4,00.04 | 4,00.04 | |
| | R | - 7,99.97 | 7,00.07 | 7,00.07 | •• |

Provision of ₹ 7,99.97 lakh was surrendered on 31 March 2011 due to less receipt of share from the Madhya Pradesh Government subsequently less release of state share by the State Government.

- 02. Chambal Project (Commercial)
- 001. Direction and Administration
- (04) Through the Area Development Commissioner, Chambal (Right Canal)
- [03] Proportionate expenditure transferred from Major head 2700- Right Main Canal (through the Area Development Commissioner, Chambal)

Provision of ₹ 89.89 lakh was surrendered on 31 March 2011 due to less execution of major works.

- 04. Indira Gandhi Nahar Project (Commercial)
- 001. Direction and Administration
- (01) Direction and Administration
- [02] Chief Accounts Officer Organisation

An anticipated saving of ₹ 64.07 lakh was attributed mainly to posts remaining vacant.

| | Head | | Total grant | Actual expenditure (₹in lakh) | Excess + Saving - |
|-------|------------------------------|------------|-------------|-------------------------------------|----------------------|
| 4700. | Capital Outlay on Major Iri | rigation | | | |
| 04. | Indira Gandhi Nahar Projec | et | | | |
| | (Commercial) | | | | |
| 001. | Direction and Administration | on | | | |
| (02) | Second Stage | | | | |
| [01] | Through the Chief Enginee | r, Indira | | | |
| | Gandhi Nahar Project, Bika | aner | | | |
| | 0 | 86,62.82 | | | |
| | S | 0.01 | 65,26.67 | 65,15.21 | - 11.46 |
| | R | - 21,36.16 | | | |

An anticipated saving of ₹ 21,36.16 lakh was attributed mainly to pay and allowances of work charged employees transferred to concerned work heads.

Reasons for the final saving of ₹ 11.46 lakh have not been intimated (August 2011).

- 04. Indira Gandhi Nahar Project (Commercial)
- 001. Direction and Administration
- (02) Second Stage
- [02] Proportionate expenditure- Sub head

Direction and Administration

Provision of ₹ 66.24 lakh was surrendered on 31 March 2011 due to adjustment of proportionate expenditure as per the expenditure occurred on pay and allowances by the Indira Gandhi Nahar Board.

- 04. Indira Gandhi Nahar Project (Commercial)
- 001. Direction and Administration
- (02) Second Stage
- [03] Proportionate expenditure-Chief

Accounts Officer Organisation

Provision of ₹ 86.76 lakh was surrendered on 31 March 2011 due to adjustment of proportionate expenditure as per the expenditure occurred on pay and allowances by the Financial Advisor (Pre-Check Post) Indira Gandhi Nahar Project, Bikaner.

- 04. Indira Gandhi Nahar Project (Commercial)
- 799. Suspense
- (02) Stage Second
- [05] Through the Chief Engineer, Indira Gandhi Nahar Project, Jaisalmer



Provision of $\stackrel{?}{_{\sim}} 2,73.07$ lakh was surrendered on 31 March 2011 due to less adjustment of suspense account.

| | Head | | Total grant | Actual expenditure (<i>₹in lakh</i>) | Excess + Saving - |
|--------------|---|--------------------------|-------------|--|-------------------|
| 24. | Capital Outlay on Major Irr Narbada Project (Commerc | ial) | | | |
| (02) | | | | | |
| [01] | Construction Works in Raja O | 11,42.19 | 5,08.45 | 5,08.61 | + 0.16 |
| 001. (03) | Accelerated Irrigation Bene Programme | n fit | | | |
| נטון | Construction Works in Raja O R | 1,78,35.01 - 82,65.46 | 95,69.55 | 94,31.98 | - 1,37.57 |

An anticipated saving of ₹ 88,99.20 lakh under the above two heads was attributed to less execution of works.

Reasons for the final saving of \ge 1,37.57 lakh under the head "24-001(03)[01]" have not been intimated (August 2011).

31. Gang Nahar (Commercial)

(through the Chief Engineer, Irrigation

(North) Department)

- 001. Direction and Administration
- (01) Construction Works in Rajasthan
- [02] Proportionate expenditure transferred from Major head 2701 (Establishment)

An anticipated saving of \ge 1,99.96 lakh was attributed to adjustment of proportionate expenditure as per the expenditure on works.

- 80. General
- 800. Other expenditure
- (02) Rajasthan Water Sector Restructuring Project (RWSRP)
- [02] Execution (through the Chief Engineer, Water Resources Department)

An anticipated saving of ₹ 45,14.75 lakh was attributed to less execution of works.

Reasons for the final saving of ₹ 85.63 lakh have not been intimated (August 2011).

| Head | | Total grant | Actual expenditure (₹in lakh) | Excess + Saving - |
|-----------------------------|---|--|--|--|
| Capital Outlay on Major Irr | rigation | | | |
| General | | | | |
| Other expenditure | | | | |
| Rajasthan Water Sector Res | | | | |
| Project (RWSRP) | | | | |
| Proportionate expenditure t | ransferred | | | |
| from Major head 2701 | | | | |
| O | 4,64.49 | 3,27.81 | 2,48.74 | - 79.07 |
| R | - 1,36.68 | , | , | |
| | General Other expenditure Rajasthan Water Sector Res Project (RWSRP) Proportionate expenditure t from Major head 2701 O | Capital Outlay on Major Irrigation General Other expenditure Rajasthan Water Sector Restructuring Project (RWSRP) Proportionate expenditure transferred from Major head 2701 O 4,64.49 | Capital Outlay on Major Irrigation General Other expenditure Rajasthan Water Sector Restructuring Project (RWSRP) Proportionate expenditure transferred from Major head 2701 O 4,64.49 3,27.81 | expenditure (₹in lakh) Capital Outlay on Major Irrigation General Other expenditure Rajasthan Water Sector Restructuring Project (RWSRP) Proportionate expenditure transferred from Major head 2701 O 4,64.49 3,27.81 2,48.74 |

An anticipated saving of \ge 1,36.68 lakh was attributed to adjustment of proportionate expenditure as per the expenditure on works.

Reasons for the final saving of ₹ 79.07 lakh have not been intimated (August 2011).

- 80. General
- 800. Other expenditure
- (02) Rajasthan Water Sector Restructuring Project (RWSRP)
- [04] Through the Chief Engineer, Ground Water Department

An anticipated saving of \ge 3,21.16 lakh was attributed mainly to (i) non-purchase of computers, (ii) non-purchase of GIS Maps and satellite data in digital form in the absence of technical advisor and (iii) non-construction of office building of GWMA and GPLC in three project areas.

- 4701. Capital Outlay on Medium Irrigation
 - 62. Regeneration/Modernisation/Renewal/ Upgradation of Projects (Commercial)
- 001. Direction and Administration
- (02) Proportionate expenditure transferred from Major head 2701- Establishment

An anticipated saving of ₹ 29.24 lakh was attributed to adjustment of proportionate expenditure as per the expenditure on works.

Reasons for the final saving of ₹ 2,09.89 lakh have not been intimated (August 2011).

- 63. Gardada Project (Commercial)
- 001. Direction and Administration
- (01) Construction Works
- [01] Construction Works (pay and allowances of work charged employees)

An anticipated saving of ₹ 13,89.23 lakh was attributed to less execution of works.

| | Head | | Total grant | Actual expenditure (<i>₹in lakh</i>) | Excess + Saving - |
|--------------|--|-----------------------|-------------------------|--|----------------------|
| 63. 001. | Capital Outlay on Medium In Gardada Project (Commercia Direction and Administration Proportionate expenditure tra from Major head 2701- Esta | al) n ansferred | | | |
| | 0 | 1,22.24 - 1,05.20 | 17.04 | 3.20 | - 13.84 |
| | R | | | | |
| the exp | An anticipated saving of \mathbb{Z} 1 enditure on works. | ,05.20 lakh was attr | ibuted to adjustment of | of proportionate expen | diture as per |
| | Reasons for the final saving | of ₹ 13.84 lakh have | not been intimated (A | August 2011). | |
| 101. (02) | Capital Outlay on Minor Irri Surface Water Minor Irrigation Constructio Construction Work | _ | | | |
| | O | 32,03.01 | 29,65.43 | 29,57.31 | - 8.12 |
| | R | - 2,37.58 | _,,,,,,,,, | , , | |
| (03) | Surface Water Re-generation/ Up-gradation Modernisation Construction work | / | | | |
| | 0 | 7,72.58 | 1,98.22 | 1,98.13 | - 0.09 |
| | R | - 5,74.36 | 1,5 0.22 | 1,50.10 | 0.02 |
| (04) | Surface Water Construction work under Ac Irrigation Benefit Programm (In Desert State) Construction work | | | | |
| | O | 12,57.03 | 2,29.54 | 2,29.46 | - 0.08 |
| | R | - 10,27.49 | ,= | , | |

An anticipated saving of \ge 18,39.43 lakh under the above three heads was attributed to less execution of works.

Reasons for the final saving of $\stackrel{?}{\overline{}}$ 8.12 lakh under head "101(02)[02]" have not been intimated (August 2011).

- 101. Surface Water
- (02) Minor Irrigation Construction Work
- [04] Proportionate expenditure transferred from Major head 2701- Establishment

| O | 15,13.99 | | | |
|---|-----------|----------|---------|-----------|
| | | 11,82.56 | 6,01.74 | - 5,80.82 |
| R | - 3,31.43 | | | |

| | Head | | Total grant | Actual expenditure (<i>₹in lakh</i>) | Excess + Saving - |
|--------------|--|------------------------|-------------|--|----------------------|
| 101. (03) | Capital Outlay on Minor Irr Surface Water Re-generation/ Up-gradation Modernisation Proportionate expenditure to from Major head 2701 | 1/ | | | |
| | O R | 3,27.42 - 1,75.95 | 1,51.47 | 40.32 | - 1,11.15 |
| (04) | | ecelerated ne | | | |
| | O | 8,92.97 | 2,52.45 | 46.69 | - 2,05.76 |
| | R | - 6,40.52 | , | | , |
| (06) | Other expenditure Restoration of Minor Irrigat Schemes (JICA) Proportionate expenditure to from Major head 2701 | | | | |
| | 0 | 25,46.31 - 13,24.01 | 12,22.30 | 1,25.88 | - 10,96.42 |
| | R | - 13,24.01 | 12,22.00 | 1,20.00 | 10,50.12 |

An anticipated saving of ₹ 24,71.91 lakh under the above four heads was attributed to adjustment of proportionate expenditure as per the expenditure on works.

Reasons for the final saving of \ge 19,94.15 lakh under the above four heads have not been intimated (August 2011).

- 800. Other expenditure
- (06) Restoration of Minor Irrigation Schemes (JICA)
- [04] Execution

An anticipated saving of ₹ 60,43.31 lakh was attributed to less execution of works.

Reasons for the final excess of ₹ 1,01.91 lakh have not been intimated (August 2011).

- 800. Other expenditure
- (09) State Partnership Irrigation Programme (European Commission) (through the Additional Chief Engineer, S.W.R.P.D.)
- [01] Construction Works

An anticipated saving of ₹ 8,90.06 lakh was attributed to less execution of works.

Reasons for the final saving of ₹ 19.69 lakh have not been intimated (August 2011).

4. Saving mentioned in note (3) above was offset by excess expenditure which occurred mainly under the following heads: -

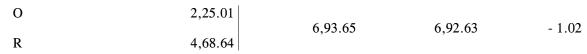
| | Head | | Total grant | Actual expenditure (₹in lakh) | Excess + Saving - |
|------------------------------|--|--------------------|-------------|-------------------------------|-------------------|
| 4700. 02. 001. (04) | Capital Outlay on Major Irrig Chambal Project (Commercia Direction and Administration Through the Area Developme Commissioner, Chambal (Right Main Canal) Distributaries | 1) | | | |
| | O R | 4,50.00 2,92.33 | 7,42.33 | 7,42.33 | |
| 02. 001. (05) [09] | Chambal Project (Commercia Direction and Administration Through the Area Commissio Chambal (Left Main Canal) Sub-Distributaries | | | | |
| | O R Additional funds of ₹ 15.11.5 | 6,00.00 | 18,19.52 | 18,19.51 | - 0.01 |

Additional funds of ₹ 15,11.85 lakh under the above two heads were provided through re-appropriation on 31 March 2011 due to accelerated progress of works.

- 03. Beas Project (Commercial)
- 001. Direction and Administration
- (02) Beas Dam (expenditure through Beas Construction Board)
- [02] Through Chief Engineer, Water Resources Department

Reasons for the expenditure of $\ref{7}4.43$ lakh incurred without provision have not been intimated (August 2011).

- 04. Indira Gandhi Nahar Project (Commercial)
- 001. Direction and Administration
- (02) Second Stage
- [13] Choudhary Kumbharam Arya Water Lifting Scheme (Nohar Sawa Lift Scheme)



| | Head | | Total grant | Actual expenditure (₹in lakh) | Excess + Saving - |
|-----------------------------|---|--------------------|-------------|-------------------------------|-------------------|
| 04. 001. (02) | Capital Outlay on Major Irriga Indira Gandhi Nahar Project (Commercial) Direction and Administration Second Stage Panna Lal Baru Pal Water Lift Scheme (Gajner Lift Scheme) | | | | |
| | O R | 5,74.01 1,42.62 | 7,16.63 | 7,16.57 | - 0.06 |
| 04. 001. (02) [17] | Indira Gandhi Nahar Project (Commercial) Direction and Administration Second Stage Dr. Karani Singh Water Liftin (Kolayat Lift Scheme) | g Scheme | | | |
| | O R | 4,45.01 1,55.15 | 6,00.16 | 6,08.77 | + 8.61 |

Additional funds of $\stackrel{?}{}$ 7,66.41 lakh under the above three heads were provided through re-appropriation on 31 March 2011 due to accelerated progress of works.

Reasons for the final excess of \ge 8.61 lakh under head "04-001(02)[17]" have not been intimated (August 2011).

04. Indira Gandhi Nahar Project (Commercial)

799. Suspense

(02) Second Stage

[01] Through the Chief Engineer, Indira

Gandhi Nahar Project, Bikaner

Additional funds of ₹ 8,40.63 lakh were provided through re-appropriation on 31 March 2011 due to pay and allowances of work charged employees charged to concerned works.

04. Indira Gandhi Nahar Project (Commercial)

800. Other expenditure

(01) Main Canal (0 K.M. to 74 K.M.)

(through the Chief Engineer, Irrigation

(North) Department)

[01] Extension, Renewable and

Modernisation



Additional funds of $\stackrel{?}{\stackrel{?}{$\sim}}$ 88.66 lakh were provided through re-appropriation on 31 March 2011 due to accelerated progress of works.

| | Head | | Total grant | Actual expenditure (<i>₹in lakh</i>) | Excess + Saving - |
|---------------------|--|--------------------|------------------------|--|----------------------|
| 04. 800. (02) | Capital Outlay on Major Irriga Indira Gandhi Nahar Project (Commercial) Other expenditure Bikaner Loonkaransar Lift (Ka Sen Lift) Scheme(through the C Engineer, I.G.N.P.) Extension, Renewable | nwar | | | |
| | 0 | 1,09.09 4,53.39 | 5,62.48 | 5,62.47 | - 0.01 |
| | R | 4,53.39 | 3,02.40 | 3,02.47 | - 0.01 |
| 28. 001. (03) | Additional funds of ₹ 4,53.39 because of work charged employers. Bisalpur Project (Commercial) Direction and Administration Execution Unit (First) | | | riation on 31 March | 2011 due to pay |
| [01] | Oilit (Filst) | 1,85.01 | | | |
| | R | 71.55 | 2,56.56 | 2,56.47 | - 0.09 |
| increas | Additional funds of ₹ 71.55 laled expenditure on pay and allow | kh were provid | ed through re-appropri | ation on 31 March 20 | 011 due to meet |
| 001. | Bisalpur Project (Commercial) Direction and Administration Construction works | | | | |
| | 0 | 5,00.17 | C 10 17 | (17 42 | 0.74 |
| | R | 1,18.00 | 6,18.17 | 6,17.43 | - 0.74 |
| 001. (01) | Gang Nahar (Commercial) (through the Chief Engineer, In (North) Department) Direction and Administration Construction Work in Rajastha Modernisation | - | | | |
| | 0 | 5,13.77 | 5,80.41 | 5,80.17 | - 0.24 |
| | R | 66.64 | 3,00.41 | 3,00.17 | - 0.24 |
| 001. (01) | Parvan Project (Commercial) Direction and Administration Direction and Administration Construction Work | | | | |
| | O | 35.12 | 96.92 | 96.92 | |
| | R | 61.80 | 70.72 | 70.72 | •• |

Additional funds of $\ref{2}$,46.44 lakh under the above three heads were provided through re-appropriation on 31 March 2011 due to accelerated progress of works.

| | | OILLI II | (20104) | | |
|--------------|---|----------|-------------|-------------------------------------|----------------------|
| | Head | | Total grant | Actual expenditure (₹in lakh) | Excess + Saving - |
| 66. 001. | Capital Outlay on Medium Irr Takali Project (Commercial) Direction and Administration Direction and Administration | igation | | | |
| | 0 | 1,40.47 | 22 00 70 | 22.00.60 | 0.01 |
| | R | 31,59.23 | 32,99.70 | 32,99.69 | - 0.01 |
| | Takali Project (Commercial) Direction and Administration Proportionate expenditure transfrom Major head 2701 | asferred | | | |
| | 0 | 59.53 | 8,70.43 | 6 71 41 | 1 00 02 |
| | R | 8,10.90 | 8,70.43 | 6,71.41 | - 1,99.02 |
| 001. | Lahasi Project (Commercial) Direction and Administration Direction and Administration | | | | |
| | 0 | 2,80.94 | 17.07.62 | 17 07 72 | . 0.10 |
| | R | 14,26.69 | 17,07.63 | 17,07.73 | + 0.10 |
| 001. | Lahasi Project (Commercial) Direction and Administration Proportionate expenditure transfrom Major head 2701 | asferred | | | |
| | 0 | 1,19.06 | 2 59 76 | 2 47 49 | + 88.72 |
| | R | 1,39.70 | 2,58.76 | 3,47.48 | + 00.72 |
| 001. (01) | Peeplad Project (Commercial) Direction and Administration Direction and Administration Construction work | | | | |
| | 0 | 5,07.53 | 13,95.16 | 13,95.16 | |
| | R | 8,87.63 | 13,73.10 | 13,73.10 | •• |
| 001. (01) | Gagrin Project (Commercial) Direction and Administration Direction and Administration Construction work | | | | |
| | 0 | 2,48.32 | 22 11 60 | 22 00 06 | 2 02 |
| | R | 20,63.36 | 23,11.68 | 23,08.86 | - 2.82 |

Additional funds of $\stackrel{?}{\stackrel{?}{\sim}}$ 84,87.51 lakh under the above six heads were provided through re-appropriation on 31 March 2011 due to accelerated progress of works.

Reasons for the final saving of \ge 1,99.02 lakh under head "66-001(02)" and final excess of \ge 88.72 lakh under head "67-001(02)" have not been intimated (August 2011).

| | Head | | Total grant | Actual expenditure (<i>₹in lakh</i>) | Excess + Saving - |
|--------------|--|----------------------|-------------|--|-------------------|
| 800. (05) | Capital Outlay on Minor Irri Other expenditure Water Harvesting Structure Construction work | gation | | | |
| | O R | 10,53.51 14,60.39 | 25,13.90 | 25,08.72 | - 5.18 |

Additional funds of ₹ 14,60.39 lakh were provided through re-appropriation on 31 March 2011 due to accelerated progress of works.

Reasons for the final saving of ₹ 5.18 lakh have not been intimated (August 2011).

5. In view of the final saving under the following heads, augmentation of provision through re-appropriation was unnecessary/ excessive: -

| **** | s difficultation of the control | | | | |
|-----------------------------|---|--------------------|-------------|--|----------------------|
| | Head | | Total grant | Actual expenditure (<i>₹in lakh</i>) | Excess + Saving - |
| 71. 001. (01) | Capital Outlay on Medium Irri Peeplad Project (Commercial) Direction and Administration Direction and Administration Proportionate expenditure tran from Major head 2701 | | | | |
| | O R | 2,15.09 4,94.28 | 7,09.37 | 2,83.88 | - 4,25.49 |
| 72. 001. (01) [02] | Direction and Administration Direction and Administration | sferred | | | |
| | O | 1,19.06 | 8,94.41 | 4,69.80 | - 4,24.61 |
| | R | 7,75.35 | • | , | • |

Additional funds of ₹ 12,69.63 lakh under the above two heads were provided through re-appropriation on 31 March 2011 due to accelerated progress of works.

However, the adjustment of proportionate expenditure was occurred as per the expenditure on works resulted in there was final saving of $\ge 8,50.10$ lakh under the above two heads.

- 4702. Capital Outlay on Minor Irrigation
- 800. Other expenditure
- (05) Water Harvesting Structure
- [02] Proportionate expenditure transferred from Major head 2701

| O | 4,46.49 | | | |
|---|---------|----------|---------|-----------|
| | | 10,60.27 | 5,10.47 | - 5,49.80 |
| R | 6,13.78 | | | |

Additional funds of \ge 6,13.78 lakh were provided through re-appropriation on 31 March 2011 due to accelerated progress of works.

However, the adjustment of proportionate expenditure was occurred as per the expenditure on works resulted in there was final saving of $\ge 5,49.80$ lakh under the head.

6. **Suspense Transactions**- The break up of "Suspense" transactions accounted for in the Capital Section in 2010-11 is given below together with the opening and closing balance under the different sub-heads of "Suspense":-

| Sub heads of "Suspense" under | Opening balance Debit (+) Credit (-) | Debits during the year | Credits during the year | Closing balance Debit (+) Credit (-) |
|--|---|------------------------------|-------------------------------|---|
| | | (₹in la | kh) | |
| Capital* | | | | |
| Stock | (-) 28,01.58 | 30,77.10 | 31,31.37 | (-) 28,55.85 |
| Miscellaneous Public Works Advances | (+) 9,76.56 | 28,50.12 | 16,11.57 | (+) 22,15.11 |
| Total | (-) 18,25.02 | 59,27.22 | 47,42.94 | (-) 6,40.74 |

^{*} It includes suspense transactions of Major heads 4700, 4701 and 4711.

GRANT No. 047 - TOURISM

Major heads: Revenue - 3452. Tourism

Capital - 5452. Capital Outlay on Tourism

| | | Total grant or appropriation | Actual expenditure (<i>₹in thousand</i>) | Excess + Saving - |
|---|----------|------------------------------|--|----------------------|
| Revenue | | | | |
| Voted | | | | |
| Original | 21,15,01 | 27,35,01 | 27,26,20 | - 8,81 |
| Supplementary | 6,20,00 | 2.,00,01 | _7,_0,_0 | 0,01 |
| Amount surrendered during the year (31 March 2011) | | | | 8,67 |
| Charged | | | | |
| Original | 1 | 1 | | - 1 |
| Supplementary | | - | | - |
| Amount surrendered during the year (31 March 2011) | | | | 1 |
| Capital | | | | |
| Voted | | | | |
| Original | 22,65,00 | 29,21,00 | 28,34,65 | - 86,35 |
| Supplementary | 6,56,00 | 25,21,00 | 20,31,03 | 00,55 |
| Amount surrendered during the year (31 March 2011) | | | | 81,57 |

Notes and comments:

Capital

Voted

- 1. In view of final saving of ₹ 86.35 lakh, supplementary grant of ₹ 6,56.00 lakh obtained in March 2011 was excessive.
- 2. Saving (offset by excess expenditure occurred under other head) occurred mainly under the following head :-

| | Head | , | | | Excess + Saving - |
|-------|------------------------------|-----------|----------|----------|----------------------|
| 5452. | Capital Outlay on Tourism | | | | |
| 80. | General | | | | |
| 800. | Other expenditure | | | | |
| (01) | Development of Tourist Place | es | | | |
| | O | 20,00.00 | | | |
| | S | 6,56.00 | 25,53.90 | 25,50.04 | - 3.86 |
| | R | - 1,02.10 | | | |

An anticipated saving of ₹ 1,02.10 lakh was attributed to reduction in plan ceiling.

GRANT No. 048 - POWER (ALL VOTED)

Major heads: Revenue - 2801. Power

Capital - 4801. Capital Outlay on Power Projects and

6801. Loans for Power Projects

| | | Total grant | Actual expenditure (₹in thousand) | Excess + Saving - |
|--|-------------|-------------|-----------------------------------|-------------------|
| Revenue | | | | |
| Original | 16,82,04,16 | 20.60.14.04 | 20 (0.11.75 | 2.10 |
| Supplementary | 3,86,10,78 | 20,68,14,94 | 20,68,11,75 | - 3,19 |
| Amount surrendered during the year (31 March 2011) | | | | 3,40 |
| Capital | | | | |
| Original | 23,26,00,08 | 22 26 00 00 | 12.06.00.00 | 10 20 00 00 |
| Supplementary | | 23,26,00,08 | 12,96,00,00 | - 10,30,00,08 |
| Amount surrendered during the year (31 March 2011) | | | | 10,30,00,08 |

Notes and comments:

Capital

1 Saving occurred mainly under the following heads:-

| | Head | | Total grant | Actual expenditure (₹in lakh) | Excess + Saving - |
|-------------|---|-------------------------------------|-------------|-------------------------------------|-------------------|
| 80. 190. | Capital Outlay on Pow General Investments in Public Undertakings Investment in Rajastha Utpadan Nigam Limita | Sector and other in Rajya Vidyut | | | |
| | O R | 13,86,00.00 | 3,36,00.00 | 3,36,00.00 | |
| 190. | General Investments in Public Undertakings Investment in Rajastha Prasaran Nigam Limit | ın Rajya Vidyut | | | |
| | O R | 5,10,00.00 | 4,00,00.00 | 4,00,00.00 | |

GRANT No. 048 - (Concld.)

| | Head | | Total grant | Actual expenditure (₹in lakh) | Excess + Saving - |
|-------|------------------------------|--------------|-------------|-------------------------------------|----------------------|
| 4801. | Capital Outlay on Power P | rojects | | | |
| 80. | General | | | | |
| 190. | Investments in Public Sector | or and other | | | |
| | Undertakings | | | | |
| (04) | Investment in Jaipur Vidyu | t Vitran | | | |
| | Nigam Limited | | | | |
| | 0 | 1,80,00.00 | 1,68,20.00 | 1,68,20.00 | |
| | R | - 11,80.00 | | | |

An anticipated saving of \ge 11,71,80.00 lakh under the above three heads was attributed to reduction in plan ceiling.

2 Saving mentioned in note (1) above was offset by excess expenditure which occurred mainly under the following heads:-

| | Head | | Total grant | Actual expenditure (₹in lakh) | Excess + Saving - |
|-------|-----------------------------|-------------|-------------|-------------------------------------|----------------------|
| 4801. | Capital Outlay on Power Pr | rojects | | | |
| 80. | General | | | | |
| 190. | Investments in Public Secto | r and other | | | |
| | Undertakings | | | | |
| (05) | Investment in Jodhpur Vidy | ut Vitran | | | |
| | Nigam Limited | | | | |
| | 0 | 80,00.00 | | | |
| | | , | 2,17,90.00 | 2,17,90.00 | |
| | R | 1,37,90.00 | | | |
| 80. | General | | | | |
| 190. | Investments in Public Secto | r and other | | | |
| | Undertakings | | | | |
| (06) | | | | | |
| | Nigam Limited | | | | |
| | 0 | 1,70,00.00 | | | |
| | - | _,,, | 1,73,90.00 | 1,73,90.00 | |
| | R | 3,90.00 | . , | • | |

Additional funds of \raiseta 1,41,80.00 lakh under the above two heads were provided through re-appropriation on 31 March 2011 for investments in above power companies.

GRANT No. 049 - COMPENSATION AND ASSIGNMENTS TO LOCAL BODIES AND PANCHAYATI RAJ INSTITUTIONS (ALL VOTED)

 $Major\ head:\quad Revenue\ \hbox{--}\ 3604.\ Compensation\ and\ Assignments\ to}$

Local Bodies and Panchayati Raj

Institutions

| | institutions | | | |
|---|--------------|-------------|--|----------------------|
| | | Total grant | Actual expenditure (<i>₹in thousand</i>) | Excess + Saving - |
| Revenue | | | | |
| Original | 12,14,92 | 21 02 12 | 21 00 54 | 2.50 |
| Supplementary | 8,88,21 | 21,03,13 | 21,00,54 | - 2,59 |
| Amount surrendered during the year (31 March 2011) | | | | 1,44 |

GRANT No. 050 - RURAL EMPLOYMENT (ALL VOTED)

Major heads: Revenue - 2505. Rural Employment and

2515. Other Rural Development Programmes

Capital - 4515. Capital Outlay on Other Rural

Development Programmes

| | | Total grant | Actual expenditure (₹in thousand) | Excess + Saving - |
|---|------------|-------------|-----------------------------------|----------------------|
| Revenue | | | | |
| Original | 2,94,65,34 | 2.04.65.24 | 2,67,89,41 | 26.75.02 |
| Supplementary | | 2,94,65,34 | 2,07,89,41 | - 26,75,93 |
| Amount surrendered during the year (31 March 2011) | | | | 26,54,53 |
| Capital | | | | |
| Original | 2,10,61 | 2 10 62 | 68,65 | 1 41 07 |
| Supplementary | 1 | 2,10,62 | 08,03 | - 1,41,97 |
| Amount surrendered during the year (31 March 2011) | | | | 1,40,42 |

Notes and comments:

Revenue

- 1. Out of final saving of ₹ 26,75.93 lakh, a sum of ₹ 21.40 lakh remained unsurrendered.
- 2. Saving occurred mainly under the following heads:-

| | Head | | Total grant | Actual expenditure (<i>₹in lakh</i>) | Excess + Saving - |
|-------|------------------------|--------------|-------------|--|----------------------|
| 2505. | Rural Employment | | | | |
| 02. | Gramin Rozgar Guarant | ee Yojana | | | |
| | (State Share) | | | | |
| 101. | Rashtriya Gramin Rozga | ar Guarantee | | | |
| | Yojana | | | | |
| (01) | Rashtriya Gramin Rozga | ar Guarantee | | | |
| | Yojana | | | | |
| [03] | Functional related | | | | |
| | O | 2,79,85.00 | 1,99,43.00 | 1,99,43.00 | |
| | R | - 80,42.00 | _,, , , | -, , | |

Provision of $\ref{2}$ 2,79,85.00 lakh was estimated to provide at least 100 days of guaranteed wage employment in a financial year to every rural house hold. As per the guidelines of the scheme, 75% expenditure of total expenditure on skilled labour and material was to be borne by the Government of India and remaining 25% by the State Government. However, less receipt of funds from the Government of India and consequential less release of state share resulted in $\ref{2}$ 80,42.00 lakh which were surrendered ($\ref{2}$ 26,42.39 lakh) and reappropriated to other heads ($\ref{2}$ 53,99.61 lakh) on 31 March 2011.

GRANT No. 050 - (Concld.)

3. Saving mentioned in note (2) above was offset by excess expenditure, which occurred mainly under the following head:-

| | Head | | Total grant | Actual expenditure (₹in lakh) | Excess + Saving - |
|-------|------------------------------|------------|-------------|-------------------------------------|-------------------|
| 2505. | Rural Employment | | | | |
| 01. | National Programmes | | | | |
| 196. | Assistance to Zila Parishads | / District | | | |
| | level Panchayats | | | | |
| (01) | Indira Awas Yojana | | | | |
| [03] | Grant (State share) | | | | |
| | 0 | 9,55.18 | 63,54.79 | 63,33.41 | - 21.38 |
| | R | 53,99.61 | , | , | |

A provision of \P 9,55.18 lakh was estimated for financial assistance to construct/ upgrade the houses of selected shelter less BPL families in the rural areas. Further, additional funds of \P 53,99.61 lakh were provided through re-appropriation on 31 March 2011 due to increase in State contribution in proportion to Central share received from the Government of India.

Reasons for the final saving of ₹ 21.38 lakh have been intimated (August 2011).

Capital

1. Saving occurred mainly under the following head:-

| | Head | | Total grant | Actual expenditure (₹in lakh) | Excess + Saving - |
|-------|--------------------------------------|-----------|-------------|-------------------------------------|----------------------|
| 4515. | Capital Outlay on Other Rur | al | | | |
| | Development Programmes | | | | |
| 101. | Panchayati Raj | | | | |
| (16) | Swavivek Zila Vikas Yojana | | | | |
| [01] | For Zila Parishad (Rural Development | | | | |
| | Cell) | | | | |
| | O | 2,10.60 | 70.20 | 70.20 | |
| | R | - 1,40.40 | | | |

Provision of ₹ 2,10.60 lakh was estimated to execute works as per need of the local community. However, due to reduction in plan ceiling the works executed were lesser than the estimates resulting in an anticipated saving

of ₹ 1,40.40 lakh surrendered on 31 March 2011.

GRANT No. 051 – SPECIAL COMPONENT PLAN FOR WELFARE OF SCHEDULED CASTES

| WELFARE OF SCHEDULED CASTES | | | | |
|-----------------------------|------------------------|--|--|--|
| Major heads: | Revenue -2052. | Secretariat- General Services, | | |
| Ü | | General Education, | | |
| | | Medical and Public Health, | | |
| | 2225. | Welfare of Scheduled Castes, Scheduled | | |
| | | Tribes and Other Backward Classes, | | |
| | 2230. | Labour and Employment, | | |
| | 2235. | Social Security and Welfare, | | |
| | 2236. | Nutrition, | | |
| | 2401. | Crop Husbandry, | | |
| | 2402. | Soil and Water Conservation, | | |
| | 2403. | Animal Husbandry, | | |
| | | Fisheries, | | |
| | | Special Programmes for Rural Development, | | |
| | | Rural Employment, | | |
| | | Other Rural Development Programmes, | | |
| | | Petroleum, | | |
| | | Village and Small Industries, | | |
| | | Industries, | | |
| | | Census Surveys and Statistics and | | |
| | | Other General Economic Services | | |
| | Capital – 4215. | Capital Outlay on Water Supply and | | |
| | | Sanitation, | | |
| | | Capital Outlay on Urban Development, | | |
| | 4225. | Capital Outlay on Welfare of Scheduled | | |
| | | Castes, Scheduled Tribes and Other | | |
| | 1.10 | Backward Classes, | | |
| | 4402. | Capital Outlay on Soil and Water | | |
| | 440.5 | Conservation, | | |
| | | Capital Outlay on Forestry and Wild Life, | | |
| | 4515. | Capital Outlay on Other Rural | | |

| | Programmes, |
|-------|-------------------------------------|
| 4700. | Capital Outlay on Major Irrigation, |

Development Programmes , 4575. Capital Outlay on Other Special Areas

4702. Capital Outlay on Minor Irrigation,

4853. Capital Outlay on Non-ferrous Mining and Metallurgical Industries and

5054. Capital Outlay on Roads and Bridges

| | | Total grant | Actual expenditure (₹in thousand) | Excess + Saving - |
|------------------------|--------------------------|-------------|-----------------------------------|-------------------|
| Revenue Voted | | | | |
| Original Supplementary | 6,51,22,50 1,08,76,73 | 7,59,99,23 | 7,43,40,72 | - 16,58,51 |

Amount surrendered during the year (31 March 2011)

| | | Total grant | Actual expenditure (₹in thousand) | Excess + Saving - |
|--|----------|-------------|-----------------------------------|----------------------|
| Capital | | | | |
| Voted | | | | |
| Original | 80,91,23 | 93,10,04 | 81,92,21 | - 11,17,83 |
| Supplementary | 12,18,81 | 22,10,01 | 01,92,21 | 11,17,05 |
| Amount surrendered during the year (31 March 2011) | | | | 10,82,55 |

Notes and comments:

Revenue

Voted

- 1. In view of final saving of ₹ 16,58.51 lakh, supplementary grant of ₹ 1,08,76.73 lakh was excessive.
- 2. Out of final saving of ₹ 16,58.51 lakh, a sum of ₹ 1,59.82 lakh remained unsurrendered.
- 3. Persistent savings were noticed during the years 2006-07, 2007-08, 2008-09, 2009-10 and 2010-11 to the extent of ₹ 19,81.74 lakh, ₹ 12,16.51 lakh, ₹ 21,71.48 lakh, ₹ 48,39.57 lakh and ₹ 16,58.51 lakh respectively ranging from 2.18 *percent* to 11.95 *percent* of the total budget under the Grant. One of the reasons for the persistent savings over these years was less receipt of funds from the Government of India.
- 4. Saving occurred mainly under the following heads:-

| | Head | | Total grant | Actual expenditure (₹in lakh) | Excess + Saving - |
|-------|---|------------|-------------|-------------------------------------|-------------------|
| 2225. | Welfare of Scheduled Caste Scheduled Tribes and Othe | , | | | |
| | Backward Classes | | | | |
| 01. | Welfare of Scheduled Caste | es | | | |
| 789. | Special Component Plan fo Scheduled Castes | r | | | |
| (01) | Scholarships and Stipend | | | | |
| | 0 | 1,14,37.60 | 1,07,80.12 | 1,07,25.40 | - 54.72 |
| | R | - 6,57.48 | 1,07,00.12 | 1,07,22.70 | 54.72 |

Provision of ₹ 1,14,37.60 lakh was estimated to provide post-metric scholarships to 219087 scheduled castes students.

However, due to the date of submitting the application for post-metric scholarship extended upto 31-03-2011 and delay in physical verification of Private Education Institutions resulting in an anticipated saving of ₹ 6,57.48 lakh was surrendered (₹ 3,22.08 lakh) and re-appropriated to other heads (₹ 3,35.40 lakh) on 31 March 2011.

Final saving of ₹ 54.72 lakh was due to non-payment of bills of some colleges passed on 31 March 2011.

| | Head | | Total grant | Actual expenditure (₹in lakh) | Excess + Saving - |
|-------|------------------------------|------------|-------------|-------------------------------------|-------------------|
| 2401. | Crop Husbandry | | | | |
| | Special Component Plan for | Scheduled | | | |
| | Castes | | | | |
| (01) | Through the Agriculture Dep | | | | |
| [21] | Integrated Scheme of Oil See | | | | |
| | Oil Palm and Maize (25% St | ate Share: | | | |
| | 75% Central Share) | | | | |
| | 0 | 12,24.00 | 6 80 20 | 6 92 69 | + 2.48 |
| | R | - 5,43.80 | 6,80.20 | 6,82.68 | + 2.48 |

Provision of \ref{thmu} 12,24.00 lakh was estimated for increasing productivity, attaining self-sufficiency in production of pulses, oilseeds and maize crops. Funds were also provided for demonstration, trainings and plant protection. However, due to less receipt of funds from the Government of India, an anticipated saving of \ref{thmu} 5,43.80 lakh was surrendered on 31 March 2011.

- 789. Special Component Plan for Scheduled Castes
- (02) Through the Horticulture Department
- [04] National Horticulture Mission

(15% State Share: 85% Central Share)

O 1,60.00 50.00 50.00 .

Provision of ₹ 1,60.00 lakh was estimated for integrated development of horticulture in 24 districts. However, due to less release of subsidy to Rajasthan Horticulture Mission Society, an anticipated saving of ₹ 1,10.00 lakh was surrendered on 31 March 2011.

- 2402. Soil and Water Conservation
- 196. Assistance to Zila Parishads / District level Panchyats
- (02) Grants for work plan in Special Component Area for Scheduled Castes
- [02] Grants for Land Conservation Work (10:90)

O 3,26.50 R 1,17.52 1,17.52 ...

Provision of $\stackrel{?}{\underset{?}{?}}$ 3,26.50 lakh was estimated to improve rural livelihood. However, due to less receipt of funds from the Government of India, an anticipated saving of $\stackrel{?}{\underset{?}{?}}$ 2,08.98 lakh was surrendered on 31 March 2011.

- 2505. Rural Employment
 - 02. Gramin Rozgar Guarantee Yojana (State Share)
- Rastriya Gramin Rozgar Guarantee Yojana
- (01) Rastriya Gramin Rozgar Guarantee Yojana
- [01] Functional related

O 80,00.00 57,00.00 57,00.00 ...
R - 23,00.00

Provision of $\stackrel{?}{\stackrel{?}{?}}$ 80,00.00 lakh was estimated to provide at least 100 days of guaranteed wage employment in a financial year to every rural house hold. However, less receipt of funds from the Government of India resulted in less release of state share, with the result, an anticipated saving of $\stackrel{?}{\stackrel{?}{?}}$ 23,00.00 lakh was reappropriated to other heads on 31 March 2011.

5. Saving mentioned in note (4) above was offset by excess expenditure which occurred mainly under the following heads:-

| | Head | | Total grant | Actual expenditure (<i>₹in lakh</i>) | Excess + Saving - |
|-------|---|----------|-------------|--|----------------------|
| 2225. | Welfare of Scheduled Castes, | | | | |
| | Scheduled Tribes and Other Backward Classes | | | | |
| 0.4 | | | | | |
| 01. | Welfare of Scheduled Castes | | | | |
| 789. | Special Component Plan for | | | | |
| | Scheduled Castes | | | | |
| (04) | Scholarships to students for | | | | |
| , , | scavenging work | | | | |
| | 0 | 13,01.20 | | | |
| | | | 14,40.02 | 14,26.44 | - 13.58 |
| | R | 1,38.82 | | | |

Provision of $\ref{1}3,01.20$ lakh was estimated to provide pre-metric scholarship to children whose parents are engaged in scavenging work. The target for the year 2010-11 was 77319 children. Further, additional funds of $\ref{1},38.82$ lakh were provided through re-appropriation on 31 March 2011 due to receipt of more funds from the Government of India.

Reasons for the final saving of ₹ 13.58 lakh have not been intimated (August 2011).

- 01. Welfare of Scheduled Castes
- 789. Special Component Plan for Scheduled Castes
- (18) Assistance under Palanhar Yojana for Orphan Children of Scheduled Castes

Provision of $\ref{2}2,00.00$ lakh was estimated to provide assistance to *Palanhar* who takes care of orphan and pension to eligible one child of widows. The target of *Palanhar* for the year 2010-11 was 30000 children. However, due to increase in number of beneficiaries upto 36,842 children, the additional funds of $\ref{3},99.74$ lakh were provided through re-appropriation on 31 March 2011 for disposal of applications received under *Palanhar Yojana*.

Final saving of ₹ 9.88 lakh was due to less expenditure incurred by district officers than that was intimated.

- 01. Welfare of Scheduled Castes
- 789. Special Component Plan for Scheduled Castes
- (20) Assistance under Sahayog Yojana

| 0 | 4,50.00 | | | |
|---|---------|---------|---------|--------|
| S | 1,77.48 | 8,36.55 | 8,30.49 | - 6.06 |
| R | 2,09.07 | | | |

Provision of ₹ 4,50.00 lakh was estimated to provide assistance on the marriage of BPL family's daughter. The target of scheme was 4000 daughters of BPL families. However, due to increase in number of beneficiaries upto 7,378 daughters, supplementary grant of ₹ 1,77.48 lakh in March 2011 and ₹ 2,09.07 lakh were provided through re-appropriation on 31 March 2011 under the scheme.

Final saving of ₹ 6.06 lakh was due to less expenditure incurred by district officers than that was intimated.

| | Head | | Total grant | Actual expenditure (₹in lakh) | Excess + Saving - |
|-------|--------------------------------|-----------|----------------|-------------------------------------|----------------------|
| 2236. | Nutrition | | | | |
| 02. | Distribution of Nutritious foo | od and | | | |
| | Beverages | | | | |
| 789. | Special Component Plan for | Scheduled | | | |
| | Castes | | | | |
| (01) | Through the Integrated Child | | | | |
| | Development Services Depar | tment | | | |
| [01] | Nutrition Crash Programme | | | | |
| | O | 97,20.00 | 99,50.92 | 99,50.92 | |
| | R | 2,30.92 | , - | , · · · - | |

Provision of ₹ 97,20.00 lakh was estimated mainly (i) to improve the nutritional and health status of children in the age group of 0-6 years, (ii) to reduce the incidence on mortality, morbidity, malnutrition and school dropout etc. and (iii) to enhance the capability of the mother to look after the normal health and nutritional needs of the child through proper nutrition and health education. Further, additional funds of ₹ 2,30.92 lakh were provided through re-appropriation on 31 March 2011 to achieve the target.

- 2401. Crop Husbandry
- 789. Special Component Plan for Scheduled Castes
- (01) Through the Agriculture Department
- [20] Work Plan (10% State Share: 90% Central Share)

0 2,50.00

3,15.70 3,09.58 - 6.12 65.70 R

Provision of ₹ 2,50.00 lakh was estimated to assist State Government in implementing need based programmes for which funds were not available under other Centrally Sponsored Schemes. Further, additional funds of ₹ 65.70 lakh were provided through re-appropriation on 31 March 2011 due to receipt of more funds from the Government of India.

Reasons for the final saving of \ge 6.12 lakh have not been intimated (August 2011).

789. Special Component Plan for

Scheduled Castes

- (01) Through the Agriculture Department
- [23] Mission for Livelihood

0 75.00 1,40.96 1,40.96 65.96 R

Additional funds of ₹ 65.96 lakh were provided through re-appropriation on 31 March 2011 due to increase in plan ceiling.

789. Special Component Plan for

Scheduled Castes

- (02) Through the Horticulture Department
- [06] Drip Irrigation State Plan

0 1.00.00 2,90.00 2,90.00 R 1,90.00

Provision of \ge 1,00.00 lakh was estimated for promotion of drip irrigation to save water with more yields. Further, additional funds of \ge 1,90.00 lakh were provided through re-appropriation on 31 March 2011 to encourage the drip irrigation.

| | Head | | Total grant | Actual expenditure (₹in lakh) | Excess + Saving - |
|-------|-------------------------------|----------|-------------|-------------------------------------|----------------------|
| 2505. | Rural Employment | | | | |
| | National Programmes | | | | |
| 196. | Assistance to Zila Parishads/ | | | | |
| | District level Panchayats | | | | |
| (01) | Indira Awas Yojana | | | | |
| [04] | Grant (State Share) | | | | |
| | 0 | 19,89.18 | | | |
| | S | 14,32.51 | 44,21.69 | 43,59.18 | - 62.51 |
| | R | 10,00.00 | | | |

Provision of ₹ 19,89.18 lakh was estimated for lump sum financial assistance for construction/upgradation of houses of selected shelter less BPL families in rural areas. Further, supplementary grant of ₹ 14,32.51 lakh was obtained in March 2011 and additional funds of ₹ 10,00.00 lakh were provided through re-appropriation on 31 March 2011 due to more release of proportionate State share to concerned districts as the Central share received from the Government of India under *Indira Awas Yojana*.

Reasons for the final saving of ₹ 62.51 lakh have not been intimated (August 2011).

- 2515. Other Rural Development Programmes
- 196. Assistance to Zila Parishads/ District level Panchavats
- (04) Assistance for Zila Parishads under the recommendations of State Finance Commission (3 % of Total provision)
- [04] Functional/Activities

Provision of ₹ 77.22 lakh was estimated for grants-in-aid to Panchayati Raj Institutions for meeting their liabilities for maintenance of various services in rural areas. Further, additional funds of ₹ 1,34.67 lakh were provided through re-appropriation on 31 March 2011 due to increase in plan ceiling.

Capital

Voted

- 1. In view of final saving of ₹ 11,17.83 lakh, supplementary grant of ₹ 12,18.81 lakh was obtained in March 2011 proved highly excessive.
- 2. Out of final saving of ₹ 11,17.83 lakh, a sum of ₹ 35.28 lakh remained unsurrendered.
- 3. Persistent savings were noticed during the years 2006-07, 2007-08, 2008-09, 2009-10 and 2010-11 to the extent of ₹ 5,16.44 lakh, ₹ 2,97.50 lakh, ₹ 4,90.36 lakh, ₹ 6,01.46 lakh and ₹ 11,17.83 lakh respectively ranging from 3.80 *percent* to 12.01 *percent* of the total budget under the Grant. One of the reasons for the persistent savings over these years was less receipt of funds from the Government of India.

4. Saving occurred mainly under the following heads:-

| | Head | | Total grant | Actual expenditure (<i>₹in lakh</i>) | Excess + Saving - |
|-------|----------------------------|-----------|-------------|--|----------------------|
| 4215. | Capital Outlay on Water | | | | |
| | Supply and Sanitation | | | | |
| 01. | Water Supply | | | | |
| 789. | Special Component Plan for | | | | |
| | Scheduled Castes | | | | |
| (01) | Water Supply in Scheduled | | | | |
| | Castes Areas | | | | |
| | O | 4,00.00 | 1,90.00 | 1,78.36 | - 11.64 |
| | R | - 2,10.00 | , | , | |

Provision of $\mathbf{7}$ 4,00.00 lakh was estimated to provide safe drinking water in Scheduled Castes Bastis. The target for the year was 600 Bastis. However, due to reduction in plan ceiling, an anticipated saving of $\mathbf{7}$ 2,10.00 lakh was surrendered on 31 March 2011.

Reasons for the final saving of ₹ 11.64 lakh have not been intimated (August 2011).

4225. Capital Outlay on Welfare of Scheduled

Castes, Scheduled Tribes and Other

Backward Classes

- 01. Welfare of Scheduled Castes
- 789. Special Component Plan for Scheduled Castes
- (04) Construction of Girls hostel building

Provision of $\stackrel{?}{\underset{?}{?}}$ 3,79.38 lakh was estimated for construction of 13 girls hostel buildings. However, due to less execution of works, an anticipated saving of $\stackrel{?}{\underset{?}{?}}$ 2,10.50 lakh was surrendered on 31 March 2011.

- 01. Welfare of Scheduled Castes
- 789. Special Component Plan for Scheduled

Castes

(05) Construction of Boys hostel buildings

Provision of $\stackrel{?}{\stackrel{?}{\stackrel{?}{?}}}$ 8,04.81 lakh was estimated for construction of 33 boys hostel buildings. However, due to less execution of works, an anticipated saving of $\stackrel{?}{\stackrel{?}{\stackrel{?}{\stackrel{?}{?}}}}$ 3,77.69 lakh was surrendered on 31 March 2011.

Reasons for the final saving of ₹ 5.59 lakh have not been intimated (August 2011).

- 01. Welfare of Scheduled Castes
- 789. Special Component Plan for

Scheduled Castes

(08) Construction of hostel building for boys/ girls of College

Provision of $\ref{7,03.40}$ lakh was estimated for construction of 13 college level hostel buildings. However, due to non availability of land for construction of 5 hostel buildings, an anticipated saving of $\ref{6,07.81}$ lakh was surrendered on 31 March 2011.

| | Head | | Total grant | Actual expenditure (<i>₹in lakh</i>) | Excess + Saving - |
|-------|------------------------------|----------|-------------|--|----------------------|
| 4575. | Capital Outlay on Other Spec | ial | | | |
| | Areas Programmes | | | | |
| 06. | Border Area Development | | | | |
| | (Central Assistance) | | | | |
| 789. | Special Component Plan for | | | | |
| | Scheduled Castes | | | | |
| (01) | For Zila Parishad | | | | |
| | (Rural Development Cell) | | | | |
| | 0 | 15,88.00 | 14,95.71 | 14,95.71 | |
| | R | - 92.29 | 1,,,,,,,,, | 1,,,,,,,,,, | •• |

Provision of ₹ 92.29 lakh was surrendered on 31 March 2011 due to reduction in plan ceiling.

5. Saving mentioned in note (4) above was offset by excess expenditure which occurred mainly under the following head:-

| | Head | | Total grant | Actual expenditure (₹in lakh) | Excess + Saving - |
|-------|---------------------------------|-----------|-------------|-------------------------------------|----------------------|
| 4225. | Capital Outlay on Welfare of | Scheduled | | | |
| | Castes, Scheduled Tribes and | Other | | | |
| | Backward Classes | | | | |
| 01. | Welfare of Scheduled Castes | | | | |
| 789. | Special Component Plan for | | | | |
| | Scheduled Castes | | | | |
| (10) | Construction of hostel building | g under | | | |
| | NABARD assistance scheme | | | | |
| | 0 | 11,37.20 | | | |
| | S | 96.71 | 16,22.58 | 16,26.37 | + 3.79 |
| | R | 3,88.67 | | | |

Additional funds of ₹ 3,88.67 lakh were provided through re-appropriation on 31 March 2011 due to receipt of more assistance from NABARD for construction of hostels.

Reasons for the final excess of ₹ 3.79 lakh have not been intimated (August 2011).

APPEN

Referred to on the summary of (Grantwise details of estimates and actuals of

| Number and Name of grant | | Budget Estimate | | |
|--------------------------|--|------------------------|----------------|--|
| | | Revenue | Capital | |
| | | | (₹in thousand) | |
| 009. | Forest | 2,47,00 | | |
| 010. | Miscellaneous General Services | 1 | | |
| 012. | Other Taxes | 7,62,83 | | |
| 014. | Sales Tax | 8,57,74 | | |
| 015. | Pensions and Other Retirement Benefits | 3 | | |
| 016. | Police | 25,00 | | |
| 019. | Public Works | 1,40,90,77 | | |
| 021. | Roads and Bridges | 25,00,94 | 3,64,85,00 | |
| 022. | Area Development | | 40,95,47 | |
| 026. | Medical, Public Health and Sanitation | 1 | | |
| 027. | Drinking Water Scheme | 63,12,42 | 4,53,81,00 | |
| 030. | Tribal Area Development | 75,01 | | |
| 033. | Social Security and Welfare | | | |
| | Voted | 38,25,23 | | |
| | Charged | | | |
| 034. | Relief from Natural Calamities | 5,05,21,00 | | |
| 046. | Irrigation | 1,45,33,80 | 1,57,85,98 | |
| | VOTED | 9,37,51,79 | 10,17,47,45 | |
| | TOTAL RECOVERIES | | | |
| | CHARGED | •• | | |

DIXAppropriation Accounts at page 15 recoveries adjusted in the accounts in reduction of expenditure)

| Ac | tuals | Actual compared with Budget Estimates More+ More+ | | |
|----------------|------------|---|------------------|--|
| Revenue | Capital | Less- Revenue | Less- Capital | |
| (₹in thousand) | | (₹in thousand) | | |
| 1,92,63 | | - 54,37 | | |
| •• | | - 1 | | |
| 8,06,93 | •• | + 44,10 | | |
| 7,66,42 | | - 91,32 | | |
| 9,55,76 | | + 9,55,73 | | |
| 36,69 | | + 11,69 | | |
| 1,40,47,34 | | - 43,43 | | |
| 27,24,54 | 4,11,47,37 | + 2,23,60 | + 46,62,37 | |
| | 34,22,38 | | - 6,73,09 | |
| | | - 1 | | |
| 1,39,81,83 | 1,70,23,78 | + 76,69,41 | - 2,83,57,22 | |
| 14,97 | | - 60,04 | | |
| 37,71,26 | | - 53,97 | | |
| 4 | | + 4 | | |
| 8,04,02,83 | | + 2,98,81,83 | | |
| 1,46,74,90 | 1,31,14,64 | + 1,41,10 | - 26,71.34 | |
| 13,23,76,10 | 7,47,08,17 | + 3,86,24,31 | - 2,70,39,28 | |
| 4 | | + 4 | | |