

GOVERNMENT OF ORISSA

FINANCE ACCOUNTS 1965-66



TABLE	OF	CON	TENTS
-------	----	-----	-------

	PAGES
Certificate of the Comptroller and Auditor General of India	iii
Introductory	1-2
PART I-SUMMARISED STATEMENTS	1.662
Statement No. 1-Summary of transactions	5—16
Statement No. 2- Capital Outlay outside the Revenue Account-(i)Progressive Capital Outlay to end of 1965-66.	17—19
(ii) Revenue Expenditure temporarily capitalised.	20—21
Statement No. 3-(i) Financial results of Irrigation Works for which Capital and Revenue Accounts are kept.	22-23
(ii) Financial results of Electricity Schemes	24
Statement No. 4-Debt Position-	
(i) Statement of Borrowings	25-28
(ii) Other Obligations	29
(iii) Service of Debt	29—3 0
Statement No. 5- Loans and Advances by State Government-	
(i) Statement of Loans and Advances	31
(ii) Recoveries in arrears	32
Statement No. 6– Guarantees given by the Government in respect of loans, etc., raised by Statutory Corporations, Local Bodies and Other Institutions.	33-43
Statement No. 7– Cash Balances and Investments of Cash Balances.	44—46
Statement No. 8–Summary of Balances under Consolidated Fund, Contingency Fund and Public Account.	47 —49

TABLE OF CONTENTS—concld.

PAGES

PART II-DETAILED ACCOUNTS AND OTHER STATEMENTS

A-REVENUE AND EXPENDITURE

A RELEASE AND EXTENDIORE	
Statement No. 9-Statement of Revenue and Expenditure under different heads expressed as a percentage of total Revenue/Total Expenditure.	53—55
Statement No. 10-Statement showing the distribution between Charged and Voted expendi- ture.	56
Statement No. 11-Detailed Account of Revenue by Minor Heads.	57-67
Statement No. 12-Detailed Account of Expenditure by Minor Heads.	68-125
Statement No. 13-Detailed Statement of Capital Expendi- ture outside the Revenue Account during and to end of the year 1965-1966.	126—141
Statement No. 14- Statement showing details of investments of Government in Statutory Corpora- tions, Government Companies, Other Joint Stock Companies, Co-operative Banks and Societies, etc., up to the end of 1965-66.	142—1 6 1
Statement No. 15-Statement showing Capital and other ex- penditure (outside the Revenue Account) to end of the year 1965-66 and the principal sources from which funds were provided for that expendi- ture.	162—164
B-DEBT, DEPOSITS AND REMITTANCES AND CONTINGENCY FUND	
Statement No. 16—Detailed Statement of Receipts, Disburse- ments and Balances under heads of account relating to Debt, Deposits, Remittances and Contingency Fund.	166—185
Statement No. 17-Detailed statement of Debt and other interest bearing obligations of Govern- ment.	186— 191
Statement No. 18-Detailed statement of loans and advances by Government.	192—209
Statement No. 19-Statement showing the details of earmarked balances.	210-215
ANNEXURE TO STATEMENT NO. 19-Sinking funds for Amorti- sation of Loans.	216—219
APPENDIX—List of cases where details/information is awaited from the Departments/Treasury Officers in connec- tion with the reconciliation of balances.	220— 22 3

Certificate of the Comptroller and Auditor General of India

This compilation containing the Finance Accounts of the Government of Orissa for the year 1965-66 presents the accounts of the receipts and outgoings of the Government for the year, together with the financial results disclosed by the revenue and capital accounts, the accounts of the public debt and the liabilities and assets as worked out from the balances recorded in the accounts. It supplements the accounts separately presented in the form of Appropriation Accounts for Grants and Charged Appropriations.

These Accounts which as Comptroller and Auditor General, I am required to prepare, have been prepared and examined under my direction in accordance with the requirements of Article 149 of the Constitution of India, read with paragraph 11(4) of the Government of India (Audit and Accounts) Order, 1936, as adapted under the India (Provisional Constitution) Order, 1947. It is to be noted that the Comptroller and Auditor General's responsibility for the audit of the accounts of the Government does not at present extend in full to the audit of the accounts of revenue, but I am satisfied, on the best information available that the accounts of revenue included in the Finance Accounts herewith presented give a correct statement of the sums brought to account. Subject to these observations and also to those contained in this Compilation as well as in the Audit Report, 1967, the accounts now presented are correct statements of the receipts and outgoings of the Government of Orissa for the year 1965-66.

Shapanakan

(S. RANGANATHAN) Comptroller and Auditor General of India

NEW DELHI, The



The Accounts of the Government of Orissa are kept in three parts-

Part I-Consolidated Fund

Part II-Contingency Fund

Part III-Public Account

In Part I, there are three main divisions, namely:-

- (1) Revenue ;
- (2) Capital; and
- (3) Debt (comprising Public Debt, Loans and Advances and Inter-State Settlements).
- The first division deals with the proceeds of taxation and other receipts classed as revenue and the expenditure therefrom, the net result of which represents the revenue surplus or deficit for the year.
- The second division deals with expenditure met usually from borrowed funds with the object either of increasing concrete assets of a material character or of reducing recurring liabilities, such as those for future pensions, by payment of the capitalised value. It also includes receipts of a capital nature intended to be applied as set off against capital expenditure.
- The third division comprises loans raised by Government, loans of a purely temporary nature classed as "Floating Debt" (such as, Treasury Bills and Ways and Means Advances), as well as other loans classed as "Permanent Debt" and "Loans and Advances made by Government" together with repayments of the former and recoveries of the latter. It also includes Inter-State Settlements.
- In Part II of the accounts are recorded the transactions connected with Contingency Fund set up by the Government of Orissa, under Article 267(2) of the Constitution of India.

In part III of the accounts, there are two main divisions, namely:-

- (1) Debt (Other than those included in Part I) and Deposits; and
- (2) Remittances.
- The first division comprises receipts and payments, other than those falling under Debt heads pertaining to Part I, in respect of which Government incurs a liability to repay the moneys received or has a claim to recover the amounts paid together with repayments of the former and recoveries of the latter.
- The second division embraces all merely adjusting heads under which appear remittances of cash between treasuries and transfers between different accounting circles. The initial debits or credits to the heads in this division are adjusted eventually by corresponding receipts or payments either within the same circle of account or another account circle.

2. Sections and Heads of Account—Within each of the divisions mentioned above, the transactions are grouped into sections which are further subdivided into 'Major Heads of Account. The sections are distinguished by letters of alphabet, a single letter denoting the revenue portion and a double letter denoting the capital portion of a particular category of transactions, e.g., Section A denotes the revenue (and expenditure) grouped as "Collection of Taxes, Duties and other Principal Heads of Revenue" and Section A A denotes the capital expenditure on works connected therewith.

The Major Heads in the Revenue and Capital divisions are numbered serially, Roman numerals being employed on the receipt side and Arabic on the disbursement side. No numbering is adopted for the Contingency Fund and for Debt, Deposit and Remittance heads, though these are also arranged in sections.

The Major Heads are sub-divided into Minor Heads and the Minor Heads into Sub-heads and Detailed heads. Under each of these heads, the expenditure is shown distributed between Charged and Voted. The Major, Minor and Sub-heads prescribed for the classification of expenditure in the general accounts are not necessarily identical with the Grants, Sub-heads and other units of allotments which are adopted by the Finance Department for Demands for Grants but in general, a certain degree of correlation is maintained between the Demands for Grants and the Finance Accounts.

3. System of Accounts— The transactions included in these accounts represent mainly the actual cash receipts and disbursements during the financial year ending with 31st March, 1966 as distinguished from the amounts due to or by Government during the same period. The cash basis system is, however, not entirely suitable for recording the transactions and for presenting the true state of affairs of Government Commercial Undertakings run on commercial principles. The detailed accounts of this class of undertakings are, therefore, maintained outside the regular accounts in commercial form and are subject to a test check by the Indian Audit and Accounts Department.

The figures of actuals shown in these acounts are net, after taking into account the recoveries, although the Demands presented to the State Legislature and the Appropriation Accounts are for gross expenditure and exclude all credits and recoveries which are otherwise taken as reduction of expenditure. PART I

SUMMARISED STATEMENTS



STATEMENT No. 1-SUMMARY OF TRANSACTIONS

SIAILME		uals .	ART OF TRANS	Act	uals
Receipts	(In lakhs o	f rupees)	Disbursements	(In lakhs o	f rupees)
	1964-65	1965-66		1964-65	1965-66
1	2	3	4	5	6
	PART I-	CONSOL	IDATED FUND		•
		(1) REVE	NUE		
A—Taxes, Duties and other principal heads of Revenue—	•		A-Collection of Taxes, Duties and other principal Reve- nues-		
IV-Taxes on Income other than Cor- poration Tax.	4,31-58	4,30-86	4—Taxes on In- come other than Corpora- tion Tax.	0.54	0-65
V-Estate Duty	26.33	26.83	5-Estate Duty		
IX-Land Revenue	2,98.91	2,86.58	9-Land Revenue	2,69.87	3,23.94
X—State Excise Duties.	2,13-38	2,23-00	10-State Excise Duties.	28.34	30-79
X1-Taxes on Vehi- cles.	1,64.74	1,70.77	11—Taxes on Vehicles.	, 4·27	7.12
XII—Sales Tax	8,98.58	9,92.88	12—Sales Tax	26.66	32.04
other Taxes Juties.	1,67-91	1,29.87	13—Other Taxes and Duties.	0.92	1.35
XIV-Stamps	1,13.95	1,25.15	14—Stamps	4.34	5-88
XV-Registra t i o n Fees.	34.60	3 9·30	15—Registra t ion Fees.	8.74	9.61
Total—A—Tax e s, Duties, etc.	23,49-98	24,25.24	Total—A—Collec- tion of Taxes, Duties, etc.	3,43.68	4,11.38
B-Debt Services -			B-Debt Services-		
XVI-Interest	6,49·10	9,61-28	16—Interest on Debt and Other Obligations.	9,55.73	12,01•44
			17—Appropria- tion for Reduc- tion or Avoi- dance of Debt.	3,80-40	4,72.36
Total—B—De b t Services.	6,49•10	9,61.28	Total—B—Debt Services.	13,36-13	16,73-80
C—Administrative Services—			C—Administrative Services—		
			18—Parliam ent, State/Union Territory Legislatures.	18.62	18.44

STATEMENT No. 1-SUMMARY OF TRANSACTIONS-contd.

SINIBMER	Contraction Devices	ctuals .	CI OF TRANSA		ctuals
Receipts	(In lakhs	of rupees)	Disbursements		of rupees)
	1964-65	1965-66		1964-65	1965-66
1	2	3	4	5	6
			19—General Admi- nistration.	3,39-10	3,09.12
XVII—Administra- tion of Justice.	12.7	13.63	21—Administ r a- tion of Justice.	48.58	54.91
XVIII—Jails	1.27	2.97	22—Jails	44.56	51-15
XIX Police	39.67	12.04	23-Police	4,40.46	5,45.51
XX—Supplies and Disposals.	(a)				
XXI-Miscellaneous V Departments.	2.05	1.20	26-M i scellar.e- ous Depart- ments.	11.29	16.71
Total—C—Admi n i- strative Services.	55.70	30.14	Total-C-Admini- strative Services.	9,02.61	9,95 ·8 4
D-Social and Deve- lopmental Servi- ces-			D-Social and Development a l Services		
			27—Scientific Departments.	27.14	39·2 3
XXII-Education	42.67	64.30	28-Education	9,65.02	10,51.73
XXIII-Medical	20.32	14.46	29-Medical	2,65.90	2,95.66
XXIV-Public Health	8.09	8.83	30-Public Health	3,51.94	3,97.05
XXV-Agriculture	44.09	56-19	31—Agriculture	3,97.84	3,98.51
XXVI-Rural Deve- lopment.	1.29	2.05	32-Rural Deve-	1,57•49	1,46.57
XXVII—Animal Hus- bandry.	32.20	32.20	33—Animal Hus- bandry,	1,28-93	1,64.84
XXVIII—Co-op e r a-	2.38	2.94	34-Co-operation	70.14	68.34
tion. XXIX—Indus t r i e s	30.30	17.22	35—Indust r i e s	98·01	81-28
XXXI—Commun it y Devel o p m e n t Projects, National Extension Service and Local deve- lopment Works.	10.68	6-48	37—Commun i tsy Devel o p m e n t Projects, National Extension Service and Local Deve- lopment Works.	5,82.78	6,94.63
		3	8-Labour and Employment.	12.32	13.80
XXXII Miscella n e- ous Social and Development a l Organisations.	1,79.72	2,02.60 39	-Miscellane- ous Social and Development al Organisations.	2,76.85	2,87 .0 8
Fotal—D—S o c i a l and Develop- mental Services.	3,71.74	4,07.27	Total—D—Social and Develop- mental Services.	33,34.36	36,38•72

(a) Rs. 93 only.

1

STATEMENT No. 1-SUMMARY OF TRANSACTIONS-contâ. Actuals Actuals

	Actuals			Actuals		
Receipts	(In lakhs o		Disbursements	(In lekhs o	f rupees)	
	1964-65			1964-65	1965-66	
1	2	3	4	5	6	
E-Multip u r p o s e River Sch e m e s, Irrigation and Electricity Schemes-			E—Multipurp o s e River Schemes Irrigation and Electricity Sche- mes—			
XXXIII—Multi p u r- pose River Sche- mes.	2,27•96	2,36.68	42-Multi p u rpose River Schemes.	5,20.45	6,40.47	
XXXIV—Irrigati o n, Navigat i o n, Embankment and Drainage Works (Commercial).	23-30	39-83	43—Irrigation, Navi g a t i o n, Embankm e n t and Drainage Works (Comme- rcial).	73.79	1,26-28	
XXXV—Irrigat i o n, Navigation, Em- bankment and Drainage Works (Non-Co m m e r- cial).	3•52	3.06	44—Irrigation, Na- vigation, Emba- nkment and Drainage Works (Non-Commer- cial).	44•19	78-40	
XXXVI—Electric i ty Schemes.	50•73	1,58.85	45—Electric i ty Schemes.	49.16	1,89.76	
Total—E—M u l t i- purpose River Schemes, etc.	3,05•51	4,38•42	Total—E—Multi- purpose River Schemes, etc.	6,87•59	10,34-91	
F—Public works (including Roads) and Schemes of Miscellane o u s Public Improve- ments—			F—Public works (includingRoads) and Schemes of Miscellane o u s Public Improve- ments—		•	
XXXVII-P u b li c Works.	74.70	85.47	50—Public Works	5,12.32	5,06.76	
Total—F— P u b l i c Works, etc.	74-70	85.47	Total—F—P u b- lic Works, etc.	5,12-32	5,06.76	
			FF-Capital Acc- ount of Public works (inclu- ding Roads) and Schemes of			
*			Miscellane o u s Public Improve- ments with in the Revenue Account—			
			52—Capital Out- lay on Public Works, etc.	4.78	- *	
			Total—FF—C a - pital Account of Public Works, etc.	4.78		

STATEMENT No. 1-SUMMARY OF TRANSACTIONS-contd.

	Actuals			Actuals		
Receipts	(In lakhs		Disbursements		of rupees)	
	1964-65			1964-65		
I	2	3	4	5	6	
G—Transport and Communicat i o n s (other than Roads)—			G—Transport and Communications (other than Roads),—		30	
XXXIX—Ports and Pilotage.	0-14	0.04	53—Ports and Pilotage.	3•44	2 ·7 9	
XLIII—Road and Water Transport Schemes.	2,00.83	2,17.85	57—Road and Water Transport Schemes.	,1,49·50	1,77.58	
Total—G—Transport and Communications, etc.	2,00.97	2,17.89	Total—G—Trans- port and Commu- nications, etc.	1,52.94	1,80.37	
I—Miscellaneous—			I-Miscellanous-			
			64—Famine Relief	86-34	1,41.65	
XLVIII— Contribi- tion and Recoveries towards pensions and other retirement benefits.	9.60	6.97	65—Pensions and other retirement benefits.	45•05	44.73	
ochema.			66—Territo ri a l and Politica! pensions.	1.73	1.59	
			67—Privy purses and Allowances of Indian Rulers.	2.94	2.74	
XLIX-Station e r y and Printing.	21.92	29.44	68—Station e r y and Printing.	84.52	85.20	
LI-Forest	4,36.23	4,70.14	70—Forest	1,34.72	1,51-28	
LII-Miscellaneous	43-35	53-13	71-Miscellaneous	2,42-00	1,88.44	
Total—I—Miscellane- ous.	5,11.10	5,59.68	Total—I—Misce - llaneous.	5,97•30	6 ,15 •53	
			II—Miscellaneous Capital Account within the Reve- nue Account—			
		• •	72—Commutation of Pensions.	0.32	0.30	
			Total—II—Misce- Ilaneous Capital Account, etc.	0•32	0.30	

9

STATEMENT NO. 1-SUMMARY OF TRANSACTIONS-contd.

	Act	uals		Actu	als
Receipts	(In lakhs o	f rupees)	Disbursements	(In lakhs	of rupees)
	1964-65	1965-66		1964-65	1965-66
1	2	3	4	5	6
J-Contributions and Miscellaneous Adjustments-			J—Contributions and Miscellan- eous Adjust- ments—		
LV—States' share of Union Excise Duties.	7,29.67	8,48.81			
LVI—Grants-in-aid from Central Government.	22,43+84	20,59-57			
LVII—Miscellaneous adjustments between Central and State/ Union Territory Governments.	0.30	0.37			
LVIII—Divi d e n d s, etc., from Commer- cial and other undertakings.	4•94	4•92		s	
			76—Other Misce- llaneous com- pensations and Assignments,	48·09	69.61
Total—J—Contribu- tions, etc.	29,78.75	29,13.67	Total—J— Contri- butions, etc.	48 ·09	69•61
K—Extraordinary Items—	2		K—Extraordina r y Items—		
LX—Extraordin a r y Receipts.	(a)	-	78A—Expe n d i- ture connected with National Emergency.		3•32
Total—K—E x t r a- ordinary items.	(a)	-	Total—K—Ext r a- ordinary items.		3.32
Total—R e v e n u e Receipts.	74,97•55	80,39•06	Total—Expen- diture on Revenue Account.	79,20.12	91,30-64
Revenue Deficit	4,22.57	10,91.58			

(a) Rs. Minus 60 only.

4

	A	ctua]s	Actuals			
Receipts	(In lakhs	of rupees)	Disbursements	(In lakhs	of rupees)	
	1964-65	1965-66		1964-65	1965-66	
1	2	3	4	5	6	
			(2) CAPITAL			
			Capital expendi- ture outside the Revenue Acco- unt—			
			94- Improvement of Public Health.	39•44	22.10	
			95- Agricultural Improvem e n t and Research.	2,14.37	2,11-05	
			96- Indust r i a 1 and Economic Development.	3,73·90(B)	4,37-22	
			98- Multipurpose River Schemes.	4,58.76	4,39.74	
			99- Irrig a t i o n (Commercial).	4,02.36	4,25.09	
			100– Irrigat i o n (Non-Commer- cial).	76.43	1,24.77	
			101- Electricity Schemes.	9,17.71	7,34.72	
			103-Public Works.	9,35.16	7,13-33	
			109- Other works	91-25	37.45	
			110- Ports	6,90-60	1,62-48	
			114– Road and Water Trans- port Schemes.	10.22	13-23	
			119- Forests	22.95	34.52	
			124- Schemes of Governm e n t Trading.	- 60.71	2,01-53	
	a states		125- Appropria- tion to the con- tingency Fund.	•• -	3,00·00(A)	
			Total	41,72.44	32,57.23	

(A) Represents the amount of decrease in the corpus of the Contingency Fund from Rs. 5,00:00 lakhs to Rs. 2,00:00 lakhs during 1965-66.

(B) Includes 1:30 lakhs recorded under the Major Head "95-A-Consumer Coope hatives". This Major Head was abolished from 1965-66.

STATEMENT NO. 1-SUMMARY OF TRANSACTIONS-contd.

STATEMENT No. 1-SUMMARY OF TRANSACTIONS-contd.

Product	Actu (In lakhs o		Disbursements	Actu (In lakhs c	
Receipts	1964-65	1965-66		1964-65	1965-66
1	2	3	4	5	6
O-Public Debt-			O-Public Debt-		
Permanent Debt		8,75.64	Permanent Debt		-
Floating Debt	4,98.00	16,71.00	Floating Debt	4,98.00	14,31 ·00
Loans from the Central Govern- ment	48,25.04	• 56,16•41	Loans from the Central Govern- ment	14,66-32	17,47.32
Other Loans	1,56.36	1,97.14	Other Loans	19.38	25.54
Total	54,79.40	83,60.19	Total	19,83.70	32,03.86
Q—Loans and Advan- ces by the State/ Union Territory Governments—			Q—Loans and Ad- vances by the State Union Territory Governments—		
Recoveries of Loans and Advances.	93.14	2,63.53	Loans and Ad- vances.	3,66.45	10,56.88
Total	93.14	2,63.53	Total	3,66.45	10,56.88
Total—Part I—Con- solidated Fund	1,30,70.09	1,66,62.78	Total—Part I— Consolidated Fund.	1,44,42.71	1,66,48.61
	PART II	-CONTIN	GENCY FUND		
Contingency Fund		-2,99-96(0)	Contingency Fund	0.04	-
Total—Contin g ency Fund.		2,99*96	Total—Con t i n- gency Fund.	0.04	e e met
	PART I	II—PU/BLI	ACCOUNT		1.000
DEBT (OT	HER THAN TH	IOSE MENTIO	NED IN PART I) AND]	DESPOSITS	
S-Unfunded Debt-			S-Unfunded Debt-		
State Provident	1,80.85	2,13.72	State Provident	46.46	66.47

S-Unfund	ded Debt—			S-Unfun	ded Debt-		
State Funds.	Provident	1,80.85	2,13.72	State Pr Funds.	rovident	46.46	66.47
Total		1,80.85	2,13.72	Total	••	46•46	66.47

(A) The figure of minus Rs. 2,99.96 lakhs is the net effect of the following-

	(Rupees, in lakhs)
 (i) Decrease in the corpus of the Contingency Fund during the year 1965-66. (cf. footnote (A) on prepage) 	
(ii) Expenditure of Rs. 3,904 met out of the Contingency Fund during the year 1964-65 and recouped to the Contingency -Fund during 1965-66,	0.04

STATEMENT NO. 1-SUMMARY OF TRANSACTIONS-contd.

Receipts	Actuals (In lakhs of rupees)		Disbursements	Actuals (In lakhs of rupees)		
	1964-65)	1964-65	1965-66	
1	2	3	4	5	6	
T—Deposits and Ad- vances—			T—Deposits and Advances—			
Deposits bearing interest—			Deposits bearing interest—			
Deposits of Depre- ciation Reserve of Government Commercial Under- takings—			Deposits of De- preciation Re- serve of Gov- ernment Com- mercial Under- takings-			
State Transport Service.	27.30	27.45	State Transport Service.	27.85	22.93	
Depreciation Reserve Fund—Electricity.	34.28	32.45	Depreciation Re- serve Fund— Electricity.		••	
Deposits not bearing interest—			Deposits not bearing interest—			
Appropriation for Reduction or Avoid- ance of Debt.	4,03.93	4 , 98·67	Appropriat i o n for Reduction or Avoidance of Debt.	1.03	2.81	
Sinking Fund Invest- ment Account.	62.68	66-98	Sinking Fund Investment Account.	1,74.53	3,43.64	
Famine Relief Fund.	50.00	50.00	Famine Relief Fund.	43.88	68-99	
State Road Fund		••	State Road Fund	2.38		
Zamindari Abolition Funde.	35.00	35.00	Zamindari Aboli- tion Fund.	56.03	42.40	
State Agricultural Credit (Relief and guarantee) Fund.	2.17	2.08	State Agricul- tural Credit (Relief and gua r a n t e e) Fund.			
Orissa Loan Stipend Fund.	26.72	34.3	3 Orissa Loan Stipend Fund.	28.51	29-92	
Orissa Mining Areas Development Fund.	1.22	1.3	6 Orissa Mining Areas Deve- lopment Fund.	5		
Orissa Mining Areas Development Fund Investment Account.	-		Orissa Mining Areas Deve- lopment Fund I n v e s t ment Account.		11.78	

STATEMENT No. 1-SUMMARY OF TRANSACTIONS-contd.

Actuals (In lakhs of rupees) Receipts		Dilumente	Actuals (In lakhs of rupees)		
Receipts	1964-65	1965 66	Disbursements	1964-65 1	965-66
1 ,	2	3	4	5	6
Deposits of Local Funds.	41,59.98	36,25.61	Deposits of Local Funds.	41,82.66	37,44•14
Civil Deposits	21,41.93	16,19.09	Civil Deposits	11,34.12	14,85*20
Transfers from Famine Relief Fund.		10.00	Transfers from Famine Relief Fund.		
Other Accounts	21.69	29.62	Other Accounts	21.90	20.79
Advances not bearing Interest.	2,35.53	2,94·24	Advances not bear- ing Interest.	3,06.72	4,61*82
Suspense	31,30.11	10,92.56	Suspense	32,21.25	11,24.02
Miscell a n e o u s	۲.	(a)	Miscellane o u s	0.01	0.01
Total	1,03,32.87	74,19•44	Total	92,00 [.] 91	73,58.45
U-Remittances-		l	U-Remittances-		
Remittances	97,83.20	93,97.84	Remittances	96,90.41	91,25.18
Total	97,83*20	93,97.84	Total	96,90.41	91,25.18
Total—Part III— Public Account.	202,96.92	170,31.00	Total—Part III— Public Account.	1,89,37.78	165,50.10
Total-Receipts	333,67.01	333,93.82	Total—Disburse- ments.	333,80.53	331,98.71
Opening Cash Balance			Closing C a s h Balance.		6,46·55 (b)
Grand Total	325,38.87	325,52.10	6 Grand Total .	. 325,38.87	325,52.16

(a) Rs. 300 only.

(b) The closing balance comprised the cash balance of Rs. 16.77 lakhs in Treasuries and overdraft of Rs. 6,63.32 lakhs from the Reserve Bank of India. The amount overdrawn has been arrived at after taking into account the adjustments carried out between the 1st April, 1966 and 25th April, 1966 in respect of inter-Governmental transactions.

Increase of cash balance during the year : Rs. 1,95.11 lakhs vide Statement No. 7 on Page 44 dealing with cash balance and investments thereof.

Explanatory Notes

1. Receipts from Central Government—The total revenue receipts of Rs. 80.39 crores during the year 1965-66 include a total amount of Rs. 33.59 crores received from the Government of India as indicated below :--

		(In crores of ru	ipees)
(i) Share of net proceeds of the divisible Union Taxes-			
(a) Taxes on income other than Corporation Tax	••	4.24	
(b) Union Excise Duties	•••	8.49	
(c) Estate Duty	••	0.22	
			13.00
(ii) Grants-in-aid under Article 275(1) of the Constitution	•••		11.00
(iii) Other Grants-in-aid—Grants for different purposes Schemes.	and		9.59
			33.59

2. Contingency Fund—The corpus of the Contingency Fund of the State was decreased from Rs. 5 crores to Rs. 2 crores by an Act of Legislature passed in May, 1965.

3. Taxation changes during the year-No new or additional measures of taxation were introduced during the year 1965-66.

4. Revenue Receipts—The increase of Rs. 5'41 crores in the Revenue Receipts from Rs. 74'98 crores during 1964-65 to Rs. 80'39 crores during 1965-66 was mainly under the following heads :—

Major Head of Account	Amount of increase (In crores of rupees)	Reasons for increase
Sales Tax	0*94	The increase was stated to be mainly due to tightening up of Sales Tax administration.
Interest .	. 3·12	Mainly due to (i) more receipt of interest from Government commercial undertakings due to increase in rate of interest charged on Capital Outlay from 4 per cent to 7 per cent and (ii) realisation of interest on assets transferred to Orissa State Electricity Board treated as Ioan.
Electricity Schemes	1.08	The increase was stated to be due to (i) sale of more power and (ii) collection of arrear receipts from the Government of Andhra Pradesh in respect of Machkund Hydro-Electric (Joint) Scheme.
States' Share of Union Excise Duties.	1.19	Mainly due to increase in State's Share of Union Excise Duties.

The above increases were partly offset by decrease mainly under Grants-in-aid from Central Government (Rs. 1.84 crores) mainly due to less expenditure on schemes, etc., covered by Central assistance. 5. Expenditure on Revenue Account—The increase of Rs. 12:11 crores in expenditure on revenue account from Rs. 79:20 crores during 1964-65 to Rs. 91:31 crores during 1965-66 was mainly under the following heads :—

	1.5					
	Actu	als	Amount			
Major Head of Account, etc.	1964-65	1965-66	of Increase			
	(In c	crores of ru	ipees)			
Collection of Taxes, duties and other Principal revenues-						
(i) Land Revenue	2.70	3.24	0.54			
The increased expenditure was mainly on settlem staff for collection of revenue.	ient operati	ons and on	additional			
Debt Services-						
(ii) Interest	9.56	12.01	2.45			
The increase was mainly due to (i) increase in rate of interest on loans provided by the Life Insurance Corporation of India and National Co-operative Development Corporation and (ii) more payment of interest on market loans, loans obtained from the Central Government and on the cash credit advance provided by the State Bank of India.						
(iii) Appropriation for Reduction or Avoidance of Debt.	3.80	4.72	0.92			
The increase was mainly due to (i) contribution respect of market loans floated during the yments of loans obtained from the Autono first time during the year.	year and (ii)) repaymen	t of instal-			
Administrative Services—						
(iv) Police	4.41	5.46	1.05			
The increased expenditure was mainly on acco set up for efficient maintenance of law an increased pay and dearness allowance of pol	nd order a	nd (ii) p	g of Police			
Social and Developmental Services-						
(v) Education	9.65	10.22	0.82			
The increased expenditure was mainly due to and High Schools, and (ii) payment of increase	(i) increase of pay and	in numbe dearness	er of M. E. allowance.			
 (vi) Community Development Projects, National Extension Service and Local Development Works. 	5.83	6.95	1.12			
The increase in expenditure was mainly on for development of Multipurpose Projects on retained in N. E. S. pattern, and (<i>iii</i>) on Pilo for utilisation of Rural Man Power.	approved on	utlay.(ii) or	personnel			
Multipurpose River Schemes, Irrigation and Electricity Schemes-						
(vii) Multipurpose River Schemes	5.21	6.41	1.20			
The increase in expenditure was mainly on a to Depreciation Reserve Fund. (<i>ii</i>) charging incurred during the year, and (<i>iii</i>) purcha execution of works.	g interest o	n the cap	ital outlay			

Major Head of Account, etc.	Actu	Amount of	
	1964-65 (In cr	1965-66 cores of ruj	Increase pees)
(viii) Irrigation, Navigation, Embankment and Drainage Works (Commercial).	0.24	1*26	0.25
The increase was mainly due to more expinerease in th ^t rate of interest charged on to 7 per cent and, (<i>ii</i>) increase in works of	the capital		
(ix) Electricity Schemes	0.49	1.90	1.41

The increase was mainly on account of (i) more expenditure on interest due to increase in rate of interest charged on the capital outlay from 4 per cent to 7 per cent (ii) interest charged on works outlay during the year on Talcher Thermal Scheme, and (iii) payment of dues to Government of Andhra Pradesh and Hirakud Dam Project Authority.

Miscellaneous-

(x) Famine Relief

0.86 1.42 0.56

The increase in expenditure was mainly on relief works, gratuitous relief, etc., on account of drought in some parts of the State.

STATEMENT No. 2—CAPITAL OUTLAY OUTSIDE THE REVENUE ACCOUNT

Nature of expenditure Expenditure up to 1964-65 Expenditure during 1965-65 Total 1 2 3 4 1 2 3 4 1 2 3 4 1 2 3 4 1 2 3 4 1 2 3 4 1 2 3 4 1 2,66:32 22:11 2,88:43 2.95—Capital Outlay on Schemes of Agricultural mercial 7,26:66 2,11:05 9,37:71 3.96—Capital Outlay on Industrial and Economic Development. 12,69:0(a) 4,37:21 17,06:30 5.99—Capital Outlay on Irrigation, Navigation, Embankment and Drainage Works (Com- Commercial). 13,97:64 4,25:09 18,22:73 7.101—Capital Outlay on Public Works— 15,74:06 7,34:72 23,08:78 8.103—Capital Outlay on Public Works— 15,74:06 7,34:72 23,08:78 (i) Social and Developmental Services 5,87:03 87:51 6,71:45 (iii) Other services 6,55:80	(i) Progressive Capital Outlay to end of 1965-66							
$\begin{tabular}{ c c c c c c c c c c c c c c c c c c c$	Nature of expenditure	up to	during	Total				
1. 94—Capital Outlay on Improvement of Public 2,66·32 22·11 2,88·43 1. 95—Capital Outlay on Schemes of Agricultural 7,26·66 2,11·05 9,37·71 Improvement and Research. 12,69·09(a) 4,37·21 17,06·30 9. 9—Capital Outlay on Multipurpose River 109,95·52 4,39·74 114,35·26 5. 99—Capital Outlay on Irrigation, Navigation, Embankment and Drainage works (Commercial). 13,97·64 4,25·09 18,22·73 6. 100—Capital Outlay on Irrigation, Navigation, Embankment and Drainage Works (Non-Commercial). 5,31·95 1,24·77 6,56·72 7. 101—Capital Outlay on Public Works— (a) Buildings— (b) Administrative Services 3,62·83 1,48·63 5,11·46 (ii) Social and Developmental Services 5,87·03 87·51 6,74·54 (iii) Other services 6,55·80 6,55·80 6,55·80 (c) Miscellaneous 6,55·80 6,55·80 9.109—Capital Outlay on Ports 15,25·83 1,62·48 16,88·31 11. 14-Capital Outlay on Ports 3,67·56(b) 37·45 4,05·01 0.110—Capital Outlay on other works 3,67·56(b) 37·45	1	2	3	4				
Health.2. 95 - Capital Outlay on Schemes of Agricultural Improvement and Research.7,26*662,11*059,37*713. 96 - Capital Outlay on Industrial and Economic Development.12,69 09(a)4,37*2117,06*304. 98 - Capital Outlay on Multipurpose River Schemes.109,95*524,39*74114,35*265. 99 - Capital Outlay on Irrigation, Navigation, Embankment and Drainage works (Com- mercial).13,97*644,25*0918,22*736. 100 - Capital Outlay on Irrigation, Navigation, Embankment and Drainage Works (Non- Commercial).5,31*951,24*776,56*727. 101 - Capital Outlay on Electricity Schemes =15,74*067,34*7223,08*788. 103 - Capital Outlay on Public Works (i) Administrative Services.3,62*831,48*635,11*46(ii) Social and Developmental Services.5,87*0387*516,74*54(iii) Other services6,55*80.6,55*80Communications21,38*353,63*6225,01*97(c) Miscellaneous6,55*80.6,55*80Total.43,97*59(b)7,13*3351,10*929. 109 - Capital Outlay on other works.3,67*56(b)37*454,05*0110. 110 - Capital Outlay on Forests.90*3434*521,24*8613. 124 - Capital Outlay on Forests.90*3434*521,24*8613. 124 - Capital Outlay on Forests90*3434*5214. 125 - Appropriation to the Contingency Fund		(In l	akhs of rupee	s)				
Improvement and Research.3. 96—Capital Outlay on Industrial and Economic $12,69 \cdot 03(a)$ $4,37 \cdot 21$ $17,06 \cdot 30$ Development.4. 98—Capital Outlay on MultipurposeRiver $109,95 \cdot 52$ $4,39 \cdot 74$ $114,35 \cdot 26$ Schemes.5. 99—Capital Outlay on Irrigation, Navigation, Embankment and Drainage works (Com- mercial). $13,97 \cdot 64$ $4,25 \cdot 09$ $18,22 \cdot 73$ $5,31 \cdot 95$ 6. 100—Capital Outlay on Irrigation, Navigation, Embankment and Drainage Works (Non- Commercial). $5,31 \cdot 95$ $1,24 \cdot 77$ $6,56 \cdot 72$ $23,08 \cdot 78$ 7. 101—Capital Outlay on Electricity Schemes = (i) Administrative Services $15,74 \cdot 06$ $7,34 \cdot 72$ $23,08 \cdot 78$ 8. 103—Capital Outlay on Public Works— (i) Administrative Services $3,62 \cdot 83$ $1,48 \cdot 63$ $5,11 \cdot 46$ (ii) Social and Developmental Services $5,87 \cdot 03$ $87 \cdot 51$ $6,74 \cdot 54$ (iii) Other services $6,53 \cdot 58(b)$ $1,13 \cdot 57$ $7,67 \cdot 15$ (b) Communications $21,38 \cdot 35$ $3,63 \cdot 62$ $25,01 \cdot 97$ (c) Miscellaneous $6,55 \cdot 80$ $6,55 \cdot 80$ $6,55 \cdot 80$ Total $43,97 \cdot 59(b)$ $7,13 \cdot 33$ $51,10 \cdot 92$ 9. 109—Capital Outlay on other works $15,25 \cdot 83$ $1,62 \cdot 48$ $16,88 \cdot 31$ 11. 114 — Capital Outlay on Forests $90 \cdot 34$ $34 \cdot 52$ $1,24 \cdot 86$ 13. 124 — Capital Outlay on Forests $90 \cdot 34$ $34 \cdot 52$ $1,24 \cdot 86$ 13. 124 — Capital Outlay on Schemes of Government $91 \cdot 45$ $2,01 \cdot 53$ $2,92 \cdot 98$ 14. 125 — A_{2} or privation to the		2,66.32	22.11	2,88.43				
Development.4. 98 — Capital Outlay on Multipurpose River $109,95\cdot52$ $4,39\cdot74$ $114,35\cdot26$ Schemes. $5. 99 - Capital Outlay on Irrigation, Navigation, Embankment and Drainage works (Commercial).13,97\cdot644,25\cdot0918,22\cdot736. 100 - Capital Outlay on Irrigation, Navigation, Embankment and Drainage Works (Non-Commercial).5,31\cdot951,24\cdot776,56\cdot727. 101 - Capital Outlay on Electricity Schemes15,74\cdot067,34\cdot7223,08\cdot788. 103 - Capital Outlay on Public Works(a) Buildings-(i) Administrative Services3,62\cdot831,48\cdot635,11\cdot46(ii) Social and Developmental Services5,87\cdot0387\cdot516,74\cdot54(iii) Other services6,53\cdot58(b)1,13\cdot577,67\cdot15(b) Communications21,38\cdot353,63\cdot6225,01\cdot97(c) Miscellaneous6,55\cdot806,55\cdot8010. 110 - Capital Outlay on other works3,67\cdot56(b)37\cdot454,05\cdot0110. 110 - Capital Outlay on Ports15,25\cdot831,62\cdot4816,88\cdot3111. 114 - Capital Outlay on Road and Water Trans-1,42\cdot8013\cdot231,56\cdot0312. 119 - Capital Outlay on Forests90\cdot3434\cdot521,24\cdot8613. 124 - Capital Outlay on Schemes of Government91\cdot452,01\cdot532,92\cdot9814. 125 - Apyropriation to the Contingency Fund5,00\cdot00-3,00\cdot002,00\cdot00$		7,26•66	2,11.05	9,37.71				
Schemes.5. 99—Capital Outlay on Irrigation, Navigation, Embankment and Drainage works (Com- mercial).13,97*644,25*0918,22*736. 100—Capital Outlay on Irrigation, Navigation, Embankment and Drainage Works (Non- Commercial).5,31*951,24*776,56*727. 101—Capital Outlay on Electricity Schemes15,74*067,34*7223,08*788. 103—Capital Outlay on Public Works— (a) Buildings— (i) Administrative Services3,62*831,48*635,11*46(ii) Social and Developmental Services5,87*0387*516,74*54(iii) Other services6,53*58(b)1,13*577,67*15(b) Communications21,38*353,63*6225,01*97(c) Miscellaneous6,55*806,55*80Total43,97*59(b)7,13*3351,10*929. 109—Capital Outlay on Ports15,25*831,62*4816,88*3111. 114—Capital Outlay on Ports15,25*831,62*4816,88*3111. 114—Capital Outlay on Forests90*3434*521,24*8613. 124 - Capital Outlay on Schemes of Government91*452,01*532,92*98Trading5,00*00-3,00*002,00*00		12,69 [.] 0 9 (a)	4,37.21	17,06-30				
Embankment and Drainage works (Commercial).6. 100 — Capital Outlay on Irrigation, Navigation, Embankment and Drainage Works (Non-Commercial). $5,31.95$ $1,24.77$ $6,56.72$ 7. 101 — Capital outlay on Electricity Schemes $15,74.06$ $7,34.72$ $23,08.78$ 8. 103 — Capital Outlay on Public Works —(a) Buildings —(i) Administrative Services $3,62.83$ $1,48.63$ $5,11.46$ (ii) Social and Developmental Services $5,87.03$ 87.51 $6,74.54$ (iii) Other services $6,53.58(b)$ $1,13.57$ $7,67.15$ (b) Communications $21,38.35$ $3,63.62$ $25,01.97$ (c) Miscellaneous $6,55.80$ $6,55.80Total43,97.59(b)7,13.3351,10.929. 109 — Capital Outlay on other works3,67.56(b)37.454,05.0110. 110 — Capital Outlay on Ports15,25.831,62.4816,88.3111. 114 — Capital Outlay on Road and Water Transport Schemes.13.231,56.0312. 119 — Capital Outlay on Forests90.3434.521,24.8613. 124 — Capital Outlay on Schemes of Government 91.452,01.532,92.9814. 125 - Appropriation to the Contingency Fund5,00.00-3,00.002,00.00$		109,95•52	4,39•74	114,35-26				
Embankment and Drainage Works (Non- Commercial). 7. 101—Capital outlay on Electricity Schemes •• 15,74*06 7,34*72 23,08*78 8. 103—Capital Outlay on Public Works— (a) Buildings—	Embankment and Drainage works (Com-	13,97•64	4,25.09	18,22.73				
8. 103-Capital Outlay on Public Works- (a) Buildings- (i) Administrative Services 3,62.83 1,48.63 5,11.46 (ii) Social and Developmental Services 5,87.03 87.51 6,74.54 (iii) Other services 6,53.58(b) 1,13.57 7,67.15 (b) Communications 21,38.35 3,63.62 25,01.97 (c) Miscellaneous 6,55.80 6,55.80 Total 43,97.59(b) 7,13.33 51,10.92 9. 109-Capital Outlay on other works 3,67.56(b) 37.45 4,05.01 10. 110 -Capital Outlay on Ports 15,25.83 1,62.48 16,88.31 11. 114 - Capital Outlay on Road and Water Trans- port Schemes. 12. 119 - Capital Outlay on Forests 90.34 34.52 1,24.86 13. 124 - Capital Outlay on Schemes of Government 91.45 2,01.53 2,92.98 Trading. 14. 125 - Appropriation to the Contingency Fund 5,00.00 - 3,00.00 2,00.00	Embankment and Drainage Works (Non-	5,31.95	1,24.77	6,56•72				
(a) Buildings- (i) Administrative Services $3,62\cdot83$ $1,48\cdot63$ $5,11\cdot46$ (ii) Social and Developmental Services $5,87\cdot03$ $87\cdot51$ $6,74\cdot54$ (iii) Other services $6,53\cdot58(b)$ $1,13\cdot57$ $7,67\cdot15$ (b) Communications $21,38\cdot35$ $3,63\cdot62$ $25,01\cdot97$ (c) Miscellaneous $6,55\cdot80$ $6,55\cdot80$ Total $43,97\cdot59(b)$ $7,13\cdot33$ $51,10\cdot92$ 9. 109-Capital Outlay on other works $3,67\cdot56(b)$ $37\cdot45$ $4,05\cdot01$ 10. 110-Capital Outlay on Ports $15,25\cdot83$ $1,62\cdot48$ $16,88\cdot31$ 11. 114- Capital Outlay on Road and Water Trans- port Schemes. 12. 119- Capital Outlay on Forests $90\cdot34$ $34\cdot52$ $1,24\cdot86$ 13. 124 - Capital Outlay on Schemes of Government $91\cdot45$ $2,01\cdot53$ $2,92\cdot98$ Trading. 14. 125 - Appropriation to the Contingency Fund $5,00\cdot00$ $-3,00\cdot00$ $2,00\cdot00$		15,74.06	7,34.72	23,08.78				
(i) Administrative Services $3,62\cdot83$ $1,48\cdot63$ $5,11\cdot46$ (ii) Social and Developmental Services $5,87\cdot03$ $87\cdot51$ $6,74\cdot54$ (iii) Other services $6,53\cdot58(b)$ $1,13\cdot57$ $7,67\cdot15$ (b) Communications $21,38\cdot35$ $3,63\cdot62$ $25,01\cdot97$ (c) Miscellaneous $6,55\cdot80$ $6,55\cdot80$ Total $43,97\cdot59(b)$ $7,13\cdot33$ $51,10\cdot92$ 9. 109—Capital Outlay on other works $3,67\cdot56(b)$ $37\cdot45$ $4,05\cdot01$ 10. 110—Capital Outlay on Ports $15,25\cdot83$ $1,62\cdot48$ $16,88\cdot31$ 11. 114—Capital Outlay on Road and Water Trans- port Schemes. $1,42\cdot80$ $13\cdot23$ $1,56\cdot03$ port Schemes.12. 119—Capital Outlay on Forests $90\cdot34$ $34\cdot52$ $1,24\cdot86$ 13. 124—Capital Outlay on Schemes of Government Trading. $91\cdot45$ $2,01\cdot53$ $2,92\cdot98$ Trading.14. 125—Appropriation to the Contingency Fund $5,00\cdot00$ $-3,00\cdot00$ $2,00\cdot00$	8. 103—Capital Outlay on Public Works—							
(ii) Social and Developmental Services5,87.0387.516,74.54(iii) Other services $=$ 6,53.58(b)1,13.577,67.15(b) Communications $=$ 21,38.353,63.6225,01.97(c) Miscellaneous $=$ 6,55.80 $=$ 6,55.80Total $=$ 43,97.59(b)7,13.3351,10.929. 109—Capital Outlay on other works $=$ 3,67.56(b)37.454,05.0110. 110—Capital Outlay on Ports $=$ 15,25.831,62.4816,88.3111. 114—Capital Outlay on Road and Water Trans- port Schemes.1,42.8013.231,56.0312. 119—Capital Outlay on Forests $=$ 90.3434.521,24.8613. 124—Capital Outlay on Schemes of Government Trading.91.452,01.532,92.9814. 125—Appropriation to the Contingency Fund $=$ 5,00.00 $=$ 3,00.00	(a) Buildings—							
(iii) Other services $6,53\cdot58(b)$ $1,13\cdot57$ $7,67\cdot15$ (b) Communications $21,38\cdot35$ $3,63\cdot62$ $25,01\cdot97$ (c) Miscellaneous $6,55\cdot80$ $6,55\cdot80$ Total $43,97\cdot59(b)$ $7,13\cdot33$ $51,10\cdot92$ 9. 109—Capital Outlay on other works $3,67\cdot56(b)$ $37\cdot45$ $4,05\cdot01$ 10. 110—Capital Outlay on Ports $15,25\cdot83$ $1,62\cdot48$ $16,88\cdot31$ 11. 114—Capital Outlay on Road and Water Transport $1,42\cdot80$ $13\cdot23$ $1,56\cdot03$ 12. 119—Capital Outlay on Forests $90\cdot34$ $34\cdot52$ $1,24\cdot86$ 13. 124 - Capital Outlay on Schemes of Government $91\cdot45$ $2,01\cdot53$ $2,92\cdot98$ 14. 125 - Appropriation to the Contingency Fund $5,00\cdot00$ $-3,00\cdot00$ $2,00\cdot00$	(i) Administrative Services	3,62.83	1,48.63	5,11.46				
(b) Communications $21,38\cdot35$ $3,63\cdot62$ $25,01\cdot97$ (c) Miscellaneous $6,55\cdot80$ $6,55\cdot80$ Total $43,97\cdot59(b)$ $7,13\cdot33$ $51,10\cdot92$ 9. 109—Capital Outlay on other works $3,67\cdot56(b)$ $37\cdot45$ $4,05\cdot01$ 10. 110—Capital Outlay on Ports $15,25\cdot83$ $1,62\cdot48$ $16,88\cdot31$ 11. 114—Capital Outlay on Road and Water Trans- port Schemes. $1,42\cdot80$ $13\cdot23$ $1,56\cdot03$ port Schemes.12. 119—Capital Outlay on Forests $90\cdot34$ $34\cdot52$ $1,24\cdot86$ 13. 124—Capital Outlay on Schemes of Government Trading. $91\cdot45$ $2,01\cdot53$ $2,92\cdot98$ Trading.14. 125—Appropriation to the Contingency Fund $5,00\cdot00$ $-3,00\cdot00$ $2,00\cdot00$	(ii) Social and Developmental Services	5,87.03	87.51	6,74.54				
(c) Miscellaneous $6,55\cdot80$ $6,55\cdot80$ Total $43,97\cdot59(b)$ $7,13\cdot33$ $51,10\cdot92$ 9. 109—Capital Outlay on other works $3,67\cdot56(b)$ $37\cdot45$ $4,05\cdot01$ 10. 110—Capital Outlay on Ports $15,25\cdot83$ $1,62\cdot48$ $16,88\cdot31$ 11. 114—Capital Outlay on Road and Water Trans- port Schemes. $1,42\cdot80$ $13\cdot23$ $1,56\cdot03$ 12. 119—Capital Outlay on Forests $90\cdot34$ $34\cdot52$ $1,24\cdot86$ 13. 124—Capital Outlay on Schemes of Government Trading. $91\cdot45$ $2,01\cdot53$ $2,92\cdot98$ 14. 125—Appropriation to the Contingency Fund $5,00\cdot00$ $-3,00\cdot00$ $2,00\cdot00$	(iii) Other services	6,53·58(b)	1,13.57	7,67.15				
Total $43,97\cdot59(b)$ $7,13\cdot33$ $51,10\cdot92$ 9. 109—Capital Outlay on other works $3,67\cdot56(b)$ $37\cdot45$ $4,05\cdot01$ 10. 110—Capital Outlay on Ports $15,25\cdot83$ $1,62\cdot48$ $16,88\cdot31$ 11. 114—Capital Outlay on Road and Water Transport $1,42\cdot80$ $13\cdot23$ $1,56\cdot03$ 12. 119—Capital Outlay on Forests $90\cdot34$ $34\cdot52$ $1,24\cdot86$ 13. 124—Capital Outlay on Schemes of Government $91\cdot45$ $2,01\cdot53$ $2,92\cdot98$ 14. 125—Appropriation to the Contingency Fund $5,00\cdot00$ $-3,00\cdot00$ $2,00\cdot00$	(b) Communications	21,38-35	3,63.62	25,01.97				
9. 109—Capital Outlay on other works 3,67.56(b) 37.45 4,05.01 10. 110—Capital Outlay on Ports 15,25.83 1,62.48 16,88.31 11. 114—Capital Outlay on Road and Water Transport Schemes. 1,42.80 13.23 1,56.03 12. 119—Capital Outlay on Forests 90.34 34.52 1,24.86 13. 124—Capital Outlay on Schemes of Government Trading. 91.45 2,01.53 2,92.98 14. 125—Appropriation to the Contingency Fund 5,00.00 -3,00.00 2,00.00	(c) Miscellaneous	6,55.80		6,55.80				
10. 110 — Capital Outlay on Ports 15,25*83 1,62*48 16,88*31 11. 114 — Capital Outlay on Road and Water Transport Schemes. 1,42*80 13*23 1,56*03 12. 119 — Capital Outlay on Forests 90*34 34*52 1,24*86 13. 124 — Capital Outlay on Schemes of Government Trading. 91*45 2,01*53 2,92*98 14. 125 — Appropriation to the Contingency Fund 5,00*00 - 3,00*00 2,00*00	Total	43,97·59(b)	7,13.33	51,10.92				
11. 114 - Capital Outlay on Road and Water Transport Schemes. 1,42.80 13.23 1,56.03 12. 119 - Capital Outlay on Forests 90.34 34.52 1,24.86 13. 124 - Capital Outlay on Schemes of Government Trading. 91.45 2,01.53 2,92.98 14. 125 - Appropriation to the Contingency Fund 5,00.00 - 3,00.00 2,00.00	9. 109—Capital Outlay on other works	3,67·56(b)	37.45	4,05-01				
port Schemes.12. 119 - Capital Outlay on Forests 90.34 34.52 $1,24.86$ 13. 124 - Capital Outlay on Schemes of Government 91.45 $2,01.53$ $2,92.98$ Trading $5,00.00$ $-3,00.00$ $2,00.00$	10. 110-Capital Outlay on Ports	15,25.83	1,62.48	16,88.31				
12. 119- Capital Outlay on Forests 90°34 34°52 1,24°86 13. 124 - Capital Outlay on Schemes of Government Trading. 91°45 2,01°53 2,92°98 14. 125 - Appropriation to the Contingency Fund 5,00°00 - 3,00°00 2,00°00		1,42.80	13.23	1,56.03				
Trading. 14. $125 - Appropriation to the Contingency Fund 5,00.00 - 3,00.00 2,00.00$		90.34	34.52	1,24.86				
14. $125 - Appropriation to the Contingency Fund 5,00.00 - 3,00.00 2,00.00$		91.45	2,01.53	2,92.98				
Total 238,76.81 32,57.23 271,34.04	14. 125 - Appropriation to the Contingency Fund	5,00.00	- 3,00*00	2,00.00				
	Total	238,76.81	32,57.23	271,34.04				

(a) Includes Rs. 5.47 lakhs and Rs. 0.38 lakh transferred *pro forma* from "95- A-Capital Outlay on Consumer Co-operatives" and "113-Capital Outlay on Rail-Road Co-ordination Schemes respectively. These heads were abolished from 1st April, 1965.

(b) The total expenditure up to 1964-65 differs from the figures shown in the Accounts for 1964-65 by Rs. 0.02 lakh, owing to corrections made *pro forma* consequent on transfer of capital expenditure representing grants to Panchayat Samitis for Anchal Roads from "103- Capital Outlay on Public Works" to "109- Capital outlay on other works".

Explanatory Notes

1. Capital Outlay on Industrial and Economic Development—The details of Government investments in (i) Statutory Corporations, (ii) Government Companies, (iii) Joint Stock Companies and (iv) Co-operative institutions are given in Statement No. 14 at pages 142 to 161410 Companies in which Government invested Rs. 2695 lakhs are under liquidation and 4 other companies in which Government investments amounted to Rs. 090 lakh have been liquidated; information about the realisation or write off in respect of Government's investment has not been received.

2. Capital Outlay on Multipurpose River Schemes—Of the four Multipurpose Schemes taken up for execution, two, viz., Hirakud Dam Project—Stage-I and Stage-II have been completed and the Capital invested on the two projects up to 1965-66 amounted to Rs. 86.54 crores. The financial results of the projects for 1965-66 indicate that the net loss on the working of the Schemes during the year was Rs. 1.79 crores (after meeting interest charges on capital outlay) which works out to 2.06 per cent of the total capital outlay. A more detailed account showing the Financial results of these Projects and other irrigation works is given in Statement No. 3 (i) at pages 22-23.

3. Capital Outlay on Electricity Scheme:—The final allocation of Capital Outlay between the Orissa State Electricity Board formed with effect from 1st March, 1961 and the State Government has not yet been made. Capital Outlay to the extent of Rs. 16,72.36 lakhs, incurred by Government up to 1961-62 has been transferred provisionally to the Board as Ioan during 1964-65.

4. The pro forma accounts for the year 1965-66 relating to Tractor Hiring Scheme, Titilagarh Tannery, Boudh Tannery, Manufacture of Raniganj Tiles and Cold Storage Plant (for[1965), State Transport Service, and Schemes of Government Trading, the expenditure on which is shown under serial numbers 2, 3, 11 and 13, respectively, have not yet been prepared by the Departments (October, 1966).

[yeag

A summary of the financial results of the working of the departmentally managed Government undertakings as disclosed by the latest available *pro forma* Accounts is given below :---

Name of the concern	Major head under which accounted for			(+) or oss ()	Percentage of profit or loss in relation to capital employed
1	2	3	4	5	6
			(In la	khs of R	upees)
(1) Government Leather Industries-cum-, Tannery, Titla- garh.	35—Industries/ 96—Capital Outlay on Industrial and economic deve- lopment.	1952-64	4.35	+0.23	5-29
(2) Government Tannery,	Ditto	1964-65	3.23	+0.21	6.50
(3) Government Rani- ganj Pattern Tile	Ditto	1964-65	1.55	-0.06	3.87
(4) Government Tile Factory, Kendra-	Ditto	1964-65	1.28	+0.03	2.34
(5) Government Tile Factory, Pani- koili.	Ditto	1964-65	1.22	0 ·01	0.82
(6) Government Shoe Factory, Cuttack.	35—Industries/ XXIX—Industries.	1964-65	1.63	+0.33	20.25
(7) Production Centre for Development	Ditto	1965-66	4.01	-0.45	11-22
of Ceramic Indus- try, Cuttack.					
(8) Cold Storage Plant	31—Agriculture/ 96—Capital Out- lay on Industrial	1963	10-94	+0.80	7.31
	and Economic Development.	- 198- 1911			
(9) Scheme for Land Reclamation and hiring of Tractors.	31—Agriculture/ 95—Capital Outlay on Schemes of Agricultural im- provement and Research/XXV—	1964-65	13.82	—1·07	7.74
(10) State Transport	Agriculture. 114—Capital Outlay	1962-63	1,22.39	+27.9	22.87
Service.	on Road and Water Transport Schemes/XLIII— Road and water			1-1-2	
	Transport Schem- es/57—Road and Water Transport				
(11) Grain Purchase Scheme.	Schemes. 71—Miscellaneous/ 124—Capital out- lay on Schemes of	1963-64	2,95.56	₩ —2·03	0-69
	G o v e r n m en t Trading.				
(12) Grain Supply Scheme.	Ditto	1962-63	1,59.90	+0.4	6 C+23
(13) Cloth and Yarn Purchase Scheme.	Ditto	1562-63	11.52	+0.0	06 0-52
14) Scheme for Trading in Iron Ore through Para-	124—Capital Outlay on Schemes of Government Trad-	1961-62	26.71	+0.7	1 2.66
deep Port.	ing.				

STATEMENT No. 2—CAPITAL OUTLAY OUTSIDE THE REVENUE ACCOUNT—concld•

(ii) Revenue Expenditure temporarily capitalised Amount Amount written Amount						
Major Head		alised	back to Revenue		cutstand- ing to be	
Major Head	During [*] 1965-66	To end of 1965-66	During 1965-66	To end of 1965-66		
1	2	3	4	5	6	
1. 94—Capital Outlay on Improve- ment of Public Health—		(In la	akhs of ru	ipees)		
Grants for Municipal Water Supply and Drainage Scheme.	35-45	3,36.43	13.35	48.00	2,88.43	
Total	35-45	3,36.43	13.35	48 · C0	2,88.43	
2. 98—Capital Outlay on Multi- purpose River Schemes—						
(i) Hirakud Dam Project— Stage-I—						
Capitalised Interest	••	16,23.84			16,23.84	
(ii) Hirakud Subsidiary Power House Project—						
Capitalised Interest		16-97	-	-	16.97	
Total 👝		16,40.81	-	-	16,40.81	
3. 103-Capital Outlay on Public Works-				A		
Grants to Municipalities and Notified Area Committees for improvement of Roads.	••	38·17(a)	3.13	11.68	26.49	
Total 🗕		38-17(a)	3-13	11.68	26.49	
4. 109—Capital Outlay on Other works.						
 (i) Grants to Zilla Parishads and Panchayat Samitis for Development of Rural Communications. 		17.59		-	17 ·9 9	
 (ii) Grants to Grama Panchayats for construction and repair of Grair golas. 	••	5.46	••		5·46 •	
(iii) Grants for construction of Panchayat Bhawans at District Headquarters.		3.36	••		3•36	
(iv) Grants to Panchayat Samitis for Anchal Road communications.	5.63	15·25(a)	••	•	15.25	
Total	5.63	42.06(a)			42.06	
Grand Total	41.08	20,57.4	7 16.48	59.68	19,97.79	

(ii) Revenue Expenditure temporarily capitalised

(a) Rs. 0.02 lakh representing grants to Panchayat Samitis for Anchal Roads has been transferred pro forma to "109-Capital outlay on other works" from "103-Capital outlay on Public Works"

Explanatory Notes

1. 94—Capital Outlay on Improvement of Public Health—Grants for Municipal Water supply and Drainage Scheme – According to the orders issued by Government, two-thirds of the expenditure on Grants-in-aid to local bodies temporarily capitalised is to be written back to Revenue Account under the head '30 – Public Health' in twelve years beginning from 1960-61 and the balance one-third is to be treated as loan to the local bodies. The question of transfer of one-third of the capitalised expenditure to state loan accounts is under correspondence with the authorities concerned.

2. (i) Hirakud Dam Project – Stage—I—The interest charges on loans obtained from the Government of India for the construction of the Project were paid annually by transferring these to the capital from out of fresh loans obtained for the purpose since 1948-49 upto the completion of the Project in 1959-60. The revenue account of this project was opened from 1st April, 1960. It has been decided by Government (August, 1965) that as no surplus revenue has been derived from the Project and as there is also no hope of getting any surplus revenue from the Project, the capitalised interest charges may not be written back to revenue.

(ii) Hirakud Subsidiary Power House Project—Stage—II—The interest charges charged to this project represent the amount of interest allocated to works pertaining to Stage—II of the project before it was taken up as an independent project. The revenue account of this project was opened from the 1st April, 1964. It has been decided by Government(August, 1965) that as there is no hope of getting any surplus revenue from the project, the capitalised interest charges may not be written back to revenue.

3. 103—Capital Outlay on Public Works—Grants to Municipalities and Notified Area Committees for improvement of Roads—According to the orders issued by Government, the expenditure is to be written back to revenue under the head, "50—Public Works" over a period of 12 years from 1960-61.

4. 109—Capital Outlay on Other Works—Grants to Zilla Parishads and Panchayat Samitis—The terms and conditions for the write back of the expenditure to revenue account have not been decided so far (October, 1966).

	Direct Capital Outlay		Revenue Receipts during 1965-66		
Name of the Project	During 1965-66	To end of 1965-66	Direct Revenue (Public Works) Receipts	Indirect Receipts	Total Revenue Receipts
I I	2	3	4	5	6
				(In Lakhs
A-Irrigation Works					
Unproductive—					
- Orissa Canal Project		2,70.44	38.23		38.23
Rushikulya System	and the	51.87	1.61		1.61
Productive-		- and			
Hirakud Dam Project-Stages I & II.	9·01	86,53.99	2,36.68	•••	2,36.68
Total	—9·01	89,76.30	2,76.52	*•	2,76.52

STATEMENT No.3(i)-FINANCIAL RESULTS OF IRRIGATION WORKS

Explanatory Notes

1. The net loss expressed as a percentage of the Capital Outlay to the end of 1965-66 451-94 as against 2.27 in the preceding year. The decrease in loss is due to increase in revenue beceipts. The percentage will decrease in respect of Hirakud Dam Project, if a part of the expenditure on Dam and appurtenant works is allocated to Flood control for which decision of Government is awaited.

The irrigation works of the State which have been declared as commercial undertakings consist of three completed projects mentioned above and eleven other major and medium irrigation projects under execution.

2. Arrears in collection of water rates—The total arrears on account of water rates to end of March, 1966 in respect of areas (other than the area under the irrigable command of Hirakud Dam Project), for which assessments were made amounted to Rs. 2.98 lakhs; arrears are outstanding from 1948-49. An amount of Rs. 1.54 lakhs pertains to the period 1948-49 to 1961-62.

3. Non-assessment of betterment levy and water rates—Irrigation facilities have been provided for 5.00 lakhs acres of cultivated irrigated area against an irrigation potential of 6 lakhs acres created by Hirakud Dam Project. No legislation has yet been passed for levy of betterment charges.

4. Productive and Un-productive works—Works in the Irrigation department are classified as "productive" or "un-productive" according as the net revenue (gross revenue less working expenses) derived from each work on the expiry of ten years from the date of closure of the construction estimate covers or does not cover the prescribed annual interest charges on the capital invested.

FOR WHICH CAPITAL AND REVENUE ACCOUNTS ARE KEPT

Direct	Net Rev before meetin		Interest on	Net profit (+) or loss () after meeting interest		
working Surplus of Rate per Capital expenses Revenue cent on during over Capital 1965-66 expendi- Outlay to ture (+) or end of the excess of year expenditure 1965-66 over revenue ()			Surplus of Revenue over Expendi- ture (+) or excess of expenditure over revenue ()	Rate per cent on Capital outlay to end of the year 1965-66		
7	8	9	10	. 11	12	
of rupees)					1 10 143 1 4 4	
20.45	+17.78	+6.57	s•04	. +8.74	+3.23	
4 ·20	2.59	-4.99	1.82	<u>-4</u> ·41	8.50	
1,00-66	+1,36.02	+1.57	3,14.62	-1,78.60	2.06	
1,25-31	+1,51+21	+1.68	3,25.48	—1,74·27	—1·94	

The productivity test involves certain *pro forma* adjustments which do not appear in the regular Government accounts. If a work classed as "Productive" fails to yield the prescribed return for three successive years, it is transferred to "Unproductive" class. Similarly, if a work classed as "Unproductive" succeeds in yielding for three successive years the prescribed return (4 per cent on power and 3 per cent on Irrigation for Hirakud Dam Project—Stage I₃ 4 per cent for Orissa Canal Project and Rushikulya System; no separate rate has been fixed for Hirakud Dam Project—Stage II), it is transferred to the "Productive" class.

The Hirakud Dam Project—Stage I which was being classified as "Unproductive" from the year 1961-62, was transferred to the "Productive" class during the year 1964-65. The Stage II of the Project has been classified as "Productive" from the year 1964-65.

A Contraction of the second second

(a) F (a) the set of all of a set of

(ii) FINANCIAL RESULTS OF ELECTRICITY SCHEMES

With the formation of the Orissa State Electricity Board with effect from the 1st March, 1961, all the completed transmission and distribution systems have been transferred to the control of the Board. The Board has also been given the responsibility of new connections and construction of transmission lines throughout the State. The allocation of assets and liabilities pertaining to the schemes concerned between the Board and the Government has not been finalised so far. Capital expenditure to the extent of Rs. 16.72 crores was transferred to the Orissa State Electricity Board provisionally during 1964-65 and has been treated as loan to the Board.

Government have declared in November, 1965 a further sum of Rs. 0.73 crore representing expenditure on capital account as loan to the Orissa State Electricity Board. The *Proforma* corrections effecting the transfer of the capital expenditure as loan have not been made owing to non-receipt of full particulars from Government (December, 1966).

Government undertook the execution of Talcher Thermal Scheme and Talcher Utilisation Scheme in 1960-61 and 1961-62 respectively. Talcher Thermal Scheme is still under construction and the interest charges on the scheme are being met from revenue.

Besides, Government had undertaken the Machkund Hydro-Electric (Joint) Scheme in 1944 jointly with the Government of Andhra Pradesh with equal rights. Subsequently, it was decided that Government of Orissa should transfer 20 per cent of its rights to the Government of Andhra Pradesh for a period of 99 years in lieu of which the latter should pay compensation to the former according to the terms and conditions agreed upon. During the construction period, Orissa and Andhra Pradesh are to bear 30 per cent and 70 per cent respectively of the capital expenditure, each bearing interest charges on the capital provided by it during the year.

The capital invested by the Government of Orissa to the end of 1958-59 was Rs. 4,62.64 lakhs. Debits raised by the Government of Andhra Pradesh for Rs. 75.75 lakhs representing Orissa's share (30 per cent) of the capital expenditure during 1959-60 to 1965-66 have not yet been accepted by the Government of Orissa as it is held by the Government of Orissa that the expenditure on the project exceeded the estimated amount, the conditions whereof are not known to them, and that the decision of the Government of Andhra Pradesh to raise the height of Jalput Dam was taken unilaterally, and therefore, the Government of Orissa could not assume responsibility for financing any additional expenditure thereof. The receipts and working expenses of Machkund Hydro-Electric (Joint) Scheme during the year 1965-66 were Rs. 97.41 lakhs and Rs. 35.39 lakhs (excluding interest on capital outlay) respectively as against Rs. 30.10 lakhs and Rs. 3.84 lakhs in the year 1964-65.

The gross receipts on account of sale of power and miscellaneous revenue were Rs. 1,58.85 lakhs during 1965-66 as against the working expenses of Rs. 66.35 lakhs (exclusive of interest charges on capital provided by Government). The gross receipts from the schemes retained by Government and the working expenses exclusive of interest on capital creditable to Government to end of 1965-66 amounted to Rs. 4,38.48 lakhs and Rs. 1,11.03 lakhs respectively. The progressive direct capital outlay on Electricity Schemes up to the end of 1965-66 amounted to Rs. 23,31.66 lakhs.

STATEMENT No. 4—DEBT POSITION (1) Statement of Borrowings

Nature of Borrowing	Amount on 1st April, 1965	Receipt during the year	Re- payment during the year	Amount on 31st March, 1966	Net increase (+) or decrease ()
1	2	3	4	5	6
		(In cr	ores of rupee	s)	
-Public Debt—					
Permanent Debt .	. 28.17	8.70	5	36.93(6)	+8.76
Floating Debt	. 1.20	16.7	1 14.31	3.60	+2.40
Loans from the Central Govern	- 2,26.68(a)	56-10	5 17.47	2,65.37	+38.69
Other loans ,	. 5.12	1.97	0.26	6.83	+1.71
Total-Public Debt .	. 2,61·17(a)	83.60	32.04	3,12.73	+51.56
II—Unfunded Debt .	. 6.83	2.14	4 0.67	8.30	+1.47
Grand Total .	. 2,68·00(a)	85.74	32.71	3,21.03	+53.03

No law has been passed by the Legislature of the State under the provisions of Article. 293 of the Constitution laying down the limit within which Government may borrow on the security of the Consolidated Fund of the State.

Further details of debt and other interest-bearing obligations are given in Statement No. 17 at pages 186 to 191.

Explanatory Notes

(1) Total Debt—The indebtedness of the State Government increased by Rs. 53.03 crores during 1965-66 to Rs. 3,21.03 crores.

The increase was mainly due to-

I--

- (i) Floating of 4³/₄ per cent Orissa Government Loan, 1976 (Rs. 8-76 crores) (raised during 1964-65 but transferred to permanent Debt on issue of scrips during 1965-66);
- (ii) Special Ways and Means Advances from the Reserve Bank of India (Rs. 1.40 crores) and increase in cash credit Advance from State Bank of India (Rs. 1.00 crore);
- (a) Includes Rs. 0.04 crore corrected *pro forma* due to loans advanced by Government of India to Private Bodies for construction of hostels of Engineering Schools transferred to the control of State Government *vide* footnote (b) on page 166.
- (b) Excludes the unadjusted amount of Rs. 8:29 erores being receipts on account of 5½ per cent Orissa Government Looin, 1977 raised during the year and Rs. 0.07 crore being the unadjusted amount of Ioans raised in the previous years lying under "T—Deposits and Advances— Civil Deposits" pending transfer to this head on issue of scrips.

- (iii) Increase in loans from Central Government mainly for (a) loans for financing expenditure on Development Schemes (Rs. 29.96 crores), (b) loans for Small Savings collection Scheme (Rs. 2.13 crores), loans for Minor Irrigation Works (Rs. 1.90 crores) and loans for Paradeep Port Project (Rs. 1.69 crores);
- (iv) Increase in loans from the Life Insurance Corporation of India for Housing Schemes (Rs. 1.11 crores); and
- (v) Increase in General Provident Fund balances of Government servants (Rs. 1.47 crores).

The total repayment of debt during the year was Rs. 32.04 crores. A sum of Rs. 0.26 crore equal to the repayment made in respect of loans taken from autonomous bodies such as Reserve Bank of India, National Co-operative Development Corporation and Life Insurance Corporation was charged on the revenue account. Since, however, there occurred a deficit of Rs. 10.92 crores on revenue account, the entire repayment of the debt was in effect made from borrowed funds.

(2) Permanent Debt—This category covers long term loans raised from the open market to finance certain projects. The amounts of Rs. 8.29 crores being 5½ per cent Orissa Government Loan, 1977 raised during 1965-66 and Rs. 0.07 crore being balance of loans raised during previous years are lying unadjusted under "T—Deposits and Advances—Civil Deposits" at the end of the year 1965-66 to be eventually transferred to this head on issue of scrips.

Full particulars of the outstanding loans amounting to Rs. 36.93 crores under this head will be found in Statement No. 17 at pages 186 to 187.

Arrangements for amortisation—In accordance with the notification inviting applications for the open market loans raised by Government, the following provisions for the amortisation of each loan are being made annually beginning with the financial year immediately following in which the loan is raised—

(a) Depreciation Reserve Fund—A sum equal to $1\frac{1}{2}$ per cent of total nominal amount of the loans is set apart annually to form a Depreciation Fund for purchasing the securities of the loans for cancellation.

(b) Sinking Fund—In addition to the annual contributions to the respective Depreciation Funds, an annual contribution is made to the Sinking Fund for amortisation of the loans at such rates as Government may decide from time to time.

, 1	Amount on 1st April, 1965 2	Additions during the year 3	With- drawals during the year 4	Amount on 31st March, 1966 5
	(1	In lakhs of rug	bees)	
Depreciation Fund	 1,71.38	55.47		2,26.85
Sinking Fund	 13,91.09	4,16.95	2.81	18,05.23
Total	 15,62.47	4,72.42	2.81	20,32.08

The balances in the funds at the commencement and to end of 1965-66 are given below:—

An amount of Rs. 8,64.51 lakhs out of the total balance in the funds has been invested in different securities; of this a sum of Rs. 43.05 lakhs has been invested in Government's own securities. The details of the balance amount are given below:—

Particulars of Securities	Amount	
	(In lakhs c	of rupees)
Government of Gujarat		1,39.75
Government of Madhya Pradesh	••	84.53
Government of West Bengal		76.59
Government of India		68.24
Government of Maharastra		55.00
Government of Bihar		46.67
Government of Assam		34.82
Government of Madras	1. 1.	34.15
Government of Uttar Pradesh		28.70
Government of Andhra Pradesh		22.11
Government of Mysore		8.28
State Electricity Board, Orissa		2,03.69
State Electricity Board, Andhra Pradesh		5.00
Ahmedabad Municipal Corporation		5.00
State Electricity Board, West Bengal		4.99
State Co-operative Land Mortgage Bank, Orissa		2.94
State Electricity Board, Bihar		1.00
Total		8.21.46

The withdrawal of Rs. 2.81 lakhs from the Sinking Fund during the year represents loss incurred on realisation of securities.

The Annexure to Statement No. 19 (at pages 216 to 219) of this compilation shows further particulars of the contributions from the State Revenues to the Depreciation Fund, Sinking Fund and the investments from out of the accumulations in the Sinking Fund Account of the respective loans.

(3) Floating Debt—The balance of Rs. 1.20 crores on the 1st April, 1965 represents the Ways and Means Advances from the Reserve Bank of India (Rs. 0.20 crore) which was repaid in July, 1965 and cash credit accommodation from the State Bank of India (Rs. 1 crore) which was not repaid during 1965-66. Ways and Means advances to the extent of Rs. 15.71 crores were availed of by the Government of Orissa during 1965-66 from the Reserve Bank of India and Rs. 1.60 crores (normal advance Rs. 0.20 crore and special advance Rs. 1.40 crores) was outstanding on this account for repayment at the end of the year. Further cash credit advance of rupees one crore was taken by the Government of Orissa from the State Bank of India during 1965-66 and the total cash credit advance outstanding for repayment at the end of 1965-66 amounted to Rs. 2 crores.

(4) Loans from the Central Government— A statement of loans taken by the State Government is given in Statement No. 17 at pages 186 to 189.

The Government of Orissa have made amortisation arrangements for repayment of loan taken from the Central Government for Industrial Housing Scheme. In accordance with the accounting procedure laid down by Government, an amount equivalent to the actual recoveries made from the industrialists is transferred to the Sinking Fund. The balance in the Sinking Fund for the amortisation of this loan at the end of 1965-66 amounted to Rs. 10-11 lakhs of which Rs. 9-18 lakhs stood invested in the securities of Government of India; the particulars are given in the Annexure to the Statement No. 19. The repayment of all other borrowings are made by the State Government from fresh borrowings.

The revised terms decided by the Government of India in August, 1959 for repayment of Relief and Rehabilitation loans have been accepted by the State Government. The State Government, are, however, paying to the Government of India only the sums actually realised from the displaced persons in lump sum. Sums of Rs. 0.64 crore on account of principal and Rs. 0.16 crore on account of interest remained outstanding towards repayment on this account on the 31st March, 1966 according to original terms and conditions. Repayment of Principal to the extent of Rs. 0.12 lakh was made during the year; no part of the interest was repaid.

In June, 1964. Government of India decided that the State Government would be absolved of their responsibility to share any portion of losses on the loans granted to the displaced persons from East Pakistan prior to 31st March, 1964 (other than the loans granted to displaced persons migrating after 31st December, 1963). Losses to be remitted on this account have not been worked out by the State Government.

Repayments of instalments of principal and interest could not be arranged in respect of loans for Development of Handloom Industry, Conversion of Handloom into Powerlooms, Small Scale and Cottage Industries, etc., involving a total amount of Rs. 0.90 crore due to non-receipt of details of utilisation and break-up of figures from the State Government. The terms and conditions of these loans depended on the particular schemes for which the loans had been utilised.

An aggregate amount of Rs. 27.28 crores was received by State Government during 1965-66 as Ways and Means Advance for Plan Schemes of which Rs. 23.92 crores was adjusted as loan and Rs. 3.36 crores as grant. The loan has been included in the total amount of Rs. 56.16 crores received during 1965-66.

(5) Other Loans—Particulars of outstanding loans will be found in Statement No. 17 at pages 190 to 191.

(6) Unfunded Debt—This item comprises of the Provident Fund balances of Government servants.

(ii) Other Obligations

In addition to the statement of Borrowings given at page 25, the following also constitute the liability of the State Government. These relate to balances at the credit of earmarked and other funds as also certain deposits, to the extent of which they have not been invested but are merged with general balance of Government. The amount of such liability **a**t the end of 1965-66 stood at Rs. 44:31 crores, as indicated below; further details are given in Statement Nos. 16 and 19.

Nature of obligations	Amount on 1st April, 1965	Receipts during the year	Repay- ments during the year	Balance on 31st March, 1966	Net increase (+) or decrease () during the year	
· 1	2	3	4	5	6	
	(In crores of rupees)					
Interest bearing obligations, such as Deposit of Depreciation Reserve Funds of Commercial Undertakings.	3.00	0.60	0.23	3.37	+0.37	
Non-interest bearing obligations, such as Deposits of Local Funds, Civil Deposits and other ear- marked funds,		55-15	53-27	40.94	+1.88	
Total	42.06	55.75	53.50	44.31	+2.25	

(iii) Service of Debt

(a) Interest on Debt and other obligations—The outstanding gross debt and other obligations and the total net amount met from revenue during the years 1964-65 and 1965-66 on account of interest charges thereon were as shown below:—

	1904-05	1909-00	or decrease —
	(In la	khs of rup	ees)
bt and other obli-	310,06·66(a)	365,34.74	+55,28.08
Government—	•		
Governancia			

1964-65

1965-66

Net

increase (1)

(a) On Public Debt and unfunded debt.	9,34.75	11,84.63	+2,49.88
(b) On Other Obligations	12.29	12.41	+0.15
(c) Miscellaneous	8.69	4.39	-4·30
Total	9,55.73	12,01.43	+2,45.70

(a) Includes Rs. 4.45 lakhs corrected pro forma vide footnote (b) on Page 166.

Outstanding gross det

(1) Interest paid by

gations.

writing and the second s	1964-65	1965-66	Net increase (+) or decrease ()
and a standard and a standard and a	(In	lakhs of r	upees)
(2) Deduct—			
(a) Interest received on loans and advances given by Government.	1,18.38	1,92.39	+74.01
(b) Interest realised on investment of cash balances.	9.82	3.35	-6.47
(c) Interest paid on amount of Compensation on abolition of Zamindari system eventually met from Zamindari Abolition Fund.	8.69	4.39	4·30 ·
(3) Net amount of interest charges	8,18.84	10,01.30	+1,82.46
Percentage of gross interest [item (1)] to total revenue receipts.	12.7	14.9	••
Percentage of net interest [item (3)] to total revenue receipts.	10.9	12.4	•••

The gross interest charges paid during the year 1965-66 work out to 26 per cent of the Revenues of the State excluding grants from the Government of India. The net interest charges during the year work out to 21 per cent of the total Revenues excluding the grants from the Government of India.

There were in addition certain other receipts and adjustments totalling Rs. 7,61¹⁵ lakhs, such as interest received from commercial departments, interest on arrears of revenue, interest on irrigation capital outlay incurred before 1st April, 1937 and miscellaneous receipts. If these are also taken into account, the net burden of interest on the revenues will be Rs 2,40¹⁵ lakhs working out to 3 per cent of the total revenues.

Government also received during the year a sum of Rs. 4.92 lakhs by way of dividends on investments in their Commercial Undertakings, etc. These investments had been made mainly out of borrowed funds.

(b) Appropriation for Reduction or Avoidance of Debt-

and superior		1964-65		Net increase (+) or decrease (-)
		(In la	akhs of ru	pees)
(i) Contribution to Sinking	Funds	3,61.02	4,46.82	+85.80
(ii) Other Appropriations		19.38	25.54	+6.16
Total	••	3,80.40	4,72.36	+91.96

30

STATEMENT No. 5-LOANS AND ADVANCES BY STATE GOVERNMENT

(i) Statement of Loans and Advances

Categories of Loans and Advances	Amount out- standing on 1st April, 1965	Amount paid during the year	Amount repaid during the year	Amount out- standing on 31st March, 1966	Net addition during the year
1 I	2	3	4	5	6
		(In c	rores of ru	pees)	
Loans to Local Funds, Private Parties, etc.—					
Loans to Municipalities	0.42	0.01	0.02	0.41	-0.01
Loans to District and other Local Fund Committees.	1.22	0.09	0.12	1.52	0.03
Loans to Landholders and Other Notabilities.	(a)	0.01	(<i>b</i>)	0.01	0.01
Advances to Cultivators	2.75	0.79	0.30	3.24	0.49
Advances under Special Laws	0.77	0.02	(c)	0•82	0.05
A lvances to Displaced Persons	1.13		0.01	1.12	0.01
Loans and Advances under Community Development Programme.	0.82	0.12	0.10	0-92	0.02
Miscellaneous Loans and Advances.	25.65	9.15	1.90	32.90	7 • 25
Loans to Government servants					
House Building Advance	0.23	0.12	0.03	0.35	0.12
Advances for purchase of Motor Conveyances.	0.25	0.15	0.11	0.56	0.01
Advances for purchase of other conveyances.	0.04	0.05	0.02	0.04	••
Total	33.66	10.57	2.64	41•59	7.93

A detailed account is given in Statement No. 18 at pages 192 to 209.

(a) Rs. 28,000 only.

(b) Rs. 14,422 only.

(c) Rs. 26,852 has been repaid during the year.

(ii) Recoveries in arrears—The amount of recoveries in arrears in respect of loans, the detailed accounts of which are maintained by the departmental officers, have not been furnished to Audit (October, 1966) except in the case of six Departments. The information received is detailed below:—

		Amount overdue		
		Principal (In lakhs	Interest of rupees)	
Miscellaneous Loans and Advances-	-0.			
Industrial Development Corpora Orissa School of Mining Enginee	tion . ring	5·00 62·75	12.85	
Tribal Co-operative Societies		0.68		
Orissa State Electricity Board			1,22.43(a)	
Co-operative Institutions		16.96	18.90	
Total		85·39	1,54.18	

N

In respect of loans and advances paid to Municipalities, Local Funds, etc., the detailed accounts of which are kept in the Accounts Office, an amount of Rs. 1,79.83 lakhs was outstanding for recovery at the close of the year 1965-66, as indicated below:—

	Amount	
	Principal (In lakhs)	Interest of rupees)
Loans to Municipalities	8.30	8.03
Loans to District Board and other Local Fund Committees.	1,15.59	23-27
Loans to Land Holders and other Notabili- ties.	0.14	0:06
Loans under State-aid to Industries Act	14.47	8.99
Advances to Government servants	0.67	0.31
Total	1,39.17	. 40.66

Yearwise analysis of overdue principal and interest in respect of the loans and advances mentioned above is indicated below:—

		Amount		
		Principal (In lakhs o	Interet of rupees)	
1959-60 and earlier years		1,19.30	26.25	
1960-61		6.37	3.84	
1961-62		2.97	2.48	
1962-63		2.84	2.73	
1963-64		5.10	3.02	
1964-65	/	0.71	1.07	
1965-66	2.	1.88	1.27	
Total		1,39.17	40.66	

(a) Represents interest for the years 1964-65 (part) and 1965-66 on loan (Rs. 19,98-19 lakhs) given to the Orissa State Electricity Board.

STATEMENT No. 6-GUARANTEES GIVEN BY THE GO-VERNMENT IN RESPECT OF LOANS, ETC., RAISED BY STATUTORY CORPORATIONS, LOCAL BODIES AND OTHER INSTITUTIONS

actud n

	M a x i m u m amount of gua- rantee for which G o v e r n ment have entered into agreements.	Amount actu ally covered by guarantee as of 31st March, 1966.
1	2	3
	(In lakhs	of rupees)
orking Capital raised by Statu- y Corporations and dividends reon.	1,00.00	1,00.00
ans, debentures, bonds, etc., ised by—		
tion/One Statutory Board.	8,24.21	8,24.21
Eighteen Government Compa- nies.	6,87.59	6,73.50
Five Joint Stock Companies	1,79.75	1,02*30
Twentynine Co-operative Banks and Institutions.	s 13,64 [.] 93	12,62.11
Swo Panchayat Samiti Industri	es 19•36	19.36
One Municipality	4.91	4.66
Total	31,80.75	29,86.14

(i) We tory the

(ii) Lo rai

(a)

(b) E

(c) F (d) T

(t) T (f) O

In order to fulfil the guarantee in respect of payment of minimum dividend on the capital of the Orissa State Financial Corporation, Government have paid a sum of Rs. 6.12 lakhs upto 31st March, 1966, since the Corporation was set up in 1957-58. The amount paid by the Government in this regard during 1965-66 was Rs. 0.70 lakh.

No law has been passed by the Legislature of the State under the provisions of Article 293 of the Constitution laying down the limits within which the Government may give guarantees on the security of the Consolidated Fund of the State.

Government guaranteed the repayment of loans, etc., raised by the various Institutions and in consideration thereof they were to pay to Government guarantee commission at rates varying between 1 to 1 per cent of the outstanding guarantee (except in case of Co-operative Institutions). Some Institutions have defaulted in the payment of guarantee commission. The extent of such default according to the information furnished by the departmental officers has been mentioned in column 4 of the detailed statement below.

Name of the public or other body on whose behalf guarantee has been given and brief nature of the guarantee	Maximum amount of guarantee for which Govern- ment have entered into agreements	Amount actually covered by guarantee as on 31st March, 1966	Remarks
1	2	3	4

(In lakhs of rupees)

A—STATUTORY CORPORA-TIONS AND BOARDS—

- (a) Guarantee for the repayment of the capital raised by the Orissa State Financial Corporation and for payment of minimum dividend at 3.5 per cent on initial share capital of Rs. 50 lakhs and at 4 per cent on the additional capital of Rs. 50 lakhs.
- (b) Guarantee under section 7(i) of State Financial Corporation Act, 1951 for repayment of loan raised by the Orissa State Financial Corporation by floating of 5 per cent Bonds redeemable in 1976.
- (c) Guarantee for repayment of loan raised by the Orissa State Electricity Board from the public for financing the capital expenditure of the Board.
- Total—Statutory Corporations/Boards.

1,00.00

1,00.00 The State Government paid Rs. 6.12 lakhs up to 31st March, 1966 as subvention for p a y m e n t of guaranteed dividend; the amount payable in this regard d u ri n g 1965-66 was Rs. 1.61 lakhs.

50.00

50.00

7,74.21 7,74.21

9,24.21 9,24.21

34

Name of the public or other body on whose behalf guarantee has been given and brief nature of the guarantee

1

Maximum	A
amount of	ac
guarantee	c
for which	
Government	gua
have	as c
entered	M
into	1
agreements	

2

mount ctually overed by arantee on 31st arch. 966

3

0.10

Remarks

4

300*

Rs.

(In lakhs of rupees)

B-GOVERNMENT COMPANIES-

- (a) Guarantee given to the Orissa State Financial Corporation, the State Bank of India, the United Bank of India, the United Commercial Bank, Ltd., and the Punjab National Bank, Ltd., for repayment of loans advanced to and cash credit arrangements made to meet the working capital requirements of-
 - (i) The Madhusudan inter 1 Cha Ladar

*Represents outstanding guarantee Commission.

tries, Ltd.			
(ii) The Cuttack Iron and Steel Products, Ltd.	0.20	0.20	and the
(iii) The Spark Battery Manufacturing Company, Ltd.	1.00	0.20	
(iv) The Kalinga Foundry, Ltd.	8.00	8.00	Rs. 7,599*
(v) The Balanga Iron Works, Ltd.	1.00	1.00	Rs. 2,000*
(vi) The Rourkela Fabrication, Ltd.	1.00	1.00	Rs. 1,716*
(vii) The Kalinga Steel and Wire Products, Ltd.	0*25	0.22	Rs. 250*

0.10

Name of the public or other body on whose behalf guarantee has been given and brief nature of the guarantee	Maximum aniount of guarantee for which Go vernment have entered into agreements	Amount actually covered by guarantee as on 31st March, 1966	Remarks
1	2	3	4
	(In lakhs o	f rupees)	
(viii) The Orissa Con- crete Products, Ltd.	0.75	0.75	and the second
(ix) The Jagannath C h e m i c a l and Pharmaceut i c a l Works, Ltd.	1.00	0.20	Rs. 1,500*
(x) The Orissa Sports Manufactures and Fabricators, Ltd.	0.20	0.20	Rs. 1,500*
(xi) The Orissa Agrico, Ltd.	1.00	1.00	••
(xii) The Orissa Timber Products, Ltd.	2.00	1.00	Rs. 1,00C*
(xiii) The Orissa Board Mills, Ltd.	6.00	2.00	Rs. 1,500*
(xiv) Mayurbhanj Tex- tiles, Ltd.	0.30	0.26	
(xv) Orissa Electrical Manufacturing, Ltd.	1.00	1.00	Rs. 500*
b) Guarantee for repay- ment of amounts raised by issue of debentures (and interest at stipu- lated rates) by the Orissa Mining Corpo- ration, Ltd.	3,53·39	3,53.39	
(c)(1)(a) Guarantee given to the State Bank of India for repay- ment of loan raised by the Orissa Small Industries Corpo-			
ration, Ltd.	20.00	14.53	Rs. 3,500*

* Represents outstanding guarantee Commission,

Name of the public or	Maximum	Amount	
other body on whose	amount of	actually	
behalf guarantee	guarantee	covered	
has been given	for which	by	Remarks
has been given	Government	guarantee	Remarks
and brief			
nature of the	have	as on 31st	
guarantee	entered	March,	
	into	1966	
	agreements		
1	2	3	4
	(In lakhs of	rupees)	
(b) Commentee given	5.00	4.92	
(b) Guarantee given	5.00	4 72	
to the State Trading			
Corporation for			
purchase of Copper			
Ingots by the Orissa			
Small Industries			
Corporation, Ltd.			
(2) Guarantee given on			
behalf of the Indus-		(
strial Development			
Corporation of Orissa			
to	and the second second		
(i) The Central Bank of	73.23	73.23	
India, Ltd. for cash			
credit facilities ;			
(ii) M/S Societe Fives	1,03.10	1,03.10	
(II) MIS Societe Tives	1,05 10	1,05 10	
Lille Cail, Paris for			
purchase of machi-			
nery on deferred			
payment basis ;			
(iii) The Indian Overseas	0.93	0.93	
Bank, Ltd., for cash			
credit facilities ;			
(iv) M/s Renault Engi-	78.04	78.04	
neering Company,	7004	10 04	••
France for purchase			
of machinery and			
equipment on defer-			
red payment basis ;			
(v) The Orissa State	20.00	17.50	
Financial Corpora-			ZAWE
tion for repayment			
of loan ; and			
	9.50	9.50	
(vi) Punjab National	9.50	9.30	••
Bank, Ltd, for cash			
credit accommo-			
dation provided for			
expenditure on			
Choudwar Tile			
Factory.			
Total-Government	6,87.59	6,73.50	
Companies.			

	20		
Name of the public or	Maximum	Amount	
other body on whose	amount of	actually	-
behalf guarantee	guarantee	covered	
has been given	for which	by	Remarks
and brief	Government	guarantee	
nature of the	have	as on 31st	
guarantee	entered	March,	
-	into	1966	
	agreements		
1	2	3	4
	the second second		
(C) JOINT STOCK COMPANIES-	(III 14KI	as of rupees)	
(a) Guarantee (Collateral	97.00	20.00	Rs. 33,750*
Security) given to the	21.00	20 00	10, 00,100
Industrial Finance			
Corporation of India			
for repayment of loan			
granted to and repay-			
ment of amount raised			
by issue of debentures			
(and interest at stipu-			
lated rates) by the			
Kalinga Tubes, Ltd.			And the second second
(b) Guarantee given to	60.00	60.00	Rs. 39,827*
the Orissa State Finan-			
cial Corporation and			
the Industrial Credit			
and Investment			
Corporation of India,			
Ltd., for repayment of			
loans raised by the			
Indian Metals and			
Ferro Alloys, Ltd.	2.00	2.00	Rs. 4,000*
(c) Guarantee given to the State Bank of	2.00	2.00	Ks. 4,000*
India to meet the wor-			
king capital require-			
ment of M/s. Paradeep			
Engineering (Private),			
Ltd.			
(d) Guarantee given to	0.75	0.30	Rs. 377*
(i) Orissa State		2.5.5	
Financial Corporation			
and (ii) State Bank of			
India for repayment			
of loan obtained by			
the Bolangir Metal			
Industries, Ltd.			
(e) Guarantee given for	20.00	20.00	· · ·
loans raised by Orient			and the second second
Spinning Mills, Ltd.,			
Cuttack.	1 70.75	1.02.20	and the second se
Total—Joint Stock	1,79.75	1,02.30	••
Companies.	C. Shire	and the second second	The Charter
* Represents outst	anding guarantee	Commission	and an and a second and a second and a second a

* Represents outstanding guarantee Commission,

	39		
Name of the public or other body on whose behalf guarantee has been given and brief nature of the guarantee	Maximum amount of guarantee for which Government have entered into agreements	Amount actually covered by guarantee as on 31st March, 1966	Remarks
1	2 -	. 3	4
	(In lakh	s of rupees)	
 (D) CO-OPERATIVE BANKS AND SOCIETIES, ETC. (a) Co-operative Banks— 		o or rupees)	
(i) Guarantee given for repayment of Principal and payment of interest on deben- tures floated by the	3,00.00	2, 69·41	(a)
Orissa State Co- operative Land Mortgage Bank, Ltd.,			
(ii) Guarantee given to the Reserve Bank of India for repayment of medium and short- term loan raised by the Orissa State	uper -		
Co-operative Bank Ltd., for—			
(1) financing the Wea- vers' Co-operative Societies.	50.00	30.00	••
(2) ag ricultural purposes.	7,75.00	7,22•77 •	
(b) House Building Society-	-		
Guarantee given for repayment of amount raised by floating of debentures and inte-	25.00	25.00	(a)
rest thereon by the Orissa State Co-opera- tive Housing Corpo- ration, Ltd.			

(a) Information regarding arrangements made for amortisation of the debenture loans have not been intimated by the Departments.

	40		
Name of the public or other body on whose behalf guarantee has been given and brief nature of the guarantee	Maximum amount of guarantee for which Government have entered into agreements	Amount actually covered by guarantee as on 31st March, 1966	Remarks
1	2	3	4
	(In lakhs of	rupces)	
(c) Marketing Society—			
(i) Guarantee given to the State Financial Corporation to meet the working capital requirement of the Regional Marketing Co-operative Socie- ties (Rice-cum-Oil Milling Units) at Attabira, Bargarh and Barpali.	8.00	8.00	
(ii) Guarantee given to the State Trading Corporation, Ltd., for cash credit accommodation of the Jute Maketing Co-operative Society, Danpur.	30.00	30.00	
 (iii) Guarantee given for loans raised by Processing and Mar- keting Societies. (d) Industrial Society— 	10.37	10-37	
 (i) Joint guarantee by the Central and State Governments on 50: 50 basis given to the I n d u s t r i a l Finance Corporation and the Life Insu- rance Corporation for repayment of loan obtained by the Aska Co-operative Sugar Industries, Ltd. 	1,20.00	1,20.00	
 (iii) Guarantee given for loans raised by Processing and Mar- keting Societies. (d) Industrial Society— (i) Joint guarantee by the Central and State Governments on 50: 50 basis given to the I n d u s t r i a 1 Finance Corporation and the Life Insu- rance Corporation for repayment of loan obtained by the Aska Co-operative Sugar Industries, 			

Name of the public or other body on whose behalf guarantee has been given and brief nature of the guarantee	Maximum amount of guarantee for which Government have entered into agreements	Amount actually covered by guarantee as on 31s March, 1966	Remark 5
1	2	3	4
	(In lakh	s of rupees)	
(ii) Guarantee given for ten Panchayat Samiti Crystal Sugar units to meet the Block/Capital requi- rement of and repay- ment of loans raised from—			
(1) Orissa State Financial Corpo- ration.	1.61	1.61	
(2) Central Co-opera- tive Bank.	0.43	C·43	
(3) State Bank of India.	2.58	2.58	19-10 - 10-10-10-10-10-10-10-10-10-10-10-10-10-1
(iii) Guarantee given in favour of Powerloom Weavers' Co- operative Societies, Chatiabata, Aska, Madhunagar and Berhampur f o r repayment of the working capital loan availed of from—			
(1) State Bank of India.	6.00	6.00	•
(2) B e r h a m p u r Central Co-opera- tive Bank.	4.00	4.00	
(<i>iv</i>) (1) Guarantee given for due payment by the Orissa Co-opera- tive Spinning Mills towards the cost of machinery supplied by M/s. Textile Machinery Corpo-	19•70	19•70	
ration on deferred payment basis.			

Name of the public or other body on whose behalf guarantee has been given and brief nature of the guarantee	Maximum amount of guarantee for which Government have entered into agreements	Amount actually covered by guarantee as on 31st March, 1966	Remarks	
	2	3	4	
	(In lakhs	of rupees)		
(2) Counter guarantee given to the State Bank of India for payment to—				
(a) M/s. Toyoda Tsusho Kaish, Ltd., Tokyo.	2.58	2.58		
(b) M/s. Mitsubishi Shoji Kaisha, Ltd., Japan for supply of machinery on defer- red payment basis to M/s. Orissa Co- operative Spinning Mills, Ltd.	3.27	3.57		
 (v) Guarantee given in favour of Saw Mill Co-operative Socie- ties for repayment of loan obtained from— 				
(1) Orissa State Financial Cor- poration.	0.44	0.44		
(2) State Bank of India.	3.47	3.47		
(vi) Guarantee given in favour of Buguda Wood Works Indus- trial Co-operative Society, Ltd., for	0.61	0.61	••	

Society, Ltd., for repayment of loan obtained from the State Bank of India.

	75		
Name of the public or other body on whose behalf guarantee has been given and brief nature of the guarantee	Maximum amount of guarantee for which Government have entered int o agreements	Amount actually covered by guarantee as on 31st March, 1966	Remarks
1	2	3	4
	(In lakhs	of rupees)	and the
(vii) Guarantee given for loan r a i s e d by Bucket Manufactu- ring Co-operative Society, Ltd., Kati- kata.	0.12	0.12	Andratic (b)
(viii) Guarantee given for loan raised by Gurandi Tile Unit.	0.08	0.08	
(e) Guarantee for loan floated by Aska Cold Storage Plant.	1.32	1.32	hit in the second se
Total—Co-operative Banks and Societies.	13,64.93	12,62.11	Note that
(E) PANCHAYAT SAMITI INDUSTRIES—			ant-Tank
Guarantee for re- payment of loans taken from the State Bank of India for meeting the Block Working capital requirement of two P a n c h a y a t Samiti Industries.	19.36	19·36	
Total—Pan c h a y a t Samiti Industries. (F) MUNICIPALITY—	19.36	19•36	nie in die in In die in
Guarantee given to the Life Insurance Corpora- tion of India for repay-	4.91	4.66	
ment of loan obtained by the Berhampur Municipality for financ- ing remunerative Schemes.	1	in the set	
Total-Municipality	4.91	4.66	

STATEMENT No. 7—CASH BALANCES AND INVESTMENT OF CASH BALANCES

	As on 1st April, 1965	As on 31st March, 1966	
	(In lakhs of	rupees)	
(a) General Cash Balance— (1) Cash in Treasuries	22.46	16.77	cf. page 185
(2) Deposit with the Reserve Bank	-8,64.12	6,63.32	cf. page 185
Total		6,46.55	
(3) Investments held in the "Cash Balance Investment Account"	1,15.76	1,14.68	cf. page 183
Total—(<i>a</i>)	-7,25.90	5,31.87	*
(b) Other Cash Balances and Investment	·s		
 (i) Cash with the Departmental Officers (viz., Officers of Forest, Public Works Depart- ments). 	82.41	21.55	cf. page 183
 (ii) Permanent Advances for contingent expenditure with Departmental Officers. 	1·57(A)	1.70	cf. page 181
(iii) Investment of Earmarked Funds.	6,35.71	9,24.15	cf. page 215
• Total—(<i>b</i>)	7,19.69	9,47.40	
Total—(<i>a</i>) and (<i>b</i>)	6.21	4,15.53	

Explanatory Notes

Under an agreement with the Reserve Bank of India, the Government of Orissa have to maintain with the Bank a minimum balance of Rs. 10 lakhs on Fridays and not less than Rs. 8 lakhs on other days. The Bank informs the Government of their daily balance with the Bank at the close of each working day. If this balance falls on weekly settling days below the agreed minimum the deficiency is made good either by taking a Ways and Means Advance from the Reserve Bank of India or by selling Treasury Bills.

The Cash balance of the Government of Orissa with the Reserve Bank of India fell below the prescribed minimum on 227 occasions during the year 1965-66 and Government paid Rs. 9.52 lakhs as interest on account of the shortfalls.

Ways and Means Advance to the extent of Rs. 15.71 crores were obtained from the Reserve Bank of India during 1965-66 besides the amount of Rs. 0.20 crore outstanding from the previous year. The interest paid on this amount during the year amounted to Rs. 5.23 lakhs.

(A) Includes Rs. 0.06 lakh being the amount of pre-merger balances of merged States brought to Government Account.

Cash credit accommodation obtained from the State Bank of India to the extent of R5, 1 crore in March, 1965 was outstanding from the previous year. Further cash credit advance to the extent of Rs. 1 crore was obtained during the year 1965-66. Interest paid on this account during 1965-66 was Rs. 7.02 lakhs. A sum of Rs. 8.25 crores was sanctioned by the Government of India as Ways and Means Advance during June, 1965 to wipe out the overdraft with the Reserve Bank of India.

Treasury Bills to the extent of Rs. 2.65 crores were also rediscounted on various dates during the year to make up the deficiency in the cash balance.

2. The cash balance with the Reserve Bank (*minus* Rs. 6,63.32 lakhs) as shown in Government account represents the balance taking into account the adjustments pertaining to the year 1965-66 carried out in the books of the Reserve Bank of India in the subsequent financial year up to 25th April, 1966.

3. The following is an analysis of the investments held in the Cash Balance Investment Account :--

		(In lakhs of rupees)
(i)	Government of India Securities	82.60
(<i>ii</i>)	Fixed Deposit with Banks (ex-Mayurbhanj State Bank).	28.16
(iii)	Balances in the current Account with certain banks opened by the former rulers of the ex-States merged with Orissa.	3.86
(iv)	National and Defence Savings Certificates	0.06
	Total	1,14.68

Interest realised during 1965-66 on the above investments was Rs. 3.35 lakhs.

4. Some details of investments from out of the Earmarked Funds are shown below. Further details are given in the Statement No. 19 and Annexure thereto at pages 216-219

		(In lakhs of rupees)
 (a) Government of India Securities (b) State Government Securities— 	••	77.42
(i) Gujarat		1,39.75
(ii) Orissa		90.11
(iii) Madhya Pradesh		84.53
(iv) West Bengal		76.59

		(In lakhs of rupees)
(v) Maharastra		55.00
(vi) Bihar		46.67
(vii) Assam		34.82
(viii) Madras		34.15
(ix) Uttar Pradesh	· · · ·	28.70
(x) Andhra Pradesh	and the second	22.11
(xi) Mysore		8.28
Housing Corporation and West Bengal, Bihar and A	the Orissa State Co-operative Electricity Boards of Orissa, Andhra Pradesh, Ahmedabad d Orissa State/Land Mortgage	2,26.02
Total—(<i>a</i>), (<i>b</i>) and (<i>c</i>)		9,24.15
Teterest realized during 10	65 66 an the above invest	

Interest realised during 1965-66 on the above investment was Rs. 26.31 lakhs.

46

STATEMENT No. 8-SUMMARY OF BALANCES UNDER CONSOLI-DATED FUND, CONTINGENCY FUND AND PUBLIC ACCOUNT

The following is a summary of the position as on the 31st March, 1966:-

III	c ronowing	is a summe	ity of the position as of	i the Dist	. March, 1900.—
Debit	Balances	Section of the General	Name of Account	Page	Credit Balances
		Account			
	1	2	3	4	5
	Rs.		Consolidated Fund		Rs.
318	,96,14,481	A to N	Government Account	49	
		and			
		part of section T			
		O	Public Debt	166-167	312,73,42,347
41	,59,38,295	Q	Loans and Advances	166-167	512,15,72,541
-	,59,50,295	Q	by State/Union Territory Govern- ments.	100-107	
			Contingency Fund-		
			Contingency Fund	166-167	2,00,00,000
			Public Account-		
		S	Unfunded Debt	168-169	8,30,25,968
		Т	Deposits and Advances—		
			(i) Deposits bearing interest (ii) Deposits not bearing interest—	168-169	3,37,00,065
			Gross Balance	168-177	50,33,20,835
9	,24,14,868		Investments	168-171	
	13,13,491		(iii) Advances	178-181	
			not bearing interest—		
			(iv) Suspense-		
1,	,14,68,316		Investments	182-183	
	87,68,465		Other items (Net)	180-183	
		U	Remittances-		
6	,25,25,917		I—Remittances within India.	182-185	••
-6	,46,54,618		Cash Balance (closing)	184-185	
376,	73,89,215		Total		376,73,89,215

Explanatory Notes

The significance of the head 'Government Account' is explained in Note 4 below. The other headings in this summary take into account the balances under all account heads in Government books in regard to which Government has a liability to repay the moneys received or has a claim to recover the amount paid and also heads of account opened in the books for adjustment of remittance transactions. It must be understood that these balances cannot be regarded as a complete record of the financial position of the Government of Orissa as these do not take into account all the physical assets of the State such as Lands, Buildings, Communications, etc., nor any accrued dues or outstanding liabilities which are not brought to account under the cash basis of accounting followed by Government.

(2) A summary of receipts, disbursements and balances under Debt, Deposit, Remittance and Contingency Fund is given in Statement No. 16 at Pages 166 to 185.

In a number of cases (indicated in Statement No. 16) there are unreconciled differences in the closing balance as reported in Statement No. 16 and that shown in the separate registers or other records maintained in the Accounts Office/Departmental Offices for the purpose. Steps are being taken to settle the discrepancies as soon as possible. In many cases the full details and documents required for the purpose, are awaited from the Departmental/Treasury Officers, some cases are detailed in Appendix at pages 220 to 223 of this compilation.

The balances are communicated to the Departmental Officers concerned every year for acceptance thereof. In a large number of cases such acceptances have not been received.

The following are instances where the verification and acceptance of balances involving large amounts have been delayed. In many cases the delay extends over several years:—

Head of Account	Number of accep- tances awaited	Year from which acceptances are awaited	Amount out- standing as on the 31st March, 1966 (In lakhs & rupees)
1	2	3	4
Q-Loans and Advances by the State/Union Terri- tory Governments- I-Loans whose detailed accounts are maintained by the departmental officers-			
(a) Advances to Cultivators	138 118 142 159	1961-62 1962-63 1963-64 1964-65	27.00
(b) Miscellaneous Loans and Advances	4 33 32	1962-63 1963-64 1964-65	
(c) Loans and Advances under Community Development Programme	12	1963-64	86.87
(d) Advances to Displaced Persons	1	1964-65	86.85
II-Loans whose detailed accounts are maintained in the Accounts Office-			
(a) Loans to District and other Local Fund Committees.	940 58	1963-64 1964-65	211•66 10·58
(b) Advances under special laws	50 3	1963-64 1964-65	
(c) Loans to Municipalities and Notified Area Committees.	60 1	1963-64 1964-65	
T-Deposits and Advances-			
Part II—Deposits and Advances not bearing interest—			
Civil Deposits-			
(a) Civil Courts' Deposits	13	1962-63	17.64
(b) Personal Deposits	152	1962-63	146.09
Part IV—Suspense—			
(c) Cash Balance Investment Account	1	1959-60	1,14.68

(3) Adjustments consequent on the Integration of State from the 1st August, 1949—Consequent on the integration of 24 former princely States in the State of Orissa under the State Merger (Governor's Provinces) Order, 1949, from the 1st August, 1949, the assets and liabilities relating to the integrated States on the date of their integration were taken over by the Government of Orissa. On determination of the value of these assets and liabilities, the balances under Debt, Deposits, etc., heads are to be corrected. The process of determination of the liabilities have been completed. In regard to assets, the position at the end of 1965-66 was that the exact value of the assets shown for Rs. 1,320 was to be determined. The matter is under consideration of Government.

(4) Government Account—Under the system of book-keeping followed in the Indian Government Accounts, the amounts booked under Revenue, Capital and other transactions of Government, in respect of which the balances are not carried forward from year to year, are closed to a single head, called, "Government Account". The balance under this head represents the cumulative result of all such transactions so that after adding thereto the balances under Debt, Deposit, Remittance heads and Contingency Fund, the closing cash balance at the end of the year may be worked out and proved. The Government Account for 1965-66 given below will show how the net amount at the end of the year has been arrived at—


Dr. Rs.	Details		Cr. Rs.
275,72,86,046 (A)	A-Amount at the debit of the Government as on the 1st April, 1965.	Account	
	B-Revenue Receipts	÷.,	80,39,05,780
91,30,63,791	C-Expenditure on Revenue Account		
32,57,23,3 59	D-Expenditure outside the Revenue Account		
	E-Miscellaneous		25,52,945
	F—Amount at the debit of the Government as on the 31st March, 1966.	Account	318,96,14,481
399,60,73,206	Total		399,60,73.206

(A) Differs from the closing balance as shown in the Finance Accounts for 1964-65 by Rs. 4,38,692 on account of *pro forma* corrections as indicated below:—


- (a) Added pro forma by Rs. 4,45,078 representing the loans advanced by the Government of India to Engineering Schools which were subsequently taken over by the Government of Orissa; the loans are treated as loans advanced to the State Government by the Government of India. The opening balance under "O-Public Debt-Loans from Central Government" is also increased to this extent.
- (b) Rs. 6,386 deducted pro forma due to incorporation in the accounts of the State Government of certain pre-merger balances of the Merged States after the close of the accounts of the previous year and suitable changes have also been carried out in the opening balance for the year under report. Corresponding changes have also been made in the opening balance of the Government Account.

The following are the details of Rs. 25,52,945 (Cr.) shown against 'E'-Miscellaneous:-

······································	Dr. Rs.	Cr. Rs.
(1) Adjustments in connection with appropriation for re- duction or avoidance of debt.	••	25,53,682
(<i>II</i>) Miscellaneous write off being irrecoverable outstandings under→		
(a) Irrecoverable Providend Fund Suspense	349	
(b) Outstanding under Suspense Accounts	418	300
(c) Outstanding dues (equipment allowances and advance of pay).	270	
Total	1,037	25,53,982
Net credit		25,52,945



PART II—DETAILED ACCOUNTS AND OTHER STATEMENTS SECTION A—REVENUE AND EXPENDITURE



Heads	Amount in lakhs of rupees	Percen- tage of total Revenue	Percen- tage of total Expendi- ture
1	2	3	4
REVENUE		-	
Taxes, Duties and other Principal Heads of Revenue-	-		
Taxes on Income other than Corporation Tax	4,30.86	5.36	4.72
Estate Duty	26-83	0.33	0.29
Land Revenue	2,86.58	3.57	3.14
State Excise Duties	2,23.00	2.77	2.44
Taxes on Vehicles	1,70.77	2.12	1.87
Sales Tax	9,92.88	12.35	10.88
Other Taxes and Duties	1,29.87	1.62	1.42
Stamps	1,25.15	1.56	1•37
Registration Fees	39-30	0.49	0.43
Total-Taxes, Duties, etc.	24,25.24	30•17	26.56
Debt Services	9,61-28	11.96	10.53
Administrative Services	30-14	0.38	0.33
Social and Developmental Services	4,07·27	5.07	4.46
Multipurpose River Schemes, Irrigation and Electricity Schemes.	4,38.42	5-45	4.80
Public Works (including Roads) and Schemes of Miscellaneous Public Improvements.	85-47	1.06	0-94
Transport and Communications	2,17.89	2•71	2.38
Miscellaneous	5,59.68	6.96	6.13
Contributions and Miscellaneous Adjustments	29,13.67	36-24	31-91
Total—Revenue	80,39.06	100-00	88.04

STATEMENT No. 9-STATEMENT OF REVENUE AND EXPENDITURE UNDER DIFFERENT HEADS EXPRESSED AS A PERCENTAGE OF TOTAL REVENUE/TOTAL EXPENDITURE

Heads		Amount in lakhs of rupees	Percen- tage of total Revenue	Percen- tage of total Expendi- ture
1		2	3	4
EXPENDITURE				
Collection of Taxes, Duties and other Princip Revenues—	pal			
Taxes on Income other than Corporation	Tax	0.65	0.01	0.01
Land Revenue		3,23-94	4.03	3.55
State Excise Duties		30.79	0.38	0.34
Taxes on Vehicles		7.12	0.09	0.08
Sales Tax		32.04	0.40	0.35
Other Taxes and Duties		1.35	0.02	0.01
Stamps		5.88	0.07	0.06
Registration Fees		9.61	0.12	0.10
Total-Collection of Taxes, Duties, etc.		4,11.38	5.12	4.20
Debt Services		16,73.80	20.82	18.33
Administrative Services		9,95.84	12.39	10-91
Soc ial and Developmental Services-				
Scientific Departments		39.23	0-49	0-43
Education	-	10,51.73	13.08	11-52
Medical		2,95.66	3.68	3.24
Public Health		3,97-05	4.94	4.35
Agriculture	·	3,98.51	4.96	4.36
Rural Development		1,46.57	1.82	1.60
Animal Husbandry		1,64.84	2.05	1.80
Co-operation		68.34	0.85	0.75
Industries		81.28	1.01	0-89
Community Development Projects, Natio Extension Service and Local Developm Works.	onal iont	6,94.63	8.64	7.61
Labour and Employment		13.80	0.17	0.15
Miscellaneous Social and Developmental On nisations.	rga-	2,87.08	3:57	3-15
Total -Social and Developmental Services	•••	36,38.72	45.26	39.85

STATEMENT No. 9-STATEMENT OF REVENUE AND EXPENDITURE UNDER DIFFERENT HEADS EXPRESSED AS A PERCENTAGE OF TOTAL REVENUE/TOTAL EXPENDITURE-contd.

C

S

Heads	Amount in lakhs of rupees	Percen- tage of total Revenue	Percen- tage of total Expendi- ture
1	2	3	. 4
Multipurpose River Schemes, Irrigation and Electricity Schemes.	10,34.91	12.87	11.33
Public Works (including Roads) and Schemes of Miscellaneous Public Improvements.	5,06-76	6.30	5.56
Transport and Communications	1,80.37	2.24	1.98
Miscellaneous	6,15.63	7.66	6.74
Contributions and Miscellaneous Adjustments	69.61	0.87	0.76
Extraordinary items	3.32	0.04	0.04
Total-Revenue Expenditure	91,30.34	1,13.57	1 00.00
Capital Expenditure within the Revenue Account.	0.30	0.01	••
Total -Expenditure on Revenue Account	91,30.64	113-58	100-00

STATEMENT No. 9-STATEMENT OF REVENUE AND EXPENDITURE UNDER DIFFERENT HEADS EXPRESSED AS A PERCENTAGE OF TOTAL REVENUE/TOTAL EXPENDITURE-concld.

STATEMENT No. 10-STATEMENT SHOWING THE DISTRIBUTION BETWEEN CHARGED AND VOTED EXPENDITURE

	A	Actuals for 1965	-66
	Charged Rs.	Voted Rs.	Total Rs.
Expenditure on Revenue Account	17,43,01,955	73,87,61,836	91,30,63,791
Expenditure outside the Revenue Account.	3,86,785	32,53,36,584	32,57,23,369
Disbursements under Public Debt and Loans and Advances (a).	32,03,85,772	10,56,87,540	42,60,73,312
Total	49,50,74,512	116,97,85,960	166,48,60,472
(a) The figures have been arrived as follo		Charged Expenditure Rs.	Voted Expenditure Rs.
O—Public Debt— Permanent Debt			
Floating Debt		14,31,00,000	
Loans from the Central Government	6	17,47,32,090	
Other Loans		25,53,682	
Q-Loans and advances by State Governments	5		
Loans to Local Funds, Private Parties, etc.			10,25,26,918
Loans to Government servants			31,60,622
Total	·	32,03,85,772	10,56,87,540

STATEMENT No. 11-DETAILED ACCOUNT OF REVENUE BY MINOR HEADS

Heads ·

Ac	tual	ls	for
19	65-0	56	
	Rs.		

		RS.
A-TAXES, DUTIES AND OTHER PRINCIPAL	HEADS OF	REVENUE
IV-TAXES ON INCOME OTHER THAN CORPORATION TAX-		
Taxes on Agricultural Income		8,01,205
Share of net proceeds assigned to States		4,23,66,312
Deduct—Refunds		
Total		4,30,86,454
V-ESTATE DUTY-		in st
A-Estate duty on Agricultural Land- Share of net proceeds assigned to States.	. in and	2,000
B-Estate Duty on property other than Agricultural Land	E start	. O griner -
Share of net proceeds assigned to States	••	26,81,473
Total		26,83,473
IX—LAND REVENUE—	with the second	
Ordinary Revenue	773, 270, 10.5 W	2,03,29,120
Sale proceeds of waste-lands and redemption of land tax	•• •2.29	10,211
Recoveries on account of survey and settlement charges		40,453
Rents, etc., of fisheries		3,24,879
Recovery of cost of maintenance of boundary pillars		978
Rates and cesses on land		39,47,900
Miscellaneous	••	39,20,956
Recoveries of overpayments	••.	1,169
Collection of payments for services rendered		1,22,997
Deduct-Refunds	••	-41,080
Total	••	2,86,57,583
X-STATE EXCISE DUTIES-		
Country spirits		1,46,34,627
Country fermented liquor		3,37,694
Wines and spirits (foreign liquors other than beer, medica and commercial spirits).	ted wines	21,59,557
Receipts from commercial spirits including denatured sp medicated wines.	virits and	40,755
Opium	Sector 20	5,92,004
Duties on Medicinal and Toilet preparations containing Opium, etc.	Alcohol,	45,994

STATEMENT	No.	11-DETAILED ACCOUNT OF REVENUE BY	Y
		MINOR HEADS—contd.	

Heads			Actuals for 1965-66 Rs.
Hemp and other drugs			43,53,905
Fines, confiscations and miscellaneous			1,18,688
Collection of payments for services rendered			35,547
Deduct-Refunds			-19,173
	Total		2,22,99,598
XI—TAXES ON VEHICLES— Receipts under the Indian Motor Vehicles Act			12,95,159
· Receipts under the State Motor Vehicles Taxatio	on Act		1,58,65,506
Deduct—Refunds			
	Total		1,70,77,102
XII-SALES TAX-			
Receipts under the Central Sales Tax Act			2,92,78,703
Receipts under the State Sales Tax Act			7,22,55,527
Miscellaneous			2,29,713
Deduct-Refunds			- 24,76,349
	Total		9,92,87,594
XIII-OTHER TAXES AND DUTIES-			
A-Taxes on Luxuries including taxes on Entertain betting and gambling-	nments, Amuse	ments,	
Entertainment Tax			30,11,983
B-Electricity Duties-	Total—A		30,11,983
Fees under the Indian Electricity Rules, 1956 and	fees for the ele	ctri-	2,99,067
cal inspection of cinemas.			
Taxes and duties on electricity	Total-B	••	84,42,007 87,41,074
D-Other items-	Total D		07,41,074
Taxes on Goods and Passengers carried by road or	inland water-v	vays	12,34,305
	Total—D		12,34,305
XIV-STAMPS-	Grand Total	••	1,29,87,362
A-Non-judicial-			
Sale of stamps			83,67,960
Duty on impressing documents		••	11,622
Fines and penalties Miscellaneous		••	8,597
Deduct-Refunds			12,987 -41,061
	Non-judicial		\$ 3,60,105
Total-A-	- Juni-Junional		0 5,00,105

Heads			Actuals for 1965-66 Rs.
B —Judicial—			
(i) Court fees—	-		and the second second
Court fees realised in stamps			40,54,583
Deduct—Refunds			8,583
(ii) Other Receipts— Sale of stamps			1,02,057
Fines and penalties			4,872
Miscellaneous	8 🖓 🖓		1,556
	Total-B-Judicial		41,54,485
	Grand Total		1,25,14,590
XV-REGISTRATION FEES-			
Fees for registering documents		••	37,48,511
Fees for copies of registered documents	5	••	55,665
Miscellaneous			1,26,108
Deduct-Refunds			-153
	Total		39,30,131
Total—A—Taxes, Duties and Revenue.	other Principal Heads	of	24,25,23,887
B—DE	BT SERVICES		
XVI_INTEREST B_Interest from Commercial Department.	s—		
Interest received from Commercial Dep	artments	••	7,36,66,902
	Total-B		7,36,66,902
C-Other Interest Receipts-			
Interest on loans and advances by the Sta	te Governments	••	1,92,38,819
Interest realised on investment of cash b	palances		3,34,588
Interest on arrears of revenue			4,55,208
Interest on Irrigation Capital Outlay inc	curred before 1st April,	1937	10,68,200
Interest recovered from Zamindari Abo	lition Fund		4,39,143
Miscellaneous			9,27,294
Deduct-Refunds			- 1,931
Male and Andrews	Total-C		2,24,61,321
G	rand Total		Э,61,28,223

9,61,28,223

..

Total-B-Debt Services

STATEMENT No. 11-DETAILED ACCOUNT OF REVENUE BY MINOR HEADS-contd.

MINOR HE	abb conta.		
Heads			Actuals for 1965-66
			Rs.
XXV—Agriculture—			
Agricultural Receipts			46,61,998
Fisheries			10,16,300
Deduct-Refunds			
	Fotal		56,18,640
XXVI-RURAL DEVELOPMENT-			
Rural Development Receipts			2,04,121
Recoveries of overpayments			843
	Total	•••	2,04,964
XXVII—ANIMAL HUSBANDRY—			
Other Receipts	4		32,19,956
	Total		32,19,956
XXVIII-Co-operation-			
Audit fees			55,962
Miscellaneous receipts			2,38,927
Deduct-Refunds			695
	Total		2,94,194
XXIX-Industries-			1
Industries		-1-0	16,89,239
Cottage and Small Scale Industries			22,039
Recoveries of overpayments			562
Collection of payments for services rende	red		10,713
Deduct-Refunds			568
	Total		17 ,21 ,985
XXXI—COMMUNITY DEVELOPMENT PROJECTS, SERVICE AND LOCAL DEVELOPMENT W	NATIONAL EXTENSION		
A-Community Development Projects-			
Community Development Projects			6,15,906
Deduct-Refunds		-	
AND THE PARTY OF T	Total—A	-	6,15,339

STATEMENT No. 11-DETAILED ACCOUNT OF REVENUE BY MINOR HEADS-contd.

STATEMENT No. 11-DETAILED ACCOUNT OF REVENUE BY MINOR HEADS-contd.

Heads		Actuals for 1965-66 Rs.
C-Local Development Works-		
Local Development Works		33,107
Total		6,48,446
XXXII-MISCELLANEOUS SOCIAL AND DEVELOPMENTAL ORGANISATION	s—	
Labour and Employment		2,88,367
Mineral concession Fees and Royalties	••	4,833
Miscellaneous .	••	1,99,71,988
Deduct—Refunds		5,262
Total	••	2,02,59,926
Total-D-Social and developmental services	۱	4,07,27,186
E-MULTIPURPOSE RIVER SCHEMES, IRRIGATIO	ON AN	D .
XXXIII-MULTIPURPOSE RIVER SCHEMES-		
Hirakud Dam Project-		
Direct Receipts-		
Water supply to towns		36,637
Sale of power		2,32,99,558
Miscellaneous		3,31,877
Total		2,36,68,072
XXXIV-IRRIGATION, NAVIGATION, EMBANKMENT AND DRAINAGE (COMMERCIAL)-	WORK	
A-Irrigation Works-		
2—Unproductive works—		
Direct Receipts-		
Water rates		8,88,556
Sales of water		1,54,775
Plantations		11,759
Other canal produce		15,602
Navigation	-	1,34,083
Rents		43,425
Recoveries of expenditure		1
Miscellaneous	-	29,30,542
	-	
Deduct—Refunds		-1,95,371
Total		39,83,372

STATEMENT No. 11—DETAILED ACCOUNT OF REVENUE BY MINOR HEADS—contd.

Heads			Actuals for 1965-66 Rs.
XXXV—Irrigation, Navigation (Non-Commercial)—	N, EMBANKMENT AND DRAINAGE	WORKS	
A-Irrigation Works-			
Direct Receipts-			
Water rates			289
Rents			1,072
Miscellaneous			2,17,710
	Total—A—Irrigation Works		2,19,071
B—Navigation, Embankment an	nd Drainage Works—		
Direct Receipts-			
Navigation			9,966
Rents		•••	3,164
Other canal produce			2,682
Miscellaneous			70,918
	Total—B—Navigation, etc.		86,730
	Grand Total	••	3,05,801
XXXVI-ELECTRICITY SCHEMES-	. C. States		
A—Hydro-electric schemes—			
(i) Machkund Hydro-electric (J	oint) Scheme-		
Sale of power			34,40,038
Miscellaneous			63,01,192
	Total—(i)		97,41,230
. (ii) Hirakud Power Utilisation	Scheme—		
Sale of power			65,65,013
Deduct-Refunds		-	-4,20,992
	Total—(ii)	-	61,44,021
	Total—A—Hydro-electric Schemes	-	1,58,85,251
	Total-Electricity Schemes	-	1,58,85,251
Total-E-Multipur	pose River Schemes, etc.		4,38,42,496

STATEMENT No. 11-DETAILED ACCOUNT OF REVENUE BY MINOR HEADS-contd.

Heads

		1965-66 Rs.
F—PUBLIC WORKS (INCLUDING ROADS) AND SC OF MISCELLANEOUS PUBLIC IMPROVE- MENTS—		6
XXXVII-PUBLIC WORKS-		
Rents		27,70,498
Ferry Receipts	1	83,899
Tolls on Roads		60
Recoveries of expenditure		15,48,068
Miscellaneous		41,63,995
Deduct—Refunds		-20,048
Total		85,46,472
Total—F—Public Works, etc.		85,46,472
G—TRANSPORT AND COMMUNICATIONS (OTHER ROADS)—	THAN	4
XXXIX-PORTS AND PILOTAGE-		
Miscellaneous .		3,772
Total		3,772
XLIII—ROAD AND WATER TRANSPORT SCHEMES-		
A—Road Transport—		
Road Transport services		2,16,78,099
Interest on Depreciation and other Reserve Funds		1,07,300
Deduct—Refunds		
Total		2,17,85,284
Total-G-Transport and Communi-		2,17,89,056

Total-G-Transport	and	Communi-	2,17,89,05
cations			

I-MISCELLANEOUS-

XLVIII—CONTRIBUTION AND RECOVERIES TOWARDS PENSIONS AND OTHER RETIREMENT BENEFITS—

Contributions for pensions and gratuities	 5,38,284
Miscellaneous	 1,58,702
Total	 6,96,986
XLIX—STATIONERY AND PRINTING—	
Stationery receipts	 2,61,569
Sale of plain paper used with stamps	 1,44,030
Sale of Gazettes and other Government Publications	 3,86.627
Sale of Text Books	 12,96,137
Other Press receipts	 1,70,488
Miscellaneous	 6,85,419
Total	 29,44,270

Actuals for 1965-66

STATEMENT No. 12-DETAILED ACCOUNT OF

		Actuals for		
Heads	ſ	Non-J	Non-plan	
The second second	ſ	Charged	Voted	
1		2	3	
and the second se		Rs.	Rs.	
A—COLLECTION OF TAXES, DUTIES AND PRINCIPAL REVENUES—	OTHER			
4-TAXES ON INCOME OTHER THAN COP TION TAX	PORA-			
Collection of Taxes on Agricultural Income	• ••		65,396	
Total			65,396	
9—LAND REVENUE—				
Charges of administration			4,06,0 60	
Management of Government Estate			1,29,94,603	
Survey, Settlement and Record operations			1,45,84,785	
Land Records			19,228	
Transfer to the Zamindary Abolition Fund			35,00,000	
Total .			3,15,04,676	
10-STATE EXCISE DUTIES-				
Superintendence			1,45,736	
District Executive Establishment			25,32,348	
Cost of opium supplied to State Excise Depart	ment		1,02,000	
Purchase of Ganja and other drugs			2,98,625	
Total			30,78,709	
11-TAXES ON VEHICLES-				
Charges of collection under Non-Motor Veh	nicles Acts	6-6. 016	7,11,577	
Total			7,11,577	
12-SALES TAX-				
Collection charges			32,04,506	
Total			32,04,50 6	

EXPENDITURE BY MINOR HEADS

1965-66

P	lan	Total		Grand Total	
Charged	Voted	Non-Plan	Plan		
4	5 .	6	7	8	
Rs.	Rs.	Rs.	Rs.	Rs.	
÷		65,396		65,396	
		65,396		65,396	
	8,89,306	4,06,060	8,89,306	12,95,360	
		1,29,94,603		1,29,94,60	
		1,45,84,785	••	1,45,84,78	
		19,228	*	19,228	
		35,00,000		35,00,000	
	8,89,306	3,15,04,676	8,89,306	3,23,93,982	
		1,45,736		1,45,73	
		25,32,348		25,32,34	
		1,02,000		1,02,00	
		2,98,625		2,98,62	
		30,78,709	Note nut	30,78,70	
		7,11,577		7,11,57	
		7,11,577		7,11,57	
			1.		
		32,04,506	••	32,04,50	
40.2		32,04,506		32,04,50	

70

Actuals for Non-Flan Heads Voted Charged 2 3 1 Rs. Rs. 13-OTHER TAXES AND DUTIES-Collection charges-32,525 Entertainment Tax . . Charges under the Electricity Acts 1,02,699 Total 1,35,224 14-STAMPS-A-Non-Judicial-Superintendence 18,315 Charges for the sale of stamps 2,24,441 1 Cost of stamps supplied from Central Stamp Stores 2,29,441 Total-A-Non-Judicial 4,72,197 B-Judicial-Charges for the sale of stamps 35,822 Ξ. Cost of stamps supplied from Central Stamp Stores 80,300 ... Total-B-Judicial 1,16,122 • • Grand Total 5,88,319 2.2 15-REGISTRATION FEES-Superintendence 23,693 District charges 9,36,932 . . Total 9,60,625 Total-A-Collection of Taxes, Duties and other 4,02,49,032 2.40 Principal Revenues

STATEMENT No. 12-DETAILED ACCOUNT OF

×	Plan	******	Total			
Charg	A	Voted	Non-Plan	Plan	Grand Total	
4	ea			7	8	
		5	6			
Rs		Rs.	Rs.	Rs.	Rs.	
		••	32,525		32,525	
35-51 - ·	•	••	1,02,699		1,02,699	
+ 42.5	•		1,35,224		1,35,224	
	••	••	18,315	••	18,315	
			2,24,441		2,24,441	
			-,- 1, 1 11			
		•••	2,29,441		2,29,441	
			4,72,197		4,72,197	
		••	4,12,177		4,12,171	
			35,822		35,822	
	•••		55,642	••	55,022	
			80,300		80,300	
			1.16.122		1,16,122	
	•	••	1,16,122		1,10,122	
192.01.77			5,88,319		5,88,319	
		a				
			23,693		23,693	
					0.00000	
	•	••	9,36,932	••	9,36,932	
in the second second			9,60,625		9,60,625	
7203/471. ·		8,89,306	4,02,49,032	8,89,306	4,11,38,338	

	Act	uals for
	Non-	Plan
Heads	Charged	Voted
	2	3
	Rs.	Rs.
B-DEBT SERVICES		
16—INTEREST ON DEBT AND OTHER OBLI- GATIONS—		
A-Interest on Public Debt and other obligations-		
I-Interest on Ordinary Debt-		
(i) Debt raised in India-		
1. Interest on Permanent Loans-		
Interest on 4 per cent Orissa Government Loan, 1968	11,89,042	
Interest on 4 per cent Orissa Government Loan, 1969	17,32,793	
Interest on 41 per cent Orisssa Government Loan, 1970.	14,08,652	•
Interest on 4 per cent Orissa Government Loan, 1971	15,26,628	•
Interest on 4 ¹ / ₄ per cent Orissa Government Loan, 1972.	24,01,730	•*
Interest on $4\frac{1}{2}$ per cent Orissa Government Loan, 1974.	33,83,054	
Interest on 43 per cent Orissa Government Loan, 1976.	42,21,343	
Interest on $5\frac{1}{2}$ per cent Orissa Government Loan, 1977.	13,84,061	
Total—Interest on Permanent Loans	1,72,47,303	
2. Discount on Loans-		
4ª per cent Orissa Government Loan, 1976	4,37,820	
3. Floating Loans—		
Interest on other Floating Loans	21,76,801	-
Total—Floating Loans	21,76,801	-
4. Other items—		
Management of Debt	31,106	
Expenditure connected with the issue of new loans and sale of Securities held in the Cash Balance Investment Account.	1,117	
Total—Other items	32,223	•

-		Total	Plan	
and Tot	Plan	Non-Plan	Voted	Charged
8	7	6	5	4
Rs.	Rs.	Rs.	Rs.	Rs.

			11,89,042		11,89,042
***			. 17,32,793	• •	17,32,793
			14,08,652		14,08,652
		1.1	15.05.500		15,26,628
		2.4	15,26,628		
***	**		24,01,730		24,01,730
1		**	33,83,054		33,83,054
••• '			42,21,343		42,21,343
, ••			13,84,061		13,84,061
	**		1,72,47,303		1,72,47,303
-			4,37,820		4,37,820
		10	01.76.001		21 76 221
			21,76,801	••	21,76,801
••	r		21,76,801	• ••	21,76,801
			31,106	••	31,106
		+ 4	1,117		1,117
	-		32,223		32,223

			Actuals for
Heads		Non-Pla	'n
		Charged	Voted
1		2	3
		Rs.	Rs.
5-Interest on Other Loans		26,47,126	
Total-Interest on Ordinary Debt-			
(i) Debt raised in India		2,25,41,273	
2-Interest on Unfunded Debt-			
5-State Provident Funds-			
Interest on General Provident Fund		27 37,221	· · · · ·
Interest on Indian Civil Service Provident Fund		10,311	
Interest on Indian Civil Service (Non-Europe Members) Provident Fund.	an	6,850	
Interest on All India Services Provident Fund		1,41,208	
Interest on Contributory Provident Funds		57,002	••
Total—State Provident Fund		29,52,592	
3—Interest on Other Obligations—			
Miscellaneous		4,39,152	
B-Interest on Inter-Governmental Debt-			
Interest paid to the Central Government		9,29,69,262	
C-Interest on Reserve Funds, etc			
Interest on Depreciation Reserve and other Rese Funds—	rve		
Interest on deposits of Depreciation Reserves Government Commercial Undertakings.	of	12,21,598	
Interest on Amenities Funds of Government Co mercial undertakings	m- 	19,500	. ••
Total-C-Interest on Reserve Funds, etc.	••	12,41,098	
Grand Tota]		12,01,43,377	••
17-APPROPRIATION FOR REDUCTION OR AVOIDANCE OF DEBT-			
Sinking Funds		4,46,82,600	
Other Appropriations		25,53,682	
Total	*:*	4,72,36,282	
Total-B-Debt Services		16,73,79,659	

_		

Grand Total		Total	Plan	
	Plan	Non-plan	Voted	Charged
8	7	6	5	4
Rs.	Rs.	Rs.	Rs.	Rs.
26,47		26,47,126	-	-
2,25,41		2,25,41,273		
27,3		27,37,221		
10	• ••	10,311	- 364	
6		6,850		-
1,41		1,41,208		-
57		57,002	***	-
29,52	••	29,52,592	•••	-
4,39		4,39,152		
9,29,69		9,29,69,262	-	
12,21		12,21,598	-	-
19		19,500	-	
12,41	-	12,41,098	-	_
12,01,43		12,01,43,377	-	
				121
4,46,82		4,46,82,600	** _ ···	•
25,53		25,53,682	-	· ·
4,72,36	No. of State	4,72,36,282		1 m
16,73,79	august 14	16,73,79,659		10.12)

			Actuals for
and the second sec	~	Non-Pla	n
Heads		Charged	Voted
		2	3
		Rs.	Rs.
C -ADMINISTRATIVE SERVICES-			
18-PARLIAMENT, STATE/UNION TERRITO LEGISLATURES-	DRY		
B-State/Union Territory Legislatures-			
Legislative Assembly		27,759	9,17,036
State/Union Territory Legislature Secretariat			4,01,604
C-Elections-			
Other Election charges			4,93,793
Works			3,700
Total	-	27,759	18,16,133
19-GENERAL ADMINISTRATION			
A—President, Vice-President, Heads of States Union Territories, Cabinet and Ministers—	100		
Emoluments and/or allowances of the Governo	r	49,900	-
Secretáriat staff of the Governor		1,59,045	-
Staff and Household of the Governor		1,42,941	-
Entertainment and Hospitality Expenses		_	3,97,994
Expenditure from contract allowance		44,946	-
Tour Expenses		64,360	4
Ministers			9,23,674
Miscellaneous		49,333	-
Total-A-President, Vice-President etc.		5,10,525	13,21,668
C-Secretariat and Attached Offices-			
Civil Secretariat			1,12,45,424
Public Service Commission		1,68,205	-
Board of Revenue, Financial Commissioner Establishment.	and	-	20,55,428
Local Fund Audit Establishments		-	1,88,037
Total-C-Secretariat, etc.		1,68,205	1,34,88,889

	7		
5	r	1	8
4			

Plan			Total	Grand Total	
Charged		Voted	Non-Plan	Plan	
4		5	6	7	8
Rs.		Rs.	Rs.	Rs.	Rs.
			+		
			9,44,795		9,44,795
••		••	4,01,604	•••	4,01;604
			4,93,793		4,93,793
			3,700		3,700
		•••	18,43,892		18,43,892
**			+		
		••	49,900		49,900
	••		1,59,045		1,59,045
			1,42,941		1,42,941
	- 18		3,97,994		3,97,991
			44,946		44,946
			64,360		64,360
			9,23,674	-	9,23,674
		S. Secol	49,333	••	49,333
		•	18,32,193	•••	18,32,193
		12,92,119	1,12,45,424	12,92,119	1,25,37,543
			1,68,205		1,68,205
		••	20,55,428	••	20,55,428
-			1,88,037	-	1,88,037
1874 C		12,92,119	1,36,57,094	12,92,119	1,49,49,213

	Actuals for			
Heads	۲ ۲	Non-F	Plan	
	6	Charged	Voted	
1		2	3	
		Rs.	Rs.	
E-District Administration-				
General Establishments			79,45,976	
Sub-divisional Establishments			22,58,510	
Other Establishments			42,58,850	
Suspense			-19,40,999(a)	
Total—E—District Administration			1,25,22,337	
F — Works—				
Original Works			15,46,989	
Total—F—Works			15,46,989	
G-Miscellaneous-				
Discretionary grants by Heads of States, etc.		20,676	/	
Miscellaneous			4,054	
Charges in England—				
Share of the cost of High Commissioner's estal ment debitable to State Government.	blish-		36,775	
Total—G—Miscellaneous		20,676	40,829	
Grand Total		6,99,406	2,89,20,712	
21-ADMINISTRATION OF JUSTICE-				
High Courts		7,24,846		
Law Officers	••		6,14,185	
Civil and Sessions Courts			39,47,645	
Criminal Courts	14.45		2,04,707	
Total		7,24,846	47,66,537	
22—JAILS—				
Jails			48,76,552	
Jail manufactures			2,38,341	
Total			51,14,893	

(a) The minus figure was due to credits being more than the debits in the suspense heads.

	Plan		Total		Grand Total
Chu	arged	Voted	Non-plan	Plan	
	4	5	. 6	7	8
* 1	Rø.	Rs.	Rs.	Rs.	Rs.
			79,45,976		79,45,976
			22,58,510		22,58,510
			42,58,850		42,58,850
	••				-19,40,999
			1,25,22,337	*	1,25,22,337
			15,46,989		15,46,989
	••	• •	15,46,989		15,46,989
			20,676		20,676
		*	4,054		4,054
		**			
	••	··· ·· ··	36,775	••	36,775
			61,505	•• -	61,505
	••	•• 12,92,119	2,96,20,118	12,92,119	3,09,12,237
		** **			
	••	** •• **	7,24,846		7,24,846
		** **	6,14,185	•••	6,14,185
	i		39,47,645	••	39,47,645
			2,04,707		2,04,707
	••		54,91,383		54,91,383
			48,76,552		48,76,552
	••				
	••	••	2,38,341	••	2,38,341
A	**		51,14,893	••	51,14,893

				Actuals for
	Heads	Non-Plan		
			Charged	Voted
	1	•	2	3
			Rs,	Rs.
23	-POLICE-			
	Superintendence			9,52,216
	District Executive Force			3,37,75,854
	Police Training Schools and Colleges			4,92,335
	Village Police			64,281
	Special Police			1,55,70,716
	Home Guards			8,31,998
	Railway Police	'		5,31,250
	Criminal Investigation Department			20,48,955
	Miscellaneous			2,900
	Works			2,98,925

STATEMENT No. 12-DETAILED ACCOUNT OF

Charges in England			600
Deduct—Amount recovered from other G ments, Departments, etc.	overn-	-	—19,600
Total		St	5,45,50,430
26-MISCELLANEOUS DEPARTMENTS-			
Examinations	-	-	16,327
Fire Services			13,29,854
Miscellaneous			3,24,445
Total			16,70,626
Total-C-Administrative Services		14,52,011	9,68,39,331
D-SOCIAL AND DEVELOPMENTAL SERVI 27- SCIENTIFIC DEPARTMENTS-	CES—		
Mines Department	· · · ·		13,49,617
Archaeological Department	-	***	24,409
Grants-in-aid and donations to Scientific So and Institutes.	cieties		100
Museums			65,8 63
Works	-		
Total		· · · · · · · · · · · · · · · · · · ·	14,39,989

Grand Tot		Total	Plan	
	Plan	Non-Plan	Voted	Charged
8	7	6	5	4
Rs.	Rs.	Rs.	Rs.	Rs.
9,52,		9,52,216		
3,37,75,		3,37,75,854		
.4,92,3		4,92,335		
64,2		64,281		
1,55,70,	a www.	1,55,70,716		
8,31,9	Gen .	8,31,998		••
5,31,2		5,31,250		
20,48,9	**	20,48,955		
2,9	••	2,900	••	
2,98,9		2,98,925		
6		600	••	••
—19,6	**			
5,45,50,4	••	5,45,50,430		
16,3		16,327		
13,29,		13,29,854		
3,24,		3,24,445		
16,70,		16,70,626		
9,95,83,	12,92,119	9,82,91,342	12,92,119	
27,67,	14,17,875	13,49,617	14,17,875	
1,12,	87,678	24,409	87,678	
1		100		
	3,77,157	65,863	3,77,157	
4,43,	6,00,000		6,00,000	
6,00, 39,22	24,82,710	 14,39,989	24,82,710	. .

82		
STATE MENT, No. 1	2-DETAILED	ACCOUNT OF
		Actuals for
Heads	N	on-Plan
and well and	Charged	Voted
1	2	3
	Rs.	Rs.
28-EDUCATION-		4 4 4
A-University-		
Grants to Universities		• 6,46,200
Government Arts Colleges		39,53,597
Grangto non-Government Arts Colleges		7,93,580
Government Professional Colleges		2,37,744
Total-A-University		56,31,121
B-Secondary-		
Government Secondary Schools		71,64,613
Direct grants to non-Government Secon	ndary	78,15,994
Schools.		
Grants to Local Bodies for Secondary Educa	ation	2,02,850
Total-B-Secondary	•• * ••	1,51,83,457
C-Primary-		
Government Primary Schools		64,882
	mary	15,68,808
Schools.		2 05 00 205
Grants to Local Bodies for Primary Education	on	2,95,09,296
Total—C—Primary		3,11,42,986
D-Special-		
Government Special Schools	Mar and an	26,09,208
Direct grants to non-Government Special Sc	hools	7,74,300
Total-D-Special		33,83,508
E-Technical Education-	A CARE	
Direction		
Technical Institutions		15,12,032
Grants-in-aid, Contributions, etc.		33,400
Total—E—Technical Educatio	on	15,45,432
A 经历 AT 55 新 200 86 1	and the P	

1965-66					
Pla	n	Total		Grand Total	
Charged	Voted	Non-Plan	Plan		
4	5	6	7	8	
Rs	Rs.	Rs.	Rs.	Rs.	
	-, :				
North Lee .	16,69,179	6,46,200	16,69,179	23,15,379	
A Martine Total	22,10,404	39,53,597	22,10,404	61,64,001	
	10,40,800	7,93,580	10,40,800	18,34,380	
and the second	1,72,670	2,37,744	1,72,670	4,10,414	
are to Mar	50,93,053	56,31,121	50,93,053	1,07,24,174	
	-				
Same	22,52,047	71,64,613	22,52,047	94,16,660	
- constantes	75,09,967	78,15,994	75,09,967	1,53,25,961	
	1		and purg to all, so - i		
••	••	2,02,850	ales I to the ales	2,02,850	
	97,62,014	1,51,83,457	97,62,014	2,49,45,471	
			Perromitie		
Harry	42,978	64,882	42,978	1,07,860	
State	11,97,183	15,68,808	11,97,183	27,65,991	
	95,60,400	2,95,09,296	95,60,400	3,90,69,696	
	1,08,00,561	3,11,42,986	1,08,00,561	4,19,43,547	
we have the	1,08,00,501	3,11,42,900	1,00,00,501	4,19,43,347	
••	12,19,213	26,09,208	12,19,213	38,28,421	
	57,280	7,74,300	57,280	8,31,580	
	12,76,493	33,83,508	12,76,493	46,60,001	
	** **				
· · / wat have	1,98,057		1,98,057	1,98,057	
	44,34,353	15,12,032	44,34,353	59,46,385	
	11,00,000		11 00,000	11,33,400	
Transfer J. 12	57,32,410	15,45,432	57,32,410	72,77,842	

			Actuals for
Heads		Non-	Plan
A State of the second second		Charged	Voted
1		2	3
F-General-		Rs.	Rs.
Direction			8,25,406
Inspection			23,55,508
Scholarships		S	8,44,994
Miscellaneous			36,89,726
Total-F-General			77,15,634
Works			16,800
Grand Total			6,46,18,938
29-MEDICAL		- 1.	
Medical Establishment			13,48,115
Hospitals and dispensaries			1,36,14,605
Grants for medical purposes			3,55,644
Medical Colleges and Schools			61,44,545
Mental Hospital			90,000
Chemical Examiner			13,670
Employee's State Insurance Scheme			6,23,658
Works			10,653
Total			2,22,00,890
30-PUBLIC HEALTH-			
Public Health Establishment			32,89,350
Grants for Public Health purposes		•••	3,96,497
Expenses in connection with epidemic dis	••		7,45,077
Bacteriological Laboratories			2,43,078
Pasteur Institutes			47,103
			4,42,143
Leprosy Works			90,36,935
Expenditure written back from 94-0 Outlay on improvement of Public 1			13,35,300
outside the Revenue Account.			1 55 35 483
Total			1 33 43 484

2

1,55,35,483

• •

• •

N Pla	in	Total		Grand Total
Charged	Voted	Non-Plan	Plan	
4	5	6	7	8
Rs.	Rs.	Rs.	Rs.	Rs.
	397	8,25,406	397	8,25,8
	6,01,408	23,55,508	6,01,408	29,56 9
	33,83,296	8,44,994	33,83,296	42,28,2
	38,01,880	36,89,726	38,01,880	74,91,6
	77,86,981	77,15,634	77,86,981	1,55,02,6
	1,03,113	16,800	1,03,113	1,19,9
	4,05,54,625	6,46,18,938	4,05,54,625	10,51,73,5
	57,506	13,48,115	57,506	14,05,6
	21,45,183	1,36,14,605	21,45,183	1,57,59,7
61.2	14,000	3,55,644	14,000	3,69,6
	48,28,408	61,44,545	48,28,408	1,09,72,9
	19.9 S	90,000		90,0
		13,670		13,6
	3,19,854	6,23,658	3,19,854	9,43,5
		10,653		10,6
	73,64,951	2,22,00,890	73,64,951	2,95,65,8
	52,10,739	32,89,350	52,10,739	85,00,0
	29,58,819 -	3,96,497	29,58,819	33,55,3
	1,57,15,809	7,45,077	1,57,15,809	1,64,60,5
	· · · ·	2,43,078		2,43,0
		47,103		47,1
	2,84,223	4,42,143	2,84,223	7,26,
••		90,36,935		90,36,9
· ·· ·	•• 112 m	13,35,300		13,35,3
			The state of the	3,97,05,

	Heids			Actuls for
			Non	-Plan
			Charged	Voted
	1		2	3
			Rs.	Rs.
31-AGRIC Direc	TULTURE— tion			6,17,517
Super	intendence			3,46,737
Subo	rdinate and Expert staff			32,62,554
Exper	imental Farms			18,79,232
Agric	ultural Demonstration and pro uding Public Exhibitions and fairs	opaganda		4,83,014
	ultural Experiments and Research	• ••		2,59,755
Agric	ultural Education			15,871
Scher	ne for improvement of Agricultura in India.	l Market-		2,79,239
	ts-in-aid, Contributions, etc.			7,93,795
Fishe	ries			15,15,542
Misc	ellaneous			28,42,330
Worl	cs			9,942
	ct-Amount met from Reserve F	unds and	*	
	Total			1,22,94,386
32-RURA	L DEVELOPMENT			
	tion and Organisation			28,39,646
Gran Work	ts-in-aid, Contributions, etc.	••		1,10,24,070 242
work	Total			1,38,63,958
33-ANIM	AL HUSBANDRY-			
Dire				2,30,790
Supe	rintendence			53,710
Vete	rinary Education and Research			5,95,706
Subo	rdinate Establishment			4,59,288
Hosp	oitals and Dispensaries			28,57,777
Bree	ding Operations			13,33,600
Gran	nt-in-aid, Contributions, etc.			6,79,447
Misc	ellaneous			1,79,073
Wor	ks			
	Total		A CONSTRUCT	63,89,391

.86

1965-66 Plan		 Total		Grand Total	
				Grand Total	
Charged	Voted	Non-plan	Plan		
4	5	6	7	8	
Rs.	Rs.	Rs.	Rs.	Rs.	
vo: ••		6,17,517	•	6,17,517	
1. Sell		3,46,737		3,46,737	
··	25,91,343	32,62,554	25,91,343	58,53,897	
69 °	30,63,589	18,79,232	30,63,589	49,42,821	
	24,68,091	4,83,014	24,68,091	29,51,105	
	16,65,624	2,59,755	16,65,624	19,25,379	
1.20	1,30,603	15,871	1,30,603	1,46,474	
	2,95,751	2,79,239	2,95,751	5,74,990	
2,00,000	6,38,747	7,93,795	8,38,747	16,32,542	
	29,74,693	15,15,542	29,74,693	44,90,235	
	1,35,54,191	28,42,330	1,35,54,191	1,63,96,521	
		9,942		9,942	
		-11,142		36,825	
2,00,000	2,73,56,949	1,22,94,386	2,75,56,949	3,98,51,335	
	60,798	28,39,646	60,798	29,00,444	
	7,31,798	1,10,24,070	7,31,798	1,17,55,868	
	7,92,596	242 1,38,63,958	7,92,596	242 1,46,56,554	
	99,577	2,30,790	99,577	3,30,367	
	4,044	53,710	4,044	57,754	
	1,35,579	5,95,706	1,35,579	7,31,285	
	1,14,755	4,59,288	1,14,755	5,74,043	
-	23,61,213	28,57,777	23,61,213	52,18,990	
-	66,65,031	13,33,600	66,65,031		
				79,98,631	
1.	3,84,465	6,79,447	3,84,465	10,63,912	
-	1,38,641	1,79,073	1,38,641	3,17,714	
	1,90,903	-	1,90,903	1,90,903	
-	1,00,94,208	63,89,391	1,00,94,208	1,64,83,599	

Heads Actuals for Non-Plan Charged Voted 2 3 1 Rs. Rs. 34-CO-OPERATION-1,64,396 Direction Superintendence 33,62,245 . . • • 2.00.038 Grants-in-aid 68,698 Miscellancous 2,500 Works • • Deduct-Amount met from Reserve Funds and • • ... Deposit Accounts-Deduct Amount met from Deposit account of grants made by the National Co-operative Development Corporation. Total 37,97,877 35-INDUSTRIES-Industries 25,34,568 • • ... Cottage and Small Scale Industries 3,32,286 2.4 . . Grants-in-aid, Contributions, etc. 5,04,200 Expenditure on development of Coir Industry Development of Handloom Industry 4,30,438 . . • • Works 52,886 • • . . Total 38,54,378 37—COMMUNITY DEVELOPMENT PROJECTS. NATIONAL EXTENSION SERVICE AND LOCAL DEVELOPMENT WORKS— AND A-Community Development Projects-Supervision • • Project/Block Headquarters Animal Husbandry and Agricultural extension Irrigation . . • • Health and Rural Sanitation . . Education • • Social Education 2.4 ۰. . . Communication . . • • . . Rural Arts, Crafts and Industries Multipurpose Projects Housing Total-A-Community Development Projects

STATEMENT No. 12-DETAILED ACCOUNT OF

	Plan	Tota	d	Grand Total
Charged	Voted	Non-plan	Plan	
4	5	6	7	8
Rs.	. A Rs .	Rs.	Rs.	Rs.
	16,673	1,64,396	16,673	1,81,069
	14,16,062	33,62,245	14,16,062	47,78,307
to	28,66,944	2,00,038	28,66,944	30,66,982
	86,973	68,698	86,973	1,55,671
Treaster and		2,500	Section of the section of the	2,500
	-13,51,000		-13,51,000	-13,51,000
				n an
	30,35,652	37,97,877	30,35,652	68,33,529
	13,71,024	25,34,568	13,71,024	39,05,592
	1,21,235	3,32,286	1,21,235	4,53,521
· · ·	21,13,158	5,04,200	21,13,158	26,17,358
	26,252		26,252	26,252
13 CF	6,42,203	4,30,438	6,42,203	10,72 641
		52,886		52,886
	• 42,73,872	38,54,378	42,73,872	81,28,250
an more the	14,85,808		14,85,808	14,85,80 8
	1,27,34,983		1,27,34,983	1,27,34,983
*** 1	38,49,799		38,49,799	38,49,799
	34,19,444		34,19,444	34,19,444
1 × · ·	38,75,522	••	38,75,522	38,75,522
in 199	25,86,879	test victority bei	25,86,879	25,86,879
B- 8-14	29,70,236		29,70,236	29,70,236
S =	37,28,342		37,28,342	37,28,342
127 a - 1.	17,95,128	1.1.1	17,95,128	17,95,128
4 - 3.1.	88,78,645	and the second	88,78,645	88,78,645
	35,40,807		35,40,807	35,40,807
	4,88,65,593		4,88,65,593	4,88,65,593
	the second second second second			

			4 - 4	Actuals for
		-	Non-	Plan
	Heads		Charged	Voted
	- I		2	3
			Rs.	Rs.
E	-National Extension Service-			
	Recurring expenditure on Personnel retained National Extension Service Pattern.	on		1,20,42,06
	Total-B-National Extension Service			1,20,42,061
0	C-Local Development Works			
	Water Supply			
	Other Miscellaneous Schemes		S. 1. 1	
	Total -C-Local Development Works			
3	D-General-			
	Training Schemes			
	Total -DGeneral			
	Grand Total			1,20,42,061
38	-LABOUR AND EMPLOYMENT-			
	Labour •	-		4,03,335
	Factories			1,22,107
	Inspector of Steam boilers			38,833
	Employment and Training		*	5,33,028
	Total			10,97,303
39	-MISCELLANEOUS SOCIAL AND DEVEL MENTAL ORGANISATIONS	.OP-		
	Gazetteer and Statistical Memoirs			
	State Statistics			9,84,865
	Social and Moral Hygiene and Aftercare service	vices		1,80,743
	Rural Welfare Department (Orissa)			1,44,9 5, 949
-	Miscellaneous			
	Total	(1,56,61,557
	Total-D-Social Developmental Services		· · ·	17,27,96,211

Pla	n	Total		Grand Total
Charged	Voted	Non-Plan	Plan	
4	5	6	7	8
Rs.	Rs.	Rs.	Rs.	Rs.
	••	1,20,42,061		1,20,42,061
:	*	1,20,42,061	,	1,20,42,061
	16,80,526		16,80,526	16,80,526
	48,63,091		48,63,091	48,63,091
••	65,43,617		65,43,617	65,43,617
	20,12,120		20,12,120	20,12,120
	20,12,120		20,12,120	20,12,120
••	5,74,21,330	1,20,42,061	5,74,21,330	6,94,63,391
	94,373	4,03,335	94,373	4,97,708
	1,316	1,22,107	1,316	1,23,423
÷. (38,833		38,833
	1,87,107	5,33,028	1,87,107	7,20,135
:	2,82,796	10,97,303	2,82,796	13,80,099
	1,07,921		1,07,921	1,07,921
••	12,42,742	9,84,865	12,42,742	22,27,607
••	1,06,952	1,80,743	1,06,952	2,87,695
•••••	1,13,05,764	1,44,95,949	1,13,05,764	2,58,01,713(a)
	2,82,807		2,82,807	2,82,807

1965-66

(a) Includes Rs. 3,904 met out of Contingency Fund during 1964-65 but recouped to the Fund during 1965-66.

1,56,61,557

17,27,96,211

1,30,46,186

19,10,75,465

2,87,07,743

36,38,71,676

1,30,46,186

19,08,75,465

..

2,00,000

12101 (*	100.14 1400	Actuals for
Heads		Non-P	lan
andre network .		- Charged	Voted
1		2	3
E-MULTIPURPOSE RIVER SCHEMES, GATION AND ELECTRICITY SCHEMES-		Rs.	Rs,
42MULTIPURPOSE RIVER SCHEMES- A-Working Expenses- Hirakud Dam Project, Stage I-			
I-Dam and Appurtenant Works-			
Maintenance and Repairs			22,65,389
3.7 day Establishment			6,23,985
I the State Tools and Plant			1,82,174
Suspense			2,08,996
Total—I			32,80,544
31 II-Main Canals, Branches, Distributaries and Courses-	Water		
Extensions and Improvements			2,29,991
Maintenance and Repairs			12,16,006
Establishment			3,98,303
Tools and Piant		··· ··	1,16,335
Suspense		· · · · ·	35,744
t S Total—II ···			19,96,379
III—Hydro-Electric Installations—			
Maintenance and repairs			21,76,362
Establishment			2,86,018
Tools and Plant	••		83,539
Suspense		••	37,258
Total—III			25,83,177
Total-Hirakud Oam Project, Stage-I		••	78,60,100
Hirakud Dam Project, Stage-II-			1
Maintenance and Repairs Establishment	••*	-	18,47,329
Tools and Plant		10 10 1 10 10 10 10 10 10 10 10 10 10 10	2,35,546 68,798
Suspense Suspense		1 1 1 1 1 1 1 1 1 1 1 1 1 1 1 1 1 1 1	53,919
Total-Hirakud Dam Project, Stage-II			22,05,592
Total-A-Working Expenses		· · · · · ·	1,00,65,692

P	lan	Tota	d i	Grand Total
Charged	Voted	Non-Plan	Plan	
4	5	6	7	8
Rs.	Rs.	Rs.	Rs.	·Rs.
				a mineral -
, mes				
	**	in the second		H H H H
With the second			and the a	
v. 0.		22,65,389		22,65,389
in the sta nd		6,23,985	•••	6,23,985
		1,82,174		1,82,174
-		2,08,996		2,08,996
	** **	32,80,544	3	32,80,544
	-	2,29,991	••	2,29,991
		12,16,006		12,16,006
		3,98,303		3,98,303
-		1,16,335		1,16,335
		35,744	· · · ·	35,744
-		19,96,379	2362.75	19,96,379
_		21,76,362		21,76,362
		2,86,018		2,86,018
and the s		83,539		83,539
and the second		37,258	- 100 - 100	37,258
a la serie de la s		25,83,177	me tal 1 o	25,83,177
and a state		78,60,100		Transfer and the second
		78,00,100		78,60,100
april -		18,47,329		18,47,329
		2,35,546	inter a line	2,35,546
-	-	68,798		68,798
	-	53,919 22,0 5 ,592	•••	53,919
-		1,00,65,692		22,05,592 1,00,65,692
the state of the s	A	1		

		Actuals for
Heads	Non-P	lan
and a second	Charged	Voted
1.11	2	3
	Rs.	Rs.
B-Interest-		
Hirakud Dam Project, Stage 1	·	2,61,82,938
Hirakud Subsidiary Power House Project, Stage II.	-	52,79,318
Delta Irrigation Scheme		1,32,49,689
Balimela Dam Project		66,02,970
Total—B—Interest		5,13,14,915
C-Other Revenue Expenditure-		
Investigation of Multipurpose River Schemes-		1 m
Preliminary Expenses-		
Establishment		
Tools and Plant	÷	••
Miscellaneous _	10 - 10	
Total—C—Other Revenue Expenditure _	-	-
Grand Total -	-	6,13,80,607
-IRRIGATION, NAVIGATION, EMBANKMENT AND DRAINAGE WORKS (COMMERCIAL)-		
A—Irrigation Works—		
(a) Unproductive works—	15	
(i) Working Expenses-		
Extensions and Improvements _	-	1,90,309
Maintenance and Repairs _	-	16,58,245
Establishment -	-	5,30,302
Tools and Plant	-	81,057
Suspense _	-	5,007
Total-(i)-Working Expenses	-	24,64,920
(ii) Interest—		-
Interest _	-	1,01,63,324
Total _	- 41	1,26,28,244

STATEMENT NO. 12-DETAILED ACCOUNT OF

Pla	n	Tota	1951	Grand Total
Charged	Voted	Non-Plan	Plan	
4	5	6	7	8
Rs.	Rs.	Rs.	Rs.	Rs.
		2,61,82,938		2,61,82,938
		52,79,318		52,79,318
-		1,32,49,689		1,32,49,689
-		66,02,970		66,02,970
-		5,13,14,915		5,13,14,915

-	9,27,248		9,27,248	9,27,248
	86,704		86,704	86,704
•••	16,52,401		16,52,401	16,52,401
	26,66,353	**	26,66,353	26,66,353
	26,66,353	6,13,80,607	26,66,353	6,40,46,960

		1,90,309		1,90,309
1. A.		16,58,245		16,58,245
		5,30,302		5,30,302
		81,057		81,057
		5,007		5,007
•••	-	24,64,920		24,64,920
	-	1,01,63,324		1,01,63,324
-	-	1,26,28,244	1	1,26,28,244

			Actuals for
Heads	~	Non-	Plan
and a state		Charged	Voted
1		2	3
a second second second		Rs.	Rs.
44—IRRIGATION, NAVIGATION, EMBANKME AND DRAINAGE WORKS (NON-COMMERC A—Irrigation Works— (i) Works—	NT CIAL)—		
Extensions and Improvements			6,453
Maintenance and Repairs			17,30,369
Establishment			13,170
Tools and Plant			3,288
Total-Works			17,53,280
(ii) Miscellaneous Expenditure-			
Establishment			
Tools and Plant			
Miscellaneous	. And		-8,462 (a)
Grants-in-aid			35,000
Total-Miscellaneous Expenditure			26,538
Total—A—Irrigation Works	19		17,79,818
B-Navigation, Embankment and Drainage Works-	-		
(i) Works—			
Extensions and Improvements			27,953
Maintenance and Repairs		2,153	26,47,166
Establishment			3,11,571
Tools and Plant			82,664
Suspense		*	19,46,651
Deduct—Amount met from Reserve Funds and Deposit Accounts—			
Deduct-Amount met from Famine Relief Fund			-7,40,000
Total—Works	**	2,153	42,76,005
(ii) Miscellaneous Expenditure-			
Grants-in-aid Total—B– Navigation, etc. Grand Total	 	2,153 2,153 2,153	20,100 42,96,105 60,75,923

(a) The minus figure was due to withdrawal of expenditure on works by transfer to a nother work.

Pla	n	Total		GrandTotal
Charged	Voted	Non-Plan	Plan	
	5	6	7	8
Rs.	Rs.	Rs.	Rs.	Rs.
		6,453		6,45
**		17,30,369		17,30,35
		13,170	÷.,	13,17
	••	3,288		3,28
••		17,53,280	••	17,53,28
	4,08,619		4,08,619	4,08,61
	1,02,215		1,02,215	1,02,21
	12,50,807		12,50,807	12,42,34
••		35,000		35,00
	17,61,641	26,538	17,61,641	. 17,88,17
••	17,61,641	17,79,818	17,61,641	35,41,4:
••	••	27,953		27,9
		26,49,319		26,49,3
**	•••	3,11,571		3,11,5
		82,664	••	82,6
**		19,46,651		19,46,6
	. · · · · ·			7,40,0
•	••	42,78,158		42,78,1
-		20,100 42,98,258		20,1 42,98,2
-	17,61,641	60,78,076	17,61,641	42,98,2 78,39,7

Actuals for

Heads		Non-plan		
		Charged	Voted	
1		2	3	
		Rs.	Rs.	
45-ELECTRICITY SCHEMES-	1			
A-Hydro-Electric Schemes-				
Machkund Hydro-Electric (Joint) Scheme-				
(i) Working Expenses—				
Maintenance Proper	••		35,38,731	
Hirakud Power Utilisation Scheme-	4			
(i) Working Expenses—				
Maintenance Proper		•• •	30,96,300	
Total-(i) Working Expenses	••	e .	66,35,031	
(ii) Interest—				
A-Hydro-Electric Schemes -				
Machkund Hydro-Electric (Joint) Scheme-				
Interest			17,60,451	
B-Thermo-Electric SchemeS - Talcher Thermal Scheme-	*			
Interest	••	••	1,05,28,812	
Total—Interest			1,22,89,263	
(iii) Other Revenue Expenditure—				
Establishment charges			52,079	
Total—45—Electricity Schemes	••		1,89,76,373	
Total—E—Multipurpose River Schemes, etc.		2,153	9,90,61,147	

1965-66				
Pla	n	Tot	al	Grand Total
Charged	Voted	Non-Plan	Plan	
4	5	6	7	8
Rs.	Rs.	Rs.	Rs.	Rs.

••	**	35,38,731	 35,38,731
		30,96,300	 30,96,300
		66,35,031	 66,35,031

		17,60,451		17,60,451
				*
		1,05,28,812		1,05,28,812
·•		1,22,89,263		1,22,89,263
		52,079		52 ,07 9
		1,89,76,373		1,89,76,373
**	44,27,994	9,90,63,300	44,27,994	10,34,91,294

			Actuals for
Heads		Noi	n-plan
		Charged	Voted
1		2	3
		Rs.	Rs.
F-PUBLIC WORKS (INCLUDING ROADS) SCHEMES OF MISCELLANEOUS PU IMPROVEMENTS-	AND BLIC		
50 PUBLIC WORKS			
OriginalWorks-Buildings-			
Taxes on Income			1,813
Land Revenue			5,04,259
Excise			34,950
Forest			57,167
Registration			17,353
General Administration	••	51,850	3,83,494
Administration of Justice			2,06,408
Jails		1.0	2,17,952
Police	• •		88,183
Education	••	-	2,07,686
Medical	••		3,30,662
Public Health		••	15,598
Agriculture	**		
Animal Husbandry			1,01,033
Industries		••	12,894
Civil Works	•	1,584	6,47,913
Stationery and Printing			56,526
Miscellaneous Departments	••	••	4,34,495
Original Works—Communications		**	64,05,299
Repairs	••	1,88,715	2,50,43,625
Establishment			50,53,457
Tools and Plant	**	**	34,70,538
Furniture	•••	••	7,572
Grants-in-aid			
	••		2,42,773
Suspense			-1,05,17,468(b)
Transfer of grants for Road Development to Deposit Head "Subventions from Co Road Fund".	entral		15,00,000
Deduct—Amount met from 'Subventions Central Road Fund'	from		••
Expenditure written back from '103- Ca Outlay on Public Works' outside the Rev Account.		**	3,12,800
Total		2,42,149	3,48,36,982
Total—F—Public Works, etc.			
Total-r-rublic works, etc.	415	2,42,149	3,48,36,982

(b) The minus figure was due to credits being more than the debits in the suspense heads.

-	10	n	e	
	н		л	
1		U	2	

1965-66

	Plan		1]	Grand Total
Charged	Voted	Non-Plan	Plan	
4	5	6	7	8
Rs.	Rs.	Rs.	Rs.	Rs.
	1. A.			
**	-7,394 (a)	1,813	7,394	
2.4.4	25,479	5,04,259	25,479	5,29,738
		34,950	••	34,950
••	-24(a)	57,167	24	57,143
÷÷	+•	17,353		17,353
	3,094	4,35,344	3,094	4,38,43
1 1 1 1 1 1 1 1 1 1 1 1 1 1 1 1 1 1 1	Ebber 144	2,06,408		2,06,40
	1,67,609	2,17,952	1,67,609	3,85,56
	-455 (a)	88,183	-455	87,72
	11,87,604	2,07,686	11,87,604	13,95,29
14. L	42,13,608	3,30,662	42,13,608	45,44,27
44	82,335	15,598	82,335	97,93
	13,27,123		13,27,123	13,27,12
	29,78,093	1,01,033	29,78,093	30,79,12
	31,22,810	12,894	31,22,810	31,35,70
	-4,432 (a)	6,49,497	-4,432	6,45,06
		56,526		56,520
	5,07,135	4,34,495	5,07,135	9,41,63
	21,90,639	64,05,299	21,90,639	85,95,93
••		2,52,32,340	21,00,000	2,52,32,34
••	2,69,320	50,53,457	2,69,320	
		34,70,538	61,535	53,22,77
	61,535		01,555	35,32,07
••	••	7,572		7,572
••		2,42,773	•• •	2,42,773
••		-1,05,17,468		-1,05,17,468
		15,00,000	**	15,00,000
	5 26 044			5 26 044
				5,26,944
		3,12,800		3,12,800
	1,55,97,135	3,50,79,131	1,55,97,135	5,06,76,266
	1,55,97,135	3,50,79,131	1,55,97,135	5,06,76,266

(a) The minus figure represents credits to works taken as reduction of expenditure.

			Actuals for
Heads		Non-I	olan
		Charged	Voted
1		2	3
	1	Rs.	Rs.
G-TRANSPORT AND COMMUNICATI (OTHER THAN ROADS)—	ONS		
53—PORTS AND PILOTAGE—			
Ports Establishment		*2*	2,69,121
Miscellaneous	••		10,000
Total			2,79,121
57-ROAD AND WATER TRANSPORT SCHE	MES-	-	
A-Road Transport-	••		
(i) Working Expenses-	••		C 10 010
Direction	••	••	6,13,812
Operation	••		1,61,74,562
Total-Working Expenses			1,67,88,374
(ii) Interest—			
Interest	••		9,62,100
Total—A—Road Transport	••		1,77,50,474
B-Water Transport-			
(i) Working Expenses— Operation			1,807
	••	,	1,007
(ii) Interest			5,500
Total—B—Water Transport			7,307
Total-57-Road and Water Transport Sch	emes		1,77,57,781
Total-G-Transport and Communication,	etc.		1,80,36,902
I-MISCELLNEOUS			
64—FAMINE RELIEF— A—Famine Relief—			
Salaries and Establishment			5,42,866
Reliefworks			58,36,458
Gratuitous Relief			18,64,279
Miscellaneous			46,16,818
Deduct—Amount met from Reseve Funds and Deposit Accounts—			
Deduct-Amount met from Famine Relief Fu	nd		-36,95,000
Total-A-Famine Relief			91,65,421
B—Transfer to Famine Relief Fund Grand Total		50,00,000 50,00,000	91,65,421

no roun

Plan		Tota	Total	
Charged	Voted	Non-Plan	Plan	
4	5	6	7	8
Rs.	Rs.	Rs.	Rs.	Rs.
-				
	· · · ·	2,69,121	••	2,69,12
•••	•••	10,000		10,00
	***	2,79,121		2,79,12
		6,13,812		6,13,8
		1,61,74,562		1,61,74,5
•	•••	1,67,88,374		1,67,88,3
·		9,62,100		9,62,1
**		1,77,50,474		1,77,50,4
-		1,807	-	1,8
		5,500	•	5,5
		7,307		7,3
		1,77,57,781 1,80,36,902		1,77,57,7 1,80,36,9
		5,42,866	_	5,42,8
*		58,36,458		58,36,4
**		18,64,279		18,64,2
	-	46,16,818		46,16,8
		26.05.000		
		- 36,95,000	-	
2		91,65,421 50,00,000		91,65,4 50,00,0
-		1,41,65,421		1,41,65,4

	12-01	inited not	Actuals for	
Heads		Non-plan		
		Charged	Voted	
. 1		2	3	
		Rs.	Rs.	
65—PENSIONS AND OTHER RETIREM BENEFITS—	ENT			
Superannuation and Retired Allowances	.4	20,968	39,09,388	
Compassionate allowances			10	
Gratuities			10,50,536	
Family Pensions	••		72,989	
Donation to Provident Funds			1,67,932	
Equated payments on account of Capital O on Sterling Pensions to the Government of I	utlay ndia.	-	16,429	
Charges in England-Other Civil Services in 1	India		11,351	
Deduct-Pensionary charges transferred to Comm Departments and concerns.	nercial		-7,76,682	
Total		20,968	44,51,953	
66-TERRITORIAL AND POLITICAL PENSION	NS—			
Territorial and Political pensions			1,59,008	
Charitable Allowances			50	
Total			1,59,058	
67—PRIVY PURSES AND ALLOWANCES INDIAN RULERS—	OF			
Privy Purses and Allowances of Rulers of I grated States and Allowances of their relat and servants—				
(i) Integrated States /	-	***	2,73,934	
Total			2,73,934	
68-STATIONERY AND PRINTING-				
I-Stationery-				
Stationery Offices and Stores			2,45,383	
Purchase of Stationery Stores			13,24,257	
Discount on Plain paper used with Stamps		••	5,991	
Purchase of Plain paper used with stamps			21,683	
Total—I—Stationery			15,97,314	

-	-	V -1
т		5
-	-	-

Plan		Total		Total Grand Total	
Charged	Voted	Non-Plan	Plan		
4	5	6 -	7	8	
Rs.	Rs.	Rs.		Rs.	
15.	-	39,30,356	· · · ·	39,30,356	
-	· · · ·	10		10	
-		10,50,536	**	10,50,536	
-	-	72,989		72,989	
-	-	1,67,932		1,67,932	
-	- 12	16,429		16,429	
-	-	11,351		11,351	
-					
-		44,72,921		44,72,921	
		1,59,008		1,59,008	
-		50		50	
-		1,59,058		1,59,058	
				•	
		2,73,934		2,73,934	
-	_	2,73,934		2,73,934	
		2,45,383		2,45,383	
-	-	13,24,257		13,24,257	
-	-	5,991		5,991	
-	an a	21,683		21,683	
-	-	15,97,314		15,97,314	

	daniele Billing Grant		-	Actuals for	
	Heads		Non-Plan		
			Charged	Voted	
	1		2 .	3	
			Rs.	Rs.	
11-	-Printing- Government Presses			51,17,267	
	Printing at Private Presses	•••	· · ·	73,194	
		••	••	13,194	
	Printing of Text Books				
	Cost of printing work done by other Govern	1	••	10,905	
	Deduct—Cost of printing work done fo Governments and paying departments.	or other	•• .	-2,00,714	
	Total-II-Printing			50,00,652	
70 -	-FOREST	••		65,97,966	
	General Direction			1,98,641	
	Conservancy and works		5,015	31,12,207	
	Establishment			73,07,028	
	Charges in England			67	
	Total		5,015	1,06,17,943	
71	-MISCELLANEOUS-				
	Cost of Books and Periodicals			20,267	
	Donations for charitable purposes			20,341	
	Special Commissions of Enquiry			3,00,200	
	Petty Establishments Irrecoverable temporary loans and advances	written		37,30,616 18	
	off. Expenditure on Displaced Persons			6,34,477	
	Rents, rates and taxes			1,420	
	Grants-in-aid, Contributions, etc.			74,85,052	
	Expenditure on account of State Prison Detenus.	ers and	••	7,618	
	Charges in connection with the Village Par Act.	nchayats	••	1,21,125	
	Training		· · · · · · · · · · · · · · · · · · ·	4,54,197	
	Miscellaneous and unforeseen charges			46,48,012	
	Loss or gain by exchange			180	
	Deduct-Amount met from Reserve Fun Deposit Accounts-	ids and	-		
	Deduct -Amount met from Famine Relief	Fund		-14,64,260	
-	Total	•••		1,59,59,263	
	Total-I-Miscellaneous		50,25,983	4,72,25,538	

- EXPENDITURE BY MINOR HEADS-contd.

- C.	-	-	-	- 22	
- 1	u	6	5	6	F
	~	v	-	 U	A

Plar	1	Tota	1	Grand Total
Charged	Voted	Non-Plan	Plan	
4	5	6	7	8
Rª.	Rs.	Rs.	Rs.	Rs.
	4,99,820	51,17,267	4,99,820	56,17,087
		- 73,194		73,194
	14,22,376		14,22,376	14,22,376
11		10,905		10,905
-	3			2,00,714
	19,22,196	50,00,652	19,22,196	69,22,848
and the literation	19,22,196	65,97,966	19,22,196	85,20,162
	52,850	1,98,641	52,850	2,51,491
	36,95,018	31,17,222	36,95,018	68,12,240
1.1	7,56,818	73,07,028	7,56,818	80,63,846
		.67		67
	45,04,686	1,06,22,958	45,04,686	1,51,27,644
		20,267	-	20,267
42		. 20,341	-	20,341
		3,00,200	- 2.5	3,00,200
	4,76,057	37,30,616	4,76,057	42,06,673
		18	1 1-	18
	60,732	6,34,477	60,732	6,95,209
det.		1,420	-	1,420
	5,44,000	74,85,052	5,44,000	80,29,052
	••	7,618		7,618
		1,21,125		1,21,125
10.00		4,54,197	l	4,54,197
Contra The	18,03,844	46,48,012	18,03,844	64,51,856
		180		180
		-14,64,260	-	-14,64,260
The state	28,84,633	1,59,59,263	28,84,633	1,88,43,896
4,744	93,11,515	5,22,51,521	93,11,515	6,15,63 036

STATEMENT NO. 12-DETAILED ACCOUNT OF

		Actuals for
Hæds	Non	Plan
5.1	Charged	Voted
1	2	3
II—MISCELLANEOUS CAPITAL ACCOUNT WITHIN THE REVENUE ACCOUNT— 72—COMMUTATION OF PENSIONS—	Rs. T	Rs.
Capital expenditure transferred from '120- Payments of Commuted value of Pensions'		30,453
Total		30,453
Total—II—Miscellaneous, etc.		30,453
J-CONTRIBUTIONS AND MISCELLANEOU: ADJUSTMENTS- 76-OTHER MISCELLANEOUS COMPENSATION AND ASSIGNMENTS-		
Other Miscellaneous Assignments, Compensations, etc	•	
Land Revenue		42,32,248
State Excise Duties		55,714
Other Taxes and Duties		26,67,440
Miscellaneous		5,400
Total		69,60,802
Total—J—Contributions, etc.	• •	69,60,802
78—A—EXPENDITURE CONNECTED WITH THI NATIONAL EMERGENCY—	E	
A—Civil Defence—		
Miscellaneous		3,31,904
Total—K—Extraordinary Items		3,31,904
Total-Expenditure on Revenue Account .		3,31,904 51,63,68,302
A4—CAPITAL ACCOUNT OF SECURITY PRINT ING PRESS AND COMPENSATION ON THE ABOLITION OF ZAMINDARI SYSTEM OUT SIDE THE REVENUE ACCOUNT—	-	51,05,06,502
92—PAYMENT OF COMPENSATION TO LANE HOLDERS, ETC., ON THE ABOLITION OF THE ZAMINDARI SYSTEM—	2	
Compensation		38,01,222
Deduct—Amount met from Reserve Funds and Deposit Accounts—		
Deduct—Amount met from the Zamindari Aboli- tion Fund.		—38,01,222
Total	· · · ·	
Total—AA—Capital Account, etc.		

		Tota	1	Grand Total
Voted	i.	Non-Plan	Plan	
5		6	7	8
Rs.	•	Rs.	Rs.	Rs.
-	*	30,453		30,453
		30,453		30,453
		30,453		30,453

EXPENDITURE BY MINOR HEADS-contd.

1965-66

Charged 4

Rs.

...

• •

Plan -

		42,32,248		42,32,248
	'	55,714	-	55,714
	-,	26,67,440		26,67,440
-	-	5,400	-	5,400
-		69,60,802		69,60,802
		69,60,802		69,60,802

		3,31,904		3,31,904
		3,31,904	-	3,31,904
-	-	3,31,504	-	3,31,904
2,00,000	22,23,93,534	67,01,70,257	22,25,93,534	91,30,63,791

-		38,01,222	-	38,01,222
-	-		-	-38,01,222
-	-	-	-	
		5	-	

STATEMENT NO. 12-DETAILED ACCOUNT OF

	Non-I	Plan
Heads	Charged	Voted
1	2	3
and the second second second	Rs.	Rs.
DD—CAPITAL ACCOUNT OF SOCIAL AND DEVELOPMENTAL SERVICES OUTSIDE THE REVENUE ACCOUNT—		
94—CAPITAL OUTLAY ON IMPROVEMENT OF PUBLIC HEALTH—		
Municipal Water Supply and Drainage Schemes		9,00,016
Deduct-Receipts and Recoveries on Capital Account.	-	-
Deduct-Expenditure written back to "30- Public Health".	-	
Total	-	9,00,016
95—CAPITAL OUTLAY ON SCHEMES OF AGRICULTURAL IMPROVEMENT AND RESEARCH—		
Irrigation works in charge of Chief Engineer, Irrigation.	-	·
Irrigation works in charge of Chief Engineer (Rural Engineering Organisation)		14.
Scheme for Agricultural Improvement and Research.	-	-
Tube well Irrigation		
Lift Irrigation		
Total		
96-CAPITAL OUTLAY ON INDUSTRIAL AND ECONOMIC DEVELOPMENT-		
Capital Outlay on Departmental Commercial Undertakings.	-	-43,382 (a)
Investments in Government Commercial and Industrial Undertakings.		35,14,000
Investments in other Commercial and Industrial Undertakings.		••
Investments in Co-operative Societies		19,83,000
Deduct-Receipts and recoveries on Capital Account.	••	••
Total		54,53,618
Total-DD-Capital Account of Social and Developmental Services, etc.	••	63,53,634

(a) The Minus figure was due to credits in the Personal Ledger accounts being more than the debits.

EXPENDITURE BY MINOR HEADS-contd.

	and the second s		and the second second	¬
Plar		Tot		Grand Total
Charged	Voted	Non-Plan	Plan	
4	5	6	7	8
Rs.	Rs.	Rs.	Rs.	Ra.
1,41,500	25,02,863	9,00,016	26,44,363	35,44,379
	1,314	• ••	1,314	1,314
	-13,35,300	-	-13,35,300	-13,35,300
1,41,500	11,68,877	9,00,016	13,10,377	22,10,393
	5,65,197	1	5,65,197	5,65,197
2,020	1,47,53,823		1,47,55,843	1,47,55,843
	8,01,621		8,01,621	8,01,621
	14,82,693		14,82,693	14,82,693
	34,99,389		34,99,389	34,99,389
2,020	2,11,02,723	···· /	2,11,04,743	2,11,04,743
	21,28,950	-43,382	21,28,950	20,85,568
	3,22,13,000	35,14,000	3,22,13,000	3,57,27,000
	4,60,000		4,60,000	4,60,000
	37,02,750	19,83,000	37,02,750	56,85,750
•.	-2,36,787		-2,36,787	2,36,787
	3,82,67,913	54,53,618	3,82,67,913	4,37,21,531
1,43,520	6,05,39,513	63,53,634	6,06,83,033	6,70,36,667

STATEMENT NO. 12-DETAILED ACCOUNT OF

		Actuals fo
	Non-P	lan
Heads -	Charged	Voted
1	2	3
	Rs.	Rs.
EE—CAPITAL ACCOUNT OF MULTIPURPOSE RIVER SCHEMES, IRRIGATION AND ELEC- TRICITY SCHEMES OUTSIDE THE REVENUE ACCOUNT—		
98—CAPITAL OUTLAY ON MULTIPURPOSE RIVER SCHEMES—		
Hirakud Dam Project—Stage I—		
I-Dam and Appurtenant Works-		
Works		
Establishment		
Tools and Plant		
Suspense	· · · · · · · · · · · · · · · · · · ·	·
Deduct-Receipts and Recoveries on Capital Account.	· · · 2	••
Total—I—Dam and Appurtenant Works		
II-Main Canals, Branches, Distributaries and Water Courses-		
Works		
Establishment	·	
Tools and Plant		
Total—II—Main Canals, Branches, Distri- butaries and Water Courses.		
III-Hydro-Electric Installations-		
Works		••
Establishment -		
Tools and Plant		
Suspense		
Deduct-Receipts and Recoveries on Capital Account	•• •	
Total-III-Hydro-Electric Installations		
Total-Stage I		

Pla	n	Tota	al	Grand Total
Charged	Voted	Non-Plan	Plan	
4	5	6	7	8
Rs.	Rs.	Rs.	Rs.	Rs.
	1			
25,300	10,32,177		10,57,477	10,57,4
	2,55,757		2,55,757	2,55,7
	72,700		72,700	72,7
	10,10,764		10,10,764	10,10,7
	-22,10,306		-22,10,306	-22,10,3
25,300	1,61,092		1,86,392	1,86,3
	Part of the second			
	5,78,142		5,78,142	5,78,1
••	1,62,055	•••	1,62,055	1,62,0
••	46,513	-	46,513	46,5
	7,86,710		7,86,710	7,86,
,	7,00,710	1	7,00,710	7,00,
	1,14,199		1,14,199	1,14,
	31,456		31,456	31,4
	9,223	-	9,223	9,2
	4,87,777		4,87,777	4,87,3
 25,300	24,53,645 15,05,843	••	-24,53,645 -14,80,543	24,53,0 14,80,5

EXPENDITURE BY MINOR HEADS-contd.

а.	1
	4
	-

STATEMENT NO. 12-DETAILED ACCOUNT OF

Real Providence		Actuals for Non-Plan		
1		2	3	
Stage II-		Rs.	Rs.	
Hirakud Subsidiary Power House Project	ct-			
Works		1	· · · ·	
Establishment		-	-	
Tools and Plant	-	***		
Suspense				
Deduct-Receipts and Recoveries or Account	Capital		••	
Total– Stage II				
Total-Hirakud Dam Project				
Delta Irrigation Scheme-				
Works				
Establishment				
Tools and Plant				
Suspense				
Deduct-Receipts and Recoveries of Account.	on Capital		••	
Total		x		
Balimela Dam Project-				
I-Dam and Appurtenant Works-				
Works				
Establishment				
Tools and Plant				
Suspense				
Deduct—Amount transferred to other ments—50 per cent share of expendit verable from Government of Andhra 1	ure reco-		••	
Deduct-Receipts and Recoveries on Account.	Capital	••	. ••	
Total-I-Dam and AppurtenantW	orks			

Actuals for

EXPENDITURE BY MINOR HEADS-contd.

1965-66	
---------	--

Pla	Plan		Total	GrandT ota l
Charged	Voted	Non-Plan	n Plan	
.4	5	6	7	8
Rs.	Rs.	Rs.	Rs.	Rs.
	5,65,976	_	5,65,976	5,65,976
	1,55,899		1,55,899	1,55,899
	45,535		45,535	45,535
	-2,34,342 (a)		-2,34,342	2,34,342
••	46,683 (b)	••	46,683	46,683
	5,79,751		5,79,751	5,79,751
25,300	9,26,092		9,00,792	9,00,792
1,46,252	2,94,32,442		2,95,78,694	2,95,78,694
	22,55,802		22,55,802	22,55,802
	5,42,358		5,42,358	5,42,358
		•••		
1,46,252	2,58,59,396		2,60,05,648	2,60,05,648
	1,35,13,003		1,35,13,003	1,35,13,003
	19,28,238		19,28,238	
	2,26,681	••	2,26,681	19,28,238 2,26,681
	33,02,454		33,02,454	33,02,454
	-1,00,00,000	•••		1,00,00,000
	40,677	•••	40,677	40,677
	89,29,699		89,29,699	89,29,699
(a) The minus	figure was due to	credits	being more than the	debits in the

(a) The minus figure was due to credits being more than the debits in the suspense heads.

(b) The plus figure is due to withdrawal of excess credit booked in 1964-65.

/ 116

STATEMENT NO 12-DETAILED ACCOUNT OF

		Actuals for
tere Heads		Non-Plan
	Charge	ed Voted
1	2	
	Rs	Rs
11-Balimela Power Scheme-		
Works		
Establishment		
Tools and Plant		
Suspense		
Deduct-Receipts and Recoveries on Capital Account	int	
Total-II-Balimela Power Scheme .		
Total-Balimela Dam Project		
Grand Total		-
99—CAPITAL OUTLAY ON IRRIGATION, NAV GATION, EMBANKMENT AND DRAINAG WORKS (COMMERCIAL)— A—Irrigation Works—	I- E	
2—Unproductive—		
Works		_
The APP Annual		
Tools and Plant		
Curmenta		
Deduct—Receipts and Recoveries on Capital Acco		
Tetal		_
100—CAPITAL OUTLAY ON IRRIGATION, NAV GATION, EMBANKMENT AND DRAINAG WORKS (NON-COMMERCIAL)—	1 -	
A-Irrigation Works-		
Works		8,54,854
Establishment		52,865
Tools and Plant		13,197
Total-A-Irrigation Works		9,20,916

EXPENDITURE BY MINOR HEADS-contd.

Р	Plan		al	Grand Total
Charged	Voted	Non-Plan	Plan	1. 4. 1. 1.
4	5	6	7	8
Rs.	Rs.	Rs.	Rs.	Rs.
- /	64,59,490		64,59,490	64,59,490
-	16,70,746		16,70,746	16,70,746
-	1,07,552		1,07,552	1,07,552
	19,55,659		19,55,659	19,55,659
-	2,53,402		-2,53,402	-2,53,402
	99,40,045		99,40,045	99,40,045
	1,88,69,744		1,88,69,744	1,88,69,744
1,71,552	4,38,03,048		4,39,74,600	4,39,74,600

-	4,03,15,814	•••	4,03,15,814	4,03,15,814
-	27,79,275		27,79,275	27,79,275
-	6,22,383		6,22,383	6,22,383
-	9,62,488		9,62,488	9,62,488
-	2,46,090		2,46,090	-2,46,090
-	4,25,08,894		4,25,08,894	4,25,08,894

-	12,32,253	8,54,854	12,32,253	20,87,107
		52,865		52,865
-	-	13,197		13,197
-	12,32,253	9,20,916	12,32,253	21,53,169

		n.
а.	т	Υ.
		0
	-	~

Actuals for Non-Plan Heads Charged Voted 1 2 3 Rs. Rs. B-Navigation, Embankment and Drainage Works-Works 60,180 • • .. Establishment 3,721 • • ... **Tools and Plant** 929 . . Suspense Deduct-Receipts and Recoveries on Capital . . • • Account. Total-B-Navigation, etc. 64,830 .. •• 9,85,746 Grand Total ... • • 101-CAPITAL OUTLAY ON ELECTRICITY SCHEMES 13 - Thermo - Electric Schemes -Talcher Thermal Scheme-. . Works 22 Establishment **Tools and Plant** Suspense • • Deduct-Receipts and Recoveries on Capital Account. Total-B-Thermal Schemes Grand Total • • • • 9,85,746 Total-EE-Capital Account of Multipurpose . . River Schemes, etc. FF—CAPITAL ACCOUNT OF PUBLIC WORKS (INCLUDING ROADS) AND SCHEMES OF MISCELLANEOUS PUBLIC IMPROVEMENTS OUTSIDE THE REVENUE ACCOUNT— 103-CAPITAL OUTLAY ON PUBLIC WORKS-Rental Housing Schemes financed out of Life Insurance Corporation Loan-79,82,496 Works Establishment 3,75,019 ... *** 2,79,936 **Tools and Plant**

..

...

86,37,451

STATEMENT No. 12 DETAILED ACCOUNT OF

Total

1		1	1	0	2
		1	l.		,
-	-			-	

EXPENDITURE BY MINOR HEADS- contd.

1965-66

Plan	Plan			Grand Total
Charged	Voted	Non-Plan	Plan	
4	5	6	7	8
Rs.	Rs.	Rs.	Rs.	Rs.
1				
	95,71,609	60,180	95,71,609	96,31,789
1264 <u>-</u>	5,91,970	3,721	5,91,970	5,95,691
874	1,47,767	929	1,47,767	1,48,696
	51,515		- 51,515	
	-1,143		-1,143	—1,143
	1,02,58,688	64,830	1,02,58,688	1,03,23,518
7.	1,14,90,941	9,85,746	1,14,90,941	1,24,76,687
	6,51,02,260		6,51,02,260	6,51,02,260
	12,80,472		12,80,472	12,80,472
	22,55,167		22,55,167	22,55,167
	68,08,213	-	68,08,213	68,08,213
	—19,74,256	-		-19,74,256
	7,34,71,856	-	7,34,71,856	7,34,71,856
	7,34,71,856	-	7,34,71,856	7,34,71,856
1,71,552	17,12,74,739	9,85,746	17,14,46,291	17,24,32,037

	20	79,82,496	20	79,82,516
-	1	3,75,019	1	3,75,020
UR. 4	1	2,79,936	1	2,79,937
	22	86,37,451	22	86,37,473

120

STATEMENT No. 12-DETAILED ACCOUNT OF

			Actuals for
Heads	<u> </u>	Non	-Plan
	-	Charged	Voted
1		2	3
		Rs.	Rs.
Capital Construction Project-			
Works			
Communication			
Establishment			
Tools and Plant			
Suspense			· · · ·
Total - Capital Construction Project			
Original Works - Buildings -			
Taxes on Income	44		18,27,697
Land Revenue			12,505
Registration			1,36,500
General Administration			26,16,083
Administration of Justice			4,67,345
Jails			2,16,154
Police			66,37,990
Education	••		1,20,007
Medical			2,28,804
Public Health			1,12,912
Animal Husbandry		.,	65,001
Industries			23,882
Miscellaneous Departments			17,49,896
Public Works			5,05,407
Stationery and Printing	*		1,91,181
Total-Original Works-Buildings			1,49,11,364
Original Works-Communications			
Establishment			7,85,914
Tools and Plant	·		4,81,641
States and			
Suspense			-2,39,320(a)
Deduct- Expenditure written back to '50. Works' within the Revenue Account.	– Public		
Deduct-Receipts and Recoveries on Account.	Capital	••	
Grand Total		••	2,45,77,050

(a) The minus figure was due to credits being more than the debits in the suspense heads.

Plan		- Total		Grand Total
Charged	Voted	Non-Plan	Plan	
4	5	6	7	8
Rs.	Rs.	Rs.	Rs.	Rs.
63,813	25,57,930		26,21,743	26,21,743
	9,736		9,736	9,736
	2,73,967	· · ·	2,73,967	2,73,967
	1,20,176		1,20,176	1,20,176
	-38,53,730 (a)		-38,53,730	
63,813	-8,91,921		- 8,28,108	-8,28,108
	-34,087 (b)	18,27,697	-34,087	17,93,610
	· · · ·	12,505		12,505
		1,36,500		1,36,500
	-20 (b)	26,16,083	-20	26,16,063
		4,67,345		4,67,345
		2,16,154		2,16,154
	-4,587 (b)	65,37,990	-4,587	66,33,403
	34,08,424	1,20,007	,34,08,424	35,28,431
	5,93,504	2,28,804	5,93,504	8,22,308
	-8,233 (c)	1,12,912	-8,233	1,04,679
	2,35,106	65,001	2,35,106	3,00,107
7.900	19,60,593	23,882	19,68,493	19,92,375
	12,37,498	17,49,896	. 12,37,498	29,87,394
	14,98,329	5,05,407	14,98,329	20,03,736
	1,005	1,91,181	1,005	1,92,186
7,900	88,87,532	1,49,11,364	88,95,432	2,38,06,796
	3,63,61,603	• •	3,63,61,603	3,63,61,603
	22,09,716	7,85,914	22,09,716	29,95,630
	15,98,864	4,81,641	15,98,864	20,80,505
	-5,27,048 (a)	2,39,320		-7,66,368
			-3,12,800	-3,12,800
	6,41,818		-6,41,818	-6,41,818
71,713	4,66,84,150	2,45,77,050	4,67,55,863	7,13,32,913

(b) The minus figure represents credits to works taken as reduction of expenditure.

(c) The minus figure was due to the cost of materials debited during earlier years having been transferred to other heads.

.

 A
11.

STATEMENT NO. 12-DETAILED ACCOUNT OF

STATEMENT NO. I	2-DE	TAILED A	LCOUNT OF
			Actuals for
Heads	1	Non-H	lan
	.0	Charged	Voted
1		2	3
		Rs.	Rs.
109-CAPITAL OUTLAY ON OTHER WORKS-	-		
O i i di Wala			
Original Works—			
Land Revenue	••	••	1,14,963
Police	••		4,20,118
Rural Development	+	•:•	6,325
Animal Husbandry			84,361
Industries			
Grants-in-aid			
Deduct - Receipts and Recoveries on Capital Ac	count		13,901
Total			6,12,066
Total -FF-Capital Account of Public Works,	etc.		2,51,89,116
GG-CAPITAL ACCOUNT OF TRANSPO AND COMMUNICATIONS (OTHER TH			
ROADS)OUTSIDE THE REVENUE ACCOL			
110-CAPITAL OUTLAY ON PORTS-			
F-Other Ports-			
Works	••	••	5 4.4 5 Ge
Establishment	••	••	
Tools and Plant and equipments		• 5	
Survey, Dredging and Miscellaneous		••	••
Deduct -Receipts and Recoveries on Capital Ac	count	••	

Total /

1

14-CAPITAL OUTLAY ON ROAD AND WATER TRANSFORT SCHEMES-

Motor Transport Services		 13,22,942
Total		 13,22,942
TotalGG -Capital Account of Tran	sport and	 13,22,942

• •

...

EXPENDITURE BY MINOR HEADS-contd.

*1965-66

• •

Plan		Total		Grand Total
Charged	Voted	Non-Plan	Plan	
4	5	6	7	8
Rs.	Rs.	Rs.	Rs.	Rs.
		1,14,963		1,14,963
		4,20,118		4,20,118
	1,10,748	6,325	1,10,748	1,17,073
	7,40,557	84,561	7,40,557	8,25,118
	18,30,800		18,30,800	18,30,800
	5,63,000		5,63,000	5,63,000
			1,12,407	-1,26,308
	31,32,698	6,12,066	31,32,698	37,44,764
71.713	4,98,16,848	2,51,89,116	4,98,88,561	7,50,77,677

	1,90,15,709	 1,90,15,709	1,90,15,709
••	4,14,993	 4,14,993	4,14,993
••	64,346	 64,346	64 , 34 6
	14,801	 14,801	14,801
	-32,62,217	 	-32,62,217
	1,62,47,632	 1,62,47,632	1,62,47,632

	13,22,942		13,22,942
	13,22,942		13,22,942
1,62,47,632	13,22,942	1,62,47,632	1,75,70,574

STATEMENT NO. 12-DETAILED ACCOUNT OF

		Actuals for
Heads	Non-P	lan
	Charged	Voted
1	2	3
	Rs.	Rs.
II-MISCELLANEOUS CAPITAL ACCOUNT OUT- SIDE THE REVENUE ACCOUNT-		
119-CAPITAL OUTLAY ON FORESTS-		
Organisation, Improvement and Extension of Forests.		••
Communications and Buildings		
Total		1 m
120-PAYMENTS OF COMMUTED VALUE OF PENSIONS-		
Commuted value of Pensions (a) Payments in India		30,453
Deduct—Capital Expenditure transferred to "72— Commutation of pensions within the Revenue Account".	••	—30,453
Total		**
124—CAPITAL OUTLAY ON SCHEMES OF GOVERNMENT TRADING		
Grain Purchase Scheme		2,11,21,975
Trading in Iron Ore		5,32,361
Standard Cloth Scheme		1,418
Community Development Project		2,127
Other Miscellaneous Schemes		-15,04,749 (a)
Materials and equipments received under Technical Co-operation Assistance Programme—		
Community Development Programme		4,658
National Malaria Eradication Programme		-50,127 (b)
T. B. Control (Materials and equipments)		41,793
Total		2,01,49,456
125—APPROPRIATION TO THE CONTINGENCY FUND.		
Deduct-Receipts and Recoveries on Capita Account.	1	
Total		-3,00,00,000
Total-II-Miscellaneous		98,50,544
Total—Capital Expenditure outside the Revenue Account.		2,40,00,894
Total—Expenditure	17,41,01,955	54,03,69,196

(a) The minus figure was due to credits in the Personal Ledger Accounts being more than the debits.

(b) Represents a debit erroneously raised by the Government of India and adjusted during 1964-65 which was withdrawn during 1965-66.

EXPENDITURE BY MINOR HEADS-concld.

1965-66

Plar	1	Total	Grand Total	
Charged	Voted	Non-Plan	Plan	
4	5	6	7	8
Rs.	Rs.	Rs.	Rs.	Rs.
••	20,94,754		20,94,754	20,94,754
	13,57,704		13,57,704	13,57,704
	34,52,458		34,52,458	34,52,458
··· ··		30,453		30,453
			•	
		••	**	1
		2,11,21,975	**	2,11,21,975
••	4,500	5,32,361	4,500	5,36,861
••		1,418	••	1,418
	·	2,127		2,127
		—15,04,749		
1				
	• ••	4,658		4,658
		50,127	••	50,127 41,793
	4,500	41,793 2,01,49,456	4,500	2,01,53,950
				1
	4.			3,00,00,00
				-3,00,00,000
	34,56,958	98,50,544	34,56,958	-63,93,58
3,86,785	30,13,35,690	2,40,00,894	30,17,22,475	32, 57, 23, 36
5 ,86.785	52,37,29,274	71,44,71,151	52,43,16,009	1,23,87,87,100

STATEMENT No. 13-DETAILED STATEMENT OF CAPITAL EX-PENDITURE OUTSIDE THE REVENUE ACCOUNT DURING AND TO END OF THE YEAR 1965-66.

	Expendi	Expenditure to end of		
Nature of Expenditure	Non-Plan	Plan	Total	the year 1965-66
1		3	4	5
	Rs.	Rs.	Rs.	Rs.
92—PAYMENT OF COM- PENSATION TO LAND HOLDERS, ETC., ON THE ABOLITION OF ZAMINDARI SYSTEM—				
Compensation	38,01,222		38,01,222	4,52,33,409
Deduct—Amount met from Zamindari Aboli- tion Fund,		••		-4,52,33,409
Net Amount outside the Revenue Account.	••	••		
94—CAPITAL OUTLAY ON IMPROVEMENT OF PUBLIC HEALTH—				
Grants-in-aid				
Municipal Water-supply and Drainage Scheme.	9,00,016	26,45,677	35,45,693	3,36,43,857
Deduct—Expenditure writ- ten back to "30—Public Health" within the Reve- nue Account.		13,35,300		48,00,516
Net Amount outside the Revenue Account.	9,00,016	13,10,377	22,10,393	2,88,43,341
95—CAPITAL OUTLAY ON SCHEMES OF AGRICULTURAL IM- PROVEMENT AND RESEARCH—	1			
Special Paddy Cultivation Scheme.			S. .	35,000
Reclamation of Kausalya Ganga Project.				15,200
Establishment of Bone-meal Factory.				69,775
Reclamation of Waste land through Government Agencies.				1,50,842
Tractor ploughing for private parties.	•• •		••	36,160
Hiring of ploughing sets and agricultural implements.	••			79,489
Development of Inland Fisheries.		• ••		3,80,585
Reclamation of Swamps, .	*		••	1,00,000

STATEMENT No. 13—DETAILED STATEMENT OF CAPITAL EX-PENDITURE OUTSIDE THE REVENUE ACCOUNT DURING AND TO END OF THE YEAR 1965-66—contd.

	Expendit	ure during 1965.	-66	Page Pr
Nature of Expenditure	Non-Plan	Plan	Total	Expenditure to end of the year 1965-66
1	2	3	4	5
	Rs.	Rs.	Rs.	Rs.
Major Irrigation Works in charge of Chief Engi- neer.		1,53,21,040	1,53,21,040	4,85,05,882
Lift Irrigation		34,99,389	34,99,389	66,27,427
Minor Irrigation Works in charge of Civil Officers.			••	2,32,93,218
Minor Irrigation Works in connection with National Extension Service Blocks.				41,216
Scheme for Agricultural Improvement and Research.	••	8,01,621	8,01,621	1,12,24,497
Agricultural Engineering Section.	••			25,816
Special Minor Irrigation Works in charge of Civil Officers.			••	252
Tube-well Irrigation	••	14,82,693	14,82,693	31,85,849
Total		2,11,04,743	2,11,04,743	9,37,71,2(8
96—CAPITAL OUTLAY ON INDUSTRIAL AND ECONOMIC DEVELOP- MENT—				
-Capital Outlay on Depart- mental Commercial Undertakings				
Cold Storage Plant	1,79,063	21,28,950	19,49,887	51,76,210
Boudh Tannery	4,892		4,892	1,72,795
Establishment of Industrial Estates,	1,51,127		1,51,127	4,70,926
Pilot plant for production of special alloy and steel.	•	-1,33,333(a)	-1,33,333	
Titilagarh Tannery	-10,922	••	- 10,922	45,858
Manufacture of Raniganj Tiles.	- 9,416	••	- 9,416	- 14,838
Total ACapital outlay on Departmental Commer- cial Undertakings.	-43,382	19,95,617	19,52,235	58,50,951

(a) Represents the unrefunded balance of advance given to Messrs. Darwin Ltd., England during 1948-49 on account of establishment of a plant for special alloy and steel written of during 1965-66.

STATEMENT No. 13—DETAILED STATEMENT OF CAPITAL EXPENDITURE OUTSIDE THE REVENUE ACCOUNT DURING AND TO END OF THE YEAR 1965-66—contd.

Noture of Eugenditure	Expendit	ure during 1965	-66	Expenditure to end of	
Nature of Expenditure	Non-Plan	Plan	Total	the year 1965-66	
1	2	3	4	5	
	Rs.	Rs.	Rs.	Rs.	
1 -Investments in Govern- ment Commercial and Industrial Under- takings—					
Statutory Corporations-					
Orissa State Financial Corporation.	••	••		64,17,500	
Total—Statutory Corpo- rations.	••		••	64,17,500	
Government Companies—					
Orissa Mining Corpora- tion.	••	56,88,000	56,88,000	2,52,22,350	
Mayurbhanj Oil and Oil Products, Ltd.	••		- ••	60,000	
Mayurbhanj Spinning and Weaving Mills, Ltd.	••	**	<i></i>	12,00,000	
Orissa Construction Corporation.	35,14,000		35,14,000	55,14,000	
Mayurbhanj Textiles, Ltd.				1,50,000	
Koshal Industrial Development Syndicate,	••		••	4,50,000	
Ltd.		(X)			
Share Capital Contribution to Pilot P r o j e c t Companies.		3,454(<i>a</i>)	—3,454	51,93,816	
Orissa Small Industries Corporation.		8,75,000	8,75,000	15,75,000	
Industrial Development Corporation of Orissa.	•••	2,14,00,000	2,14,00,000	6,84,21,000	
Orissa Fisheries Develop- ment Corporation.	··· -		••	35,00,000	
Orissa Forest Corporation		24,00,000	24,00,000	67,00,000	
Purchase of shares in the State Commercial Trans-	••	17,50,000	17,50,000	67,50,000	
port Corporation.					
Investments in shares of Road Transport				23,21 ,372 (b)	
Companies. Total—Government	35,14,000	3,21,09,546	3,56,23,546	12,70,57,538	
Companies. Total#Investm e n t in	35,14,000	3,21,09,546	3,56,23,546	13,34,75,038	
Government Commer- cial and Industrial Undertakings.		5,21,07,540	5,50,25,540	10,04,70,030	

(a) Comprises of an expenditure of Rs. 1 lakh and credit of Rs. 1,01,645 representing amount received on account of liquidation of Kalinga Hard Board, Ltd., and Rs. 1,809 realised from Orissa Fruit Products, Ltd., which has been liquidated.

(b) Represents investment in Orissa Road Transport Company exhibited under "113—Capital outlay on Rail-Road Co-ordination Scheme" up to 1964-65 corrected pro forma owing to abolition of this Major Head from 1st April, 1965.

STATEMENT No. 13—DETAILED STATEMENT OF CAPITAL EXPENDITURE OUTSIDE THE REVENUE ACCOUNT DURING AND TO END OF THE YEAR, 1965-66—contd.

Natura of Expanditura	Expendit	Expenditure		
Nature of Expenditure r	Non-Plan	Plan	Total	to end of the year 1965-66
1	2	3	4	5
	Rs.	Rs.	Rs.	Rs.
Investments in other Commercial and Indus- trial Undertakings—		•		
Statutory Corporations-				
 Purchase of shares in Central Fisheries Corpo- ration, 	-	3,00,000	3,00,000	3,00,000
(2) Orissa Warehousing Corporation.	-	-		11.00,000
Total—Statutory Corpo- rations.	-	3,00,000	3,00,000	14,00,000
Joint Stock Companies-				
Orissa Texfile Mills, Ltd.			÷	12,75,004
Puri Electric Supply Co., Ltd.	••	••		63,000
Kalinga Industries, Ltd				3,00,000
Mayurbhanj Potteries, Ltd.				1,00,000
Orissa Cement, Ltd	-	-		40,00,000
Gauhati Electric Supply Co., Ltd.		-		32,264
Orissa, Cotton Mills, Ltd.				55,400
Indian Chemical Products, Ltd.				7,50,000
Rajendra Mills, Ltd				3,87,500
Tata Engineering and Locomotive Co., Ltd.		••		98,000
Weaving Factory, Bolangir				25,000
National Vanadium Trust, Ltd.		•••	-	3,12,500
Mayurbhanj Glass Works, Ltd.				1,00,000
Hindustan Minerals and Quarries, Ltd.			-	1,00,000

Nature of Expanditure	Expendit	Expenditure		
Nature of Expenditure	Non-Plan	Pian	Total	to end of the year 1965-66
1	2	3	4	5
	Rs.	Rs.	Rs.	Rs.
Pioneer, Ltd., Lucknow	••• •			10,000
Kohinoor Aluminium Products.	• •••			10,000
Orissa Ceramic Industry			· • •	1,25,000
Γ o t a 1-Joint S t o c k Companies.				77,43,668
Other Schemes				
National Security Bank		**	••	500
Working Capital to Cottage Industries Board.			••	50,000
Training in Printing Technology and Allied Trades.	••			1,69,672
Railway Allignment and Construction of Rope- way in Sukinda Areas.				83,872
Total-Other Schemes				3,04,044
Total [₩] Investments in other Commercial and Indus- trial Undertakings.		3,6 0,000	3,8 0,000	94,47,712
V. Investments in Co- operative Societies—				
Consumer Co-operative Societies.	·	1,00,000	1,00,000	6,47,500(<i>a</i>)
Orissa State Co-operative Housing Corporation.				1,50,000
Orissa State Co-operative Land Mortgage Bank.	4,00,000		4,00,000	15,25,000
Share Capital Contri- bution for reorganisa- tion of Central Co- operative Banks.	8,50,000		8,50,000	58,16,800
Share Capital Contri- bution to Baripada Urban Co-operative Bank.	••	•		2,50,000

STATEMENT No. 13-DETAILED STATEMENT OF CAPITAL EXPENDITURE OUTSIDE THE REVENUE ACCOUNT DURING AND TO END OF THE YEAR 1965-66-contd.

(a) Includes R. 5, 547,500 representing investments in Consumer Co-operative Societies tehibited under "95-A-Capital Outlay on Consumer Co-operatives" up to 1964-65 corrected pro forma owing to the abolition of this Major Head from 1st April, 1965.

- STATEMENT No. 13—DETAILED STATFMENT OF CAPITAL EXPENDITURE OUTSIDE THE REVENUE ACCOUNT DURING AND TO END OF THE YEAR 1965-66—contd.

Nature of Fernanditure	Expendit	Expenditure to end of		
Nature of Expenditure	Non-Plan	Plan	Total	the year 1965-66
1	2	3	4	¹ 5
	Rs.	Rs.	Rs.	Rs.
All India Handloom Fabric Marketing Co- operative Society.	**	••	••	. 5,100
Orissa State Co-operative Bank.			**	14,00,000
Purchase of shares in State Apex Weavers' Co- operative Society.	••		••	7,97,900
Share Capital Contri- bution to State Co- operative Marketing Societies.	••	***		1,00,000
Share Capital Contri- bution to Graingola Co-operative Societies.	••			22,51,500
Share Capital Contri- bution to Large-sized Co-operative Societies.				35,00,000
Share Capital Contri- bution to Jute Bailing Plants.		1,50,000	1,50,000	8,20,000
Share Capital Contri- bution to Co-operative Sugar Factory.		2,00,000	2,00,000	32,00,000
Purchase of Shares in Co-operative Spinning Mills.			••	20,00,000
Share Capital Contri- bution to Regional Marketing Co-operative Societies.		75,000	75,000	20,65,000
Share Capital Contri- bution to Rice Huller and Oil Milling Units.		23,56,250	23,56,250	52,31,250
Share Capital Contri- bution to Central Fishery Apex Co- operative Societies, Balugaon.				90,000
Share Capital Contri- bution to Cold Storage Plants.		5,60,000	5,60,000	17,60,000

STATEMENT No. 13—DETAILED STATEMENT OF CAPITAL EXPENDITURE OUTSIDE THE REVENUE ACCOUNT DURING AND TO END OF THE YEAR 1965-66—contd.

Nature of Expenditure	Expendit	Expenditure during 1965-66			
	Non-Plan	Plan	Total	to end of the year 1965-66	
1	2	3	4	5	
	Rs.	Rs.	Rs.	Rs.	
Share Capital Contri- bution to Fishery Co- operatives.		21,500	21,500	84,000	
Share Capital Contri- bution to Co-operative Farming Societies.	••	20,000	20,000	2,10,000	
Share Capital Contri- bution to Agricultural Credit Co-operative Societies.	7,33,000		7,33,000	13,81,500	
Share Capital Contri- bution to Labour Con- tract Co-operative Societies.		2,20,000	2,20,000	5,00,000	
Share Capital Contri- bution to Sugar Units at Borrigumma, Naya- garh and Attabira.				6,60,000	
Silver Filigree Units			••	84,000	
Orissa Co-operative Handi- crafts Corporation.	•••	·•	••	50,000	
Total-IV-Investments in Co-operative Societies.	19,83,000	37,02,750	56,85,750	3,45,79,550	
V. Share Capital Contri- bution to Panchayat Samiti Industries.		1,60,000	1,60,000	8,79,000	
Grand Total	54,53,618	3,82,67,913	4,37,21,531	18,42,32,251	
Deduct—Capital Expendi- ture transferred to "40— Capital Outlay on Indust- rial Development" within the Revenue Account.				—1,13,18,664	
Duduct—Capital Expendi- ture transferred to "61— Capital Outlay on Rail- Road Co-ordin a t i o n Scheme" within the Revenue Account,				-22,84,198	
Net Amount outside the Revenue Account.	54,53,618	3,82,67,913	4,37,21,531	17,06,29,389	
98—CAPITAL OUTLAY ON MULTIPURPOSE RIVER SCHEMES—					
Hirakud Dam ProjectStage- Hirakud Subsidiary Power House Project.	4 .:			72,79,24,573 13,74,73,962	
Delta Irrigation Scheme		2,60,05,648	2,60,05,648	20,23,88,920	
Balimela Dam Project		1,88,69,744	1,88,69,744	7,57,38,431	
Total	••	4,39,74,600	4,39,74,600	1.14,35,25,886	

STATEMENT No. 13—DETAILED STATEMENT OF CAPITAL EXPENDITURE OUTSIDE THE REVENUE ACCOUNT DURING AND TO END OF THE YEAR 1965-66— contd.

Nature of Expenditure	Expenditure during 1965-66			Expenditure to end of
	Non-Plan	Plan	Total	the year 1965-66
1 ,	2	3 .	4	5
99—CAPITAL OUTLAY ON IRRIGATION, NAVI- GATION, EMBANK- MENT AND DRAINAGE WORKS (COMMERCIAL A—Irrigation Works—		Rs.	Rs.	Rs.
Unproductive-				
Minor Irrigation Works-	••	••	**	11,56,646
Orissa Canal Project	••			2,70,43,946
Rushikulya System				51,86,712
Major Irrigation Projects-				
Salandi Irrigation Project		2,25,55,021	2,25,55,021	6,56,70,586
Anandapur Barrage Project.	••	2,13,588	2,13,588	23,82,349
Medium Irrigation Projects-				
Budhi Budhiani Irrigation Project.	••	34,97,811	34,97,811	1,13,02,410
Salia Irrigation Project		33,60,231	33,60,231	1,46,20,383
Dhanai Irrigation Project		30,75,091	30,75,091	1,23,41,315
Salki Irrigation Project		16,80,134	16,80,134	1,04,56,276
Darjang Irrigation Project		53,31,843	53,31,843	2,09,06,121
Godahada Irrigation Project.		12,82,521	12,82,521	53,59,504
Bahuda Irrigation Project	••	15,68,252	15,68,252	48,95,806
Hiradharbati Irrigation		1,98,211	1,98,211	29,33,921
Project. Jorohara Bhanja Irrigation Project.		1,73,367	1,73,367	4,23,887
Total		4,25,08,894	4,25,08,894	18,46,79,862
Deduct—Capital Expendi- ture transferred to "48—Capital outlay				

ture transferred to "48—Capital outlay on Irrigation, Navigation, Embankment and Drainage Works" within the Revenue Account (including the amount financed from Famine Insurance Grant and Famine Relief Fund).

Net amount outside the Revenue Account.

. .

4,25,08,894 4,25,08,894 18,22,73,068

STATEMENT No. 13—DETAILED STATEMENT OF CAPITAL EXPENDITURE OUTSIDE THE REVENUE ACCOUNT DURING AND TO END OF THE YEAR 1965-66—contd.

Nature of Expenditure	Expenditu		Expenditure to end of	
	Non-Plan	Plan	Total	the year 1965-66
1	2	3	4	5
	Rs.	Rs.	Rs.	Rs.
100—CAPITAL OUTLAY ON IRRIGATION, NAVIGATION, EM- BANKMENT AND DRAINAGE WORKS (NON-COMMERCIAL)—		* * <i>* *</i>		
A—Irrigation Works	9,20,916	12,32,253	21,53,169	1,42,81,496
B—Navigation, Embank- ment and Drainage Works.	64,830	1,02,58,688	1,03,23,518	5,15,99,092
Total	9,85,746	1,14,90,941	1,24,76,687	6,58,80,588
Deduct—Capital Expendi- ture transferred to "48—Capital Outlay on Irrigation, Naviga- tion, Embankment and Drainage Works"				2,08,256
Drainage Works" within the Revenue Account.				
Net amount outside the Revenue Account.	9,85,746	1,14,90,941	1,24,76,687	6,56,72,332
101—CAPITAL OUTLAY ON ELECTRICITY SCHEMES—				
I-Hydro-Electric Schemes- Machkund Hydro-Electric (Joint) Scheme.				4,62,64,235
Investigation of Multi- purpose Project (Bhim- kund and Tikerpara Projects).	••	••		90,808
II—Thermal Electric Schemes—				1
Talcher Thermal Scheme		7,34,71,856	7,34,71,856	18,71,08,657
Talcher Utilisation Scheme.			••	-2,97,424
Total		7,34,71,856	7,34,71,856	23,31,66,276
Deduct—Capital Expendi- ture transferred to "49—Capital Outlay on Electricity Schemes" within the Revenue Account.			**	22,87,712
Net amount outside the Revenue Account.		7,34,71,856	7,34,71,856	23,08,78,563

STATEMENT No. 13—DETAILED STATEMENT OF CAPITAL EXPFNDITURE OUTSIDE THE REVENUE ACCOUNT DURING AND TO END OF THE YEAR 1965-66—contd.

Nature of Expenditure	Expenditu	Expenditure		
	Non-Plan	Plan	Total	to end of the year 1965-66
. 1	2	3	4	5
	Rs.	Rs.	Rs.	Rs.
103-CAPITAL OUTLAY ON PUBLIC WORKS-				
Original Works—B u i 1 d- ings:—				
Taxes on Income	18,27,697		17,93,610	68,90,070
Land Revenue	12,505		12,505	12,505
Excise				1,66,119
Registration	1,36,500		1,36,500	2,98,223
General Administration	26,16,083	20	26,16,063	87,62,698
Administration of Justice	4,67,345		4,67,345	16,27,868
Jails	2,16,154		2,16,154	14,21,167
Police	66,37,990	-4,587	66,33,403	2,95,01,042
Education	1,20,007	34,08,424	35,28,431	2,28,96,761
Medical	2,28,804	5,93,504	8,22,308	96,73,752
Public Health	1,12,912	-8,233	1,04,679	. 6,38,093
Agriculture				22,61,360
Animal Husbandry	65,001	2,35,106	3,00,107	31,26,700
Co-operation			***	1,000
Industries	23,882	19,68,493	19,92,375	2,03,96,939
Miscellaneous Departments	17,49,896	12,37,498	29,87,394	1,43,47,577
Public Works	5,05,407	14,98,329	20,03,736	75,94,341
Stationery and printing	1,91,181	1,005	1,92,186	67,24,770
Original Works-				
Communications		3,63,61,603	3,63,61,603	24,82,18,694
		0,00,01,000	0,00,01,005	27,02,10,094
Original Works-				
Miscellaneous	••			12,59,581
Establishment	7,85,914	22,09,716	29,95,630	1,57,09,831
Tools and Plant	4,81,641	15,98,864	20,80,505	1,65,16,288

STATEMENT No. 13—DETAILED STATEMENT OF CAPITAL EXPENDITURE OUTSIDE THE REVENUE ACCOUNT DURING AND TO END OF THE YEAR1965-66—contd.

	Expend	Expenditure			
Nature of Expenditure	~	~		to end of the year	
	Non-Plan	Plan	Total	1965-66	
1	2	3	4	5	
	Rs.	Rs.	Rs.	Rs.	
Grants-in-aid				38,16,408(a)	
Suspense	2,39,320		7,66,368	-13,38,726	
Deduct—Receipts a n d Recoveries on Capital Account.	•••	6,41,818	6,41,818		
Capital Construction Project.				9,51,86,406	
Rental Housing Schemes	86,37,451	22	86,37,473	3,92,52,152	
Total	2,45,77,050	4,70,68,663	7,16,45,713	55,25,06,278	
Deduct-Capital Expendi- ture transferred to					
"52—Capital Outlay on Public Works" within the Revenue Account.					
Deduct—Expendit u r e written back to "50—Public Works" within the Revenue Account. Net Amount outside the Revenue Account.	 2,45,77,050	3,12,800 4,67,55,863	3,12,800 7,13,32,913	11,67,800 51,10,91,112	
109—CAPITAL OUTLAY ON OTHER WORKS—					
Original Works-					
Land Revenue	1,14,963		1,14,963	95,71,450	
General Administration	••	••	(* *)	3,39,987 (b)	
Education				14,96,681	
Public Health	••			62,423	
Animal Husbandry	84,561	7,40,557	8,25,118	43,58,812	
Agriculture			**	20,71,729	
Police	4,20,118	••	4,20,118	42,79,011	
Rural Development	6,325	1,10,748	1,17,073	49,84,035	

(a) Excludes Rs. 2,000 representing grants to Panchayat Samitis for Anchal Roads ransferred to "109-Capital Outlay on other works" Pro forma.

(b) Includes Rs.1,42,000 which was shown under "Home" in the accounts for 1964-65.

STATEMENT No. 13—DETAILED STATEMENT OF CAPITAL EXPENDITURE OUTSIDE THE REVENUE ACCOUNT DURING AND TO END OF THE YEAR 1965-66—contd.

Expenditure during 1965-66				Expenditure
Nature of Expenditure	c			to end of the year
	Non-Plan	Plan	Total	1965-66
1	2	3	4	5
	Rs.	Rs.	Rs.	Rs.
Miscellaneous, Social and Developmental Organisation (Tribal and Rural Welfare).	**		**	2,18,920
Industries		18,30,800	18,30,800	36,42,647
Labourand Employment.				32,41,428
Ports and Pilotage (Ports).			••	29,71,983
Scientific Departments				18,32,217
Grants-in-aid		5,63,000	5,63,000	42,06,874 (a)
Deduct - Receipts and Recoveries on Capital Account.	13,901	1,12,407	1,26,308	27,77,410
Total	6,12,066	31,32,698	37,44,764	4,05,00,787
10-CAPITAL OUTLAY ON PORTS_				
Other Ports-		10.1		
Works		1,90,15,709	1,90,15,709	16,31,37,547
Establishment		4,14,993	4,14,993	51,59,295
Tools and Plant and Equipments.		64,346	64,346	37,76,371
Survey, Dredging and Miscellaneous.		14,801	14,801	58,12,094
Deduct—Receipts and Recoveries on Capital Account.		-32,62,217	32,62,217	90,54,267
Total	••	1,62,47,632	1,62,47,632	16,88,31,040

1

(a) Iucludes Rs. 2,000 representing grants to Panchayat Samitis for Anchal Roads transferred from "103-Capital Outlay on Public Works".

STATEMENT No. 13—DEFAILED STATEMENT OF CAPITAL EXPENDITURE OUTSIDE THE REVENUE ACCOUNT DURING AND TO END OF THE YEAR 1965-66—contd.

	Expendi	ture during 196		Expenditure	
Nature of Expenditure	Non-Plan	Plan	Total	to end of the year 1965-66	
1	2	3	4	5	
	Rs.	Rs.	Rs.	Rs.	
114—CAPITAL OUTLAY ON ROAD AND W A T E R TRANS- PORT SCHEMES—					
(a) Road Transport—					
Motor T r a n s p o r t Services.	13,22,942	••	13,22,942	1,58,24,260	
(b) Water Transport—					
Water Tran s p o rt			••	78,577	
Services. Total	13,22,942		13,22,942	1,59,02,937	
Deduct—Capital Expendi- ture transferred to "60—Capital Outlay on Road and Water Trans- port Schemes" within	••			2,99,482	
the Revenue Account. Net amount outside the Revenue Account.	13,22,942		13,22,942	1,56,03,455	
119-CAPITAL OUTLAY ON FORESTS-					
Organisation, Improve- ment and Extension of Forests.	-	20,94,754	20,94,754	65,57,323	
Communication and		13,57,704	13,57,704	59,29,205	
Buildings. Total		34,52,458	34,52,458	1,24,86,528	
120—PAYMENTS OF C O M M U T E D VALUE O F PEN- SIONS—					
Payments of Commuted value of Pensions.	30,453	•	30,453	17,46,641	
Deduct—Capital Expendi- ture transferred to "72—Commutation of pensions" within the Revenue Account.			30,453	17,46,641	
Net amount outside the Revenue Account.	••	••		• *	

STATEMENT No. 13—DETAILED STATEMENT OF CAPITAL EXPENDITURE OUTSIDE THE REVENUE ACCOUNT DURING AND TO END OF THE YEAR1965-66—contd.

	Expendit	Expenditure		
Nature of Expenditure	Non-Plan	Plan	Total	to end of the year 1965-66
1	2	3	4	5
	Rs.	Rs.	Rs.	Rs.
124—CAPITAL OUTLAY ON SCHEMES OF GOVERNMEN T TRADING—				
Grain Supply Schemes-				
Gross Expenditure				16,82,59,667
Deduct—Receipts and recoveries on Capital Account.		••		
Net Expenditure				-2,30,50,109
Grain Purchase Scheme-				
Gross Expenditure	20,02,65,405		20,02,65,405	28,78,53,987
Deduct—Receipts and Recoveries on Capital Account.		••		-26,64,20,770
Net Expenditure	2,11,21,975	••	2,11,21,975	2,14,33,217
Trading in Iron Ore-				
Gross Expenditure	5,32,361	4,500	5,36,861	52,89,982
Deduct-Receipts and Recoveries on Capital Account.	••	••		6,307
Net Expenditure	5,32,361	4,500	5,36,861	52,83,675
Standard Clot h Scheme-				
Gross Expenditure	1,418		1,418	2,21,77,778
Deduct-Receipts and Recoveries on Capital Account.	••		••	2,31,72,730
Net Expenditure	1,418	••	1,418	9,94,952
Community Develop- ment Projects-				
Gross Expenditure	51,930		51,930	7,41,002
Deduct-Receipts and Recoveries on Capital Account.	49,803	••	49,803	6,55,486
Net Expenditure	2,127	••	2,127	85,516

STATEMENT No. 13—DETAILED STATEMENT OF CAPITAL EXPENDITURE OUTSIDE THE REVENUE ACCOUNT DURING AND TO END OF THE YEAR 1965-66—contd.

Notone of Consoditors	Expenditure during 1965-66			Expenditure
Nature of Expenditure	Non-Plan	Plan	Total	to end of the year 1965-66
1	2	3	4	5
	Rs.	Rs.	Rs.	Rs.
Other Miscellaneous Schemes—				
Gross Expenditure	2,82,61,341	••	2,82,61,341	4,31,35,521
DeductReceipts and Recoveries on Capital Account.	-2,97,66,090	••	2,97,66,090	4,40,69,155
Net Expenditure				9,33,634
Add—Establishment and other charges transferr- ed from the Revenue Head "77—Extraordi- nary charges".	••	••	••	2,72,07,379
Materials and Equip- ments received under Technical Co-operation Assistance Programme				
(i) Village Workers' Training Programme—				
Gross Expenditure				19,065
Deduct-Receipts and Recoveries on Capital Account.		••		
Net Expenditure				6
(ii) Community Develop- ment Programme—				
Gross Expenditure	4,658	••	4,658	39,26,658
Deduct—R c c e i p ts and Recoveries on Capital Account.				
Net Expenditure	4,658		4,658	2,75,257
(<i>iii</i>) Assistance to Agri- cultural Research Edu- cation and Extension Organisation—				
Gross Expenditure		-	-	36,129
Deduct—Receipts and Recoveries on Capital Account.		-	-	36,129
Net Expenditure		•••	-	e veinte 🖬 🚽

STATEMENT No. 13—DETAILED STATEMENT OF CAPITAL EXPENDITURE OUTSIDE THE REVENUE ACCOUNT DURING AND TO END OF THE YEAR 1965-66—concld.

	Expenditure				
Nature of Expenditure				to end of the year	
	Non-Plan	Plan	Total	1965-66	
1	2	3	4	5	
	Rs.	Rs.	Rs.	Rs.	
(iv) National Malaria Eradication Programme—					
Gross Expenditure	50,27,995		50,27,995	1,71,77,774	
Deduct—Receipts a n d Recoveries on Capital Account.				-1,72,27,901	
Net Expenditure					
(v) Filaria Control-					
Gross Expenditure	5,87,116		5,87,116	7,91,928	
Deduct-Receipts a n d Recoveries on Capital Account.	5,87,116			-7,91,928	
Net Expenditure			***		
(vi) Materials for Small Pox Eradication Programme—					
Gross Expenditure	63,855		63,855	63,855	
Deduct-Receipts a n d Recoveries on Capital Account.	63,855	••	63,855	63,855	
Net Expenditure			•••	•••	
(vii) T. B. Control- (Materials and equip- ments).					
Gross Expenditure	41,793		41,793	41,793	
Deduct-Receipts a n d Recoveries on Capital Account.		•••	••	-	
Net Expenditure	41,793		41,793	41,793	
Total-Gross Expenditure	23,48,37,872	4,500	23,48,42,372	57,67,22,518	
Deduct-Receipts and Recoveries on Capital Account.	-21,46,88,416		21,46,88,416		
Net Expenditure	2,01,49,456	4,500	2,01,53,956	2,92,98,021	
125-APPROPRIAT I O N					
TO THE CONTIN- GENCY FUND-					
Appropriation to the Contingency Fund.		••	••	5,00,00,000	
Deduct-Receipts and Recoveries on Capital Account.					
Total	-3,00,000		-3,00,00,00	2,00,00,000	
Grand Total	2,40,00,894	30,17,22,475	32, 57, 23, 369	271,34,04,730	

STATEMENT No. 14-STATEMENT SHOWING THE DETAILS OF TIONS, GOVERNMENT COMPANIES, OTHER JOINT STOCK UP TO THE END OF

SI.		N	Details	of Investment	
No.	Name of the Concern	Year(s) of invest- ment	Type	Number of shares/ debentures and percent- age of Government investment to the total paid-up capital/ debentures	Face value of each share/ deben- ture
ĩ	2	3	4	5	6
					Rs.
St	atutory Corporations—				
1. Oi	rissa State Financial Corporation, Cuttack.	1956-57 to 1962-63	Ordinary shares	64,175 64 %	100
	issa State Warehousing Corporation; Bhubane- swar.	1958-59	Equity shares	11,000 50 %	100
3. Or	issa State Electricity Board, Bhubaneswar.	1962-63	4 1 per cent bonds, 1972	20,000	100
		1962-63	4 ‡ per cent bonds, 1972	10,000	100
		1963-64	42 per cent bonds, 1975	55,000	100
		1965-66	5 ž per cent bonds, 1977	30,420	100
		1965-66	5 ‡ per cent bonds, 1978	90,000	100
4. Bih	ar State Electricity Board.	1963-64	4 ‡ per cent bonds, 1975	1,005	100
5. And E	Ihra Pradesh State lectricity Board.	1960-61	4 ‡ per cent bonds, 1970	5,000	100
	st Bengal State Electri- ity Board.	1962-63	4 ‡ per cent bonds, 1972	5,000	1,000
	Statutory Corporations— hare Capital.				
		**	••		••
D	ebentures/Bonds	••		**	

INVESTMENTS OF GOVERNMENT IN STATUTORY CORPORA-COMPANIES, CO-OPERATIVE BANKS AND SOCIETIES, ETC., 1965-66

Amount invested up to the end of the year 1965-66	Amount of dividend declared/ interest received and credited to the Government during the year	Remarks
7	8	
Rs.	Rs.	
64,17,500	1,64,613	Guaranteed dividend amounting to Rs. 2,39,612 for the year 1965-66 is in arrears
11,00,000	Not declared	Loss incurred by the Corporation up to 1964-65 was Rs. 31,476. Accounts for 1965-66 have not yet been finalised.
19,80,000(a)	(b)	(a) The bonds were purchased at a discount
9,95,000(a)	(b)	(b) Information has not been furnished by the Department.
54,72,500(a)	(b)	Department,
30,11,580(a) &	k(c) 2,121(c)	(c) Out of 32,480 bonds of Rs. 100 each, 2,000 bonds have been sold during 1965-66 at
89,10,000(<i>a</i>)	(b)	a loss of Rs. 7:50 on each bond and an amount of Rs. 2,121 has been received as advance interest from the party; no interest has been received from Board on the balance of investments of Rs. 30,11,580.
	i instante	
99,998(a)	4,774	
5,00,000	31,875(d)	(d) Includes an amount of Rs. 10,625 being arrear of interest relating to previous years.
4,98,750(<i>a</i>)	23,750	
75,17,500	1,64,613	
2,14,67,828	62,520	

STATEMENT No. 14—STATEMENT SHOWING THE DETAILS OF TIONS, GOVERNMENT COMPANIES, OTHER JOINT STOCK TO THE END OF

SI.	Name of the Concern	Year (s)		Details	of Investment	
No.		of invest- ment	7	Гуре	Number of shares/ debentures and percent- age of Government investment to the total paid-up capital/ debentures	Face value of each share/ deben- ture
1	2	3 *		4	5	6
	Government Companies-					Rs.
7.	Orissa Mining Corpora- tion, Ltd., Bhubaneswar.	1956-57 to 1965-66	Equity s	hares	2,51,880 100%	100
8.	Industrial Development Corporation of Orissa, Bhubaneswar.	1961-62 to 1964-65 1965-66	Equity s		4,70,210 100% n Departmental Aut	100
	Orissa Construction Corporation, Bhubaneswar.	1962-63 to 1965-66	Equity		5,514 100%	1,000
1000	Fisheries Development Corporation, Cuttack.	1962-63 to 1963-64	Equity	shares -	35,000 100%	100
11.	Orissa Forest Corporation, Ltd., Cuttack.	1962-63 to 1965-66	Equity	shares	67,003 100%	UC ;
12.	State Commercial Trans- port Corporation, Cuttack.	1963-64 1964-65	Equity s	hares	1,000 4,000 100 %	1,000 1,000
		1965-66	(Not re	eceived fro	m Departmental Au	thorities)
13.	Madhusudan Chemical Industries, Ltd., Cuttack.	1958-59	Equity	shares	59,900 99%	1
14.	Orissa Wood Products, Ltd., Cuttack.	1958-59 to 1961-62	Equity	shares	3,27,000 97%	1
15.	Modern Electronics, Ltd., Cuttack.	1960-61	Equity	shares	2,45,000 96%	1
16.	Orissa Electrical Manu- facturing, Ltd., Cuttack.	1958-59	Equity	shares	3,53,621 95%	I

INVESTMENTS OF GOVERNMENT IN STATUTORY CORPORA-COMPANIES, CO-OPERATIVE BANKS AND SOCIETIES, ETC., UP 1965-66—contd.

Amount invested up to the end of the year 1965-66	Amount of dividend declared/ interest received and credited to the Government during the year	Remarks
7	8	9
Rs.	Rs.	
2,51,88,000	Not declared	Fully owned by Government. The total net loss up to end of 1964-65 amounted to Rs.1187 lakhs. Accounts for 1965-66 have not yet been finalised.
4,70,21,000	Not declared	The Corporation is fully owned by Government and has not declared any dividend so far.
2,14,00,000		
55,14,000		The Corporation is fully owned by Government.
35,00,000 67,00,000	Not declared	The company is fully owned by Government, and earned a net profit of Rs. 6,192 during 1964-65. No information regarding the finalisa- tion of accounts for 1965-66 has been received. Fully owned by Government. Share certificates for Rs. 4,00,000 invested by Government in 1965-66 in equity shares have not been issued by the Corporation.
10,00,000 40,00,000		- 1
17,50,000	**	Corporation is fully owned by Government
59,900	Not declared	Company is proposed to be liquidated, consequent on alleged misappropriation of company's funds by the Managing Director against whom criminal cases were in progress.
3,27,000	Ditto	
2,45,000	Ditto	Net loss up to 1964-65 amounted to Rs. 2,584.
3,53,621	Ditto	Net loss up to 1964-65 amounted to Rs. 1,54,410.

STATEMENT No. 14—STATEMENT SHOWING THE DETAILS OF TIONS, GOVERNMENT COMPANIES, OTHER JOINT STOCK TO THE END OF

SI.	Name of the Concern	Year (s)	Details	of Investment	
No.		of invest- ment	Туре	Number of shares/ debentures and percen- tage of Government investment to the total paid-up capital/ debentures	Face value of each share/ deben- ture
- 1	2	3	4	5	6
					Rs.
17.	Premier Bolts and Nuts Factory, Ltd., Cuttack.	1959-60	Equity shares	1,22,500 93 %	1
18.	Modern Malleable Casting Co., Ltd., Berhampur.	1960-61	Equity shares	2,70,000 93%	1
19.	Utkal Metal Products Ltd., Berhampur.	1960-61	Equity shares	1,00,000 93 %	1
20.	Orissa Trunk and Enamel Works Ltd., Cuttack.	1958-59 to 1961-62	Equity shares	1,33,500 92 <i>%</i>	. 1
21.	Orissa Board Mills, Ltd.	1960-61	Equity shares	3,64,000	1
22.	Cuttack. Orissa Fruit Products, Ltd.	and 1965-66 1958-59		90%	_
23.	Chilika Cashew Manufactur- ing Co., Ltd., Balugaon.	1958-59	Equity shares	45,000 90%	1
24.	Orissa Timber Products, Ltd., Rourkela.	1960-61 to 1963-64	Equity shares	1,29,600 90%	1
25.	Cocacol (India) Ltd., Puri	1958-59	Equity shares	82,000 89 %	1
26.	Gajapati Steel Industries Ltd., Parlakemedi.	1959-60 to 1962-63	Equity shares	1,72,500 89 %	1
27.	Hansanath Ceramic Indus- tries, Ltd., Cuttack.	1962-63 1958-59 to 1962-63	Equity shares	38,000 88%	1
28.	Utkal Foundry and Engi- neering Co., Ltd., Sambal- pur,	1958-59	Equity shares	2,34,000 88%	1

INVESTMENTS OF GOVERNMENT IN STATUTORY CORPORA-COMPANIES, CO-OPERATIVE BANKS AND SOCIETIES, ETC., UP 1965-66—contd.

Amount invested up to the end of the year 1965-66	Amount of dividend declared/ interest received and credited to the Government during the year	Remarks
7	8	9
R3.	Rs.	
1,22,500	Not declared	Net loss up to 1965 amounted to Rs. 25,221.
2,70,000	Ditto	The company has gone into production in August, 1966.
1,00,000	Ditto	
1,33,500	Ditto	Steps are being taken to liquidate the company consequent on alleged misappropriation of company's funds by the Managing Directors, against whom criminal cases were in progress.
		Net loss up to end of 1964-65 amounted to Rs. 1 lakh.
3,64,000	Ditto	Net loss up to end of 1964-65 amounted to Rs.2;98,000.
16,191	-	The company has been liquidated and the return on Government Capital realised was Rs.1,809. Orders for writting off the loss of Rs. 16,191 are awaited (October, 1966).
45,000		The company sustained a loss of Rs. 10,529 up to 1963-64. Government has decided to liquidate the Company.
1,29,600	-	Net loss up to 1964-65 amounted to Rs.24,469.
82,000		Under liquidation.
1,72,500	••	The company earned a net profit of Rs. 2,177 duting 1964-65. Financial results for 1965-66
38,000		are awaited. Net loss up to end of 1964-65 amounted to Rs. 12,324. Production has been stopped due to marketing difficulties.
2,34,000	-	The company has declared dividend at 10 percent of the equity shares for 1964-65 but has not credited the amount to Government so far (October, 1966).

Sl. Name of the Concern	Year (s)	Details	of Investment	
No.	of invest- ment	Туре	Number of shares/ debentures and percent- tage of Government investment to the total paid-up capital/ debentures	Face value of each share/ deben- ture
1 2	3	4	5	6
				Rs.
29. Orissa Agrico, Ltd., Cuttack	1960-61 to	Equity shares	1,09,500 88%	1
30. Orissa Instrument Company, Ltd., Cuttack.	1961-62 1960-61	Equity shares	1,05,000 88 %	1
31. Mayurbhnaj Spinning and Weaving Mills, Ltd., Rai- rangpur.	1950-51	Preference shares Ordinary shares	3,000 1,20,000 86%	100 10
32. Monorama Foundry Works, Ltd., Rairangpur.	1958-59	Equity shares	1,56,000 86%	1
 Orissa Small Industries Cor- poration, Ltd., Cuttack. 	1961-62 to 1963-64	Preference shares Equity shares	700 3,000 1,000 86%	500 100 50
	1965-66	(Information not reauthorities)	eceived from depa	rtmental
34. Eastern Aquatic Products, Ltd., Cuttack.	1958-59	Equity shares	50,000 86%	1
				-
35. Kalinga Foundry, Ltd., Dhanmandal.	1958-59	Equity shares	3,34,554 84 %	1
36. Orissa Sports Manufactures and Fabricators, Ltd.	1960-61	Equity shares	1,04,000 84 %	1
37. Konark Processing Works, Ltd., Cuttack.	1959-60 to 1962-63	Equity shares	70,000 82 %	1
38. Kalinga Fruit Products, Ltd., Parlakemedi.	1958-59	Equity shares	16,500 82 %	1
39. Spark Battery Manu- facturing Company, Ltd., Cuttack.	1958-59	Equity shares	65,000 81 %	, 1

STATEMENT No. 14—STATEMENT SHOWING THE DETAILS OF TIONS, GOVERNMENT COMPANIES, OTHER JOINT STOCK TO THE END OF

INVESTMENTS OF GOVERNMENT IN STATUTORY CORPORA-COMPANIES, CO-OPERATIVE BANKS AND SOCIETIES, ETC., UP 1965-66—contd.

Amount invested up to the end of the year 1965-66	Amount of dividend declared/ interest received and credited to the Government during the year	Remarks
7	8	9
Rs.	Rs.	
1,09,500	Not declared	Financial results for 1965-66 have not been intimated.
1,05,000		Net profit up to end of 1964-65 amounted to Rs.57,648.
12,00,000		The company is under liquidation.
1,56,000		The company sustained a loss of Rs. 5,277 during 1964-65.
7,00,000)		the second se
8,75,000	**	Dividend to the extent of Rs.63,000 from 1963-64 to 1965-66 is in arrears due to non-finalisa- tion of the accounts.
50,000	••	Net loss up to end of 1964-65 amounted to Rs.19,692. The assets of the company have been sold to Fisheries Development Corporation. The company is to be liquidated after the accounts are finalised.
3,34,554	••	The loss sustained by the company during 1965-66 was Rs.99,000 (approximately).
1,04,000		Net loss up to end of 1964-65 amounted to Rs.24,108.
70,000		It is proposed to liquidate the Company conse- quent on alleged misappropriation of funds by the Managing Directors against whom criminal cases were in progress. Net loss up to end of 1964-65 amounted to Rs. 60,000.
. 16,500		The company is under liquidation. Net loss up to end of 1964-65 amounted to Rs. 14,000.
65,000	••	The Company has declared dividend at 10 per cent of the equity shares during 1964-65 but not credited to Government account so far (Octo- ber, 1966).

STATEMENT No. 14-STATEMENT SHOWING THE DETAILS OF TIONS, GOVERNMENT COMPANIES, OTHER JOINT STOCK TO THE END OF

				TO THE E	ND OF
C1	Name of the Constant	Newala	Details	of Investment	
SI. No.	Name of the Concern	Year (s) of invest- ment	Туре	Number of shares/ debentures and percent- tage of Government investment to the total paid-up capital/ debentures	Face value of each share/ deben- ture
1	2	3	4	5	6
100				Statute of Security	Rs.
40.	Orissa Boat Builders, Ltd., Cuttack.	1958-5)	Equity shares	1,95,555 81 %	T
41.	Orissa Foundry Company, Ltd., Berhampur.	1958-59	Equity shares	2,25,000 81 %	1
42.	Rourkela Fabrication, Ltd., Rourkela.	1958-59	Equity shares	2,95,000 82 %	* 1
43.	Jagannath Chemical and Pharmaceutical Works, Ltd., Cuttack.	1959-60 to 1960-61	Equity shares	84,000 81 %	1
44.	Kalinga Steel and Wire Products, Ltd., Cuttack.	1958-59	Equity shares	1,12,500 80%	1
45.	Orissa Concrete Products, Ltd., Bhubaneswar.	1959-60	Equity shares	1,20,000 80 %	1
45.	Orissa Road Transport Company, Ltd., Berham- pur.	1950-51 to 1961-62	Equity shares (A Class)	23,363 77·88%	100
				•	
47.	Cuttack Iron and Steel Products, Ltd., Cuttack.	1958-59	Equity shares	53,000 77 %	T
48.	Manufacture Electro, Ltd., Cuttack.	1959-60	Equity shares	31,500 76%	1
49.	Utkal Fruit Products, Ltd., Angul.	1958-59 to 1961-62	Equity shares	14,000 70 <i>%</i>	۱
50.	Orissa Tiles, Ltd., Barang	1959-60	Equity shares	1,89,000	. 1
51.	Kalinga Hard Board, Ltd., Sambalpur.	1958-59 to 1961-62	••		

INVESTMENTS OF GOVERNMENT IN STATUTORY CORPORA-COMPANIES, CO-OPERATIVE BANKS AND SOCIETIES, ETC., UP 1965-66—contd.

Amount invested up to the end of the year 1965-66	Amount of dividend declared/ interest received and credited to the Government during the year	Remarks
7	8	9
Rs. 1,95,555	Rs. Not declared	
2,25,000	•	The company sustained a loss of Rs. 7,160 during 1964-65. Production has been stopped for want of orders.
2,95,000		Dividend at 10 per cent has been declared during 1964-65, but not credited to Government account.
84,000		Net loss up to end of 1964-65 amounted to Rs. 39,996.
1,12,500	••	Net loss up to end of 1964-65 amounted to Rs. 68,763. Action is taken by Government to close down the unit.
1,20,000		Net loss up to end of 1964-65 amounted to Rs. 25,016.
23,36,300		An amount of Rs. 2,33,630 towards dividend for 1963-64 has been stated to have been credited but not reflected in accounts due to misclassification by Treasury Officer which is being reconciled. Dividend of 10 per cent of capital for 1964-65 has been declared but not paid.
53,000		Net loss up to end of 1964-65 amounted to Rs. 14,222.
31,500		Books of accounts of the company from 1962-63 onwards have been seized by Police in connection with the crimir al case instituted against the Managing Director for alleged misappropriation of Company's funds.
14,000		Net loss up to end of 1965-66 amounted to Rs. 6,405. The Company is under liquidation.
1,89,000	. (··	The company has gone into production in Janu- ary, 1966.
2,105		The company has been liquidated and the return towards Government investment realised was Rs. 1,01,645. Orders writing off the loss of Rs. 2,105 are awaited (October 1966).

SI.	Name of the Concern	Year (s)	Details	of Investment	
No.		of invest- ment	Туре	Number of shares/ debentures and percent- age of Government investment to the total paid-up capital/ debentures	Face value of each share/ deben ture
1	2	- 3	4	5	6
					. Rs.
52.	Mayurbhanj Oil and Oil Products, Ltd., Bari- pada.	1950-51	Ordinary shares	6,000 64%	10
53.	Bolanga Iron Works, Ltd., Balasore.	1958-59	Ordinary shares	1,56,000 62%	1
54.	Mayurbhanj Textiles, Ltd., Baripada.	1950-51 to 1952-53	Preference shares Ordinary shares	9,920 5,080 61·8%	10
55.	Koshal Industrial Development Syndi- cate, Ltd., Bolangir.	1952-53	Ordinary shares	45,000 53%	10
56.	Barabati Fruit Products, Ltd., Cuttack.	1958-59 to 1960-61			••
	Tota ¹ —Government Companies.	·		•••	·
57.	Joint Stock Companies— Orissa Textile Mills, Ltd., Choudwar, Cuttack.	1947-48 to 1951-52	Preference shares Ordinary shares	10,750 20,000 17·4%	100 10
58.	Puri Electric Supply Co., Ltd., Puri.	1947-48 to 1949-50	Ordinary shares	6,300	10
5).	Kalinga Industries, Ltd., Jobra, Cuttack.	1948-49	Preference shares Ordinary shares	2,800 200 7%	100
60	Orissa Cement Ltd., Rajgangpur.	1949-50 to 1950-51	Preference shares	40,000 17•77%	100

STATEMENT No. 14—STATEMENT SHOWING THE DETAILS OF TIONS, GOVERNMENT COMPANIES, OTHER JOINT STOCK TO THE END OF

I NVESTMENTS OF GOVERNMENT IN STATUTORY CORPORA COMPANIES, CO-OPERATIVE BANKS AND SOCIETIES, ETC., UP 1965-66—contd.

Amount invested up to the end of the year 1965-66	Amount of dividend declared/ interest received and credited to the Government during the year	Remarks
7	8	9
Rs.	Rs.	
60,000		The Company has been liquidated and assets sold by the Court. Information regarding realisation of Government investments has not been received.
1,56,000		Financial results of the Company for the year 1965-66 have not been received.
1,50,000		The company has sustained a loss of Rs. 19,642 during 1965-66. Dividend to the extent of Rs. 85,546 to end of 1965-66 are in arrears.
4,50,000		Further information about the liquidation of the company has not been intimated.
11,970	**	The company has been liquidated and a portion of investment credited to Government (Rs.5,530). Government orders writing off of the balance of Rs. 11,970 are awaited.
12,70,37,296		
12,75,000	-	The net loss of the company up to 31st March, 1965 was Rs. 30,05,068. Dividends to the extent of Rs. 8.60 lakhs to end of 1965-66 are in arrears.
63,000		The company has been taken over by the State Electricity Board. Information about refund of investment in ordinary shares not received.
3,00,000		Dividends to the extent of Rs. 14,000 are in arrears.
40,00,000	2,34,000(<i>a</i>)	(a) Represents dividend for the year 1964. Dividend for 1965 is in arrears.

٠

STATEMENT No. 14-STATEMENT SHOWING THE DETAILS OF TIONS, GOVERNMENT COMPANIES, OTHER JOINT STOCK TO THE END OF

¥.				1	
SL.	Name of the Concern	Vore (e)	Details	of Investme	ent
No.	Name of the Concern	Year (s)			
		invest-	Туре	Number of	Face
		ment		sbares/	value
				debentures	of
				and percent- age of	each share/
				Government	deben-
				investment	ture
				to the total	
				paid-up	
				capital/ debentures	
1	2	3	4	5	
1	2	3	4	2	6
					Rs.
61.	Mayurbhanj Potteries,	1949-50	Preference shares	5,000	10
	Ltd., Kuldiaha.		Ordianary shares	5,000	
				39%	
62.	Mayurbhanj Glass	1950-51	Preference shares	5,000	10
	Works, Ltd., Bahalda		Ordinary shares	5,000	
	Road.			50%	
63.	Orissa Cotton Mills.	1950-51	Ordinary shares	5,000	10
	Ltd., Bhagatpur.	to		2.5%	
		1962-63			
64.	Gauhati Electric Supply	1952-53	Ordinary shares	2,450	Value of
	Corporation, Ltd.,		Preference shares	1,634	each
	Assam.			4%	share not
					specified.
65.	Hindusthan Minerals	1952-53	Ordinary shares	1,000	100
	and Quarries, Ltd.,			44%	
	Calcutta.		*		
66.	Pioneer Ltd., Lucknow	1952-53	Ordinary shares	100	100
				1%	100
67.	National Vanadium	1962-63	Not specified	650	1,006
	Trust, Ltd., Rairangpur.				
68.	Indian Chemical Product	1962-63			••
	Ltd.		1		
		Same in			
69.	Tata Engineering and	1962-63	••	•••	••
	Locomotive Co., Ltd.				
70.	Weaving Factory,	1962-63	**		•• •
	Bolangir.	-			
71.	Rajendra Mills, Ltd.,	1962-63			
•	Bolangir.				
	Δ.				
72.	Kohinoor Aluminium				
:	Product, Ltd.,				
	Rourkela.				

INVESTMENTS OF GOVERNMENT IN STATUTORY CORPORA-COMPANIES, CO-OPERATIVE BANKS AND SOCIETIES, ETC., UP 1965-66—contd.

Amount invested up to the end of the year 1965-66	Amount of dividend declared/ interest received and credited to the Government during the year	Remarks
7	8	9
Rs.	Rs.	
1,00,000		Due to continuous loss, the factory has been closed and steps are being taken by Government for outright sale of the assets.
1,00,000		The liquidation proceedings are in progress; information about the sale of assets of the Company is awaited.
55,400		The factory has closed its works from May, 1965.
32,264		Further information about the liquidation of the company has not been received.
1,00,000		The company is under liquidation.
10,000		The company earned a profit of Rs. 46,661 during 1965 and declared a dividend at 7'8 per cent on the preference shares for the year 1964.
3,12,500		Information about the liquidation of the Company has not been received.
7,5 0 ,000(<i>a</i>)		(a) Represents pre-merger investments of some of the ex-State Governments brought to Government Account during 1962-63.
98,000(<i>a</i>) and	l(b)	Information regarding number and type of shares held by Government have not been received from Government.
25,000(a)	••	Information about the liquidation of the Company has not been received.
3, 87,500(<i>a</i>)		(b) The title of the shares has not been transferred in favour of the Government of Orissa so far (December, 1966).
10,000 (c)	••	(c) Represents loss on sale of Government shares (Rs. 65,000) for Rs. 55,000. The loss has not been written off so far.

Details of Investment Sl. No. Name of the Concern Year (s) of invest-Number of Face Type shares/ value ment debentures of and percenteach age of share/ Government debeninvestment ture to the total paid-up capital/ debentures 2 3 4 5 1 6 Rs. 1,200 Orissa Ceramic Industry 1961-62 100 73. Preference shares 50% Ltd., Jharsuguda. Equity shares Total-Joint Stock Companies. Co-operative Societies-15,958 . 24. Orissa State Handloom 1957-58 Ordinary shares 50 Weavers' Co-operative 94% to Society, Ltd., Cuttack. 1964-65 75. All Handloom 1951-52 'C' Class 1,000 India Fabrics Marketing Co-0.40% operative Society, Ltd., Bombay. Co-operative 1960-61 400 5,000 76. Orissa Special Spinning Mills, Ltd., 64% to 1963-64 Baragarh. 'A' Class shares 41% Debentures 1,500 77. Orissa State Co-operative 1955-56 100 Housing Corporation. 1957-58 3,400 100 78. Orissa State Co-operative 1955-56 Not specified 10,000 10 Marketing Society. to 1957-58 79. Share Capital 1965-66 (Information not received from Departmental Contribution to Jute Bailing Authorities) Banki, Plants at Balasore and Baragarh. 1959-60 'B' Class shares 2,700 80. Danpur Jute 100 Growers' Marketing Co-operative (Details for Rs. 1 lakh (1962-63) not received to Society, Danpur. 1962-63 from Departmental Authorities). 1963-64] Information has not been received from Departmental Authorities. 1964-65]

STATEMENT No. 14—STATEMENT SHOWING THE DETAILS OF TIONS, GOVERNMENT COMPANIES, OTHER JOINT STOCK TO THE END OF

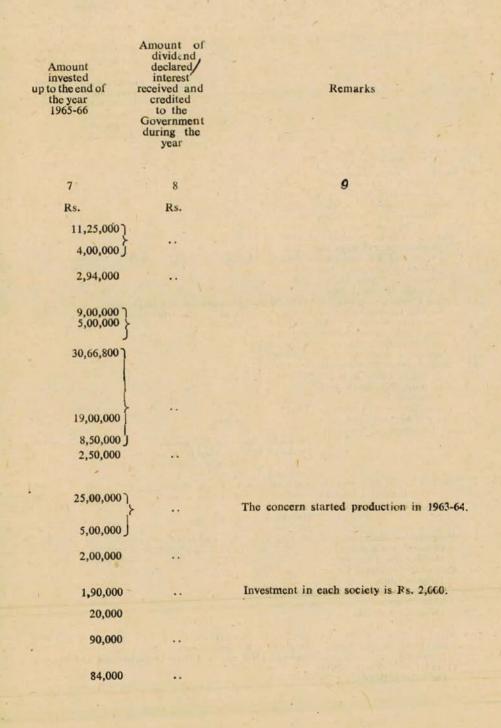
INVESTMENTS OF GOVERNMENT IN STATUTORY CORPORA-COMPANIES, CO-OPERATIVE BANKS AND SOCIETIES, ETC., UP 1965-66—contd.

Amount invested up to the end of the year 1965-66	Amount of dividend declared/ interest received and credited to the Government during the year	Remarks
7	8	9
Rs.	Rs.	
1,25,000		Dividend to the extent of Rs. 6,000 is in arrears.
77,43,664	2,34,000	
, 7,97,900 5,000	-	Dividend for the years 1961-62 and 1962-63 amounting to Rs. 7,979 has been declared but not credited to Government. Total investment excludes Rs. 100 paid by State Government as admission fees.
20,00,000	-	
1,50,000 3,39,997 1,00,000	15,300	
1,00,000		
1,50,000	-	
3,70,000	-	
1,50,000		
1,50,000	-	

STATEMENT No. 14-STATEMENT SHOWING THE DETAILS OF TIONS, GOVERNMENT COMPANIES, OTHER JOINT STOCK TO THE END OF

	Name of the Concern		Details	of Investment	
SI. No		Year (s) of invest- ment	Туре	Number of shares/ debentures and percent- age of Government investment to the total paid-up capital/ debentures	Face value of each share/ deben- ture
1	2	3	4	5	6
81	Orissa State Co-operative Land Mortgage Bank.	1938-39 to 1959-60 1965-66	Special class shares (Details of shares no mental authorities).		Rs. 1000 depart-
		1965-66	53% ordinary Debent ures, 1981.	Not specified	100
82	Orissa State Co-operative Bank.	1948-49 to 1962-63	Not Specified (Particulars not rece authorities).	18,000 eived from depa	50 rtmental
83	Share Capital Contri- bution to 39 Central Co- operative Banks.	1955-56 to 1963-64	Special Class shares.	350 7,800 8,000 36,440 1,000 60,580	1,000 100 50 25 20
		1964-65 1965-66	(Information not reauthorities).	60,580 ceived from depa	10 rtmental
84	Share Capital Contri- bution to Baripada Urban Co-operative Bank.		Not specified	25,000	10
85	Aska Co-operative Sugar Industries, Ltd., Aska, Ganjam.	1956-57 to 1963-64 1964-65	Preference shares (Information not mental authorities		100 depart-
86	Share Capital Contri- bution to Bargarh Co- operative Sugar Factory.	1965-66	(Information not mental authorities		depart
87	Share Capital Contribution to 105 Co-operative Farming Societies.	1961-62 to 1965-66	 'B' Class Shares (Information not mental authorities) 		100 depart-
88	Central Fishermen Co- operative Society, Balu- gaon.	1959-60		900	100
89	Share Capital Contri- bution to 34 Fishermen Co-operative Societies.	1961-62 to 1965-66	Ordinary shares		wanting rtmental

INVESTMENTS OF GOVERNMENT IN STATUTORY CORPORA-COMPANIES, CO-OPERATIVE BANKS AND SOCIETIES, ETC., UP 1965-66—contd.



Year (s) of Investment SI. Name of the Concern Details No. of invest-Number of Face Type ment shares/ value debentures of and percenteach age of share/ Government debeninvestment ture to the total paid-up 1 capital/ debentures 2 3 5 6 1 4 Rs. 1961-62 contri-90 Share Capital ... bution to 32 Consumer's to Co-operative Stores. 1965-66 contri-91 Share Capital 1961-62 bution to 24 Co-operative to 1965-66 Cold Storage Plants. contri-1955-56 92 Capital Share bution to 157 Regional to Marketing Co-operative 1965-66 Societies (including those for Rice Huller and Oil Milling Units). 93 Share Capital contribution 1958-59 (Information not received to 850 Graingola Cofrom departmental to 1962-63 authorities.) operative Societies. Share Capital contribution 1955-56 94 . . to 350 Large-Sized Co-operative Societies. to 1959-60 95 Share Capital contribution 1961-62 to Sugar Units at Bori-gumma, Nayagarh and Attabira. Share Capital contribution 1962-63 96 to 378 Agricultural Credit Co-operative Societies. 1963-64 'C' Class shares 1,105 100 1964-65] Not received from departmental authorities. 1965-66 Share Capital contribution 1962-63 'C' Class shares 600 100 97 'C' Class shares to 250 Labour Contract 1963-64 200 100 Co-operative Societies. 1964-65 1965-66 Purchase of share in the 1963-64 Not received from depart-98 Orissa Co-operative mental authorities. Handicrafts Corporation. Purchase of shares in Silver 1963-64 99 . . Filigree Units. Total-Co-operative Societies Share Capital Debentures/Bonds . . • • 1962-63 to 'A' Class shares 1964-65 'B' Class shares 1,000 100 Share Capital Contribu-714 tion to Panchayat Samiti 50 100 1965-66 (Not received from Departmental Authorities) Industries. Grand Total-Share Capital ----Debentures/Bonds

..

..

..

...

..

STATEMENT No. 14-STATEMENT SHOWING THE DETAILS OF TIONS, GOVERNMENT COMPANIES, OTHER JOINT STOCK UP TO THE END

INVESTMENTS OF GOVERNMENT IN STATUTORY CORPORA-COMPANIES, CO-OPERATIVE BANKS AND SOCIETIES, ETC., OF 1965-66—concld.

Amount invested up to the end of the year 1965-66	Amount of dividend declared/ interest received and credited to the Government during the year	Remarks
7	8	9
Rs.	Rs.	
6,47,500	••	
17,60,000		
72,96,250	••	
22,51,500		
35,00,000		
6,60,000		
1,65,000		
1,10,500 3,73,000	1.	
7,33,000 60,000 20,000 2,00,000 2,20,000		
50,000	••	
84,000	••	(b) Excludes Rs. 100 being the amount paid by the State Government as admission fees
3,45,79,450(b) 6,33,997	15,300	for participating in the share capital of the All India Handloom Fabrics Marketing Co-
7,19,000		operative Society, Bombay.
1,60,000	•••	(a) Dataile of Do 02 000 mention with a
17,77,56,910	4,91,595(a)	(a) Details of Rs. 92,982 representing dividends on Government shares credited during 1965-66 have not been received from departmental
2,21,01,825	77,820	authorities.

STATEMENT No. 15—STATEMENT SHOWING THE CAPITAL AND OTHER EXPENDITURE (OUTSIDE THE REVENUE ACCOUNT) TO END OF THE YEAR 1965-66 AND THE PRINCIPAL SOURCES FROM WHICH FUNDS WERE PROVIDED FOR THAT EXPENDITURE

Increase (+)

	On 1st April, 1965	On 31st March, 1966	Decrease () in the year ended 31st March, 1966
1	2	3	4
CAPITAL AND OTHER EXPENDI- TURE—	(In	lakhs of rupees)	
Commercial Departments-			
Irrigation	14,21.71	18,46.80	+4,25.09
Electricity Schemes	15,96.94	23,31.66	+7,34.72
Multipurpose River Schemes	109,95.52	114,35.26	+4,39.74
Other Commercia 1 Departments and undertakings.	15,50.91	20,01-35	+4,50.44
Total-Commercial Departments	155,65.08	176,15.07	+20,49.99
Other Departments— Irrigation (Non-Commercial)	5,34.04	6,58-81	+1,24.77
A minute material Catal	7,26.66	9,37.71	+2,11.05
n ble Wester	(E) 48,08.61	55,25.07	+7,16.46
Other Assessments	(E) 48,08 61 (E) 33,07.64	35,17.40	+2,09.76
Total—Other Departments	93,76.95	106,38.99	+12,62.04
Total-Capital Expenditure	2 49,42.03	282,54.06	+33,12.03
Loans and Advances— Loans to Local Funds, Private Parties, etc.	33,13-97	40,94.04	+7,80.07
Loans to Government Servants	52-07	65-34	+13.27
Total-Loans and Advances	33,66.04	41,59-38	+7,93·34(H)
Total—Capital and Other Expenditure.	283,08.07	324,13-44	+41,05.37
Deduct—Contribution from Revenues, Development Funds, etc., and Contingency Fund for Capital Expenditure.	10,65-21	11,20.01	+54.80
Net Capital and other Expendi- ture outside the Revenue Account.	272,42.86	(A) +312,93·43	(D)+40,50·57

(E) Differs from the Corresponding figure in 1964-65 Accounts by Rs. 0.02 lakh representing grants to Panchayat Samitis transferred from 'Public Works' to 'Other Accounts' by pro forma.

(H) The difference of Rs. 0.01 lakh between the increase with that shown in Statement No. 1 is due to rounding.

STATEMENT No. 15-STATEMENT SHOWING THE CAPITAL AND OTHER EXPENDITURE (OUTSIDE THE REVENUE ACCOUNT) TO END OF THE YEAR 1965-66 AND THE PRINCIPAL SOURCES FROM WHICH FUNDS WERE PROVIDED FOR THAT EXPENDITURE—concld.

	On 1st April, 1965	On 31st March, 1966	Increase (+) Decrease () in the year ended 31st March, 1966
1	2	3	4
	(In	lakhs of rupees)	
L SOURCES OF FUNDS-			
ent Debt-Nominal Value	28,16.69	36,92-33	+8,75.64
ng Deht	1 20:00	3 60:00	+2 40.00

PRINCIPA

Debt--

ana (1)

Permanent Debt-Nominal Va	lue	28,16.69	36,92.33	+8,75.64
Floating Debt		1,20.00	3,60.00	+2,40.00
Loans from the Cent Government.	ral (F)	226,68.47	2_65,37.56	+38,69.09
Other loans		5,11.93	6,83.53	+1,71.60
Unfunded Debt		6,83.01	8,30-26	+1,47.25
Total—Outstanding Debt	(F)	268,00.10	321,03.68	+53,03.58
Contingency Fund		4,99.96	2,00.00	2,99.96
Sinking Fund and Reserve Fun	nds	19,88.52	24,77.26	+4,58.74
Net balance under Deposits a Advances, etc., other t those shown separately.	and (C han	3)24,58.05	22,92.13	1,65.92
Remittances			6,25 26	+2,72.66
Total—Debt and other (obligations.	F) & (G)	308,48.71	364 ,4 7·81	+55,99.10
Deduct-Cash balance			6,46.55	+1,95.12
Deduct-Investments		7,51.47	10,38.83	+2,87.36
Net Provision of Funds ()	F) & (G)	309,38.91	(B) 360,55 [.] 53	(D) +51,16.62

(D) The difference of Rs. 10,65.05 lakhs between the net provision of funds and the net capital and other expenditure during the year is due to Revenue Deficit of Rs. 10,91.58 lakhs and the account adjustment under "Miscellanecus" amounting to Rs. 25.53 lakhs.

(F) Includes Rs. 4:45 lakhs corrected pro forma due to loans advanced by Government of India to Private Bodies for construction of hostels of Engineering Schools transferred to the control of Government of Orissa.

(G) Includes Rs. 0.06 lakh (Dr.) being the amount of premerger balances of merged States brought to Government Account. Note—The difference of Rs. 47,62.10 lakhs between the net provision of funds (B) exhibited in the statement and the net capital and other expenditure (A) up to the end of the year 1965-66 is explained below —

	and of the year 1705-00 is explained below	(In lakhs of rupees)
(i)	Net effect of balances transferred to the State on 1st April, 1936 from Bihar and Madras.	6*83
(<i>ii</i>)	Accumulated net Revenue Deficits from 1936-37 to 1965-66	52,79 ·3 6
(iii)	Net account adjustment under "Miscellaneous"	5,97•13
(iv)	Premerger balances of the integrated States brought to the Government Account by correction of opening balances during 1951-52 to 1965-66.	55.44
(v)	Loans advanced by Government of India to Private bodies brought to Government Account by correction of opening balances during 1964-65 and 1965-66.	8.92
(vi)	Capital expenditure adjusted in excess in previous years, excluded during 1957-58 and 1960-61.	22:34
	Total	47, 62 ·10

(INSTRUCT

SECTION B-DEBT, DEPOSIT AND REMITTANCE HEADS

STATEMENT No. 16-DETAILED STATEMENT OF RECEIPTS, DIS-RELATING TO DEBT, DEPOSITS, REMITTANCES

Detailed head of account			Opening balance
1			2
			Rs.
PART-I-CONSOLIDATED FUND			•
Total Revenue and Expenditure as per statement Nos. 11 and 12-			
Revenue Receipts			(<i>a</i>)
Expenditure on Revenue Account	••		(a)
Capital Expenditure outside the Revenue Account			(<i>a</i>)
O-PUBLIC DEBT			
Debt raised in India-			
Permanent Debt— Loans bearing interest		Cr.	28,16,69,400
Total-Permanent Debt		Cr.	28,16,69,400
Floating Debt—			
Other Floating Loans		Cr.	1,20,00,000
Total—Floating Debt		Cr.	1,20,00,000
Loans from the Central Government			
Loans	••	Cr.	2,26,68,46,984 (b)
Total-Loans from the Central Government	••	Cr.	2;26,68,46, 984 (b)
Other loans	••	Cr.	5,11,92,663
Total—Other loans		Cr.	5,11,92,663
Total—Public Debt	••	Cr.	2,61,17,09,047 (b)
Q-LOANS AND ADVANCES BY THE STATE/UN TERRITORY GOVERNMENTS	ION	T	
Loans to Local Funds, Private Parties, etc.	••	Dr.	33,13,96,926
Loans to Government servants	***	Dr.	52,07,224
Total-Loans and Advances, etc.		Dr.	33,66,04,150
Total—Receipts/Disbursements under Co solidated Fund.	on-		
PART IICONTINGENCY FUND		C.	4,99,96,096
Contingency Fund Total —Contingency Fund	 	Cr. Cr.	4,99,96,096
	1000	-	

(a) These balances are closed to 'Government Account' Vide explanatory note 4 under Statement No. 8.

(b) Includes Rs. 4,45,078 corrected *pro forma* due to loans advanced by Government of India to private bodies for construction of hostels of Engineering schools transferred to the control of the Government of Orissa *vide* foot note (a) on page 49.

Receipts	Disbursements		Closing balance	
3	4	5		
Rs.	Rs.		Rs.	
80,39,05,780			<i>(a)</i>	
	91,30,63,791		(<i>a</i>)	
	32,57,23,369		(a)	
8,75,64,000		Cr.	36,92,33,400	
8,75,64,000		Cr.	36,92,33,400	
16,71,00,000	14,31,00,000	Cr.	3,60,00,000	
16,71,00,000	14,31,00,000	Cr.	3,60,00,000	
56,16,40,822	17,47,32,090	Cr.	2,65,37,55,716	
56,16,40,822	17,47,32,090	Cr.	2,65,37,55,716	
1,97,14,250	25,53,682	Cr.	6,83,53,231	
1,97,14,250	25,53,682	Cr.	6,83,53,231	
83,60,19,072	32,03,85,772	Cr.	3,12,73,42,347	
2,45,19,779	10,25,26,918	Dr.	40,94,04,065	
18,33,616	31,60,622	Dr.	65,34,230	
2,63,53,395	10,56,87,540	Dr.	41,59,38,295	
1,66,62,78,247	166,48,60,472		-	
-2,99,96,096(c)		Cr.	2,00,00,000	
-2,99,96,096	100 N Tee (107	Cr.	2,00,00,000	

BURSEMENTS AND BALANCES UNDER HEADS OF ACCOUNT AND CONTINGENCY FUND.

(c) Details have been given in Foot Note (A) on page11.

STATEMENT No. 16-DETAILED STATEMEN RELATING TO DEBT, DEP	NT OF POSITS,	RECEIPTS, DIS- REMITTANCES
Detailed head of account	(Opening balance
1 1		2
		Rs.
PART III-PUBLIC ACCOUNT		
S-UNFUNDED DEBT		
State Provident Funds	Cr.	6,83,00,973
Other accounts		• ••
Interest Suspense	Cr.	1
Total—Unfunded debt	Cr.	6,83,00,974
T-DEPOSITS AND ADVANCES		
I-Deposits bearing Interest-		
A-RESERVE FUNDS		
Deposits of Depreciation Reserve of Government Com- mercial Undertakings— State Transport Service—		
Depreciation Reserve Fund	Cr.	23,01,345
Accident Reserve Fund	Cr.	1,92,289
Amenities Reserve Fund	Cr.	6,22,979
Total—Depreciation Reserve Fund—State Transport Service.	cr.	31,16,613
Depreciation Reserve Fund—Electricity—Hydro-electric Schemes—		
Hirakud Dam Project-Stage-I	Cr.	1,80,33,570
Stage-II	Cr.	22,16,909
Other Electricity Schemes	Cr.	66,36,778
Total-Depreciation Reserve Fund-Electricity	Cr.	2,68,87,257
Total—I—Deposits bearing Interest	Cr.	3,00,03,870
II-Deposits not bearing Interest-		
A—SINKING FUNDS—		
Appropriation for Reduction or Avoidance of Debt-		
Sinking Funds	Ċr.	15,71,86,723
Other Appropriations		
Sinking Fund Investment Account	Dr.	5,97,02,504
Total-Receipts/Disbursements under Sinking		

Funds,

BURSEMENTS AND BALANCES UNDER HEADS FOF ACCOUNT AND CONTINGENCY FUND—contd.

Receipts	Disbursements		Closing balance
3	4		5
Rs.	Rs.		Rs.
2,13,71,725	66,46,825	Cr.	8,30,25,873
20		Cr.	20
74		Cr.	75
2,13,71,819	66,46,825	Cr.	8,30,25,968
×			

25,50,000	21,48,015	Cr.	27,03,330
	382	Cr.	1,91,907
1,94,825	1,44,731	Cr.	6,73,073
.27,44,825	22,93,128	Cr.	35,68,310

18,82,103		Cr.	1,99,15,673	
11,00,720		Cr.	33,17,629	
2,61,675		Cr.	68,98,453	
32,44,498		Cr.	3,01,31,755	
59,89,323	22,93,128	Cr.	3,37,00,065	

4,73,13,263	2,80,688	Cr	20,42,19,298
25,53,682			(a)
66,98,000	3,43,63,580	Dr	8,73,68,084
5,65,64,945	3,46,44,268		

(a) This balance is closed to 'Government Account' vide explanatory note 4 under Statement No. 8.

STATEMENT No. 16-DETAILED STATEMENT OF RECEIPTS, DIS-RELATING TO DEBT, DEPOSITS, REMITTANCES

Detailed head of account	5		Opening balance
• 1			2
			Rs.
B-RESERVE FUNDS-			
Famine Relief Fund		Cr.	19,34,919
State Road Funds		Cr.	333
Fund for development of forests		Cr.	73,908
Zamindari Abolition Fund		Cr.	26,48,451
State Agricultural Credit (Relief and Guarantee) Fund		Cr.	3,64,086
Orissa Loan Stipend Fund		Cr.	14,87,350
Orissa Loan Stipend Fund-Investment Account		Dr.	2,52,152
State Co-operative Development Fund		Cr.	2,00,000
Orissa Mining Areas Development Fund	•••	Cr.	49,52,850
Orissa Mining Areas Development Fund-Investn Account.	nent	Dr.	36,16,532
Total—Reserve Funds		Cr.	77,93,213
C-OTHER DEPOSIT ACCOUNTS-			
Deposits of Local Funds-			
District Funds-			
District Board Funds		Cr.	18,472
Union Funds		Cr.	22,196
Anchal Funds	••	Dr.	1,22,238
Total-District Funds	••	Dr.	81,570
Municipal Funds	••	Cr.	73,72,049
Other Funds-			
Port and Marine Funds-			
Gopalpur Port Fund)	Cr.	26,700
Other Orissa Port Fund		Dr.	14,404
Total-Port and Marine Funds		Cr.	12,296
Education Funds-			
Elementary Education Fund		Cr.	2,14,731
Angul Primary Education Fund		Cr.	31,177
Other Scholarship Fund		Cr.	1,223
Total-Education Funds	••	Cr.	2,47,131

BURSEMENTS AND BALANCES UNDER HEADS OF ACCOUNT AND CONTINGENCY FUND—contd.

Receipts	Disbursements		Closing	balance
3	4			5
Rs.	Rs,			Rs.
50,00,000	68,99,260	Cr.		35,659
	· · · ·	Cr.		333
***		Cr.		73,908
35,00,000	42,40,365	Cr.		19,08,086
2,08,011	••	Cr.		5,72,097
34,33,265	29,92,055	Cr.		19,28,560
1 1		Dr.		2,52,152
		Cr.		2,00,000
1,35,679	· · · · ·	Cr.		50,88,529
••	11,78,100	Dr.		47,94,632
1,22,76,955	1,53,09,780	Cr.		47,60,388

		Cr.	18,472
•••		Cr.	22,196
-		Dr.	1,22,238
-	-	Dr.	81,570
1,61,99,045	1,37,50,739	Cr.	98,20,355

9,448	2,062	Cr.	34,086
779	6,233	Dr.	19,858
10,227	8,295	Cr.	14,228
7,24,362	9,12,561	Cr.	26,532
		Cr.	31,177
1,279		Cr.	2,487
7,25,641	9,12,576	Cr.	60,196

STATEMENT No. 16-DETAILED STATEMENT OF RECEIPTS, DIS-RELATING TO DEBT, DEPOSITS, REMITTANCES

Detailed head of account		Opening balance
1		2
		Rs.
Medical and Charitable Funds-		2 20 220
Jagannath Road and other Piligrims Lodging Hor	use Fund Cr.	2,39,778
Leper Asylum Fund	Cr.	210
Medical Registration Fund	Cr.	1,246
Orissa Nurses and Midwives Council Fund	Cr.	1,081
Orissa Nurses and Midwives Examination Fund	Cr.	5,824
Hospital Poor Fund	Dr.	
Medical Examination Fund	Dr.	2,640
Total Medical and Charitable Funds	Cr.	2,45,440
Public Works Funds-		
Khondmals Road Fund	Cr.	27,876
Total—Public Works Funds—	Cr.	27,876
Village Panchayat Fund	Cr.	69,578
Panchayat Samiti Fund	Cr.	4,66,58,181
Zilla Parishad Fund	Cr.	1,06,25,479
State Electricity Board Working Fund	Cr.	3,90,67,082
Other Miscellaneous Funds	Cr.	90,084
Personal deposits of L. I. C.		
Total-Deposits of Local Funds	· Cr.	10,43,33,626
Departmental and Judicial Deposits-		
Civil Deposits-		
Revenue Deposits	Cr.	1,78,20,694
Civil Courts' Deposits-		
High Courts' Deposits	Cr.	5,01,705
District Civil Court's Deposits	Cr.	21,54,326
Deposits under Workmen's Compensation Act	Cr.	1,46,706
Total-Civil Courts' Deposits	Cr.	28,02,737

Receipts	Disbursements		Closing balance
3	4		5
Rs.	Rs.		Ks.
3,90,920	2,91,955	Cr.	3,38,743
1		Cr.	210
8,462	6,120	Cr.	3,588
2,822	- 3,061	Cr.	842
23,662	20,459	Cr.	9,027
-		Dr.	. 59
1.12		Dr.	2,640
4,25,866	3,21,595	Cr.	3,49,711
			A State of the
20	4,464	Cr.	23,432
20	4,464	Cr.	23,432
	· · · ·	Cr.	69,578
11,70,86,464	11,14,65,854	Cr.	5,22,78,791
2,01,77,470	1,95,88,200	Cr.	1,12,14,749
- 20,77,23,058	22,77,70,851	Cr.	1,90,19,289
10,496	11,255	Cr.	89,325
2,02,705	5,79,849	Dr.	3,77,144
35,25,60,992	37,44,13,678	Cr.	9,24,80,940
and the	-		
95,90,617	90,57,086	Cr.	1,83,54,225
60,96,668	28,210	/ Cr.	65,70,163
8,82,837	14,43,290	Cr.	15,93,873
1,33,600	65,610	Cr.	2,14,696
71,13,105	15,37,110	Cr.	83,78,732

BURSEMENTS AND BALANCES UNDER HEADS OF ACCOUNT AND CONTINGENCY FUND—contd.

STATEMENT No. 16-DETAILED STATEMENT OF RECEIPTS, RELATING TO DEBT, DEPOSITS, REMITTANCES

Detailed head of account			Opening balance
1			2
	2		Rs.
Criminal Courts' Deposits		Cr.	4,09,864
Personal Deposits		Cr.	1,52,43,245
Forest Deposits		Dr.	25,04,346
Public Works Deposits		Cr.	5,35,71,310
Trust Interest Funds		Cr.	95,871
Deposits on account of Police Funds		Cr.	2,41,518
Deposits for work done for public bodies or Pr individuals.	rivate	Cr.	1,32,084
Unclaimed deposits in the General Provident Fund		Cr.	66,326
Unclaimed deposits in the Contributory Provident	Funds	Cr.	1,079
Unclaimed deposits in the Defence Savings Pro Fund.	vident	Cr.	843
Deposits of fees received by Governmentservants fo done for private bodies.	r work	Cr.	4,96,271
Deposits on account of money received by the India Cross Society and St. John Ambulance Associat	an Red ion.	Cr.	19,735
Deposits for services of Legal Documents in other C	ountrie	es	
Deposits on account of moneys received for the V Homes Appeal Fund.	Wavell	Cr.	255
Municipal Taxes on Government Residential Bui	ldings	Cr.	49
Assam Relief Fund		Cr.	1,001
Deposits in connection with Elections		Cr.	34,995
Deposits of Educational Institutions	•••	Cr.	8,75,468
41 per cent Orissa Government Loan, 1970			
4 per cent Orissa Government Loan, 1971		Cr.	1,683
4 per cent Orissa Government Loan, 1969		Cr.	25,572
51 per cent Orissa Government Loan, 1977		Cr.	
41 per cent Orissa Government Loan, 1972		Cr.	25,854
4 ¹ / ₂ per cent Orissa Government Loan, 1974		Cr.	5,02,577
43 per cent Orissa Government Loan, 1976	••	Cr.	8,71,90,246
Deposits of Government Companies, Corporations	, etc.		**************************************
Total—Civil Deposits		Cr.	17,70,54,931

DISBURSEMENTS AND BALANCES UNDER HEADS OF ACCOUNT AND CONTINGENCY FUND—contd.

Receipts	Disbursements	Closing balance
3	4 .	5
Rs.	Rs.	Rs.
1,73,524	40,291 Cr.	5,43,097
1,21,69,758	1,59,96,705 Cr.	1,14,16,298
24,89,901	4,92,142 Dr.	4,77,697
13,24,22,793	12,12,79,421 Cr.	6,47,14,682
	Cr.	95,871
15,082	Cr.	2,56,600
5,28,755	2,34,404 Cr.	4,26,435
-1,103	—129 Cr.	65,352
3,902	- Cr.	4,981
	Cr.	843
53,822	6,737 Cr.	5,43,356
	2,557 Cr.	17,178
	333 Dr.	333
••	Cr.	. 255
7	Cr.	56
••	Cr.	1,001
1,250	750 Cr.	35,495
15,40,606	5,19,680 Cr.	18,96,394
56,556	Cr.	56,556
	Cr.	1,683
-	Cr.	25,572
8,28,98,641	Cr.	8,28,98,641
	Cr.	15,229
	Cr.	5,02,577
	Cr.	53,133
	3,37,577 Dr.	3,37,577
16,19,09,478	14,85,20,380 Cr.	19,04,44,029

.

STATEMENT No. 16-DETAILED STATEMENT OF RECEIPTS RELATING TO DEBT, DEPOSITS, REMITTANCES

Detailed head of account	.Opening balance
. 1	2
	Rs.
Transfer from Famine Relief Fund-	
Advances from Famine Relief Fund for financing the State Loan Account.	Cr. 5,00,000
Total – Transfer from Famine Relief Fund	Cr. 5,00,000
Other Accounts-	
Deposit Account of grants made by the Indian Council of Agricultural Research.	Cr. 22,823
Deposit Account of grants made by the Indian Central Cocoanut Committee.	Dr. 51,805
Deposit Account of grants from the Central Government for Food Production Drive Scheme	
Bonus for accelerating production of foodgrains	Cr. 29,65,355
Deposit Account of grants made by the Central Oil Seeds Committee.	Cr. 3,436
Deposit Account of grants received from the Indian Central Cotton Committee.	Dr. 573
Deposit Account of grants made by the Indian Central Surgarcane Committee.	Cr. 1,625
Deposit Account of grants made by the Central Arecanut Committee.	Cr. 39,605
Deposit Account of grants made by the National Co-opera- tive Development Corporation.	
Deposit Account of grants made by the Indian Silk Board	Cr. 32,080
Deposit Account of Lift Irrigation	Cr. 74,700
Deposit Account of grants made by the Indian Central Jute Committee.	Dr. 1,57,414
DepositAccount of grants received from the Ford Founda- tion.	Cr. 12,500
Deposit Account of grants from the Central Government for development of handloom Industries.	Cr 54,267
Workmen's Benefit Fund	Cr. 2,745
Subventions from Central Road Fund (Cr. 9,86,626
Total-Other Accounts	Cr. 39,85,970
Total –Other Deposit Accounts (Cr. 28,58,74,527
Total-Receipts/Disbursements under Deposits not bearing interest.	· · ·

176

DISBURSEMENTS AND BALANCES UNDER HEADS OF ACCOUNT AND CONTINGENCY FUND—contd.

Receipts	Disbursements		Closing balance
3	4		5
Rs.	Rs.		Rs.
10,00,000	**	Cr.	15,00,000
10,00,000		Cr.	15,00,000
13,501	12,200	Cr.	24,124
35,726	18	Dr.	16,097
—30,000		Cr.	29,35,355
	14,651	Dr.	11,215
	2. T T	Dr.	573
51,800	53,425		
	**	Cr.	39,605
13,51,000	13,51,000		
		Cr.	32,080
••		Cr.	74,700
40,112	1,20,475	Dr.	2,37,777
	R. 1. 1. 1. 1. 1. 1. 1. 1. 1. 1. 1. 1. 1.	Čr.	12,500
· ••		Cr.	54,267
	**	Cr.	2,745
15,00,000	5,26,944	Cr.	19,59,682
29,62,139	20,78,713	Cr.	48,69,396
52,84,32,609	52,50,12,771	Cr.	28,92,94,365
59,72,74,509	57 ,49,66,8 19		

RELATING TO DEBT, I	DEP	OSIT	IS, REMITTANCES
Detailed head of account			Opening balance
1			2
			Rs.
III-Advances not bearing Interest-			
Departmental Advances-			
Civil Advances-			
Objection Book Advances	••	Dr.	26,65,091
Stock Advances for Wellboring operations	•••	Dr.	3,495
Permanent Advances for seeds and implements	••	Dr.	10,000
Total-Civil Advances		Dr.	26,78,586
Special Advances-			
Imprest money for Agency Civil Works		Dr.	8,859
Advances for seeds and manures	• •	Dr.	3,01,91,721
War Emergency Advance		Dr.	89
Advance for Agricultural Implements	••	Dr.	1,97,69 7
Advance for Multiplication of Improved Paddy Seeds		Dr.	1,210
Advance for purchase of dusters and sprayers		Dr.	15,439
Advance for purchase of cotton seeds		Cr.	2,303
Advance for Tist purchases	••	Dr.	200
Advance for purchase of handloom yarn for Ter Marketing Organisation.	xtile	Cr.	1,01,080
Advance for Training and Demonstration Parties		Dr.	260
Advance for Debottar Department		Dr.	150
Advance for Control of Thana demonstration farms		Dr.	53,548
Advance for purchase of Tools and Plant for Craft Cen	tres	Dr.	4,081
Advances for development of Textile Marketing Org sation.	ani-	Dr.	5,99,590
Advances for distribution of fertilisers	4.		••
Study Ioan	**	Cr.	100
Advances for purchase of Jute Seeds	•••	Cr.	7,746
Advances for purchase of Pesticides and equipments		Dr.	5,33,180
Total-Special Advances	••	Dr.	3,14,94,795

STATEMENT No. 16-DETAILED STATEMENT OF RECEIPTS, RELATING TO DEBT, DEPOSITS, REMITTANCES

DISBURSEMENTS AND BALANCES UNDER HEADS OF ACCOUNT AND CONTINGENCY FUND—contd.

Receipts	Disbursements	(Closing balance
3	4		5
Rs.	Rs.		Rs.
44,97,433	50,41,451	Dr.	32,09,109
••	•••	Dr.	3,495
•• • • •	••	Dr.	10,000
44,97,433	50,41,451	Dr.	32,22,604
2,050	2,516	Dr.	9,325
96,23,882	2,51,69,531	Dr.	4,57,37,370
	1. free - 1.	Dr.	89
		Dr.	1,98,036
••		Dr.	1,210
		Dr.	15,439
••		Cr.	2,303
977 · • • • • • • • • • • • • • • • • • •	5	Dr.	200
	**	Cr.	1,01,080
			200
•••	••	Dr.	260
	••	Dr.	150
		Dr.	53 ,5 48
		Dr.	4,081
		Dr.	5,99,590
· ·			
23,683	•	Cr.	23.683
27.2		Cr.	100
***		Cr.	7,746
5,95,870	12,29,938	Dr.	11,67,248
1,02,45,146	2,64,01,985	Dr.	4,76,51,634

STATEMENT No. 16-DETAILED STATEMENT OF RECEIPTS, RELATING TO DEBT, DEPOSITS, REMITTANCES

Detailed head of account			Opening balance
1			2
			Rs.
Forest Advances		Dr.	1,20,025
Revenue Advances-			
Advances for Survey operations-Revenue survey advan	ces	Dr.	94,026
Total-Revenue Advances		Dr.	94,026
Total-Departmental Advances	•••	Dr.	3,43,87,432
Permanent Advances-			
Permanent Advances, Civil	•••	Dr.	1,56,923 (a)
Total-Permanent Advances		Dr.	1,56,923
Accounts with Governments of other Countries-			
Accounts with the Government of Pakistan	••	Dr.	9,152
Accounts with the Government of Burma			
Accounts with the Reserve Bank	••	Dr.	2,181
Total-Advances not bearing Interest		Dr.	3,45,55,688
IV-Suspense-			
Suspense Accounts			
Suspense Account		Cr.	36,86,652
Departmental Adjusting Account		Dr.	10,14,681
Payments on behalf of Central claims Organisation- Pension and Provident Fund.		Dr.	1,353
Pay and Accounts Office Suspense		Cr.	24,112
Sale Proceeds of Pakistan Visa	••	Cr.	1
Central Accounts Office-			
Reserve Bank Suspense		Cr.	34,495
English Stores Suspense Account	•••	Dr.	2,452
Total—Suspense Accounts	•••	Cr.	27,26,774

(a) Includes Rs.6,386 being the amount of pre-merger balances of merged States brought to Government account.

DISBURSEMENTS AND BALANCES UNDER HEADS OF ACCOUNT AND CONTINGENCY FUND—contd.

Receipts	Disbursements		Closing balance
3	4		5
Rs.	Rs.		Rs.
1,46,60,336	1,46,96,909	Dr.	1,56,598
	6,841	Dr.	1,00,867
	6,841	Dr.	1,00,867
2,94,02,915	4,61,47,186	Dr.	5,11,31,703
3,931	16,913	Dr.	1,69,905
3,931	16,913	Dr.	1,69,905
••		Dr.	9,152
8,076	8,076	••	••
9,243	9,793	Dr.	2,731
2,94,24,165	4,61,81,968	Dr.	5,13,13,491
2,55,48,999	7,00,44,703	Dr.	4,08,09,052
3,52,73,272		Cr.	3,54,94,056
		Dr.	1,353
	3,50,923	Dr.	7,30,577
		Cr.	1
3,03,469	9,01,952	Dr.	5,63,988
		Dr.	2,452
6,07,21,974	7,00,62,113	Dr.	66,13,3 65

STATEMENT No. 16-DETAILED STATEMENT OF RECEIPTS, RELATING TO DEBT, DEPOSITS, REMITTANCES

Detailed head of account	Opening balance
1	2
	· Rs.
Cash Balance Investment Account-	
Investment in the Securities of the Central Government Dr.	83,67,729
Fixed Deposits with Banks Dr.	28,16,385
Current Account with Banks (a) Dr.	3,85,773
National and Defence Savings Certificates Dr.	6,475
Postal Savings Bank Account Dr.	27
Total—Cash Balance Investment Account Dr.	1,15,76,389
Total-Suspense Account Dr.	88,49,615
Departmental and Similar Accounts-	
Civil Departmental Balances-	
Forest Dr.	1,47,126
Public Works Dr.	81,52,582
Capital Project Cr.	58,767
Total-Departmental and Similar Accounts Dr.	82,40,941
Total—Suspense Dr.	1,70,90,556
V-Miscellaneous Government Account-	(b)
Total—Receipts/Disbursements under Deposits and Advances	•• •
U-REMITTANCES-	
Cash Remittances and Adjustments between Officers render- ing Accounts to the same Accountant General-	
Cash Remittances between Treasuries Cr.	24,49,033
Forest Remittances Cr.	19,87,184
Public Works Remittances Dr.	1,18,07,411
Transfer between Public Works Officers Dr.	8,12,09,620
Miscellaneous Remittances Dr.	16,844
Total—Cash Remittances, etc Dr.	8,85,97,658

(a) These relate to balances in the current Accounts with certain banks opened by the former rulers of the State (which merged with Orissa) taken over by the Government of Orissa and brought to Governemnt Account; the question of closing these accounts has been referred to Government.

DISBURSEMENTS AND BALANCES UNDER HEADS OF ACCOUNT AND CONTINGENCY FUND—contd.

Receipts	Disbursements	C	losing balance
3	4		5
Rs.	Rs.		Rs.
2,63,81,518	2,62,73,445	Dr.	82,59,656
•• •	••	Dr.	28,16,385
		Dr.	3,85,773
		Dr.	6,475
**		Dr.	27
2,63,81,518	2,62,73,445	Dr.	1,14,68,316
8,71,03,492	9,63,35,558	Dr.	1,80,81,681
1,20,386	10,28,170	Dr.	10,54,910
2,20,32,257	1,50,38,632	Dr.	11,58,957
		Cr.	58,767
2,21,52,643	1,60,66,802	Dr.	21,55,100
10,92,56,135	11,24,02,360	Dr.	2,02,36,781
300	1,037		(b)

1,97,99,304	1,65,66,452	Cr.	56,81,885
12,42,66,418	12,37,82,668	Cr.	24,70,934
71,98,99,633	71,79,23,969	Dr.	98,31,747
2,04,02,809	13,81,309	Dr.	5,94,25,502
		Dr.	16,844
88,43,68,164	85,68,91,780	Dr.	6,11,21,274

73,58,45,312

• •

74,19,44,432

(b) The balance is closed to 'Government Account' vide note 4 under Statement No. 8

STATEMENT No. 16-DETAILED STATEMENT OF RECEIPTS RELATING TO DEBT, DEPOSITS, REMITTANCES

Detailed head of account			Opening balance
1		2	
			Rs.
Reserve Bank of India Remittances		Cr.	1,77,478
Adjusting Account between Central and State Goments.	overn-	Dr.	9,87,969
Adjusting Account with Railways		Dr.	26,622
Adjusting Account with Posts and Telegraphs		Dr.	3,17,519
Adjusting Account with Defence		Dr.	32,969
Inter-State Suspense Account	••	Dr.	6,736
Total-Remittances		Dr.	8,97,91,995
Total—Receipts/Disbursements under Account.	Public		
Total—Receipts/Disbursements Under I, II and III.	Parts		
X—CASH BALANCE—			
Cash Balance-			
Cash in Treasuries		Dr.	22,46,243
Deposits with the Reserve Bank		Cr.	8,64,12,732
Total—Cash Balance		Cr.	8,41,66,489
Grand Total			325,52,16,463

NOTE-Cases where credit balances appear for debit balances and vice versa and where minus receipts and disbursements appear in the statement are under reconciliation.

DISBURSEMENTS AND BALANCES UNDER HEADS OF ACCOUNT AND CONTINGENCY FUND -- concld.

Receipts	Disbursements	С	lesing balar.ce	
3	4		5	
Rs.	Rs.		Rs.	
84,47,279	91,45,081	Dr.	5,20,324	
4,10,02,041	4,12,32,059	Dr.	12,17,987	
3,129	1,86,411	Dr.	2,09,904	
58,42,620	47,88,990	Cr.	7,36,111	
,15,728		Dr.	1,266	
1,05,589	2,90,126	Dr.	1,91,273	
93,97,84,550	91,25,18,472	Dr.	6,25,25,917	
170,31,00,801	165,50,10,609			
333,93,82,952	331,98,71,081			
			A 741	
Participa 1			Por First and	
		Dr.	16,77,277	
••		Cr.	6,63,31,895 (4	c)
333,93,82,952	331,98,71,081	Cr.	6,46,54,618	
-1	325,	52,16,463		-

(a) There is a difference of Rs 19,919 between the statement received from the Reserve Bank of India and those reflected in the accounts. The difference is under reconciliation.

...

STATEMENT No. 17-DETAILED S	TATEMEN	T OF DEBT AND
Description of Loan	When raised	Amount on 1st April, 1965
1	2	3
		Rs.
SECTION A PUBLIC DEBT		
Permanent Debt (a) Loans bearing Interest		
() 4 per cent Orissa Government Loan, 1968	1956-57	3,09,34,200
(1) 't per cent Orissa Government Loan, 1970	1958-59	3,28,59,600
(ii.) 4 per cent Orissa Government Loan, 1971	1959-60	3,82,56,800
(') 4 per cent Orissa Government Loan, 1969	1960-61	4,40,53,500
() 'z per cent Orissa Government Loan, 19/2.	1961-62	5,88,99,600
(vi) 11 per cent Orissa Government Loan, 1974.	1962-63	7,66,65,700
(vii) 4 per cent Orissa Government Loan, 1976.	1964-65	
Total-Permanent Debt		28,16,69,400
Floating Debt-		
Other Floating Loans-		
(i) Ways and Means Advance from Reserve Bank of India.	••	20,00,000
(ii) Cash Credit Advance from State Bank of India.		1,00,00,000
TotalFloating Debt	-	1,20,00,000
Loans from the Central Government-		
Loans for Grow More Food Scheme		5,88,68,182
Loans for Electricity Scheme	-	76,43,541
Loans for expansion of Power facilities	1 -	63,15,939
Loans for Hirakud Dam Project (including water courses).	-	99,25,27,646
Loans for Mahanadi Delta Irrigation Scheme	***	9,00,000
Loans fo rehabilitation of displaced persons from East Bengal.	-	41,56,542
Loans for resttlement of displaced persons		27,31,000
Loans under Relief and Rehabilitation Scheme		24,07,000
Leans under In fustrial Housing Scheme		15,31,910
Loans under Subsidised Industrial Housing Scheme.		33,36,515

186

S

OTHER INTEREST BEARING OBLIGATIONS OF GOVERNMENT

Ad litions during the year	Discharges during the year	Amount on 31st March, 1966
4 5	5	6
Rs.	Rs.	Rs.
	A STATE OF STATE	
with a second state		3,09,34,200
4.5	These are the	3,28,59,600
		3,82,56,800
		4,40,53,500
	and the second sec	5,88,99,600
		7,66,65,700
8,75,64,000		8,75,64,0C 0
8,75,64,000		36,92,33,400
15,71,00,000	14,31,00,000	1,60,00,000
1,00,00,000		2,00,00,000
16,71,00,000	14,31,00,000	3,60,00,000
1,95,85,875	1,10,80,784	6,73,73,273
49,92,000	14,866	1,26,20,675
	1,28,219	61,87,720
14,42,000	86,40,298	98,53,29,348
	1,49,568	7,50,432
19,12,900	12,096	60,57,346
		27,31,000
1000 ····	••=	. 24,07,000
	and the second	15,31,910
	83,255	32,53,260
DI FALLER		1 N.1

STATEMENT No. 17-DETAILED STATEMEN	TO	FDEBT.	AND OTHER
------------------------------------	----	--------	-----------

Description of Loan	When raised	Amount on 1st April, 1965
1	2	3
		Rs.
Loans under Village Housing Project Scheme		40,66,503
Loans under Low Income Group Housing . Scheme.		1,18,93,195
Loans under Police Housing Scheme		1,45,30,737
Loans for Community Development Projects		5,07,83,116
Loans for National Extension Service		22,91,700
Loans for Flood and Drought Relief		2,22,79,661
Loans for Flood Control Scheme		3,51,93,391
Loans for financing expenditure on Develop- ment Schemes.		70,82,77,588
Loans for Small Savings Collection Scheme		11,70,35,000
Loans for Development of Handloom Indus- try.		52,04,712
Loans for Minor Irrigation Works		16,85,624
Loans for Small Scale and Cottage Industries.		1,23,16,265
Loans for Capital Construction at Bhubane- swar.		42,42,714
Loans for financing Minor Ports		38,99,600
Loans for Establishment of Industrial Estate at Cuttack.		91,96,589
Loans for subscribing the share capital of Orissa State Financial Corporation.	••	8,44,303
Loans for participating in the share capital of Co-operative Societies.		18,21,604
Loans for Urban Water-Supply Scheme		18,28,023
Loans for Slum Clearance Scheme		12,80,006
Loans for other Miscellaneous Schemes		11,47,58,378 (a)
Loans for Ways and Means Advance		· I
Loans for construction of Storage Godown in the Intensive Agricultural Areas.	<i>Lift</i>	5,00,000
Loans for Rehabilitation of Goldsmiths		25,00,000
Loans for Paradeep Port Project	(132)	6,00,00,000
Total-Loans from the Central Govern- ment.		2,26,68,46,984 (a)

(a) Includes Rs. 4,45,078 by pro forma correction vide Foot Note (b) on page 166.

INTEREST BE.	ARING OBLIGATI	ONS OF GOVERNI	MENT-contd.
--------------	----------------	----------------	-------------

$\begin{array}{c ccccccccccccccccccccccccccccccccccc$	Additions durinig the year	Discharges during the year	Amount on 31st March, 1966
4,15,0001,54,47643,27,02714,15,0003,95,2801,29,12,9155,95,0003,63,2891,47,62,4481,11,54,00057,75,3205,61,61,7964,78,48718,13,21345,00,00077,87,8111,89,91,85097,00,0005,11,5424,43,81,84934,69,05,0004,73,42,5151,00,78,40,0732,49,00,00036,03,00013,83,32,0004,72,0006,38,84350,37,8691,93,94,3973,85,5522,06,94,46913,45,00013,05,3751,23,55,8907,21,76835,20,94653,07338,46,52718,66,0004,97,6211,05,64,96841,8878,02,4161,52,53316,69,07148,43117,79,5921,24,00021,30313,82,70381,72,65015,94,89812,13,36,1308,25,00,00013,50,00018,50,00013,50,00018,50,00018,50,00020,00,0002,50,00042,50,000	4	5	6
14,15,000 3,95,280 1,29,12,915 5,95,000 3,63,289 1,47,62,448 1,11,54,000 57,75,320 5,61,61,796 4,78,487 18,13,213 45,00,000 77,87,811 1,89,91,850 97,00,000 5,11,542 4,43,81,849 34,69,05,000 4,73,42,515 1,00,78,40,073 2,49,00,000 36,03,000 13,83,32,000 4,72,000 6,38,843 50,37,869 1,93,94,397 3,85,552 2,06,94,469 13,45,000 13,05,375 1,23,55,890 7,21,768 35,20,946 53,073 38,46,527 18,66,000 4,97,621 1,05,64,968 1,52,533 16,69,071 41,887 8,02,416 1,52,533 15,69,071 44,8431 17,79,592 1,24,000 21,303 13,82,703 81,72,650 15,94,898 12,13,36,130 8,25,00,000 18,50,000<	Rs.	Rs.	Rs.
5,95,0003,63,2891,47,62,4481,11,54,00057,75,3205,61,61,7964,78,48718,13,21345,00,00077,87,8111,89,91,85097,00,0005,11,5424,43,81,84934,69,05,0004,73,42,5151,00,78,40,0732,49,00,00036,03,00013,83,32,0004,72,0006,38,84350,37,8691,93,94,3973,85,5522,06,94,46913,45,00013,05,3751,23,55,8907,21,76835,20,94653,07338,46,52718,66,0004,97,6211,05,64,96841,8878,02,4161,52,53316,69,07148,43117,79,5921,24,00021,30313,82,70381,72,65015,94,89812,13,36,1308,25,00,00013,50,00018,50,00013,50,0002,50,00042,50,000	4,15,000	1,54,476	43,27,027
1,11,54,00057,75,3205,61,61,7964,78,48718,13,21345,00,00077,87,8111,89,91,85097,00,0005,11,5424,43,81,84934,69,05,0004,73,42,5151,00,78,40,0732,49,00,00036,03,00013,83,32,0004,72,00036,03,00013,83,32,0004,72,0006,38,84350,37,8691,93,94,3973,85,5522,06,94,46913,45,00013,05,3751,23,55,8907,21,76835,20,94653,07338,46,52718,66,0004,97,6211,05,64,96841,8878,02,4161,52,53316,69,07148,43117,79,5921,24,00021,30313,82,70381,72,65015,94,89812,13,36,1308,25,00,0008,25,00,00013,50,00018,50,00020,00,0002,50,00042,50,000	14,15,000	3,95,280	1,29,12,915
4,78,48718,13,21345,00,00077,87,8111,89,91,85097,00,0005,11,5424,43,81,84934,69,05,0004,73,42,5151,00,78,40,0732,49,00,00036,03,00013,83,32,0004,72,0006,38,84350,37,8691,93,94,3973,85,5522,06,94,46913,45,00013,05,3751,23,55,8907,21,76835,20,94653,07338,46,52718,66,0004,97,6211,05,64,96841,8878,02,4161,52,53316,69,07148,43117,79,5921,24,00021,30313,82,70381,72,65015,94,89812,13,36,1308,25,00,0008,25,00,00013,50,0002,50,00042,50,000	5,95,000	3,63,289	1,47,62,448
$45,00,000$ $77,87,811$ $1,89,91,850$ $97,00,000$ $5,11,542$ $4,43,81,849$ $34,69,05,000$ $4,73,42,515$ $1,00,78,40,073$ $2,49,00,000$ $36,03,000$ $13,83,32,000$ $4,72,000$ $6,38,843$ $50,37,869$ $1,93,94,397$ $3,85,552$ $2,06,94,469$ $13,45,000$ $13,05,375$ $1,23,55,890$ \dots $7,21,768$ $35,20,946$ \dots $53,073$ $38,46,527$ $18,66,000$ $4,97,621$ $1,05,64,968$ \dots $41,887$ $8,02,416$ \dots $1,52,533$ $16,69,071$ \dots $48,431$ $17,79,592$ $1,24,000$ $21,303$ $13,82,703$ $81,72,650$ $15,94,898$ $12,13,36,130$ $8,25,00,000$ ∞ ∞ $13,50,000$ ∞ ∞ $20,00,000$ $2,50,000$ $42,50,000$	1,11,54,000	57,75,320	5,61,61,796
97,00,0005,11,5424,43,81,84934,69,05,0004,73,42,5151,00,78,40,0732,49,00,00036,03,00013,83,32,0004,72,0006,38,84350,37,8691,93,94,3973,85,5522,06,94,46913,45,00013,05,3751,23,55,8907,21,76835,20,94653,07338,46,52718,66,0004,97,6211,05,64,9681,52,53316,69,0711,52,53316,69,07148,43117,79,5921,24,00021,30313,82,70381,72,65015,94,89812,13,36,1308,25,00,000113,50,0002,50,000		4,78,487	18,13,213
34,69,05,0004,73,42,5151,00,78,40,0732,49,00,00036,03,00013,83,32,0004,72,0006,38,84350,37,8691,93,94,3973,85,5522,06,94,46913,45,00013,05,3751,23,55,8907,21,76835,20,94653,07338,46,52718,66,0004,97,6211,05,64,9681,52,53316,69,0711,52,53316,69,07148,43117,79,5921,24,00021,30313,82,70381,72,65015,94,89812,13,36,1308,25,00,00013,50,00013,50,0002,50,00020,00,0002,50,00042,50,000	45,00,000	77,87,811	1,89,91,850
2,49,00,000 $36,03,000$ $13,83,32,000$ $4,72,000$ $6,38,843$ $50,37,869$ $1,93,94,397$ $3,85,552$ $2,06,94,469$ $13,45,000$ $13,05,375$ $1,23,55,890$ $7,21,768$ $35,20,946$ $53,073$ $38,46,527$ $18,66,000$ $4,97,621$ $1,05,64,968$ $41,887$ $8,02,416$ $1,52,533$ $16,69,071$ $1,52,533$ $16,69,071$ $48,431$ $17,79,592$ $1,24,000$ $21,303$ $13,82,703$ $81,72,650$ $15,94,898$ $12,13,36,130$ $8,25,00,000$ $8,25,00,000$ $13,50,000$ $2,50,000$ $42,50,000$	97,00,000	5,11,542	4,43,81,849
4,72,0006,38,84350,37,8691,93,94,3973,85,5522,06,94,46913,45,00013,05,3751,23,55,8907,21,76835,20,94653,07338,46,52718,66,0004,97,6211,05,64,96841,8878,02,4161,52,53316,69,07148,43117,79,5921,24,00021,30313,82,70381,72,65015,94,89812,13,36,1308,25,00,00013,50,00018,50,00020,00,0002,50,00042,50,000	34,69,05,000	4,73,42,515	1,00,78,40,073
1,93,94,3973,85,5522,06,94,46913,45,00013,05,3751,23,55,8907,21,76835,20,94653,07338,46,52718,66,0004,97,6211,05,64,96841,8878,02,4161,52,53316,69,07148,43117,79,5921,24,00021,30313,82,70381,72,65015,94,89812,13,36,1308,25,00,00013,50,00013,50,0002,50,00020,00,0002,50,00042,50,000	2,49,00,000	36,03,000	13,83,32,000
13,45,00013,05,3751,23,55,8907,21,76835,20,94653,07338,46,52718,66,0004,97,6211,05,64,96841,8878,02,4161,52,53316,69,07148,43117,79,5921,24,00021,30313,82,70381,72,65015,94,89812,13,36,1308,25,00,00018,50,00013,50,0002,50,00042,50,000	4,72,000	6,38,843	50,37,869
7,21,768 $35,20,946$ $$ $53,073$ $38,46,527$ $18,66,000$ $4,97,621$ $1,05,64,968$ $$ $41,887$ $8,02,416$ $$ $1,52,533$ $16,69,071$ $$ $48,431$ $17,79,592$ $1,24,000$ $21,303$ $13,82,703$ $81,72,650$ $15,94,898$ $12,13,36,130$ $8,25,00,000$ $$ $18,50,000$ $20,00,000$ $2,50,000$ $42,50,000$	1,93,94,397	3,85,552	2,06,94,469
$53,073$ $38,46,527$ $18,66,000$ $4,97,621$ $1,05,64,968$ $$ $41,887$ $8,02,416$ $$ $1,52,533$ $16,69,071$ $$ $48,431$ $17,79,592$ $1,24,000$ $21,303$ $13,82,703$ $81,72,650$ $15,94,898$ $12,13,36,130$ $8,25,00,000$ $$ $18,50,000$ $20,00,000$ $2,50,000$ $42,50,000$	13,45,000	13,05,375	1,23,55,890
18,66,000 4,97,621 1,05,64,968 41,887 8,02,416 1,52,533 16,69,071 48,431 17,79,592 1,24,000 21,303 13,82,703 81,72,650 15,94,898 12,13,36,130 8,25,00,000 18,50,000 20,00,000 2,50,000 42,50,000		7,21,768	35,20,946
41,887 8,02,416 1,52,533 16,69,071 1,52,533 16,69,071 48,431 17,79,592 1,24,000 21,303 13,82,703 81,72,650 15,94,898 12,13,36,130 8,25,00,000 18,50,000 13,50,000 2,50,000 42,50,000	•	53,073	38,46,527
1,52,533 16,69,071 48,431 17,79,592 1,24,000 21,303 13,82,703 81,72,650 15,94,898 12,13,36,130 8,25,00,000 13,50,000 20,00,000 2,50,000 42,50,000	18,66,000	4,97,621	1,05,64,968
48,431 17,79,592 1,24,000 21,303 13,82,703 81,72,650 15,94,898 12,13,36,130 8,25,00,000 8,25,00,000 13,50,000 18,50,000 20,00,000 2,50,000 42,50,000		41,887	8,02,416
1,24,000 21,303 13,82,703 81,72,650 15,94,898 12,13,36,130 8,25,00,000 8,25,00,000 13,50,000 18,50,000 20,00,000 2,50,000 42,50,000		1,52,533	16,69,071
81,72,650 15,94,898 12,13,36,130 8,25,00,000 8,25,00,000 13,50,000 18,50,000 20,00,000 2,50,000 42,50,000		48,431	17,79,592
8,25,00,000 8,25,00,000 13,50,000 18,50,000 20,00,000 2,50,000 42,50,000	1,24,000	21,303	13,82,703
13,50,000 18,50,000 20,00,000 2,50,000 42,50,000	81,72,650	15,94,898	12,13,36,130
20,00,000 2,50,000 42,50,000	8,25,00,000	8,25,00,000	and the second
	13,50,000		18,50,000
1 60 00 000 7 60 00 000	20,00,000	2,50,000	42,50,000
1,09,00,000	1,69,00,000	- the - the Cha	7,69,00,000
56,16,40,822 17,47,32,090 2,65,37,55,716	56,16,40,822	17,47,32,090	2,65,37,55,716

Description of Loan	When raised	Amount on Ist April, 1965
1	2	3
		Rs.
Other Loans-		
Loans from the National Agricultural Crelit (Long-term operation) Fund of the Reserve Bank of India.		92,81,250
Loans from the National Co-operative Development Corporation.		53,47,898
Loans from the Life Insurance Corpora- tion of India.		3,65,63,515
Total – Other Loans		5,11,92,663
Total – Public Debt	10 m	2,61,17,09,047(a)
SECTION-B-UNFUNDED DEBT-		
State Provident Funds-		
General Provident Fund		6,34,96,914
Contributary Provident Funds		14,02,756
Indian Civil Service Provident Fund		2,64,055
In fian Civil Service (Non-European Members) Provident Fund.		2,12,039
All India Services Provident Fund		29,25,209
Total-State Provident Funds		6,83,00,973
Other Accounts		
Life Insurance Corporation of India-Unit Hindu Family Annuity Fund.		
Total—Other Accounts		
Interest Suspense-		
Interest Suspense Account		1
Total—Interest Suspense		1
Total—Unfunded Debt	••	6,83,00,974
Total—Debt and other Interest bearing obligations.		2,68,00,10,021(<i>a</i>)

STATEMENT No. 17-DETAILED STATEMENT OF DEBT AND OTHER

(a) Includes Rs.4,45,078 corrected pro forma vide Foot Note (b) on page 166.

INTEREST BEARING OBLIGATIONS OF GOVERNMENT-concld.

Additions during the year	Disch rges during the year	Amount on 31st March, 1966
4	5	6
Rs.	Rs.	Rs.
17,91,000	9,90,500	1,00,81,750
58,23,250	5,52,193	1,06,18,955
1,21,00,000	10,10,989	47,6,52,526
1,97,14,250	25,53,682	6,83,53,231
83,60,19,072	32,03,85,772	3,12,73,42,347

2,02,34,371	62,87,634	7,74,43,651
4,26,636	1,33,324	16,96,068
		2,53,987
41,898	1,500	1,68,641
7,62,684	2,24,367	34,63,526
2,13,71,725	66,46,825	8,30,25,873

20		20
20		20
		74
74	** 100	. 75
74		. 75
2,13,71,819	66,46,825	8,30,25,968
85,73,90,891	32,70,32,597	3,21,03,68,315

Detailed head of account	Balance on Ist April, 1965	*Amount advanced during 1965-66
1	2	3
	Rs.	Rs.
Q-LOANS AND ADVANCES BY THE STATE/ UNION TERRITORY GOVERNMENTS-		
(i) Loans to Local Funds, Private Parties, etc-		
(a) Loans to Municipalities	41,98,229	65,104
(b) Loans to District and other Local Fund Committees		
(1) Loans to Grama Panchayats	1,44,69,318	7,46,000
(2) Loans to District and other Local Fund Committees.	1,51,115	••
(3) Loans to Market Committees	8,55,514	2,00,000
To'al→(b)→Loans to District and other Local Fund Committees.	1,54,75,947	9,46,000
(c) Loans to Landholders and other Notabilities	28,000	1,00,000
(d) Advances to Cultivators		
Advances to Cultivators under Land Improve- ment Act, 1883		
(1) Ordinary	32,42,268	10,95,745
(2) Grow More Food	17,34,334	
(3) Loans in connection with Drought	4,84,887	
(4) Loans in connection with Flood Relief	12,40,211	
(5) Special, Medium and Long Term Loans for development of Agriculture.	1,02,532	**
(6) Loans to Cultivators for construction of open wells for irrigation purpose.		1,50,000
Advances to Cultivators under Agriculturist Loans Act, 1884-		
(1) Ordinary advance in case of distress (@)	24,79,914	37,55,513
(2) $D(i)$ Plough and Bullock	-1,45,034	
(3) D(<i>ii</i>) Seeds	-1,56,504	
(4) E-Other items	30,02,841	

(@) The head of account was shown as "ordinary" instead of "ordinary advance in case of distress" in the Finance Accounts for 1964-65.

AND ADVANCES MADE BY GOVERNMENT

Total	Amount repaid during 1965-66	Balance on 31st March, 1966	Interest received and credited to Revenue
4	5	6	7
Rs.	Rs.	Rs.	Rs.
	int.	and and least	Partie 20 - 12 (6)
			MILLION (P.
42,63,333	1,77,593	40,85,740	69,527
	and the second	which the time point has a	long to anno 1 (8)
			unity in Low de M
1,52,15,318	11,39,882	.,,,	79,258
1,51,115	7,581	1,58,696	12,518
10,55,514	69,650	9,85,864	The internal file
1,64,21,947	12,01,951	1,52,19,996	91,776
		Log and any the list	the strains of the
1,28,000	14,422	1,13,578	25" F . "T 100
		14 AN	1 1 1 1 P 1 3
216, 1.4		A State of the	al see the second
43,38,013	4,90,485	38,47,528	a service a
17,34,334	1,02,654	16,31,680	en fan de le strenen.
4,84,887	13,234	4,71,653	Westpart West
4,84,887	48,141	11,92,070	The state of the second second second
	40,141		10 10 10 10 000 000 000 000 000 000 000
1,02,532	-for the second	1,02,532	ert and rest in the
1,50,000		1,50,000	and the second
W. C. N.		and a serie bardies	
		and the second second	
62,35,427	13,65,077	48,70,350	1
	9,038	-1,54,072	C. M.
	1 1. 1. 1. 1. 1	-1,68,155	Gost 1.X
	11,651		and the second second
30,02,841	015,01 17,059	29,85,782	 D. D. M. Handler, C. M. C. M.
220205	0.1,7%,T	in any the second second	former term of term

al strategy in the transformer of seal (11)

807693×

1.50 559

Detailed head of account	Balance on Ist April 1965	*Amount advanced during 1965-66
1	2	3
A sum	Rs.	Rs.
(5) F-Agricultural Implements and Machinery		5,86,052
(6) Drought .	. 58,57,880	
(7) Flood .	. 60,68,842	
(8) Loans to people of flood affected areas for Rehabilitation.	or 2,150	
(9) Loans to people of flood affected areas for House building purposes.	or 33,30,345	6,000
(10) Grow More Food by Board of Revenue .	29,277	••
(11) Loans to Cultivators under the Scheme for vegetable and potato seed production.	or 5,50,000	12,80,000
(12) Intensive Cultivation Scheme		No
(13) Loans to Sugar Development Scheme	. 47,000	**
(14) Short-term loans for seeds, fertilisers and pesticides, etc.		10,00,000
Total-(d)-Advances to Cultivators .	. 2,75,10,999	78,73,310
(e) Advances under Special Laws-		
Loans under State-Aid to Industries Act .	. 77,09,752	5,02,800
Total -(e) -Advances under Special Laws	. 77,09,752	5,02,800
(f) Miscellaneous Loans and Advances-		
(1) Loans to Orissa Industrial Developmen Corporation.	at 90,00,000	4,97,00,000
(2) Loans to Orissa Co-operative Handicraf Corporation.	ts 30,000	1,00,000
(3) Loans to Orissa Forest Corporation .	. 10,00,000	•••••••••••••••••••••••••••••••••••••••
 (4) Loans to Orissa State Co-operative Housin Corporation. 	g 21,80,093	5,00,000
(5) Loans to Orissa Construction Corporation	10,00,000	
(6) Loans to Orissa Fisheries Corporation .	21,10,400	
(7) Loans to Orissa State Electricity Board	18,58,27,288	1,39,92,000
(8) Loans to Orissa State Housing Board .	8,40,723	
(9) Loans to Subsidised Dairies .	. 16,310	
(10) Loans for purchase of Banur Ewes and Ram	7,67,500	3,00,000
(11) Loans for development of Poultry Farming	1,00,000	4,00,000

Total	Amount repaid during 1965-66	Balance on 31st March, 1966	Interest received and credited to Revenue
4	5	6	7
Rs.	Rs.	Rs.	Rs.
2,85,765	64,777	2,20,988	
58,57,880	86,416	57,71,464	
60,68,842	3,51,489	57,17,353	••
2,150		2,150	
33,36,345	2,25,479	31,10,866	
-29,277	4,709		
18,30,000	2,28,695	16,01,305	2 -
-1,103		1,103	··· ··
47,000	••	47,000	
10,00,000		10,00,000	teret.
3,53,84,309	30,18,904	3,23,65,405	6,05,785
82,12,552	26,852	81,85,700	8,05,598
82,12,552	26,852	81,85,700	8,05,598
5,87,00,000	90,00,000	4,97,00,000	- 4 to -
1,30,000	2,360	1,27,640	Q. 1
10,00,000	1,48,844	8,51,156	· · ·
26,80,0 93	6,34,902	20,45,191	· · ·
10,00,000	10,00,000		••
21,10,400	2,11,040	18,99,360	••
19,98,19,288	••	19,98,19,288	••
8,40,723	••	8,40,723	
16,310	••	16,310	••
10,67,500	5,25,630	5,41,870	
5,00,000		5,00,000	

Detailed head of account	Balance on 1st April, 1965	*Amount advanced during 1965-66
1	2	3
14. e-15 - 14.	Rs.	Rs.
(12) Miscellaneous Loans		
(13) Advances to students for training in superior Forest Ranger's Course.	30,265	10,900
(14) Loans for purchase of Agricultural Machi- neries.	2,28,000	••
 (15) Loans to State Co-operative Marketing Societies for distribution of Superphosphate. 	18,70,541	27,00,000
(16) Advances for demonstration under Agricul- tural Extension Schemes.	386	
(17) Loans to Grama Dan Multipurpose Society	3,29,000	
(18) Loans to Co-operative Societies for Landless workers.	3,92,357	
(19) Loans to Co-operative Farming Societies	7,54,666	77,500
(20) Loans to Co-operative Societies for Agricul- tural purposes.	8,970	
(21) Loans to Cultivators under Rice Research Scheme.	1,027	••
(22) Loans to Aska Co-operative Sugar Industries, Ltd.	10,00,000	7,00,000
(23) Loans to Marine Fisheries	2,03,752	1,50,000
(24) Loans to Fishermen Co-operative Societies (Marine).	84,232	38,500
(25) Loans for Post war Development-Marine Fisheries.	1,09,954	
(26) Loans to Fishermen under Grow More Food	73,652	••
(27) Special, Medium and Long-term loans for Development of Agriculture.	4,37,547	••
(28) Loans to Central Co-operative Bank for productive purposes.	32,90,000	16,00,000
(29) Loans to Central Co-operative Bank for advancing loans to cultivators in drought affected areas.	9,81,363	••
(30) Loans to Co-operative Land Mortgage Bank		
(31) Loans to State Co-operative Bank	5,67,845	
(32) Loans to Central Co-operative Banks and Societie	es -2,22,581	2,04,800
in North Orissa. (33) Loans to Co-operative Urban Bank, Ltd.	. 73,466	
(34) Loans for Primary Credit Co-operative Societies	s 4,50,000	

Total	Amount Repaid during 1965-66	Balance on 31st March, 1966	Interest received and credited to Revenue
4	5	6	7
Rs.	Rs.	Rs.	Rs.
-3,85,547	11,053		
41,165	9,051	32,114	
2,28,000		2,28,000	
45,70,541	5,00,752	40,69,789	
386	••	386	
3,29,000	8,790	3,20,210	
3,92,357	16,872	3,75,485	
8,32,166	27,744	8,04,422	
8,970	8,575	395	
1,027		1,027	••
17,00,000		17,00,000	
3,53,752	3,576	3,50,176	
1,22,732		1,22,732	-
1,09,954	· ··	1,09,954	-
73,652		73,652	*
4,37,547		4,37,547	
48,90,000	2,64,892	46,25,108	
9,81,363	2,76,627	7,04,736	••
3,84,963	2,00,000	5,84,963	
5,67,845		5,67,845	
			••
73,466	13,267	60,199	6
4, 50,000	to a lot of the	4,50,000	-

Detailed head of account	Balance on 1st April, 1965	*Amount advanced during 1965-66
1	2	3
	Rs.	Rs.
(35) Loans to Co-operative Building Societies	5,40,912	••
(36) Loans for construction of Godowns	73,867	
(37) Loans to Regional Co-operative Marketing Societies for construction of Godowns.	2,07,971	56,250
(38) Loans for construction of Rural Godowns	13,30,631	
(39) Loans to Primary Credit Co-operatives for construction of Godowns.	8,75,000	
(40) Loans for construction of Godowns for special crops.	59,000	
(41) Loans to Co-operative Cold Storage Plant	8,90,000	
(42) Loans for construction of Godowns for Jute Bailing Plant.	2,60,000	
(43) Loans for Village Housing Project Scheme	42,89,068	3,80,500
(44) Loans under Low Income Group Housing Scheme	1,04,42,328(a)	14,85,550
(45) Loans under Middle Income Group Housing Scheme.	67,82,174(<i>a</i>)	15,01,072
(46) Loans to Private Employees under Subsidised industrial Housing Scheme.	15,95,663	2,64,850
(47) Loans for setting up housing colonies for Weavers' Co-operative Societies.	1,15,000	
(48) Loans for Agricultural Marketing Societies	10,859	••
(49) Loans to Co-operative Marketing Societies	-27,784	
(50) Loans to Consumer's Co-operative Stores	11,00,000	75,000
(51) Loans from Cess Fund to Co-operative Socie- ties for development of Handloom Marketing Organisations.	11,044	•
(52) Loans from Cess Fund to Co-operative Socie- ties for development of Handloom Industry and Institutions.	24,69,187	
(53) Loans to Utkal Co-operative Cloth and Yarn Syndicate.	-41,478	
(54) Loans to Central Tassar Depot	50,000	
(55) Loans to Regional Marketing Co-operative Societies.	2,50,000	

(a) Rs. 19,200 included under loans under low income group Housing Scheme transferred to loans under Middle income Group Housing Scheme by *pro forma* correction of accounts.

Total	Amount repaid during 1965-66	Balance on 31st March, 1966	Interest received and credited to Revenue
4	5	6	7
Rs.	Rs.	Rs.	Rs.
5,40,912	21,580	5,19,332	
73,867	11,149	62,718	
2,64,221	44,563	2,19,658	••
13,30,631	302	13,30,329	
8,75,000	28,516	8,46,484	
59,000		59 ,00 0	
8,90,000		8,90,000	
2,60,000		2,60,000	
46,69,568	1,79,642	44,89,926	••
1,19,27,878	3,23,661	1,16,04,217	
82,83,246	1,56,153	81,27,093	•
18,60,513	22,136	18,38,377	
1,15,000	••	1,15,000	*0
10,859		10,859	
11,75,000		11,75,000	
11,044	—791	11,835	•
24,69,187	2,80,515	21,88,672	
41,478	••	41,478	••
50,000		50,000	
2,50,000	1,81,473	68,527	••

Detailed head of account	Balance on Ist April, 1965	*Amount advanced during 1965-66
1	2	3
	Rs.	Rs.
(56) Loans to Orissa Textile Industries	9,053	
(57) Loans to Co-operative Societies for instal- lation of powerlooms.	33,99,600	
(58) Loans for supply of Improved Implements to Cotton Weavers.	12,500	••
(59) Loans for State Handloom Weavers' Co- operative Societies for establishment of calendering plant.	71,600	25,000
(60) Loans to Marketing and Processing Societies	1,35,000	• ••
(61) Loans to Handloom Weavers' Co-operative Societies.	10,74,277	3,60,000
(62) Loans to Co-operative Societies for develop- ment of Handicrafts.	9,89,500	5,000
(63) Loans for improvement of Jute Retting Tanks	2,06,411	
(64) Loans for development of sericulture	60,000	••
(65) Loans to Tassar Co-operative Societies	3,35,000	
(66) Loans to Eri Rearers Co-operative Societies	10,450	
(67) Loans to Silk-Eri Manufacturers Co-operative Societies.	2,35,000	
(68) Loans to Silk, Eri and Tassar Weavers' Co- operative Societies.	61,510	
(69) Loans to Co-operative Societies in Tribal Areas.	3,30,975	··· ··
(70) Loans to Co-operative Societies in Backward Areas.		
(71) Loans to Labour Contract Co-operative Societies.	3,92,000	2,75,000
(72) Loans to Rickshaw Pullers' Co-operative Societies.	20,000	80,000
(73) Loans for development of Handpounding Rice	50,000	
(74) Loans for Coconut Growers' Co-operative Societies.	9,000	5 5- **
(75) Loans for development of Palm Gur Industry	8,344	
(76) Loans to Co-operative Societies for Gur and Khandasari.	70,352	and the
(77) Loans to Oilmen's Co-operative Societies	1,20,381	
(78) Loans for development of Village Oil Industry	4,000	

Total	Amount repaid / during 1965-66	Balance on 31st March, 1966	Interest received and credited to Revenue
4	5	6	7
Rs.	Rs.	Rs.	Rs.
9,053		9,053	· · · · ·
33,99,600	1	33,99,600	
12,500		12,500	
96,600		96,600	
			- + +
1,35,000		1,35,000	
14,34,277	76,466	13,57,811	
9,94,500		9,94,500	C
2000	20.452	1 77 059	1.1.1.1
2,06,411	28,453	1,77,958	Tel interior
-60,000	••		Sure work
3,35,000		30 St. 1	Section and the
10,450	-	10,450	A CARACTER STREET
2,35,000	-	2,35,000	-
61,510	76,209	—14,699	-
2 20 075		3,30,975	or and the
3,30,975	-	3,30,973	
			-
6,67,000	900	6,66,100	1 A. 1
0,01,000		and the second of	the subtral
1,00,000	-	1,00,000	
50,000		50,000	Con the second
9,000		9,000	HA THE ALL ALL
			to her
8,344		8,344	
70,352	8,275	62,077	a 🛏
1,20,381		1,20,381	
4,000		4,000	Contraction of the

Detailed head of account	Balance on 1st April, 1965	*Amount advanced during 1965-66
1	2	3
	Rs.	Rs.
(79) Loans to Filigree Workers' Co-operative Societies.	43,000	••
(80) Loans for development of Filigree and Horn Industry.	15,000	10,000
(81) Loans to Glass Workers' and Wood Workers' Societies.	10,000	
(82) Loans for development of Brass and Bell Metal Industry.	50,810	-
(83) Loans to Non-ferrous Metal Co-operative Societies.	4,00,729	1,10,000
(84) Loans for development of Soap Making Indus- try with Non-edible Oil.	36,750	-
(85) Loans to Puri Mahila Kutir Silpa Sikhyasram for development of Calico Printing.	5,000	
(86) Loans to Pipli Aplique Workers' Co-opera- tive Societies.	10,000	
(87) Loans to Co-operative Societies for develop- ment of Stone Carving.	58,460	••
(33) Loans for Toy Making Co-operative Societies	16,996	
(83) Loans for development of Coir Industry	41,250	
(90) Loans to Lac and Cocoon Industry	-6,784	
(91) Loans to Horn and Ivory Work	62,189	
(92) Loans for Turmeric Growers' Marketing Societies.	1,500	••
(93) Loans for development of Cane and Bamboo Industry.	6,904	10,000
(94) Loans to Utkal Co-operative Cottage Industry for Cane and Bamboo.	10,000	•••
(95) Loans to Co-operative Societies for manu- facture of Sabai Grass Ropes.	1,100	
(96) Loans for Manufacture of Mats	7,718	
(97) Loans for Manufacture of Durries and Carpets.	12,000	1,000
(98) Loans for Organising Co-operative Societies on Incense Perfume Works.	5,000	
(99) Loans for Mobile van for selling of Handicraft goods.	10,000	••

Total	Amount repaid during 1965-66	Balance on 31st March, 1966	Interest received and credited to Revenue
4	5	6	7
Rs.	Rs.	Rs.	Rs.
43,000		43,000	
25,000		25,000	••
10,000	-	10,000	
50,810	52,782	-1,972	
5,10,729	17,585	4,93,144	-
36,750		36,750	_
5,000		5,000	-
10,000		10,000	-
58,460	700	57,760	
16,996	1,250	15,746	
41,250	11,500	29,750	
		6,784	
62,189	9,948	52,241	
1,500		1,500	
16,904		16,904	
10,000		10,000	
1,100		1,100	
7,718		7,718	
13,000		13,000	-
5,000		5,000	
10,000		10,000	tin . Har of the

Detailed head of account	Balance on 1st April, 1965	*Amount advanced during 1965-66
1	2	3
	Rs.	Rs.
(100) Loans to Orissa Khadi and Village Industries Board—Loans for development of Arts and Crafts.	50,000	••
(101) Loans to Industrial Co-operatives (3,48,500	16,000
(1C2) Loans to Small Scale Industry	1,59,121	
(103) Loans to Goldsmiths for Rehabilitation	9,00,000	25,00,000
(104) Loans to State Cottage Emporium	5,000	
(105) Loans to Cottage Industries Emporium, Rourkela.	75,000	••
(105) Advance under National Loan Scholarship Scheme,	7,26,340	6,00,000
(107) Loans to Educational Institutions	5,71,140	
(108) Loans for Rural Industrial Projects	3,16,660	6,36,400
(109) Loans to Engineering Institutions	1,00,000	
(110) Advance for Famine Relief Fund for financing State Loan Scheme.		••
(111) Advance to Ex-State Subscribers and others by way of Provident Fund money.	1,45,896	••
(112) Loans to Local Bodies	6,98,500	6,54,500
(113) Loans under National Extension Service Scheme.	6,53,521	••
(114) Loans to Backward Tribes	65,000	10,000
(115) Loans to Orissa Flying Club	1,42,000	
(116) Loans to Secretary, Motor Launch Association	50,000	••
(117) Loans to Hindu Religious Endowment Fund	1,29,000	
(118) Advance to Jagannath Temple Fund	50,000	••
(119) Loans to Mahabir Endowment Fund	340	••
(120) Loans to Orissa Wakf Fund	20,000	
(121) Loans to Imprest to Khondmal Chowkidary Reward Fund.	53,020	•••
(122) Loans for purchase and supply of raw materials for Distilleries.	10,297	••

	Total	Amount Repaid during 1965-66	Balance on 31st March, 1966	Interest received and credited to Revenue
	4	5	. 6	7
	Rs.	Rs.	Rs.	Rg.
	50,000		50,000	· ····································
	3,64,560	37	3,64,523	1
	1,59,121		1,59,121	E. Maleri
	34,00,000	÷.	34,00,000	••
	5,000	2 × ••	5,000	
	75,000		75,000	••***E2
	13,26,340		13,26,340	••• • in
	5,71,140	·	5,71,140	
	9,53,060		9,53,060	
	1,00,000		1,00,000	a sectorial
-	10,00,000			and the second second
	1,45,896	912	1,44,984	1 10 1 10 1 0 - 1 10 1
1	13,53,000	***	13,53,000	Conthe Co
	6,53,521		6,53,521	······
	75,000	40,000	35,000	(2) (2)
	1,42,000	10,000	1,32,000	······································
	50,000		50,000	
				Section and all the
	1,29,000	-	1,29,000	100 2 20
	50,000		50,000	- (•••= (a)
	340	-	340	and the second second
	20,000		20,000	
	53,020		53,020	in the free Lain
11	10,297		10,297	•

Detailed head of account	Balance on 1st April, 1965	*Amount advanced during 1965-66
1	2	3
	Rs.	Rs.
(123) Loans to Orissa Mining Corporation		1,00,00,000
(124) Loans to State Hand loom Weavers' Co- operative Society for Establishment of big Dye Houses.		50,000
(125) Loans to Orissa State Handloom Weavers' Co-operative Society.	•• *	7,00,000
(126) Loan stipend scholarship at College Level		15,000
(127) Loans to Marine Co-operatives		2,70,000
(128) Loans to Private Poultry Farmers		96,600
(129) Short-term Loan to cultivators for purchase of fertiliser.	•	1,91,500
(130) Loans under Pilot Scheme for collection and marketing of milk.	••	20,000
(131) Loans for purchase of milch animals		2,00,000
(132) Loans to Orissa Small Industries Corporation		5,00,000
(133) Loans to Landless agriculturists		
Total-(f)-Miscellaneous Loans and Advance	s 25,65,56,191	9,15,72,922
(g) Advances to Displaced Persons-		
(1) Advances to Displaced Persons	-73,111	· ••
(2) Loans to Displaced Students	230	
(3) Loans to Pakistan Refugees	831	
(4) Loans to Displaced Persons under Urban Settlement Scheme.	23,34,264	••
(5) Loans to Displaced Agriculturists	61,84,732	
(6) Loans to Displaced Betel leaf Growers	79,122	
(7) Loans to Displaced Fishermen	27,392	
(8) Loans under Industrial Scheme	26,07,102	
(9) Loans to Displaced Weavers	80,677	
Total—(g)—Advances to Displaced Persons	1,12,39,117	
(h) Loans and Advances under the Community Development Programme.	86,78,691	14,66,782
Total—I—Loans to Local Funds Private Parties, etc.	33,13,96,926	10,25,26,918

Total	Amount repaid during 1965-66	Balance on 31st March, 1966	Interest received and credited to Revenue
[4	5	6	7
Rs.	Rs.	Rs.	Rs.
1,00,00,000	- 43,00,000	57,00,000	· · · · · ·
50,000		50,000	
7,00,000	1,11,430	5,88,570	
15,000		15,000	
2,70,000	2,08,886	61,114	
96,600		96,600	
1,91,500		1,91,500	
20,000	••	20,000	
2,00,000		2,00,000	
3,00,000		5,00,000	
· · · · ·	7,500		· · ·
34,81,29,113	1,90,75,707	32,90,53,406	1,74,95,494
73,111	57,680	1,30,791	
230		230	
831			
23,34,264	366	23,33,898	
61,84,732		61,84,732	
79,122		79,122	
27,392		27,392	-
26,07,102		26,07,102	
80,677		80,677	
1,12,39,117	58,046	1,11,81,071	
1,01,45,473	9,46,304	91,99,169	1,26,929
1,01,45,475	2,40,304	,,,,,,,,,,,,,,,,,,,,,,,,,,,,,,,,,,,,,,,	1,20,929
43,39,23,844	2,45,19,779	40,94,04,065	1,91,95,109

Detailed head of account	Balance on 1st April, 1965	*Amount advanced during 1965-66
v 1	2	3
	Rs.	Rs.
II-Loans to Government Servants-		
(a) House Building Advances	22,82,212	15,40,486
(b) Advances for purchase of motor conveyances	25,38,339	11,54,562
(c) Advances for purchase of other conveyances	3,86,673	4,65,574
Total-II-Loansto Government Servants	52,07,224	31,60,622
Total—Q—Loans and Advances by the State/ Union Territory Governments.	33,66,04,150	10,56,87,540

NOTE-The credit balances are due to misclassification by the Treasury Officers *Details of loans advanced during the year for "Plan" purposes

Major and Minor Heads of Account

(1) Loans to Municipalities	• •
(2) Loans to District and other Local Fund Committees	
(3) Advances to Cultivators	
(4) Advances under special laws	••
(5) Miscellaneous Loans and Advances	
(6) Loans and Advances under Community Develop- ment Programme.	
(7) Advances to Displaced Persons	

. .

Total

..

209

AND ADVANCES MADE BY GOVERNMENT-concid.

Total	Amount Repaid during 1965-66	Balance on 31st March, 1966	Interest received and credited to Revenue
4	5	6	7
Rs.	Rs.	Rs.	Rs.
38,22,698	2,53,481	35,69,217	14,042
36,92,901	10,84,458	26,08,443	25,224
8,52,247	4,95,677	3,56,570	4,444
83,67,846	18,33,616	65,34,230	43,710
44,22,91,690	2,63,53,395	41,59,38,295	1,92,38,819

concerned and are under reconciliation.

are given below :--

2

Amount Rs. 35,600 9,42,000 30,16,052 5,02,800 6,78,69,450 14,66,782

.. 7,38,32,684

La Press	Head of account	an mine	Balance on 1s	st April, 1965	
in Landance	figure of account		Cash	Investment	
and years of	1 1		2	3	
I-SINKING FU	NDS-(*)		Rs.	Rs.	
			21 702	0.17.64	
Industrial Hous	a Government Loan, 1968		21,702	9,17,64 1,07, 6 3,73	
the second second second second second	Government Loan, 1969		1,79,40,406 2,01,26,197	78,79,882	
Contraction of the second s	a Government Loan, 1909		78,62,686	1,52,93,04	
	Government Loan, 1970		1,37,18,378	92,60,86	
	sa Government Loan, 1972		1,53,13,241	95,87,50	
100 A	a Government Loan, 1974	dan.	1,58,07,609	59,99,830	
	sa Government Loan, 1976		66,94,000		
	sa Government Loan, 1977				
-	Sinking Funds		9,74,84,219	5,97,02,504	
II-RESERVE F	UNDS-		the second	NT La testa	
Depreciation Re	serve Fund-Electricity-				
Hirakud Dam	Project-Stages I & II		2,02,50,479		
Duduma Tran	smission Scheme	•••	17,89,192		
Hirakud Powe	er Utilisation Scheme		13,71,033	· · · ·	
Cuttack Therr	nal Scheme		16,75,499	••	
Baripada Elec	tric Supply Scheme		3,44,729		
Town Electrifi	cation Scheme-Group-I		1,46,449		
Town Electrifi	cation Scheme—Group-II		2,88,523		
Electrification (Group III)		Areas	5,53,030	••	
Expansion of	Power facilities		4,68,323		
Total-	Depreciation Reserve Fund-Ek	ectricity	2,68,87,257		
Depreciation R Undertakings	eserve Fund of Government Co	mmerci []			
State Transpo	rt Service				
Depreciation Re	eserve Fund	••	23,01,345	••	
Accident Reserv	ve Fund	••	1,92,289	••	
Amenities Reser	rve Fund		6,22,979		
	Depreciation Reserve Fund-Sta	te Trans-	31,16,613	••	

(*) The loanwise details of the contributions made from the State revenues for amortisution to the Sinking Funds, Depreciation Funds and the investments from out of the accumulations in the Sinking Fund Account of the respective loans are given in Annexure to this Statement vide Pages 216 to 219.

210

STATEMENT No. 19-STATEMENT SHOWING THE

DETAILS OF EARMARKED BALANCES

6,22,979

31,16,613

	Balance on 31st March, 1966		
Total	Cash	Investment	Total
4	5	6	7
Rs.	Rs.	Rs.	Rs.
9.39,343	92,878	9,17,641	10,10,519
2,87,04,136	1,24,17,775	2,00,27,730	3,24,45,505
2,80,06,079	1,46,93,142	1,93,91,462	3,40,84,604
2,31,55,734	1,04,97,618	1,62,83,048	2,67,80,666
2,29,79,245	1,58,93,788	1,12,50,867	2,71,44,655
2,49,00,741	1,77,02,616	1,34,97,500	3,12,00,116
2,18,07,445	2,36,21,597	59,99,836	2,56,21,433
66,94,000	1,53,31,800	••	1,53,31,800
	66,00,000		66,00,000
15,71,86,723	11,68,51,214	8,73,68,084	20,42,19,298
			1 -12-
2,02,50,479	2,32,33,302		2,32,33,302
17,89,192	18,60,760		18,60,760
13,71,033	14,25,874		14,25,874
16,75,499	17,38,330		17,38,330
3,44,729	3,57,656		3,57,656
1,46,449	1,51,941		1,51,941
2,88,523	2,99,343		2,99,343
5,53,030	5,75,151	Ser in sales	5,75,151
4,68,323	4,89,398		4,89,398
2,68,87,257	3,01,31,755		3,01,31,755
23,01,345	27,03,330		27,03,330
1,92,289	1,91,907		1,91,907

6,73,073

35,68,310

6,73,073

35,68,310

Had of summit	Balance on 1st April, 1965	
Head of account	Cash	Investment
. 1	2	3
	Rs.	Rs.
Orissa Famine Relief Fund	19,34,919	••
Orissa Mining Areas Development Fund	13,36,318	36,16,532
State Agricultural Credit (Relief and Guarantee) Fund	3,64,086	••
Fund for development of Forests	73,908	
Zamindary Abolition Fund	26,48,451	
Orissa Loan Stipend Fund	12,35,198	2,52,152
State Road Fund	333	
State Co-operative Development Fund	2,00,000	· ·· .
Total—Reserve Funds	3,77,97,083	38,68,684
III-DEPOSIT ACCOUNTS-		
Deposit Account of grants made by the Indian Council of Agricultural Research.	22,823	
Deposit Account of grants made by the Indian Central Coconut Committee.	51,805	
Deposit Account of grants made by the Indian Central Oilseeds Committee.	3,436	`
Deposit Account of grants made by the Indian Central Arecanut Committee.	39,605	
Deposit Account of grants made by the Indian Central Cotton Committee.	—573	••
Deposit Account of grants made by the Indian Central Sugarcane Committee.	1,625	
Deposit Account of grants made by the Central Govern- ment for Food Production drive schemes—Bonus for accelerating production of food grains.	29,65,355	
Deposit Account of grants from the Central Government for development of Handloom Industry.	54,267	
Deposit Account of grants made by the Central Silk Board	32,080	
Deposit Account of Fund for Lift Irrigation Scheme	74,700	

STATEMENT No. 19-STATEMENT SHOWING THE DETAILS

OF EARMARKED BALANCES-contd.

		nce on 31st March, 19	
Total	Cash	Investment	Total
4	5	6	7
Rs.	Rs.	Rs.	Rs.
19,34,919	35,659	••	35,659
49,52,850	2,93,897	47,94,632	50,88,529
3,64,086	5,72,097	4- P. C.	5,72,097
73,908	73,908	••	73,908
• 26,48,451	19,08,086		19,08,086
14,87,350	16,76,408	2,52,152	19,28,56 0
333	333		333
2,00,000	2,00,000		2 00,000
4,16,65,767	3,84,60,453	50,46,784	4,35,07,237
22,823	24,124	-	24,124
—51,805	—16,097	-	—16 ,09 7(a)
3,436		-	—11,215(a)
39,605	39,605		39,605
-573	573		573(a)
1,625	-		-
29,65,355	29,35,355	e -	29,35,355
54,267	54,267		54,267
32,080	32,080	_	32 ,08 0
74,700	74,700		74,700

(a) The minus balance is due to incurring of expenditure by Drawing Officers in anticipation of receipts of grants from outside agencies.

The Art County	Balance on 1st April, 1965	
Head of account	Cash	Investment
1	2	3
	Rs.	Rs.
Deposit Account of Workmen's Benefit Fund	2,745	
Deposit Account of grants made by Indian Central Jute Committee.	1,57,414	••
Subventions from Central Road Fund	9,86,626	
Deposit Account of grants received from Ford Founda- tion.	12,500	
Total-Deposit Accounts	39,85,970	
Grand Total	13,92,67,272	6,35,71,188

a line of condition of the level of the part of the part of the state of the state

1

STATEMENT No. 19-STATEMENT SHOWING THE DETAILS

4

.

10.81

inter instruments inclu	Balan Balan	nce on 31st March, 1	1966
- Total	Cash	Investment	Total
- 4	5	6	7
Rs.	Rs.	Rs.	Rs.
2,745	2,745	· · ·	2,745
1,57,414	-2,37,777	,	-2,37,777(a)
9,86,626	19,59,682		19,59,682
12,500	12,500	and the Property of the	12,500
39,85,970	48,69,396	1941 - 1941 - 1944 - 1944 	48,69,396
20,28,38,460	16,01,81,063	9,24,14,868	25,25,95,931

OF EARMARKED BALANCES-concld.

.

(a) The minus balance is due to incurring of expenditure by Drawing Officers in anticipation of receipts of grants from outside agencies.

ANNEXURE TO

SINKING FUNDS FOR

Description of loan		Balance on 1st April, 1965	Amount appropriated from revenue
1		2	3
The second s		Rs.	Rs.
Industrial Housing Scheme	••	9,39,343	37,000
4 per cent Orissa Government Loan, 1968	••	2,49,92,071	25,84,600
4 per cent Orissa Government Loan, 1969		2,53,63,566	48,98,100
4 [‡] per cent Orissa Government Loan, 1970		2,01,98,430	27,38,300
4 per cent Orissa Government Loan, 1971	• ••	2,01,09,847	31,89,000
41 per cent Orissa Government Loan, 1972		2,22,50,341	53,61,600
41 per cent Orissa Government Loan, 1974	**	1,95,00,845	64,06,900
42 per cent Orissa Government Loan, 1976	**	66,94,000	73,20,200
5 ¹ / ₂ per cent Orissa Government Loan, 1977	••		66,00,000
Total—Amortisation	1462	14,00,48,443	3,91,35,700
	s	SINKING FUNI	DS FOR THE
4 per cent Orissa Government Loan, 1968	s 	37,12,065	DS FOR THE 4,64,000
 4 per cent Orissa Government Loan, 1968 4 per cent Orissa Government Loan, 1969 			
		37,12,065	4,64,000
4 per cent Orissa Government Loan, 1969	••	37,12,065 26,42,513	4,64,000 6,60,800
 4 per cent Orissa Government Loan, 1969 41 per cent Orissa Government Loan, 1970 	••	37,12,065 26,42,513 29,57,304	4,64,000 6,60,800 4,92,900
 4 per cent Orissa Government Loan, 1969 41 per cent Orissa Government Loan, 1970 4 per cent Orissa Government Loan, 1971 	••	37,12,065 26,42,513 29,57,304 28,69,398	4,64,000 6,60,800 4,92,900 5,73,900
 4 per cent Orissa Government Loan, 1969 44 per cent Orissa Government Loan, 1970 4 per cent Orissa Government Loan, 1971 44 per cent Orissa Government Loan, 1972 	•••••••	37,12,065 26,42,513 29,57,304 28,69,398 26,50,400	4,64,000 6,60,800 4,92,900 5,73,900 8,84,400
 4 per cent Orissa Government Loan, 1969 4 per cent Orissa Government Loan, 1970 4 per cent Orissa Government Loan, 1971 4 per cent Orissa Government Loan, 1972 4 per cent Orissa Government Loan, 1974 	•••••••	37,12,065 26,42,513 29,57,304 28,69,398 26,50,400	4,64,000 6,60,800 4,92,900 5,73,900 8,84,400 11,53,300
 4 per cent Orissa Government Loan, 1969 4 per cent Orissa Government Loan, 1970 4 per cent Orissa Government Loan, 1971 4 per cent Orissa Government Loan, 1972 4 per cent Orissa Government Loan, 1974 	•••••••	37,12,065 26,42,513 29,57,304 28,69,398 26,50,400 23,06,600 	4,64,000 6,60,800 4,92,900 5,73,900 8,84,400 11,53,300 13,17,600

STATEMENT No. 19

AMORTISATION OF LOANS

Gain on realisation of securities	Interest on investments	Total	Advance interest paid on purchase of securities	Loss on realisation of securities	Balance on 31st March, 1966
4	5	6	7	8	9
Rs.	Rs.	Rs.	Rs.	Rs.	Rs.
-	34,176	10,10,519		••	10,10,519
-	6,92,769	2,82,69,440			2,82,69,440
	5,79,688	3,08,41,354		60,063	3,07,81,291
	3,93,732	2,33,30,462			2,33,30,462
	4,02,510	2,37,01,357		••	2,37,01,357
Sec. 1	2,74,000	2,78,85,941		2,20,625	2,76,65,31 6
	2,53,788	2,61,61,533			2,61,61,533
- Martin State		1,40,14,200			1,40,14,200
· · · · · · · · · · · · · · · · · · ·	••.	66,00,000			66,00,000
••	26,30,663	18,18,14,806	••	2,80,688	18,15,34,118
DEPRECIATIO	ON OF LOANS				
**	· · .	41,76,065			41,76,065
••		33,03,313			33,03,313
••		34,50,204	•••		34,50,204
		34,43,298	- i (s		34,43,298
	** 1	35,34,800			35,34,800
		34,59,900		••	34,59,900
••		13,17,600		••	13,17,600
		-			entre-
1 A		2,26,85,180			2,26,85,180
· · · · · ·	26,30,663	20,44,99,986		2,80,688	20,42,19,298

ANNEXURE TO SINKING FUND

Description of loan		Balance on 1st April, 1965	Purchase of securities
		2	3
		Rs.	Rs. **
Industrial Housing Scheme		9,17,641	
4 per cent Orissa Government Loan, 1968	•••	1,07,63,730	92,64,000
4 per cent Orissa Government Loan, 1969		78,79,882	1,32,09,580
44 per cent Orissa Government Loan, 1970		1,52,93,048	9,90,000
4 per cent Orissa Government Loan, 1971		92,60,867	19,90,000
41 per cent Orissa Government Loan, 1972		95,87,500	89,10,000
41 per cent Orissa Government Loan, 1974		59,99,836	
Total-Investments	•••	5,97,02,504	3,43,63,580

218

STATEMENT No. 19—concld. INVESTMENT ACCOUNT

•

	Total	Sale of securities	Balance on 31st March, 1966	Remarks	
				Face value	Market value on 31st March, 1966
	4	5	6	7	8
	Rs.	Rs.	Rs.	Rs.	Rs.
	9,17,641	-	9,17,641	9,67,000	8,74,756
	2,00,27,730		2,00,27,730	2,00,87,100	1,88,20,777
	2,10,89,462	16,98,000	1,93,91,462	1,94,72,100	1,82,11,992
	1,62,83,048		1,62,83,048	1,63,68,000	1,42,12,730
	1,12,50,867		1,12,50,867	1,13,64,700	1,02,34,972
	1,84,97,500	50,00,000	1,34,97,500	1,36,00,000	1,23,03,000
	59,99,836		59,99,836	59,92,200	55,38,371
	9,40,66,084	66,98,000	8,73,68,084	8,78,51,100	8,01,96,598

220

APPENDIX

List of cases where details/information is awaited from the Department/Treasury Officers in connection with the reconciliation of balances

(Referred to in Explanatory Note 2 under Statement No. 8 at Page 48)

Serial No.	Head of account	Department/Treasury Officer responsible for reconciliation	Earliest year to which differences relate	Amount of difference
1 37	2	3		5
17				Rs.
	Q- Loans and Advances by the State Governments.			
	Loans to Local Funds, Private Parties, etc.–			
81 T	Loans to Municipalities and Notified Area Councils.	All Treasury Officers and Executive Officers of various Municipalities.	1957-58	3,58,514
2	Loans to District Roard and other Local Funds.	All Treasury Officers and Collectors of Districts.	1956-57	74,48,650
3 27	Advances under special Laws—Loans under State- Aid to Industries Act.	All Treasury Officers and Director of Industries, Orissa.	1950-51	6,46,376
2	Advances to Cultivators-		1	1
4	Land Improvement Act (Ordinary).	All Treasury Officers in Orissa.	1952-53	5,15,495
5	Land Improvement Act (Grow More Food).	Ditto	1952-53	3,37,457
6	Special medium and Long- Term Loans for Develop- ment of Agriculture.	Ditto	1956-57	43,132
7	Agriculturist Loans Act (Ordinary).	Ditto	1952-53	44,94,053
8	Agriculturist Loans Act (Grow More Food).	Ditto	1952-53	4,79,106
τ.	D(i) Plough and Bullock			
2	D (ii) seeds	Ditto	1953-54	1,34,664
10	E—Other items	Ditto	1952-53	8,04,679
11	Loans under vegetables Potato Seed Production.	Ditto	1964-65	16,03,135
12	Land Improvement Act	Ditto	1957-58	6,81,165
13	(Flood). Land Improvement Act	Ditto	1957-58	24,911
14	(Drought). Agriculturist Loans Act	Ditto	1957-58	27,44,913
15	(Flood). Short term loans for purcha of seeds and fertilisers.	se Ditto	1965-66	10,00,000

221 .

APPENDIX-contd.

Seria No.		Department/Treasury Officer responsible for reconciliation	Earliest year to which differences relate	Amount cf difference
1	2	3	4	5
				Rs.
15	Agriculturist Loans Act (Drought).	All Treasury Officers in Orissa.	1957-58	5,51,337
17	Agriculturist Loans Act→ Loans to people of flood affected areas for house building purpose.	. Ditto	1957-58	9,87,877
	Miscellaneous Loans and Advances—			
18	Miscellaneous Loans	Secretary, F i n a n c e Department.	1962-63	1,13,748
	Loans to Government Servants—			
19	House Building Advance	All Treasury Officers in Orissa.	1962-63	47,892
20	Advance for purchase of other conveyance.	Departmental Officers	1947-48	21,443
21	Advance for purchase of Motor Conveyance.	Ditto	1955-56	3,632
	T-Deposits and Advances-			
	Part—II—Deposits not bearing interest—Other Deposit Accounts.	12.9 - W		
	Deposits of Local Funds-			100 A
22	District Funds	All Treasury Officers in Orissa.	1957-58	6,93,329
23	Municipal Funds	Ditto	1947-48	6,29,372
24	Port and Marine Fund	Treasury Officers, Ganjam and Bal isore.	1961-62	2,748
25	Education Fund	Treasury Officers, Ganjam Baripada and Dhenkanal	1959-60	2,00,867
26	Medical and Charitable Fund.	Treasury Officer, Furi	1962-63	1,10,986
27		Treasury Officers, Ganjam Puri, Cuttack, Koraput, Balasore, Sundergarh	19 61-62	1,76,31,779
		and Bolangir.		
28	Zilla Parishad Fund	All Treasury Officers in Oriss		4,46,047
29	Panchayat Samiti Fund	Ditto	1961-62	4,02,221
30	Village Panchayat Fund	Ditto	1951-52	48,701
31	Life Insurance Corporation of India.	Ditto	1965-66	3,77,144

222

.

APPENDIX-contd.

Seria No		Department/Treasury Officer responsible for reconciliation	Earliest year to which differences relate	Amount of difference
1	2	3	4	5
				Rs,
	Departmental and Judicial Deposits—Civil Deposits—			1
32	Workmen's Compensation Act.	All Treasury Officers in Orissa.	1958-59	75,115
33	Revenue Deposits	Ditto	1947-48	12,24,784
34	Deposit for work done for Public Bodies, etc.	Ditto	1963-64	40,865
35	Deposits of Educational Institutions.	Ditto	1962-63	99,111
36	Personal Deposits	Ditto	1947-48	12,85,220
37	Criminal Courts' Deposits	Magistrates in charge of accounts through Trea- sury Officers.	1947-48	46,430
38	Civil Courts' Deposits	Civil Courts through Treasury Officers.	1948-49	5,956
39	Chowkidary Reward Fund (Police).	All Treasury Officers in Orissa.	1962-63	10,575
40	Public Works Deposits	Treasury Officers and Public Works Divisions,	1949-50	41,82,985 —20,88,149
	Other Accounts-			
41	Deposit Account of grants made by the Indian Central Coconut Committee.	Director of Agriculture and Food Production, Orissa.	1961-62	12,777
42	Deposit Account of grants made by the Indian Council of Agricultural Research.	Ditto	1959-60	1,15,004
	Departmental Advance-			
	Specia IAdvance		12-12	
43	Festival Advance	Departmental Officers	1958-59	5,68,030
44	Advance for Develepment of Handloom Textile Marketing Organisation.	Registrar of Co-operative Societies, Orissa.	1959-60	55,255
	I- Remittances-			
	Public Works Remittances-			
45	I-Remittance	All Treasury Officers and Public Works Divisions concerned.	1949-50	2,08,27,083

223

APPENDIX_concld.

Seria No.		Department/Treasury Officer responsible for reconciliation	Earliest year to which differences relate	Amcunt of difference
1	2	3	4	5
				Rs.
46	II- Cheques	All Treasury Officers and Public Works Divisions concerned.	1951-52	1,37,99,381
47	II=A-Cheques on other States.	Ditto	1953-54	39,14,276
48	III(b)- Items adjustable by Public Works Department.	Ditto	1949-50	1,10,36,659
49	Transfer between Public Works Officers.	Ditto	1950-51	5,92,96,090
1	Hirakud Remittances-			
50	I-Remittances	Financial Adviser and Chief Accounts Officer, Hirakud Dam Project and Treasury Officer, Sambalpur and Sundergarh.	1960-61	52,677
51	II-Cheques	Ditto	1960-61	11,88,959
52	II-A- Cheques on other State	s Ditto	1963-64	15,215
	Salandi Remittances—			
53	I-Remittances	Financial Adviser and Chief Accounts Officer, Salandi Irrigation Pro- ject		2,99,050
54	II-Cheques	Ditto	1962-63	1,26,97,682
55	II-A- Cheques on other State	s Ditto	1962-63	8,25,312
	Balimela Remittances—			
56	I-Remittances	Financial Adviser and Chief Accounts Officer, Balimela Dam Project.		69,531
57	II-Cheques	Ditto	1965-66	45,24,439
58	II-A-Cheques on other State	es Ditto	1965-66	2,23,939

OGP-MPMono Corrt.-(A. G.) 1-750-27-2-1967

