
4156 Placed on 05.03.2005

3/20



FINANCE ACCOUNTS

2003-2004

Government of Jammu and Kashmir



CONTENTS

				Pages
	Certificate of the Comptroller and Auditor	General o	f India	(iii)
	INTRODUCTORY			1-4
	PART I- SUMMARISED STATEM	MENTS		
No. 1	Summary of Transactions			6-23
No. 2	Capital outlay- Progressive Capital outlay to end of 20	03-2004		24-29
No. 3	Financial results of-			
	(i)- Electricity Schemes		**	30-31
	(ii)- Irrigation Works	**	- **	32-33
No. 4	Debt Position-			
	(i)- Statement of Borrowings	**	**	34
	(ii)- Other Obligations			35
	(iii)- Service of Debt	••		36
No. 5	Loans and Advances by State Government-			
	(i)- Statement of Loans and Advances	**	**	37
	(ii)- Recoveries in Arrears	**	**	38-39
No. 6	Guarantees given by the Government for repayment of	loans, etc.	ν	
	raised by Statutory Corporations and other Institutions		**	40-47
No. 7	Cash Balance and Investments of Cash Balances	••	••	48-49
No. 8	Summary of Balances under Consolidated Fund,			
	Contingency Fund and Public Account	**	***	50-51
	PART II- DETAILED ACCOUNTS AND OTH	ER STAT	EMENTS	
	A- Revenue and Expenditur	e		
No. 9	Statement of Revenue and Expenditure under different	heads		
	expressed as a percentage of total Revenue / total Expe	enditure		54-56
No. 10	Statement showing the distribution between Charged a	ind		
	Voted Expenditure			57
No. 11	Detailed account of Revenue by Minor Heads	**	•	58-75
No. 12	Detailed account of Expenditure by Minor Heads	20		76-124

			Pages
No. 13	Detailed statement of Capital Expenditure during and to end of the year 2003-2004		126-185
No. 14	Statement showing the details of Investments of		120 103
NO. 14	Government in Statutory Corporations, Government		
	Companies, Other Joint Stock Companies, Co-operative		
	Banks and Societies etc., upto the end of 2003-2004		186-207
No. 15	Statement showing the Capital and other Expenditure (other than on Revenue Account) to end of 2003-2004	**	180-207
	and the Principal Sources from which the funds were		208-209
	provided for that Expenditure		200 207
	B- Debt, Contingency Fund and Public Account		
No. 16			
NO. 10	Detailed Statement of Receipts, Disbursements and		
	Balances under Heads of Account relating to Debt, Contingency Fund and Public Account		210-223
V. 17		**	210-223
No. 17	Detailed Statement of Debt and other Interest-Bearing		224 221
	Obligations of Government	••	224-231
	Annexure to Statement No.17	**	232-235
No. 18	Detailed Statement of Loans and Advances made by		
	Government		236-253
No. 19	Statement showing the details of Earmarked Balances		254-257
	APPENDICES		
I	Investments of Government in Statutory Corporations, Government Companies, Other Joint Stock Companies and Co-operatives etc. and dividend/interest received		
	thereon	**	260-261
П	Important cases of differences between the ledger and broadsheet figures due to non-receipt of details/documents from Departments/Treasury Officers		262-270
III	Statement showing illustrative cases in which		
	acceptances of balances have not been received		271-274
IV	Statement of Commitments- List of Incomplete		
	Capital Works	••	275-323

CERTIFICATE OF THE COMPTROLLER AND AUDITOR GENERAL OF INDIA

This compilation containing the Finance Accounts of the Government of Jammu and Kashmir for the year ended 31st March, 2004 presents the accounts of the receipts and outgoings of the Government for the year, together with the financial results disclosed by the revenue and capital accounts, the accounts of the public debt and the liabilities and assets as worked out from the balances recorded in the accounts. The Appropriation Accounts of the Government for the year for Grants and Charged Appropriations, presented separately, supplement this compilation.


These accounts have been prepared and examined under my direction in accordance with the requirements of the Comptroller and Auditor General's (Duties, Powers and Conditions of Service) Act, 1971. According to the best of my information, as a result of audit of these accounts, the accounts now presented read with the observations in this compilation, are correct statements of receipts and outgoings of the Government of Jammu and Kashmir for the year 2003-2004. Points of interest arising out of the study of these accounts as well as test audit conducted during the year or earlier years are contained in my Report being presented separately for the year ended 31st March, 2004, Government of Jammu and Kashmir.

New Delhi,

The



(Vijayendra N. Kaul)
Comptroller and Auditor General of India



INTRODUCTORY

1. The Accounts of Government are kept in the following three parts:-

Part I-Consolidated Fund

Part II-Contingency Fund

Part III -Public Account

In Part I, namely Consolidated Fund, there are two main divisions, viz.: -

- Revenue consisting of sections for 'Receipt Heads (Revenue Account)' and 'Expenditure Heads (Revenue Account)';
- 'Capital, Public Debt, Loans, etc. consisting of sections for 'Receipt Heads (Capital Account)', 'Expenditure Heads (Capital Account)' and 'Public Debt, Loans and Advances, etc.'

The Revenue division deals with the proceeds of taxation and other receipts classed as revenue and the expenditure met therefrom, the net result of which represents the revenue surplus or deficit for the year.

In Capital division, the section 'Receipt Heads (Capital Account)' deals with receipts of capital nature which cannot be applied as a set-off to capital expenditure.

The section 'Expenditure Heads (Capital Account)' deals with expenditure met usually from borrowed funds with the object of increasing concrete assets of a material and permanent character. It also includes receipts of a capital nature intended to be applied as a set-off against expenditure.

The section 'Public Debt, Loans and Advances, etc.' comprises loans raised and their repayments by Government such as 'Internal Debt' and 'Loans and Advances' made (and their recoveries) by Government. This section also includes certain special types of heads for transactions relating to Appropriation to the 'Contingency Fund' and 'Inter-State Settlement.'

In Part II, namely Contingency Fund, of the accounts, the transactions connected with the Contingency Fund established under Article 116 of the Constitution of Jammu and Kashmir are recorded.

In Part III, namely Public Account, of the accounts, the transactions relating to 'Debt' (other than those included in Part-I), 'Deposits', 'Advances', 'Remittances' and 'Suspense' are recorded. The transactions under 'Debt', 'Deposits' and 'Advances' in this part are those in respect of which Government incurs a liability to repay the moneys received or has a claim to recover the amounts paid, together with the repayments of the former ('Debt' and 'Deposits') and the recoveries of the latter

('Advances'). The transactions relating to 'Remittances' and 'Suspense' in this part embrace all heads which are merely adjusting heads under which appear such transactions as remittances of cash between treasuries and currency chests, transfer between different accounting circles, etc. The initial debits or credits to these heads will be cleared eventually by corresponding receipts or payments either within the same circle of account or in another account circle.

2. Sections and Heads of Accounts: -

Within each of the sections in Part I mentioned above, the transactions are grouped, into sectors, such as 'Tax Revenue', 'Non-Tax Revenue', and 'Grants-in-aid and Contributions' for the receipt heads (Revenue account), and 'General Services', 'Social Services', 'Economic Services', and 'Grants-in-aid and Contributions' for expenditure heads. Specific functions or services (such as Education, Sports, Art and Culture, Health and Family Welfare, Water Supply, Sanitation, Housing and Urban Development etc. in respect of Social Services) are grouped into sectors for expenditure heads. In Part III (Public Account) also, the transactions are grouped into sectors, such as 'Small Savings', 'Provident Funds', and 'Reserve Funds', etc. The Sectors are sub-divided into Major Heads of account. In some cases, the sectors are, in addition, sub-divided into sub-sectors before their division into Major Heads of account.

The Major Heads are divided into Minor Heads, with a number of subordinate heads, generally known as sub-heads. The sub-heads are further divided into detailed heads. Under each of these heads, the expenditure is shown distributed between charged and voted. Sometimes Major Heads are also divided into sub-Major Heads before their further division into Minor Heads. Apart from the Sectoral and Sub-sectoral classification the Major Heads, Sub-Major Heads, Minor Heads, Sub-Heads, Detailed Heads and Object-Heads together constitute a six-tier arrangement of the classification structure of the Government Accounts. The Major, Minor and Sub-Heads prescribed for the classification of expenditure in the general accounts are not necessarily identical with the Grants, Sub-Heads and other units of allotments which are adopted by the Governments for Demands for Grants presented to the Parliament or Legislatures but in general a certain degree of co-relation is maintained between the Demands for Grants and the Finance Accounts.

The Major Heads of accounts, falling within the sectors for expenditure heads, generally correspond to functions of Government, while the Minor Heads, subordinate to them, identify the programmes undertaken to achieve the objective of the function represented by the Major Head. The Sub-Head represents the scheme, the Detailed Head the sub-scheme and Object Head the object level of classification.

3. Coding Pattern

Major Heads

From 1st April, 1987 a four digit code has been allotted to the Major Heads, the first digit indicating whether the Major Head is a Receipt head or Revenue Expenditure head or Capital Expenditure head or a Loan head.

The first digit of code for Revenue Receipt heads is either '0' or '1'. Adding 2 to the first digit of the code of the Revenue Receipt head will give the number allotted to corresponding Revenue Expenditure head; adding another 2, the Capital Expenditure head; and another 2, the Loan head of Account. For example, for Crop Husbandry code 0401 represents the Receipt head, 2401, the Revenue Expenditure head, 4401, Capital outlay head and 6401, Loan head.

Such a pattern is, however, not relevant for those departments which are not operating Capital/Loan heads of accounts e.g. Department of Supply. In a few cases, where receipt and expenditure are not heavy, certain functions have been combined under a single Major Head, the functions themselves forming Sub-Major Heads under that Major Head.

Sub-Major Heads

A two digit code has been allotted, the code starting from '01' under each Major Head. Where no Sub-Major Head exists it is allotted a code '00'. The nomenclature 'General' has been allotted code '80' so that even after further Sub-Major Heads are introduced the code for 'General' will continue to remain the last one.


Minor Heads

These have been allotted a three digit code, the codes starting from '001' under each Sub-Major/Major Head (where there is no Sub-Major Head). Codes from '001' to '100' and few codes '750' to '900' have been reserved for certain standard Minor Heads. The coding pattern for Minor Heads has been designed in such a way that in respect of certain Minor Heads having a common nomenclature under many Major/Sub-Major Heads, the same three digit code is adopted as far as possible.

Under this scheme of codification, the receipt Major Heads (Revenue account) are assigned the block numbers from 0020 to 1606, Expenditure Major Heads (Revenue account) from 2011 to 3606, Expenditure Major Heads (Capital account) from 4046 to 5475, Major Heads under 'Public Debt' from 6001 to 6004 and those under 'Loans and Advances', 'Inter-State Settlement' and 'Transfer to Contingency Fund' from 6075 to 7999. The code number 4000 has been assigned for Capital receipt Major Head. The only Major Head 'Contingency Fund' in Part II 'Contingency Fund' has been assigned the code number 8000. The Major Heads in the Public Account are assigned the code numbers from 8001 to 8999.

- 4. The transactions included in these accounts represent mainly the actual cash receipts and disbursements during the financial year April to March as distinguished from amounts due to or from Government during the same period. The cash basis system is, however, not entirely suitable for recording the transactions and presenting the true state of affairs of Government Commercial Undertakings run on commercial principles. The detailed accounts of this class of undertakings are, therefore, maintained outside the regular accounts in proper commercial form and are subject to test check by the Indian Audit and Accounts Department.
- 5. The figures of actuals shown in these accounts are net, after taking into account the recoveries, although the Demands for Grants presented to Legislature and the Appropriation Accounts are for gross expenditure and exclude credits and recoveries, which are otherwise taken as reduction of expenditure.
- 6. As indicated in paragraph 4 of the "Introductory" to the Finance Accounts 1976-77, paragraph 7 of the Finance Accounts 1977-78 to 1986-87, and paragraph 6 of the Finance Accounts 1987-88 to 2002-2003 due to non-availability of head-wise details because of destruction of records in the office of the Accountant General, Jammu and Kashmir, Srinagar in the fire of March 1977, certain transactions pertaining to Debt, Deposit and Remittance heads had been shown in lump under suspense pending adjustment to the final heads of account. The transactions have been adjusted to the extent details could be obtained and efforts are continuing to obtain details for the remaining transactions. Some of the balances shown in the Finance Accounts 2003-2004 are still in the process of reconciliation.
- 7. The Jammu & Kashmir Contingency Fund Act, 1957 provides for a Contingency Fund of forty lakhs of rupees. Rules for management of the Fund and adjustment of advances therefrom have been specified in the Kashmir Budget Manual.

As on 31st March, 2003 Rs.8.85 lakh credit balance was available in the Contingency Fund of the State as advances drawn out of the Fund over the years 1999-2000 to 2002-2003 (Appendix-I of Appropriation Accounts 2002-2003) amounting to Rs.31.15 lakh remained unrecouped to the Fund. Further, during the year 2003-2004 sanction orders to the tune of Rs.141.04 lakh were issued / revalidated by the Government for drawals out of the Fund Account. By operating this Fund Account in excess of the available funds and by not recouping the entire amount of the drawals, the Fund Account closes with a debit balance of Rs.1.96 lakh as on 31st March, 2004. Matter stands referred to the State Finance Department in September, 2004. Reply is awaited.(September, 2004).



STATEMENT NO. 1

Receipts		Actuals		
	-	2002-2003	2003-2004	
(1)		(2)	(3)	
30.6		(In lakhs of	rupees)	
Receipt Heads (Revenue Account)			Par	
A-Tax Revenue-				
(a)Taxes on Income and Expenditure-		/		
0020- Corporation Tax		1,48,78.77	2,30,34.00	
0021- Taxes on Income other than Corporation	Гах	28,76.00	1,37,25.38	
0028- Other Taxes on Income and Expenditure		5,44.00		
	Total- (a)	18298.77	3,67,59.38	
(b)Taxes on Property and Capital Transact	tions-			
0029- Land Revenue		2,80.16	3,18.10	
0030- Stamps and Registration Fees		25,66.58	33,57.77	
0032- Taxes on Wealth		12.00	20.01	
0035- Taxes on Immovable Property other than				
Agricultural Land		1,03.12	29.48	
	Total- (b)	2961.86	37,25.36	
(c)Taxes on Commodities and Services-				
0037- Customs		1,71,24.03	1,81,16.01	
0038- Union Excise Duties		3,30,12.14	2,64,83.00	
0039- State Excise		2,22,51.47	2,04,83.45	
0040- Sales Tax		5,35,97.20	6,73,65.48	
0041- Taxes on Vehicles		33,66.07	38,43.44	
0042- Taxes on Goods and Passengers		1,82,88.92	1,82,62.63	
0043- Taxes and Duties on Electricity		25,65.82	32,67.04	
0044- Service Tax		-	1,08.72	
0045- Other Taxes and Duties on Commodities	and			
Services		2,94.74	3,55.56	
(100 TO 100 TO 1	Total- (c)	15,05,00.39	15,82,85.33	
Total-A-Ta		171761.02	19,87,70.07	
B-Non-Tax Revenue-	3			
(b)Interest Receipts, Dividends and Profit	s-	1	(
0049- Interest Receipts		1,36,32.49	1,17,98.07	
0050- Dividends and Profits		13,33.76	15,91.52	
	Total-(b)	1,49,66.25	1,33,89.59	

SUMMARY OF TRANSACTIONS

Disbursements	Actual	S
_	2002-2003	2003-2004
(4)	(5)	(6)
	(In lakhs of	rupees)
Consolidated Fund		
(1) Revenue-		
Expenditure Heads (Revenue Account)		
A- General Services -		
(a)Organs of State-		
2011- Parliament/ State/Union Territory Legislatures	8,57.69	9,46.05
2012- President, Vice President/ Governor/ Administrator		
of Union Territories	1,68.80	1,89.21
2013- Council of Ministers	1,48.37	2,26.69
2014- Administration of Justice	31,13.74	32,54.45
2015- Elections	26,55.03	6,90.43
Total-(a)	69,43.63	53,06.83
(b)Fiscal Services-		
(ii)Collection of Taxes on Property and Capital		
Transactions-		
2029- Land Revenue	21,70.74	22,52.92
2030- Stamps and Registration	2,25.10	2,35.81
2035- Collection of Other Taxes on Property and Capital		
Transactions	22.57	21.23
Total-(ii)	24,18.41	25,09.96
(iii) Collection of Taxes on Commodities and Services-		
2039- State Excise	14,68.69	12,01.33
2040- Sales Tax	10,23.99	10,60.06
2041- Taxes on Vehicles	2,25.95	2,30.11
2045- Other Taxes and Duties on Commodities and		
Services	76.13	74.39
Total-(iii)	27,94.76	25,65.89
(iv)Other Fiscal Services-		
2047- Other Fiscal Services	4.37	5.26
Total-(iv)	4.37	5.26
Total-(b)	52,17.54	50,81.11

STATEMENT

Receipts	Actu	Actuals		
	2002-2003	2003-2004		
(1)	(2)	(3)		
	(In lakhs of	rupees)		
Receipt Heads (Revenue Account) (Contd.)		Part-		
B-Non-Tax Revenue-(Contd.)				
(c) Other Non-Tax Revenue-				
(i) General Services-				
0051- Public Service Commission	0.44	0.28		
0055- Police	4,92.37	7,25.95		
0056- Jails	5.72	6.74		
0057- Supplies and Disposals	-	0.01		
0058- Stationery and Printing	2,72.02	3,93.34		
0059- Public Works	9,22.50	10,12.58		
0070- Other Administrative Services	3,68.29	3,32.72		
0071- Contributions and Recoveries towards Pension	on and			
other Retirement Benefits	2,00.30	1,70.89		
0075- Miscellaneous General Services	20.45	6,92.05		
T	otal-(i) 22,82.09	33,34.56		
(ii) Social Services -				
0202- Education, Sports, Art and Culture	1,02.69	1,18.09		
0210- Medical and Public Health	7,83.60	8,38.34		
0211- Family Welfare	1.39	0.26		
0215- Water Supply and Sanitation	5,56.89	6,21.05		
0216- Housing	1,65.58	94.55		
0217- Urban Development	0.02	0.41		
0220- Information and Publicity	0.31	0.45		
0230- Labour and Employment	61.66	88.85		
0235- Social Security and Welfare	41.25	80.21		
0250- Other Social Services	1.63	1.58		
To	otal-(ii) 17,15.02	18,43.79		
(iii) Economic Services-	2			
0401- Crop Husbandry	3,66.96	3,69.12		
0403- Animal Husbandry	2,91.52	3,60.68		
0404- Dairy Development	•	0.50		
0405- Fisheries	66.74	75.11		
0406- Forestry and Wild Life	49,28.08	56,34.82		
0408- Food Storage and Warehousing		0.77		
0425- Co-operation	12.31	15.73		
0435- Other Agricultural Programmes	34.13	1.83		

NO. 1 (Contd.)

Disbursements		Act	uals
	a	2002-2003	2003-2004
(4)		(5)	(6)
		(In lakhs	of rupees)
Consolidated Fund(Contd.)			J# (
(1) Revenue-			
Expenditure Heads (Revenue Account) (Con	ntd.)		
A- General Services - (Concld.)			
(c) Interest Payments and Servicing of I	Debt-		
2049- Interest Payments	-	10,95,05.20	12,46,00.84
	Total-(c)	10,95,05.20	12,46,00.84
(d)Administrative Services-			
2051- Public Service Commission		1,34.38	1,39.64
2052- Secretariat - General Services		15,49.79	15,97.45
2053- District Administration		22,61.40	23,51.43
2054- Treasury and Accounts Administration		24,25.17	40,73.01
2055- Police		10,48,20.58	10,16,62.52
2056- Jails		13,29.69	15,50.30
2058- Stationery and Printing		11,98.71	12,56.36
2059- Public Works		1,17,93.88	1,25,70.06
2070- Other Administrative Services		88,89.39	94,66.03
	Total-(d)	13,44,02.99	13,46,66.80
(e) Pensions and Miscellaneous Genera	l Services-	/	/
2071- Pensions and other Retirement Benefits	i	5,92,87.48	6,77,10.20
2075- Miscellaneous General Services		2.42	4.99
	Total- (e)	5,92,89.90	6.77,15.19
Total -A- Gener		31,53,59.26	33,73,70.77
B- Social Services-		U	, , ,
(a) Education, Sports, Art and Culture-			
2202- General Education		7,91,14.35	8,01,40.75
2203- Technical Education		24,72.35	20,67.10
2204- Sports and Youth Services		29,68.03	29,05.03
2205- Art and Culture		9,31.22	9,42.56
	Total- (a)	8,54,85.95	8,60,55.44
(b) Health and Family Welfare-			
2210- Medical and Public Health		3,72,53.43	3,67,00.54
2211- Family Welfare		19,39.48	21,82.83
	Total-(b)	3,91,92.91	3,88,83.37

STATEMENT

Receipts	Actuals		
	2002-2003	2003-2004	
(1)	(2)	(3)	
Receipt Heads (Revenue Account) (Concld.)		Part-	
B-Non-Tax Revenue-(Concld.)			
(c) Other Non-Tax Revenue-(Concld.)			
(iii) Economic Services-(Concld.)			
0506- Land Reforms	0.29	0.44	
0515- Other Rural Development Programmes	15.61	14.30	
0575- Other Special Areas Programmes	5,42.98	5,22.95	
0701- Major and Medium Irrigation Projects	73.00	1,03.43	
0702- Minor Irrigation	98.39	1,43.15	
0801- Power	6,06,60.79	3,68,22.09	
0851- Village and Small Industries	76.76	70.56	
0852- Industries	31.20	35.79	
0853- Non-Ferrous Mining and Metallurgical Industries	3,09.44	4,39.12	
0875- Other Industries	0.53	-	
1054- Roads and Bridges	3.59	11.29	
1452- Tourism	19.65	32.44	
1475- Other General Economic Services	26.15	31.40	
Total-(iii)	6,75,58.12	4,46,85.52	
Total-(c)-Other Non-Tax Revenue	7,15,55.23	4,98,63.87	
Total-B-Non-Tax Revenue	8,65,21.48	6,32,53.46	
C-Grants-in-Aid and Contributions-			
1601- Grants-in-aid from Central Government	49,65,34.53	55,91,43.14	
Total-C-Grants-in-Aid and Contributions	49,65,34.53	55,91,43.14	
Total-Receipt Heads (Revenue Account)	75,48,17.03	82,11,66.67	
Revenue Surplus (+)/ Revenue Deficit (-)	(+) 3,68,66.76	(+) 4,57,50.06	

NO. 1 (Contd.)

Disbursements	Actua	Actuals		
	2002-2003	2003-2004		
(4)	(5)	(6)		
Consolidated Fund(Contd.)				
(1) Revenue-				
Expenditure Heads (Revenue Account) (Contd.)				
B- Social Services-(Concld.)				
(c) Water Supply, Sanitation, Housing and Urban				
Development-				
2215- Water Supply and Sanitation	2,20,80.19	2,25,83.21		
2216- Housing	26,93.20	24,84.11		
2217- Urban Development	78,57.23	85,04.06		
Total-(c)	3,26,30.62	3,35,71.38		
(d) Information and Broadcasting -				
2220- Information and Publicity	9,52.30	9,52.63		
Total-(d)	9,52.30	9,52.63		
(e) Welfare of Scheduled Castes, Scheduled Tribes				
and Other Backward Classes -				
2225- Welfare of Scheduled Castes, Scheduled Tribes				
and other Backward Classes	22,78.73	21,35.58		
Total-(e)	22,78.73	21,35.58		
(f) Labour and Labour Welfare -				
2230- Labour and Employment	18,09.98	18,93.04		
Total-(f)	18,09.98	18,93.04		
(g) Social Welfare and Nutrition -				
2235- Social Security and Welfare	85,33.14	1,27,12.34		
2236- Nutrition	2,81.75	2,98.65		
2245- Relief on account of Natural Calamities	42,55.80	55,09.02		
Total-(g)	1.30,70.69	1,85,20.01		
(h) Others-	1372			
2250- Other Social Services	71.83	96.48		
2251- Secretariat-Social Services	6,18.46	6,50.25		
Total-(h)	6,90.29	7,46.73		
Total-B-Social Services	17,61,11.47	18,27,58.18		
C- Economic Services-				
(a) Agriculture and Allied Activities-		The same of the sa		
2401- Crop Husbandry	1,11,19.20	1,08,69.95		
2402- Soil and Water Conservation	39,65.90	23,93.41		

STATEMENT

Receipts	Actu	als
Land Control of the C	2002-2003	2003-2004
(1)	(2)	(3

NO. 1 (Contd.)

Disbursements		Actuals		
	₹ 	2002-2003	2003-2004	
(4)		(5)	(6)	
Consolidated Fund(Contd.)				
(1) Revenue-				
Expenditure Heads (Revenue Account) (Con-	td.)			
C- Economic Services-(Contd.)				
(a) Agriculture and Allied Activities-(C	oncld.)			
2403- Animal Husbandry		1,07,81.81	1,10,03.11	
2405- Fisheries		14,43.53	15,09.81	
2406- Forestry and Wild Life		1,49,93.74	1,61,17.31	
2408- Food, Storage and Warehousing		77.91	1,06.00	
2415- Agricultural Research and Education		38,17.71	38,43.38	
2425- Co-operation		12,46.51	10,36.88	
2435- Other Agricultural Programmes		4,87.19	3,96.07	
,	Total-(a)	4,79,33.50	4,72,75.92	
(b) Rural Development-				
2501- Special Programmes for Rural Development	ment	5,86.76	6,81.01	
2506- Land Reforms		20,97.27	22,50.14	
2515- Other Rural Development Programmes		64,55.82	64,64.08	
	Total-(b)	91,39.85	93,95.23	
(c) Special Areas Programmes-			/	
2575- Other Special Areas Programmes		1,41,07.93	1,88,38.20	
	Total-(c)	1,41,07.93	1,88,38.20	
(d) Irrigation and Flood Control-	-		/	
2701- Major and Medium Irrigation		21,06.43	22,19.75	
2702- Minor Irrigation		89,63.09	95,87.73	
2705- Command Area Development		14,47.89	13,17.66	
2711- Flood Control and Drainage	0	26,52.71	27,88.96	
	Total-(d)	1,51,70.12	1,59,14.10	
(e) Energy-	15 15 15 1 T		_	
2801- Power	2 <u></u>	11,82,96.04	14,17,42.70	
	Total- (e)	11,82,96.04	14,17,42.70	
(f) Industry and Minerals-		/		
2851- Village and Small Industries		60,53.96	60,12.47	
2852- Industries		25,66.11	23,64.75	
2853- Non-Ferrous Mining and Metallurgical	Industries	8,72.61	9,05.48	
	Total- (f)	94,92.68	92,82.70	

STATEMENT

Receipts	Actu	als
X 2	2002-2003	2003-2004
(1)	(2)	(3)
		Pa

(2) Capital, Public

E- E-Public Debt-		
6003- Internal Debt of the State Government	8,10,80.81	93,15,75.43
6004- Loans and Advances from Central Government	5,79,50.35	7,18,48.63
Total-E-Public Debt	13,90,31.16	1,00,34,24.06
F- Loans and Advances-		
Recoveries of Loans and Advances	82,07.02	4,54.03
Total-F-Loans and Advances	82,07.02	4,54.03
Total-Capital, Public Debt, Loans, etc.	14,72,38.18	1,00,38,78.09
Total- Part I -Consolidated Fund	90,20,55.21	1,82,50,44.76

NO. 1 (Contd.)

Disbursements	Actuals		
_	2002-2003	2003-2004	
(4)	(5)	(6)	
Consolidated Fund(Concld.)			
(1) Revenue-			
Expenditure Heads (Revenue Account) (Concld.)			
C- Economic Services-(Concld.)			
(g) Transport-			
3054- Roads and Bridges	32,55.84	36,05.40	
3055- Road Transport	-	(-)0.38 *	
Total- (g)	32,55.84	36,05.02	
(h)Science, Technology and Environment-			
3435- Ecology and Environment	9,39.07	7,67.89	
Total- (h)	9,39.07	7,67.89	
(i)General Economic Services-	-		
3451- Secretariat-Economic Services	45,25.12	45,41.41	
3452- Tourism	20,26.96	24,76.89	
3454- Census Surveys and Statistics	13,73.78	12,17.25	
3475- Other General Economic Services	2,18.65	2,30.35	
Total- (i)	81,44.51	84,65.90	
Total-C-Economic Services	22,64,79.54	25,52,87.66	
Total-Expenditure Heads(Revenue Account)	71,79,50.27	77,54,16.61	
Debt, Loans, etc.			
Expenditure Heads (Capital Account)**	14,20,99.72	18,80,47.82	
E- Public Debt-			
6003- Internal Debt of the State Government	60,82.55	82,92,34.93	
6004- Loans and Advances from Central Government	3,61,68.64	12,20,44.22	
Total-E-Public Debt	4,22,51.19	95,12,79.15	
F- Loans and Advances-			
Loans and Advances #	3,40,19.89	68,29.56	
Total-F-Loans and Advances	3,40,19.89	68,29.56	
Total-Capital, Public Debt, Loans, etc.	21,83,70.80	1,14,61,56.53	
Total- Part-I - Consolidated Fund	93,63,21.07	1,92,15,73.14	

^{*} Minus figure is under investigation(September, 2004).

^{**} Figures for each Major Head are given in Statement No. 2.

[#] Figures for each Major Head are given in Statement No18.

STATEMENT

Receipts	Actua	als
	2002-2003	2003-2004
(1)	(2)	(3)
	(In lakhs of r	rupees)
	P	art-II-Contingency
8000- Contingency Fund	0.22	1,32.63
Total-Part-II-Contingency Fund	0.22	132.63
		Part-III-
I- Small Savings, Provident Funds, etc. (A)	6,08,59.04	7,11,62.40
J- Reserve Funds (B)	1,36,00.20	1,66,95.03
K- Deposits and Advances (B)	11,68,98.68	8,20,32.25
L- Suspense and Miscellaneous (B)	1,69,18.31	3,58,65.10
M- Remittances (B)	1,47,72,96.07	1,70,10,90.10
Total- Part-III- Public Account	1,68,55,72.30	1,90,68,44.88
Total-Receipts_	2,58,76,27.73	3,73,20,22.27
Opening Cash Balance	2,42,56.79	57,88.13 *
Grand Total	2,61,18,84.52	3,73,78,10.40

⁽A) For Details see Statement No.17

^{*} Differs from previous Finance Accounts due to rounding

NO. 1 (Concld.)

Disbursements	Actu	ials
	2002-2003	2003-2004
(4)	(5)	(6)
	(In lakhs o	of rupees)
Fund-		
8000- Contingency Fund	21.47	1,43.44
Total-Part-II-Contingency Fund	21.47	1,43.44
Public Account-		
I- Small Savings, Provident Funds, etc. (A)	3,96,12.06	4,39,68.45
J- Reserve Funds (B)	24,67.26	29,15.85
K- Deposits and Advances (B)	6,24,26.04	9,92,26.71
L- Suspense and Miscellaneous (B)	1,56,77.44	2,37,80.09
M- Remittances (B)	1,54,95,71.06	1,64,25,06.18
Total- Part-III- Public Account	1,66,97,53.86	1,81,23,97.28
Total-Disbursements	2,60,60,96.40	3,73,41,13.86
Closing Cash Balance	57,88.12	36,96.54 #
Grand Total	2,61,18,84.52	3,73,78,10.40

⁽B) For Details see Statement No.16.

[#] Comprises Cash in Treasuries (Rs.22,96.79 lakh); Cash in Banks (Rs.13,16.41 lakh) and Remittances in Transit (Rs.83.34 lakh). As regards cash in Banks, there was a difference of Rs.0.83 lakh as on 31st March, 2004 between the figures reflected in the Accounts as shown above and those intimated by the Finance Department. The matter regarding resolution of the difference is under corrspondence with the Finance Department(September, 2004).

Explanatory Notes

1. There was a revenue surplus of Rs.4,57.50 crore in 2003-2004 against a revenue surplus of Rs.3,68.67 crore in 2002-2003. Taking into account the transactions other than on Revenue Account also, there was an overall deficit of Rs.20.92 crore in 2003-2004 against an overall deficit of Rs.1,84.69 crore in 2002-2003. The details are given below:

an over	rall deficit of Rs.1,84.69 crore in 2002-2003	. The details are given bel	ow: -
		2002-2003	2003-2004
		(In Crores of r	upees)
Openir	ng Cash Balance	2,42.57	57.88
Part-I-	Consolidated Fund -		
(a) Tr	ransactions on Revenue Account -		
Re	eceipt Heads	75,48.17	82,11.67
E	xpenditure Heads	71,79.51	77,54.17
No	et Revenue Deficit (-) / Surplus (+)	(+) 3,68.67	(+)4,57.50
(b) Tr	ransactions other than on Revenue Account-		
Ca	apital Account – Net	(-) 14,21.00	(-)18,80.48
Pι	ıblic Debt – Net	(+) 9,67.80	(+)5,21.45
Lo	oans and Advances - Net	(-) 2,58.13	(-)63.76
Pa	art-II - Contingency Fund - Net	(-) 0.21	(-)0.11
Pa	art-III- Public Account - Net	(+) 1,58.18	(+)9,44.48
C	losing cash Balance	57.88	36.96
O	verall Surplus (+) / Deficit (-)	(-) 1,84.69	(-)20.92
	ts from the Government of India: - The 2003-2004 include the following receipts for	이 그리아 아니는 아이를 하는데 아니는 아이에게 그 아이에 아이에 가는 것이 아니는 것이 하는데 그렇게 되었다.	
	·		(In Crores of rupees)
(i)	Share of not proceeds of the Divisible Unic	n Toyos	

2.

(i) Share of net proceeds of the Divisible Union Taxesa) Share of net proceeds of Corporation Tax assigned to State 2,30.34 b) Share of net proceeds of Taxes on Income other than Corporation 1.37.25 c) Share of net proceeds of Taxes on Wealth other than Agricultural 0.20 Land d) Share of net proceeds of Customs Duties assigned to State 1,81.16 e) Share of net proceeds of Union Excise Duties assigned to State 2,64.83 f) Share of net proceeds of Service Tax assigned to State. 0.36 g) Share of net proceeds of Taxes on Commodities and Services 3.27 assigned to State Total (i) 8,17.41 3.67 (ii) Grants under Proviso to Article 275(I) of the Constitution of (iii) Other Grants from Government of India for different Purposes and Schemes 55,87.76 64,08.84 Total (i) to (iii)

3. Revenue Receipts - The increase of Rs.6,63.50 crore in Revenue Receipts (from Rs.75,48.17 crore in 2002-2003 to Rs.82,11.67 crore in 2003-2004) was mainly under the following heads:

	heads :-				
S. No.	Major Head of	Actu	ials	Increase	Reasons
	Account	2002-03	2003-04		
		(In C	rores of Ru	pees)	
1.	1601-Grants-in-Aid from Central Government	49,65.35	55,91.43	6,26.08	Increase is mainly due to release of other grants from Govt. of India for different purposes and schemes.
2.	0040-Sales Tax	5,35.97	6,73.65	1,37.68	Increase is mainly due to more receipts under State Sales Tax Act.
3.	0021-Taxes on Income other than Corporation Tax.	28.76	1,37.25	1,08.49	Increase is mainly due to more receipts under share of net proceeds assigned to State.
4.	0020-Corporation Tax	1,48.79	2,30.34	81.55	Increase is mainly due to more receipts under share of net proceeds assigned to State.
5.	0037-Customs	1,71.24	1,81.16	9.92	Increase is mainly due to more receipts under share of net proceeds assigned to State.
6.	0030-Stamps and Registration Fees	25.67	33.58	7.91	Increase is mainly due to more receipts on account of "Court Fees realized on stamps" and "Fees for registering documents".
7.	0406-Forestry & Wild Life	49.28	56.35	7.07	Increase is mainly due to increase in revenue on account of sale of timber and receipts from Farm-Forestry.
8.	0043-Taxes & Duties on Electricity	25.66	32.67	7.01	Increase is mainly due to realization of more tax revenue on account of sale of power.
9.	0075-Miscellaneous General Services	0.20	6.92	6.72	Increase is mainly due to more receipts under "Other Receipts".
10.	0050-Dividends and Profits	13.34	15.92	2.58	Increase is due to more receipts on account of dividends from public undertakings.
11.	0055-Police	4.92	7.26	2.34	Increase is mainly due to more receipts under Fees, Fines & other Receipts.
12.	0853-Non-Ferrous Mining &	3.09	4.39	1.30	Increase is mainly due to realization of more "Rents and "Royalties" etc.
13.	Metallurgical Industries 0058-Stationery and Printing	2.72	3.93	1.21	Increase is mainly due to more receipts under "Stationery Receipts".
14.	0059-Public Works	9.22	10.13	0.91	Increase is mainly due to realization of more rent and other receipts.
15.	0403-Animal Husbandry	2.92	3.61	0.69	Increase is mainly due to more receipts from 'Sheep and Wool Development'.

The above increase was partly off-set by the decrease mainly under the following heads:-

S. No.	Major Head of	Acti	ials	Decrease	Reasons
	Account	2002-03	2003-04		
		(In C	Crores of Rup	nees)	
1.	0801-Power	6,06.61	3,68.22	2,38.39	Receipts of previous year were more due to book adjustment of Rs.3,17.60 crore pertaining to previous years. Hence
					decrease during the current year.
2.	0038-Union Excise Duties	3,30.12	2,64.83	65.29	Decrease is mainly due to less share of net proceeds of union excise duties assigned to State.
3	0039-State Excise	2,22.51	2,04.83	17.68	Decrease is mainly due to less receipts on account of Import & Excise Duty on liquor.
4.	0049-Interset Receipts	1,36.32	1,17.98	18.34	Decrease is mainly due to less receipts under '800-Other Receipts'.
5.	0028-Other Taxes on Income & Expenditure	5.44	-	5.44	Decrease is due to non- assignment of Share of net proceeds by the Union Govt. of India.
6.	0216-Housing	1.66	0.95	0.71	Decrease is mainly due to less realization of receipts on account of rent.

Expenditure on Revenue Account: - The increase of Rs.5,74.66 crore in expenditure on Revenue Account (from Rs.71,79.51 crore in 2002-2003 to Rs.77,54.17 crore in (2003-2004) was mainly under following heads: -

S. No.	Major Head of	Act	uals	Increase	Reasons
	Account	2002-03	2003-04		
		(In C	rores of Ru	ipees)	
1.	2801- Power	11,82.96	14,17.43	2,34.47	Mainly due to purchase of more power from outside the State.
2.	2049-Interest Payments	10,95.05	12,46.01	1,50.96	Increase is due to more expenditure on Servicing of 'Debt'.
3.	2071-Pensions & other retirement benefits	5,92.87	6,77.10	84.23	Increase in expenditure is mainly due to payment of more pensionary benefits / allowances i.e. gratuity and leave encashment.
4.	2575-Other Special Areas Programmes	1,41.08	1,88.38	47.30	Increase in expenditure is mainly due to transfer of more funds to 'Ladakh Autonomous Hill Development Council Fund'.
5.	2235-Social Security and Welfare	85.33	1,27.12	41.79	Increase is mainly due to expenditure on 'Welfare of Aged, Infirm & Destitute' and more expenditure on 'Women's Welfare'.
6.	2054-Treasury & Accounts Administration	24.25	40.73	16.48	Increase in expenditure is mainly due to more expenditure on "Treasury Establishment", "Local Audit Fund " & "Other Expenditure".
7.	2245-Relief on Account of Natural Calamities	42.56	55.09	12.53	Increase is due to more amount transferred to Reserve Funds and Deposit Accounts-
8.	2406-Forestry & Wild Life	1,49.94	1,61.17	11.23	"Calamity Relief Fund". Increase in expenditure is mainly on account of expenditure on Direction and Administration.
9.	2059-Public works	1,17.94	1,25.70	7.76	Due to more expenditure under
				20.00	Direction and Administration.
10.	2217-Urban Development	78.57	85.04	6.47	Increase is mainly due to more assistance to Local Bodies.
11.	2702-Minor Irrigation	89.63	95.88	6.25	Increase is mainly due to more expenditure on "Lift Irrigation Schemes" and "Direction and

Administration".

S. No.	Major Head of	Act	uals	Increase	Reasons
	Account	2002-03	2003-04		
		(In C	rores of Ru	ipees)	
12.	2070-Other Administrative Services.	88.89	94.66	5.77	Increase is mainly due to more expenditure on "Fire Protection & Control" and "Purchase and Maintenance of Transport".
13.	2215-Water Supply & Sanitation	2,20.80	2,25.83	5.03	Increase is mainly due to more expenditure under Direction & Administration.
14.	3452-Tourism	20.27	24.77	4.50	Increase is mainly due to more expenditure on "Maintenance of Tourist Centres" and "Direction and Administration".
15.	3054-Roads & Bridges	32.56	36.05	3.49	Increase is mainly due to more expenditure under Direction & Administration.
16.	2056-Jails	13.30	15.50	2.20	Increase is mainly due to more expenditure on Jail reforms.

The increase in expenditure was partly off-set by decrease mainly under the following heads of accounts.

S. No.	Major Head of Account	Acti	uals	Decrease	Reasons
	• • • • • • • • • • • • • • • • • • • •	2002-03	2003-04		
		(In C	Crores of Rup	ees)	
1.	2055-Police	10,48.21	10,16.63	31.58	The decrease is mainly due to less expenditure on "Education & Training" and "Internal Security".
2.	2015-Elections	26.55	6.90	19.65	The decrease is mainly due to less expenditure under 'Charges for Conduct of Elections to State / Union Territory Legislature'.
3.	2402-Soil & Water Conservations	39.66	23.93	15.73	The decrease is mainly due to less expenditure on other expenditures.
4.	2210-Medical & Public Health	3,72.53	3,67.01	5.52	Reasons for decrease not intimated.
5.	2039-State Excise	14.69	12.01	2.68	Reasons for decrease not intimated.
6.	2216-Housing	26.93	24.84	2.09	Decrease is mainly due to less expenditure on maintenance and repairs.
7.	3435-Ecology & Environment	9.39	7.68	1.71	The decrease is mainly due to less expenditure on "Other Expenditure".
8.	3454-Census Surveys & Statistics	13.74	12.17	1.57	The decrease is mainly due to less expenditure on "Vital Statistics and National Sample Survey Organisation".

STATEMENT NO. 2
CAPITAL OUTLAY-PROGRESSIVE CAPITAL OUTLAY TO END OF 2003-2004

S.	Major Head of Account	Expenditure	Expenditure	Expenditure to
No.		up to end of 2002-2003	During 2003-2004	end of 2003-2004
(1)	(2)	(3)	(4)	(5)
			(In lakhs of rupees)	
A-	Capital Account of General Services-			
1.	4047-Capital outlay on other Fiscal Services	-	24.16	24.16
2.	4055-Capital outlay on Police	17,09.38	26,61.75	43,71.13
3.	4058-Capital outlay on Stationery and Printing	1,59.35	62.04	2,21.39
4.	4059-Capital outlay on Public Works	4,17,86.79	37,60.76	4,55,47.55
5.	4070-Capital outlay on Other			
	Administrative Services	11,33.84	66.76	12,00.60
6.	4075- Capital outlay on Miscellaneous.		2,61.70	2,61.70
	General Services			
	Total-A-Capital Account of General			
	Services	4,47,89.36	68,37.17	5,16,26.53
B-	Capital Account of Social Services-			
(a)	Capital Account of Education, Sports,			
	Art and Culture-			
7.	4202-Capital outlay on Education, Sports,			
	Art and Culture	3,41,59.32	79,04.88	4,20,64.20
	Total-B(a)-Capital Account of		\	
	Education, Sports, Art and Culture	3,41,59.32	79,04.88	4,20,64.20
(b)	Capital Account of Health and Family			
	Welfare-			
8.	4210-Capital outlay on Medical and Public Health	3,76,77.58	44,30.39	4,21,07.97
9.	4211-Capital outlay on Family Welfare	7,96.18		7,96.18
	Total-B (b)-Capital Account of Health			
(4)	and Family Welfare	3,84,73.76	44,30.39	4,29,04.15
(c)	Capital Account of Water Supply,			
	Sanitation, Housing and Urban			
	Development-			
10.	4215-Capital outlay on Water supply and			
	Sanitation	19,90,21.45	2,82,00.18	22,72,21.63
11.	4216-Capital outlay on Housing	1,55,36.73	10,79.52	1,66,16.25
12.	4217-Capital outlay on Urban		\	Valley State Control of the Control
	Development	5,73,92.98	37,16.67	6,11,09.65
	Total-B(c)-Capital Account of Water			
	Supply, Sanitation, Housing and Urban			paragram point successores
	Development	27,19,51.16	3,29,96.37	30,49,47.53

S.	Major Head of Account	Expenditure up	Expenditure	Expenditure to
No.		to end of 2002-	During	end of
		2003	2003-2004	2003-2004
(1)	(2)	(3)	(4)	(5)
-			(In lakhs of rupees)	
B-	Capital Account of Social Services (Con	icld.)		
(d)	Capital Account of Information and			
	Broadcasting-			
13.	4220-Capital outlay on Information and			
	Publicity	45.42	67.32	1,12.74
	Total-B (d)-Capital Account of			
	Information and Broadcasting	45.42	67.32	1,12.74
(e)	Capital Account of Welfare of			
	Scheduled Castes, Scheduled Tribes			
	and other Backward Classes-			
14.	4225-Capital outlay on Scheduled			
	Castes, Scheduled Tribes and			9
	other Backward Classes	8,83.46	4,70.31	13,53.77
	Total-B (e)-Capital Account of			
	Welfare of Scheduled Castes,			
	Scheduled Tribes and other			
	Backward Classes	8,83.46	4,70.31	13,53.77
(g)	Capital Account of Social Welfare		·	
	and Nutrition-			
15.	4235-Capital outlay on Social Security			
	and Welfare	(-) 47,66.05	27,27.88	(-) 20,38.17
16.	4236-Capital outlay on Nutrition	2,19.29	44.96	2,64.25
	Total-B(g)-Capital Account of Social			
	Welfare and Nutrition	(-) 45,46.76	27,72.84	(-) 17,73.92
(h)	Capital Account of Others-			
17.	4250-Capital outlay on other Social		ř.	
	Services	7,18.33	-	7,18.33
	Total-B(h)- Capital Account of Others	7,18.33	-	7,18.33
	Total-B-Capital Account of Social			
	Services	34,16,84.69	4,86,42.11	39,03,26.80
C-	Capital Account of Economic			
	Services-			
(a)	Capital Account of Agriculture and			
age of the	Allied Activities-			
18.	4401-Capital outlay on Crop Husbandry	2,45,63.60	14,18.21	2,59,81.81

S. No.	Major Head of Account	Expenditure up to end of 2002- 2003	Expenditure During 2003-2004	Expenditure to end of 2003-2004
(1)	(2)	(3)	(4)	(5)
(1)	(2)	2 1	(In lakhs of rupees)	(3)
C-	Capital Account of Economic		(III lakiis of rupees)	
	Services-(Contd.)			
(a)	Capital Account of Agriculture and			
()	Allied Activities-(Concld.)			
19.				
	Conservation	1,85,21.39	34,00.10	2,19,21.49
20.	4403-Capital outlay on Animal			
	Husbandry	52,97.72	3,63.19	56,60.91
21.	4404-Capital outlay on Dairy			
	Development	8,60.29	72.00	9,32.29
22.	4405-Capital outlay on Fisheries	44,11.63	6,72.61	50,84.24
23.	4406-Capital outlay on Forestry and			
	Wild Life	1,05,05.41	17,49.12	1,22,54.53
24.	4408-Capital outlay on Food, Storage			
	and Warehousing	1,56,26.17	1,77,21.57	3,33,47.74
25.	4415-Capital outlay on Agricultural			
	Research and Education	5,84.03	8,04.16	13,88.19
26.	4416-Investments in Agricultural			2 10
	Financial Institutions	0.40	e i	0.40
27.	4425-Capital outlay on Co-operation	16,07.95	1,83.60	17,91.55
28.	4435-Capital outlay on Other	(A)Annaha		05.11
	Agricultural Programmes .	85.11	·	85.11
	Total-C(a)-Capital Account of		1	10.04.40.37
	Agricultural & Allied Activities	8,20,63.70	2,63,84.56	10,84,48.26
(b)	Capital Account of Rural			
0.000	development-			
29.		1.04.62.24	56.00.66	2 50 71 00
	Development Programmes	1,94,63.24	56,08.66	2,50,71.90
	Total-C(b)-Capital Account of Rural	1,94,63.24	56,08.66	2,50,71.90
	Development	1,94,03.24	430,00.00	2,50,71.70
(c)	Capital Account of Special Areas			
20	Programmes-			
30.	4575-Capital outlay on other Special Areas Programmes	6,81,48.05	46,69.11	7,28,17.16
		0,01,70.03	10,07.11	.,,
	Total-C(c)-Capital Account of Special Areas Programmes	6,81,48.05	46,69.11	7,28,17.16
	Areas Frogrammes	0,01,40.03	40,07.11	,,20,11110

S. No.	Major Head of Account	Expenditure up to end of 2002-	Expenditure During	Expenditure to end of	
(1)	(2)	2003	2003-2004	2003-2004	
(1)	(2)	(3)	(4)	(5)	
C	Canital Assaunt of Essenamia	(In lakhs of rupees)			
C-	Capital Account of Economic Services-(Contd.)				
(d)	Capital Account of Irrigation and				
	Flood Control-				
31.	TENNE 1997				
	Medium Irrigation	3,66,96.81	61,51.48	4,28,48.29	
32.	4702-Capital outlay on Minor Irrigation	1,23,84.90	20,90.03	1,44,74.93	
33.	4711-Capital outlay on Flood Control				
	Projects	1,82,69.90	16,06.12	1,98,76.02	
	Total-C(d)-Capital Account of				
	Irrigation and Flood Control	6,73,51.61	98,47.63	7,71,99.24	
(e)	Capital Account of Energy-		11.44		
34.	4801-Capital outlay on Power Projects	42,29,62.12	5,52,10.18	47,81,72.30	
	•		\		
	Total-C(e)- Capital Account of	42,29,62.12	5,52,10.18	47,81,72.30	
	Energy				
(f)	Capital Account of Industry and				
(1)	Minerals-				
35.					
20.	Small Industries	2,25,35.18	32,95.80	2,58,30.98	
36.	4852-Capital outlay on Steel and Iron	2,23,33.10	32,75.00	2,50,50.70	
50.	Industries	4,13.97	_	4,13.97	
37.		4,13.77		4,13.77	
21.	Mining and Metallurgical				
	Industries	31,81.09	1,11.15	32,92.24	
3.8	4854-Capital outlay on Cement and	31,01.07	1,11.15	32,72.24	
50.	Non-Metallic Mineral Industries	24.07		24.07	
39.	4858-Capital outlay on Engineering	24.07	_	24.07	
39.	Industries	1,25.23		1,25.23	
40	4860-Capital outlay on Consumer	1,23.23		1,23.23	
40.		31,33.77		31,33.77	
4.1	Industries	5.40		5.40	
41.	4875-Capital outlay on Other Industries	3.40		5.40	
42.	4885-Capital outlay on Industries and	42.72.01		42 72 01	
	Minerals	42,72.91		42,72.91	
	Total-C(f)-Capital Account of	2 26 01 62	24.06.05	2 70 00 57	
	Industry and Minerals	3,36,91.62	34,06.95	3,70,98.57	

S. No.	Major Head of Account	Expenditure up to end of 2002-	Expenditure During	Expenditure to end of
110.		2003	2003-2004	2003-2004
(1)	(2)	(3)	(4)	(5)
_(.)	(2)	(5)	(In lakhs of rupees)	(3)
C-	Capital Account of Economic		(mino or repres)	
	Services-(Concld.)			
(g)	Capital Account of Transport-			
43.	5054-Capital outlay on Roads and			
	Bridges	16,41,54.58	2,40,95.34	18,82,49.92
44.	5055-Capital outlay on Road Transport	1,15,01.23	2,60.34	1,17,61.57
45.	5056-Capital outlay on Inland Water			
	Transport	27,74.37		27,74.37
	Total-C(g)- Capital Account of			
	Transport	17,84,30.18	2,43,55.68	20,27,85.86
(h)	Capital Account of Communication			
	Services-			
46.	5275-Capital outlay on other			
	Communication Services	2.09		2.09
	Total-C(h)-Capital Account of			
	Communication Services	2.09		2.09
(i)	Capital Account of General Economic			
	Services-			
47.	5452-Capital outlay on Tourism	3,48,66.78	24,69.25	3,73,36.03
48.	5465-Investments in General Financial			
	and Trading Institutions	70,76.74	6.29	70,83.03
49.	5475-Capital outlay on other General			
	Economic Services	6,24.24	6,10.23	12,34.47
	Total-C(i)-Capital Account of General		\	
	Economic Services	4,25,67.76	30,85.77	4,56,53.53
	Total - C - Capital Account of			
	Economic Services	91,46,80.37	13,25,68.54	1,04,72,48.91
	Grand Total	1,30,11,54.42	18,80,47.82	1,48,92,02.24

STATEMENT NO. 2 (Concld.)

- 1 (i) During 2003-2004 the Government invested Rs.3.52 crore in Statutory Corporations (-Nil-), Government Companies and other Joint Stock Companies (Rs.2.80 crore) and Co-operative Institutions (Rs.0.72 crore). Details are given in Statement No:14
 - (ii) The total investment of Government in the share capital of different concerns at the end of 2001-2002, 2002-2003 and 2003-2004 was Rs.3,34.42 crore, Rs.3,46.41 crore and Rs.3,49.93 crore respectively. Dividends of Rs.19.33 crore, Rs.12.89 crore and Rs.15.47 crore were credited into the Government Account by the Jammu & Kashmir Bank Limited during the years 2001-2002, 2002-2003 and 2003-2004 respectively. Further details are given in Appendix-I
- 2. A summary of the financial results of the working of the departmentally managed Government undertakings accounted for under Capital heads of account as disclosed by the latest proforma accounts is given below: -

<u>Proforma Accounts:</u> The proforma accounts of the under mentioned undertakings have not been received from the departmental officers so far (September, 2004) for the periods indicated against each undertaking: -

Major Head of Account	Name of the Undertaking	Period for which due
4404-Capital outlay on Dairy Development	Milk Supply Undertaking, Srinagar	For 1980-81 to 1983-84 (upto 27 th October, 1983) (September, 2004)
	 Milk Supply Undertaking, Jammu 	For 1982-83 and 1983-84 (upto 2 nd December, 1983) (September, 2004)
4406-Capital outlay on Forestry and Wild Life	Government Lumbering Undertaking	For 1978-79 and 1979-80 (upto June, 1979) (September, 2004)
4408-Capital outlay on Food, Storage and Warehousing	 Food and Supplies Department, Srinagar 	1975-76 (Revised Accounts) and onwards (September, 2004)
	2. Food and Supplies Department, Jammu	1973-74 and onwards. However, Proforma Accounts for 1998-99 have been finalized during 2002- 2003.(September, 2004)

STATEMENT NO.3(i)

							OTATE WILL	11 110.5(1)
	The follow	wing Staten	nent sh	ows the fi	nancial resu	ults for 2	2003-2004 o	f Electricity
S.			Capita	loutlay				
No. Name of the Project	During 2003-2004		To the end of 2003-2004			Revenue Receipts	Working	
							during	
							2003-	
							2004	
	Direct	Indirect	Total	Direct	Indirect	Tota	1	Direct
	Charges	Charges		Charges	Charges			Charges

(1)	(2)	(3)	(4)	(5)	(6)	(7)	(8)	(9)	(10)
1. Jamr	nu				(In lakhs	of rupee:	s)		
Jogir Naga	n Sahib nder ar Power ect (A)				5,39.79	26.16	5,65.95	2.43	10,81,51.78
	Total	¥	-	*	5,39.79	26.16	5,65.95	2.43	10,81,51.78

⁽A) Includes: -

- (i) Joginder Nagar Project, Kathua Division.
- (ii) Jammu Miran Sahib, Poonch, Rajouri Power Houses and Udhampur including electrification of Kathua and Ramnagar etc.
- (iii) Nichlanala Project near Banihal, replacement of diesel sets by hydel extension of Ramnagar.
- (iv) Purchase of Power from outside the State.
- (B) Interest on Capital outlay has been calculated @ 3.5% for the period ending 1962-63 and @ 5% for the period 1963-64 onwards.

FINANCIAL RESULTS OF ELECTRICITY SCHEMES

Schemes the capital invested on each of which is Rs. 25 lakh or more

	Net Revenue	Interest on	Net profit or
Expense	before	Capital	loss after
	charging	outlay(B)	meeting
	interest		interest

Rate	Surplus of		Rate	Surplus of	Total	Indirect
percentage on	revenue p		Percentage on	revenue		Charges
Capital outlay	(column 13) (Capital outlay	(column 9)		
to end of	over		to end of	over		
2003-2004	expenditure		2003-04	expenditure		
	olumn 15)(+)	(cc		column 12)(+)	(0	
	or excess of			or excess of		
	expenditure			expenditure		
	column (15)			(column 12)		
	over revenue			over revenue		
	column 13)(-)	(c		(Column 9)(-)		
(17)	(16)	(15)	(14)	(13)	(12)	(11)

(In lakhs of rupees)

9.03 10,81,60.81 (-)10,81,58.38 (-)1,91,10.94 (+)13.57 (-)10,81,44.81 (-)1,91,08.54

9.03 10,81,60.81 (-)10,81,58.38 (-)1,91,10.94 (+)13.57 (-)10,81,44.81 (-)1,91,08.54 **Explanatory Notes**

- The financial results for scheme at S.No.1 have shown a loss of 19,108.54% on progressive Capital outlay against a loss of 14,905.37% in the year 2002-2003.
- 2. Depreciation of Rs.65,08.00 lakh has been adjusted in the Government Accounts for the year 2003-2004 under Major Head "2801-Power", out of which an amount of Rs.21.84 lakh has been included under column No. 10 against scheme at S.No.1 on proportionate basis on the progressive Capital expenditure incurred on this scheme. Though the Department has created a "Depreciation Fund" the value of the permanent assets on which depreciation is to be charged has not been intimated by the Department (September, 2004).
- Interest of Rs.1,14,67.00 lakh has been adjusted under Major Head "2801-Power" out of which an amount of Rs.13.57 lakh has been adjusted in respect of the Scheme at S.No.1.
- The position of arrears in collection of revenue on account of electricity receipts as on 31st March, 2004 is awaited (September, 2004).

STATEMENT NO.3(ii)

S.		Capital outlay						
No Name of the Project	During 2003-2004			To the end of 2003-2004			Revenue Receipts during	Working
	Direct Charges	Indirect Charges	Total	Direct Charges	Indirect Charges	Total	2003- 2004	Direct Charges

(1)	(2)	(3)	(4)	(5)	(6)	(7)	(8)	(9)	(10)
					(In lakhs	of rupees)			77.
1.	Kathua								
	Feeder	280.26	64.45	3,44.71	11,75.53	2,84.27	14,59.80	3.79	16.04
2.	Pratap								
	Canal	287.92	66.22	3,54.14	14,00.21	2,91.59	16,91.80	1.67	23.16
3.	Ranbir								
	Canal	890.09	2,04.72	10,94.81	59,42.80	13,45.93	72,88.73	11.75	60.40
4.	Martand								
	Canal	67.36	15.49	82.85	11,41.06	2,61.10	14,02.16	1.83	0.61
5.	Zaingir								
	Canal	214.08	49.23	2,63.31	11,11.64	2,52.19	13,63.83	1.44	-
6.	Ahizi								
	Canal	43.87	10.09	53.96	1,99.93	44.73	2,44.66	0.54	-
	Total	17,83.58	4,10.20	21,93.78	1,09,71.17	24,79.81	1,34,50.98	21.02	1,00.21

FINANCIAL RESULTS OF IRRIGATION WORKS

		Net Revenue	- 5	Interest	Net profit or	
Expenses		before		on	loss after	
		charging		Capital	meeting	
		interest		outlay _	interest	
Indirect	Total	Surplus of	Rate		Surplus of	
Charges		revenue	Percentage		revenue	
		(column 9)	on Capital		(column 13)	100000000000000000000000000000000000000
		over	outlay to		over	Capital
		expenditure	end of		expenditure	
		(column 12)(+)	2003-2004		(column	end of
		or excess of			15)(+) or	2003-
		expenditure			excess of	2004
		(column 12)			expenditure	
		over revenue			column 15)	
		(Column 9)(-)			over revenue	
					(column 13)	
					(-)	
(11)	(12)	(13)	(14)	(15)	(16)	(17)
		(In la	khs of rupee:	s)		
3.68	19.72	(-)15.93	()1 00	5 17		
		(-)13.73	(-)1.09	5.17	(-)10.76	(-)0.73
5.32	28.48	(-) 26.81	(-) 1.58	5.17	(-)10.76 (-)21.78	
5.32 13.89						(-)1.28
	28.48	(-) 26.81	(-) 1.58	5.03	(-)21.78	(-)1.28
13.89	28.48 74.29	(-) 26.81 (-) 62.54	(-) 1.58 (-)0.86	5.03 21.88	(-)21.78 (-)40.66	(-)1.28 (-)0.55 0.11
13.89	28.48 74.29	(-) 26.81 (-) 62.54 1.08	(-) 1.58 (-)0.86 0.07	5.03 21.88 0.60	(-)21.78 (-)40.66 1.68	3.0

1. Interest of Rs.39.77 lakh has been adjusted under Major head "2701-Major and Medium Irrigation" in respect of the above projects out of a total amount of Rs.216.50 lakh appearing through the

accounts of Irrigation Department of the State Govt. for the year 2003-2004.

^{2.} The percentage of net loss on Capital outlay was 1.07.

The decision of the State Government regarding criteria for classification of Irrigation and Flood control Projects as "Commercial" and "Non-Commercial" is awaited (September, 2004)

STATEMENT NO. 4 DEBT POSITION

(i) Statement of Borrowings

Nature of Debt	Balance on 1st April 2003	Receipts during the year	Repayments during the year	Balance on 31st March 2004	Net increase (+) or decrease (-)
		(Ir	crores of rupee	es)	
1. Public Debt-					
6003-Internal Debt of the					
State Government	37,82.27	93,15.75	82,92.35	48,05.67	(+)10,23.40
6004-Loans and Advances				/	
from the Central					
Government	46,00.11	7,18.49	12,20.44	40,98.16	(-)5,01.95
Total-Public Debt	83,82.38	1,00,34.24	95,12.79	89,03.83	(+)5,21.45
2. Small Savings, Provident					
Funds etc.	25,98.50	7,11.62	4,39.68	28,70.44	(+)2,71.94
Grand Total	1,09,80.88	1,07,45.86	99,52.47	1,17,74.27	(+)7,93.39

EXPLANATORY NOTES

- 1. Internal debt of the State Government:-
- (i) Loans from the State Bank of India and other Banks-

This comprises temporary loans obtained from Jammu and Kashmir Bank Limited (Civil Secretariat Branch, Jammu / Srinagar). Details about the rate of interest, amount of interest accrued and paid are given in explanatory note 2 below statement No. 7.

- (ii) Full particulars of various outstanding loans are given in Statement No.17
- Loans and Advances from the Central Government:-

Details are given in Statement No. 17. Government have not made any amortization arrangement for repayment of loans taken from Government of India.

An amount of Rs.11,26.68 crore (principal Rs.10,00.53 crore and interest Rs.1,26.15 crore) was overdue on loans from Central Government at the end of 2002-2003. During 2003-2004 further amount of Rs.18,03.89 crore (principal Rs.13,73.19 crore and interest Rs.4,30.70 crore) fell due for repayment to the Government of India. Against the total amount of Rs.29,30.57 crore (principal Rs.23,73.72 crore and interest Rs.5,56.85 crore), Rs.15,98.01 crore (principal Rs.12,20.44 crore and interest of Rs.3,77.57 crore) were adjusted and recovered from the fresh loans/grants sanctioned during 2003-2004. The State Government did not pay any amount in cash during 2003-04. An amount of Rs.13,32.56 crore (Principal Rs.11,53.28 crore and interest Rs.1,79.28 crore was thus over due on loans from Central Government at the end of 2003-2004.

Small Savings, Provident Funds etc.:-

This comprises Provident Fund and State Life Insurance Fund balances of Government Servants, the details of which are given in Statement No. 17.

No law has been passed by the State Legislature under Article 293 of the Constitution laying down the limits within which Government may borrow on the security of the Consolidated Fund of the State.

(ii) Other Obligations

In addition to the above, the balances at the credit of earmarked and other funds as also certain deposits, to the extent they have not been invested but are merged with the general cash balance of Government, also constitute the liability of the State Government. Such liability at the end of March, 2004 amounted to Rs.12,52.67 crore as shown below (Further details are given in Statements No 16 and 19):-

Natu	re of obligation	Balance on 1st April 2003	Receipts during the year	Repayments during the year	Balance on 31st March 2004	Net increase (+) or decrease(-)
			(II	crores of rupe	es)	
Intere	est / Non-interest					
bearin	ng obligations such as					
depos	sits of local funds,					
	Deposits, other arked funds, etc.					
i.	Interest bearing					
	Obligations	38.58	58.04	15.36	81.26	(+)42.68
ii.	Non-Interest					
	bearing Obligations	12,49.11	7,63.52	8,41.22	11,71.41	(-)77.70
	Total	12,87.69	8,21.56	8,56.58	12,52.67	(-)35.02

(iii) Service of Debt

Interest on debt and other obligations:-

The outstanding gross debt and other obligations and the total net amount of interest charges met from revenue during 2002-2003 and 2003-2004 were as shown below:-

		2002-2003	2003-2004	or	Increase (+) decrease (-) ring the year
		(I	n crores of rupees))	
	Gross debt and other obligations outstanding at the end of the year	1,22,68.57	1,30,26.94		(+)7,58.37
(i)	Interest paid by Government :- On Public Debt and Small Savings,				
	Provident Funds, etc.	10,95.05	12,46.01		(+)1,50.96

STATEMENT NO. 4 (Concld.)

(iii) Service of Debt (Concld.)

		2002-2003	2003-2004	Net Increase (+) or decrease (-) during the year
		(In	crores of rupees)
(ii)	Deduct-			
	Interest received on Loans and			
	Advances given by Government and			
	Investment of Cash Balance	1.08	1.09	(+)0.01
(iii)	Net amount of interest charges	10,93.97	12,44.92	(+)1,50.95
	Percentage of gross interest (item-i)			
	to total revenue receipts	15.67	15.17	(-)0.50
	Percentage of net interest (item-iii) to	×		
	total revenue receipts	15.65	15.16	(-)0.49

There were in addition certain other interest receipts (Rs.1,16.89 crore) such as interest received from departmental commercial undertakings etc. If these are also taken into account, the net burden of interest on the revenue was Rs.11,28.03 crore working out to 13.74% of the revenue.

STATEMENT NO. 5 LOANS AND ADVANCES BY STATE GOVERNMENT

(i) Statement of Loans and Advances (A)

Categ	ories of Loans and Advances	Balance	Amount	Amount	Balance	Net addition
		outstan-	paid	repaid	outstan-	(+) during
	* .	ding on	during	during the	ding on	the year
		1st April	the year	year	31st	
		2003			March	
			(1	C	2004	
			(In	Crores of ruj	oees)	
1.	Loans for Social Services	54.42	0.07	0.74	53.75	(-)0.67
2.	Loans for Economic Services					
(i)	Agriculture and Allied Activities	43.31	0.01	0.05	43.27	(-)0.04
(ii)	Rural Development	0.05	-	j	0.05	-
(iii)	Special Areas Programmes	1.43	-	-	1.43	-
(iv)	Energy	1,34.29	-		1,34.29	-
(v)	Industries and Minerals	3,10.69	33.90	0.61	343.98	(+)33.29
(vi)	Transport	2,02.11	25.04		2,27.15	(+)25.04
(vii)	General Economic Services	2.91	6.54	0.66	8.79	(+)5.88
	Total-2 Loans for Economic Services	6,94.79	65.49	1.32	7,58.96	(+)64.17
3.	Loans to Government Servants	24.17	2.73	2.48	24.42	(+)0.25
	Grand Total	7,73.38	68.29	4.54	8,37.13	(+)63.75

⁽A) A more detailed account is given in Statement No.18.

(ii) Recoveries in arrears

- 1. In case of loans, the detailed accounts of which are kept by departmental officers, Rs.8,06.12 crore were outstanding on 31st March, 2004. Information regarding overdue amounts in arrears has not been furnished by the departments for the last several years inspite of repeated reminders.
- 2. In case of loans the detailed accounts of which are kept in the Accountant General's office, the outstanding balance was Rs.31.01 crore on 31st March, 2004.

Amount of recoveries in arrears on 31st March, 2004 was Rs.19,94.94 lakh as shown below:-

S.N	Io. Head of Account		Principa	al	Interest
			(In lal	khs of r	upees)
1.	6217-Loans for Urban Development- 01-State Capital Development-				
	191-Loans to Local Bodies, Corporations*, etc.		7,09.23		3,07.41
2.	6425-Loans for Co-operation- 107-Loans to Credit Co-operatives**		1,88.33	(A)	30.38
3.	7610-Loans to Government Servants, etc 201-House Building Advances (B)		7,20.27	(C)	9.21
	202-Advances for purchase of Motor Conveyances		27.19	(D)	2.92
		Total	16,45.02		3,49.92

- (A) Does not include the amounts (principal and interest thereon) in respect of further loans amounting to Rs.53.17 lakh as the terms and conditions for repayment etc. have not been specified by the State Government (September, 2004).
- (B) While the detailed accounts of House Building Advances are kept in the Accountant General's Office, the detailed accounts of loans for Low / Middle Income Group Housing Schemes are kept by Departmental Officers.
- (C) Does not include advances (and interest thereon) paid to gazetted officers prior to 1984-85 as the connected records were destroyed in the fire of March, 1977 and are still under reconstruction (September, 2004).
- (D) Information prior to 1984-85 amounting to Rs.14.48 crore in respect of gazetted officers is not available as the connected records were destroyed in the fire of March, 1977 and are still under reconstruction (September, 2004).
- * Represents loans to 'Municipalities' (principal Rs.4,69.36 lakh and interest Rs.1,70.59 lakh) and loans to 'Local Bodies' (principal Rs. 2,39.87 lakh and interest Rs. 1,36.82 lakh).
- ** Indicates advances to J&K State Co-operative Bank.

STATEMENT NO. 5 (Concld.)

(ii) Recoveries in arrears (Concld.)

Yearwise details of the amount of principal of advances due, the detailed accounts of which are kept by Accountant General's Office, are given below:-

	1999-	2000-	2001	2001-	2002-	2003-	Total
	2000and			2002	2003	2004	
	earlier						
	years						
			(I	n lakhs of	rupees)		
6217-Loans for Urban							
Development-							
01-State Capital						+	
Development-							
z v v opinom							
191-Loans to Local	7,09.23		Nil	Nil	Nil	Nil	7,09.23
Bodies,							
Corporations* etc.							
6425-Loans for							
Co-operation-							
107-Loans to credit	1,87.90		0.43	Nil	Nil	Nil	1,88.33
Co-operatives**							345.505.5
7610-Loans to Government							
Servants, etc							
(i)201-House Building	4,36.75	(B)	2.53	5.55	5.40	2,70.04	7,20.27
Advances(A)							
(ii)202-Advances for	22.37	(C)	Nil	0.02	0.11	4.69	27.19
purchase of Motor							
Conveyances							
Total	13,56.25		02.96	05.57	05.51	2,74.73	16,45.02

(A), (B) and (C): Refer foot notes (B), (C) and (D) on pre-page.

^{*} Includes loans to 'Municipalities' (Rs.4,69.36 lakh, Rs.Nil, Rs. Nil, Rs.Nil, Rs.Nil and Rs.469.36 lakh for the year1999-2000 and earlier years, 2000-2001,2001-2002,2002-03 &2003-2004 and totals respectively) and loans to 'Local Bodies' (Rs.2,39.87 lakh, Rs.Nil, Rs.Nil, Rs.Nil, Rs.Nil and Rs. 239.87 lakh for the year 1999-2000 and earlier years 2000-2001,2001-2002,2002-03 & 2003-2004 and totals respectively).

^{**} Indicates advances to J&K State Co-operative Bank.

STATEMENT NO. 6

GUARANTEES GIVEN BY THE GOVERNMENT OF JAMMU AND KASHMIR FOR REPAYMENT OF LOANS, ETC. RAISED BY STATUTORY CORPORATIONS, GOVERNMENT COMPANIES AND OTHER INSTITUTIONS

The details of the guarantees given by the Government of Jammu and Kashmir for payment of loans and capital and payment of interest thereon raised by Statutory Corporations, Government Companies, Co-operative Societies and Private Firms outstanding on 31st March, 2004 are given below:

S. No.	Public or other body on whose behalf	Maximum amount guaranteed	Sums guara outstanding March,20	on 31st	R	emarks	
	guarantee has	(Principal	Principal	Inte-			
	been given	only)		rest			
	10.77	(In lakh	s of rupees)				
(a)	Statutory Corpo	rations-					
1.	The Jammu and Kashmir State Financial Corporation	(i) 80,95.00 (Bonds)	80,95.00	-Nil-	State Financia	te Govern ayment of interest on orincipal an arying rate	ation Act, ament has principal bonds and d payment
2.	The Jammu and Kashmir State Electricity Board	6,53,70.00	2,29,31.00	-Nil-	Institution-wise guaranteed outstands S. Name of No. the Institution	break up anding is as Maximum amount guaranteed	
					REC LTD New Delhi	3,72,41.00	1,54,30.00
					2 LIC of India	2,25,56.00	5,85.00
				*	Market borrowings Power	32,46.00	69,16.00
					4. Power Finance Corporation	23,27.00	*
					Total	6,53,70.00	2,29,31.00

guarantee has been given only) (In lakhs of rupees) (a) Statutory Corporations- (Concld.) 3. The Jammu and Kashmir State Road Transport Corporation (b) Govt. Companies- 1. The Jammu and 5,91.79 5,91.79 83,75.57 Kashmir Horticulture Produce, Marketing and Processing Corporation (Corporation Limited) 2. The Jammu and 1,95.00 1,95.00 - The Company has not quaranteed Limited The Jammu and 1,95.00 1,95.00 - The Company has not quaranteed Limited (Principal only) (In lakhs of rupees) (Askimir Industries Limited) (Baximum amount guaranteed outstanding is credit' from Jammu and Kashmir Industries Limited (Principal of S,91.79 S,	No. b	ublic or other ody on whose ehalf	Maximum amount guaranteed	Sums guaranteed outstanding on 31st March, 2004		Remarks
been given only) (In lakhs of rupees) (a) Statutory Corporations- (Concld.) 3. The Jammu and 5,00.00 5,00.00 -Nil- Kashmir State Road Transport Corporations (b) Govt. Companies- 1. The Jammu and 5,91.79 5,91.79 83,75.57 Institution-wise break-up of guaranteed outstanding is a form of the processing Corporation Corporation (b) Govt. Companies- 1. The Jammu and 5,91.79 5,91.79 83,75.57 Institution-wise break-up of guaranteed outstanding is as form of the processing Corporation Limited 2. The Jammu and 1,95.00 1,95.00 - The Company has not quaranteed outstanding in of bonds guaranteed by Government. Institution-wise break-up of guaranteed outstanding in of bonds guaranteed by Government. Institution-wise break-up of guaranteed outstanding in of bonds guaranteed by Government.	g	uarantee has	-			
(In lakhs of rupees) (a) Statutory Corporations- (Concld.) 3. The Jammu and 5,00.00 5,00.00 -Nil- Kashmir State Road Transport Corporation (b) Govt. Companies- 1. The Jammu and 5,91.79 5,91.79 83,75.57 Institution-wise break-up of guaranteed outstanding is a formulate outstanding in of bonds guaranteed outstanding as March, 2004 is as undershame of principal institution.	_		The state of the s			
(Concld.) 3. The Jammu and 5,00.00 5,00.00 -Nil- Maximum amount guar stood at Rs.5,00.00 lakh at a concentration of 31 March, 2004. The maximum amount guaranteed and guaranteed outstanding is credit' from Jammu and K Bank Limited. Total (a) Statutory Corporations (b) Govt. Companies- 1. The Jammu and 5,91.79 5,91.79 83,75.57 Institution-wise break-up of Guaranteed outstanding is as for the following corporation Limited 2. The Jammu and 1,95.00 1,95.00 - The Company has not quaranteed outstanding in of bonds guaranteed by Government. Institution-wise break-up of guaranteed outstanding in of bonds guaranteed by Government. Institution-wise break-up of guaranteed outstanding as March, 2004 is as under:-Name of Institution Samuel of Principal Interest of Bonds guaranteed by Government.			(In lal	chs of rupees)		
Kashmir State Road Transport Corporation Total (a) Statutory Corporations 7,39,65.00 3,15,26.00 -Nil- (b) Govt. Companies- 1. The Jammu and Sashmir Horticulture Produce, Marketing and Processing Corporation Limited 2. The Jammu and Kashmir Industries Limited 1,95.00 1,95.00 -The Company has not quaranteed Limited The Jammu and Spl.79 5,91.79 -The Company has not quaranteed Limited The Company has not quaranteed outstanding in of bonds guaranteed outstanding in of bonds guaranteed outstanding as March, 2004 is as under:-Name of Principal Institution- SBI 5,91.79 83,75.57 8 Institution-wise break-up of guaranteed outstanding in of bonds guaranteed outstanding as March, 2004 is as under:-Name of Principal Institution- SBI 5,91.79 83,75.57 8 Institution-wise break-up of guaranteed outstanding as March, 2004 is as under:-Name of Principal Institution- SBI 5,91.79 83,75.57 8			ions-			
Corporations 7,39,65.00 7,39,65.	K R	Lashmir State Load Transport	5,00.00	5,00.00	-Nil-	stood at Rs.5,00.00 lakh at the end of 31 st March, 2004. The maximum amount guaranteed and sums guaranteed outstanding is 'cash credit' from Jammu and Kashmir
1. The Jammu and Kashmir Horticulture Produce, Marketing and Processing Corporation Limited 2. The Jammu and Kashmir Industries Limited 1,95.00 1,95.00 1,95.00 1,95.00 - The Company has not quather interest outstanding in of bonds guaranteed by Government. Institution-wise break-up or guaranteed outstanding as March, 2004 is as under:-Name of Principal Institution SBI 5,91.79 83,75.57 SBI 5,91.79 SBI 5,91.79 83,75.57 SBI 5,91.79	Tota	and the same of th	7,39,65.00	3,15,26.00	-Nil-	
1. The Jammu and Kashmir Horticulture Produce, Marketing and Processing Corporation Limited 2. The Jammu and Kashmir Industries Limited 1,95.00	(b) G	Govt. Companies-				
Limited 2. The Jammu and 1,95.00 1,95.00 - The Company has not quarkashmir Industries	1. T K H P M	Cashmir Iorticulture Produce, Marketing and Processing	5,91.79	5,91.79	83,75.57	of Insti-
Kashmir Industries Limited Government. Institution-wise break-up or guaranteed outstanding as March, 2004 is as under:- Name of Principal Institution						SBI 5,91.79 83,75.57 89,67.36
guaranteed outstanding as March, 2004 is as under:- Name of Principal Institution	K Ir	Cashmir ndustries	1,95.00	1,95.00		
IFICI 97.50						Name of Principal Interest
						IFICI 97.50
IDBI 97.50						IDBI 97.50

STATEMENT NO. 6 (Contd.) S. Public or other Sums guaranteed Remarks Maximum No. body on whose amount outstanding on 31st behalf guaranteed March, 2004 guarantee has (Principal Principal Interest been given only) (In lakhs of rupees) (b) Govt. Companies-(Contd.) 3. The Himalayan 1,18.45 1,18.45 1,64.66 Institution-wise break-up guaranteed outstanding as on 31st Wool Combers March, 2004 is as under:-Limited Name of Principal Interest Institution IDBI 64.53 88.87 **IFCI** 34.51 49.03 ICICI 19.41 26.76 Total 1,18.45 1,64.66 The Company was wound-up in 2000-01 vide Cabinet decision No.129/12 dated 18 August, 2000. However, sums continued guaranteed to remain outstanding on 31st March, 2004. The Jammu and 4. 1,40.00 1,40.00 -Nil-The maximum amount guaranteed Kashmir and sums guaranteed outstanding is Handicrafts 'cash credit' from the Jammu and (Sales and Kashmir Bank limited for which the Export) Government has stood as guarantor. Corporation limited Institution-wise break-up sums 5. The Jammu and 9,37.36 9,37.36 -Nilon 31st guaranteed outstanding Kashmir March, 2004 is as under:-Scheduled Castes, Name of the Sum guaranteed Institution outstanding Scheduled NSFDC, New Tribes and 1,03.97 Delhi Backward NBCFDC, New Classes 52.20 Delhi Development NMDFC, New Corporation 7,81.19 Delhi Limited

9,37.36

Total

STATEMENT NO. 6 (Contd.) Remarks Public or other Maximum Sums guaranteed body on whose outstanding on 31st No. amount behalf guaranteed March, 2004 guarantee has (Principal Principal Interest been given only) (In lakhs of rupees) Govt. Companies-(Contd.) (b) 32,05.34 29,82.93 6. The Jammu and 1,01.39 The State Government guaranteed repayment of outstanding Kashmir Industrial amount of refinance portfolio to Development Industrial Development Bank of India(IDBI) and to Small Industries Corporation Limited Development Bank of India(SIDBI). The Institution-wise break-up of sums as on 31st guaranteed outstanding March, 2004 is as under:-Sums Guaranteed Name of Maximum Instiamount outstanding tution guaranteed Principal Interest IDBI 24,12,47 21,96.51 84.17 SIDBI 7,92.87 7,86.42 17.22 32,05.34 29.82.93 1,01.39 Total 7. The Jammu and 2,30.00 1,11.26 -Nil-Government has given Kashmir guarantee to HUDCO for releasing Projects an amount of Rs.2,30.00 lakh to JKPCC Limited in the year 1999-Construction Corporation 2000 out of which an amount of Rs.1,11.26 lakh is outstanding on Limited 31st March, 2004. Guarantee has been given in respect 8. The Jammu and 10,52,29.00 10,52,29.00 of Bond investment, Bridge loan, Kashmir Power loan from Jammu and Kashmir Bank Development Corporation Power Limited and from Limited Development Corporation. The break-up of maximum amount guaranteed and sums guaranteed 31st March, 2004 is outstanding as on as under:-**Particulars** Amount Bonds 6,82,99.00 P.D.Corporation 69,30.00 J&K Bank Ltd 1,00,00.00 Bridge Loan 2,00,00.00 Total: 10,52,29.00

S. No.	Public or other body on whose behalf	Maximum amount guaranteed	Sums gua outstanding March,	g on 31st	Remarks
	guarantee has been given	(Principal only)	Principal	Interest	
	257.5	(In lak	ns of rupees)		
(b)	Govt. Companie	es-(Contd)			
9.	The Jammu and Kashmir State Handloom Handicrafts Raw Material Supplies Organisation Limited	40.00	40.00	-Nil-	The Company has been wound-up in 2000-01 vide Cabinet decision No.129/12 dated 18 th August,2000. However, sums guaranteed continued to be outstanding on 31 st March, 2004.
10.	The Jammu and Kashmir State Women's Development	7,45.91	7,45.91	•	Institution-wise break-up of sums guaranteed outstanding as on 31st March, 2004 is as under:- Name of Institution Amount
	Corporation Limited		~		National Handicapped Finance Development Corporation (NHFDC) 50.00
					National Backward Class Financial Development Corporation(NBCFDC) National Minority Financial
					Development Corporation(NMFDC) 645.91
					Total 7,45.91
11.	The Jammu and Kashmir State Agro - Industries Development Corporation Limited	3.80	1.16	-Nil-	The State Government has guaranteed repayment of Cash credit obtained by the Company from J&K Bank Limited to the extent of Rs.3.80 lakh out of which Rs.1.16 lakh are outstanding as on March 31 st , 2004.

S. No.	Public or other body on whose behalf	Maximum amount guaranteed	Sums gua outstanding March,	g on 31st	Remarks
	guarantee has	(Principal	Principal	Interest	-
	been given	only)			
		(In lak	hs of rupees)		
(b)	Govt. Companies-((Concld.)			
12.	The Jammu and Kashmir State Handloom Development Corporation Limited	1,50.00	1,30.00	-Nil-	The State Government has guaranteed repayment of 'cash credit' obtained by the Company from J&K Bank Ltd. to the extent of Rs.1,50.00 lakh out of which Rs.1,30.00 lakh are outstanding on 31 st March,2004.
13	The Jammu and Kashmir State Minerals Limited	56.33	56.33	-Nil-	The amount guaranteed is 'cash credit' from Punjab National Bank.
Tota	d (b) Government Companies	11,16,42.98	11,12,79.19	86,41.62	

S. No.	Public or other body on whose behalf	Maximum amount guaranteed	amount outstanding on 31st		Remarks
	guarantee has been given	(Principal only)	Principal	Interest	
(c)	Co-operative Societie		hs of rupees)		
1.	The Jammu Central Co-operative Bank Limited	21,01.92	21,01.92	39,09.86	
2.	The Registrar Co- operative Societies, Jammu and Kashmir	Awaited	Awaited	Awaited	
3.	The Jammu Co-operative Wholesale Store, Jammu	Awaited	Awaited	Awaited	
4.	The Jammu & Kashmir Ex- Servicemen Store, Jammu	Awaited	Awaited .	Awaited	
5.	The Jammu and Kashmir Co-operative Supply and Marketing Federation, Jammu		Awaited	Awaited	
6.	The Jammu and Kashmir State Co- operative Bank Ltd. Srinagar	15,00.00	8,75.88		Sums guaranteed outstanding include outstanding interest as on March 31st, 2004 also. Break-up of Principal and Interest outstanding has, however, not been furnished by the Bank.

STATEMENT NO. 6 (Concld.)

S. Public or other No. body on whose behalf		Maximum amount guaranteed	Sums gu outstandir March	ng on 31st	Remarks
	guarantee has been given	(Principal only) (In la	Principal khs of rupees	Interest	
(c)	Co-operative Soci	eties-(Concld.)			
7.	The J&K State Co-operative Agriculture and Rural Development Bank	77,16.03	28,94.15	-Nil-	The Jammu and Kashmir State Co-operative Central Land Development Bank has started functioning in the name & style of 'J&K State Co-operative Agriculture and Rural Development Bank' with effect from 10 th September,2002 after obtaining necessary approval from the Registrar Co-operative Societies.
Tota	l (c) Co-operative Societies	1,13,17.95	58,71.95	39,09.86	
(d)	Private Firms-				
(i)	Forest lessees	Awaited	Awaited	Awaited	
(ii)	Technocrats	Awaited	Awaited	Awaited	
(iii)	Tonga Wallas	Awaited	Awaited	Awaited	
	Total (d) Private Firms	Awaited	Awaited	Awaited	
	Grand Total	19,69,25.93	14,86,77.14	1,25,51.48	

No law under Article 293 of the Constitution has been passed by the State Legislature laying down the limits within which Government may give guarantees on the security of the Consolidated Fund of the State.

STATEMENT NO.7 CASH BALANCES AND INVESTMENTS OF CASH BALANCES

		On 1st April, 2003	On 31st March, 2004	
(a)	General Cash Balance-	(In lakhs	of rupees)	
1.	Cash in Treasuries	19,13.88	22,96.79	
2.	Cash in Banks	37,51.99	13,16.41	(A)
3.	Remittances in Transit	1,22.25	83.34	(B)
	Total	57,88.12	36,96.54	p:
4.	Investments held in the Cash Balance Investment Account	37,38.59	37,38.59	
	Total- (a)	95,26.71	74,35.13	10
(b)	Other Cash Balances Investments-			
1.	Cash with Departmental Officers	(-) 64.32	(-) 2,41.16	*
2.	Permanent advances for Contingent Expenditure with Departmental Officers	12.19	12.19	
3.	Investment of earmarked funds	10,86.07	10,86.07	
	Total- (b)	10,33.94	8,57.10	
	Total- (a) and (b)	1,05,60.65	82,92.23	

⁽A) There was a difference of Rs.0.83 lakh on 31st March, 2004 between the figures reflected in the accounts (Rs.13,16.41 lakh) and those intimated by the Finance Department (Rs.13,17.24). The difference is under reconciliation (September, 2004).

⁽B) Represents remittances made by some treasuries to other treasuries during March, 2004 but not responded to by the other treasuries to end of March, 2004.

^{*} The figures are under reconciliation (September, 2004).

Explanatory Notes

- The general cash balance represents the combined balances of the Consolidated Fund, the Contingency Fund and the Public Account.
- 2. The Jammu and Kashmir Government obtained temporary loan from Jammu and Kashmir Bank for its ways and means requirements. The State Government had temporary loan from the Bank for 366 days during the year. The maximum temporary loan obtained was Rs.14,37.49 crore on 15-03-2004. The total temporary loans raised during the year amounted to Rs.83,45.85 crore. A balance of Rs.13,81.10 crore was also outstanding on 1st April, 2003. Government repaid Rs.81,80.44 crore during the year leaving a balance of Rs.15,46.51 crore on 31st March, 2004.
- 3. According to the agreement executed by the State Government with the Jammu and Kashmir Bank Limited interest at the following rates was charged during 2002-03:-

	Amount	With effect from April 1 st 2003 to August 23, 2003	With effect from August 24, 2003 to March 31, 2004
(i)	Upto Rs.1000 crore	@12.00%	
(ii)	Above Rs. 1000 crore	@13.50%	
		3.00	@10.50%

- 4. During the year 2003-2004, Rs.1, 26.99 crore were paid as interest.
- The cash balance in Banks includes the cash held with State Bank of India (Rs.10,16.49 lakh) and Jammu and Kashmir Bank Limited (Rs.2,96.81 lakh). Rs.3.11 lakh are lying with Imperial Bank of India, Lahore. This account is not, however, being operated upon.
- The investments of cash balances are partly in securities of the Government of India and partly in the securities of the State. No investment has been made by the Government during 2003-2004.
 For more details see Statement No 17

STATEMENT NO.8

SUMMARY OF BALANCES UNDER CONSOLIDATED FUND, CONTINGENCY FUND AND PUBLIC ACCOUNT

The following is a summary of balances on 31st March, 2004

Debit Balances	Sector of the General Account	Name of Account	Credit Balances
(1)	(2)	(3)	(4)
Rs.			Rs.
		CONSOLIDATED FUND-	
	A to D, G and	Government Account	*
1,40,13,54,44,398	Part of L		
	E	Public Debt	89,03,83,01,858
8,37,12,93,165	F	Loans and Advances(Net)	
	Н	TRANSFER TO CONTINGENCY FUNDS-	
1,95,556		Contingency Fund	
		PUBLIC ACCOUNT-	
	I J	Small Savings Provident Funds etc. RESERVE FUNDS-	28,70,43,38,533
		(a)Reserve Funds bearing Interest	81,25,13,548
10,86,07,092		(b)Reserve Funds not bearing Interest Investments	6,88,63,26,146
10,00,07,092	K	DEPOSITS AND ADVANCES-	
	K	Deposits not bearing Interest (Net)	4,93,63,59,485
5,44,56,041		Advances (Net)	1,23,03,52,105
3,11,30,011	L	SUSPENSE AND MISCELLANEOUS-	
51,07,24,788		Suspense (Net)	
51,07,51,700		Other Accounts-	
2,23,92,47,364		(i) Other Items (Net)	
37,38,58,811		(ii) Investments	
	M	REMITTANCES-	
		Money Orders, Remittances and	
		Adjustments between Officers rendering	
		Accounts to same	
		Accountant General, etc. and other	
		Remittances (Net)	
		Inter-Government Adjustment Account	21,78,56,41,115
	N	CASH BALANCE-	
36,96,53,470		(Closing)	
1,52,16,34,80,685		Total	1,52,16,34,80,685

Explanatory Notes

The significance of the head "Government Account" is explained in Note 3 below. The other headings in this summary take into account the balances under all account heads in Government books where Government has a liability to repay the moneys received or has a claim to recover the amounts paid and also heads of account opened in the books for adjustment of remittance transactions. It must be understood that these balances cannot be regarded as a complete record of the financial position of the Government as these do not take into account all the physical assets of the State, such as lands, buildings, communications, etc. nor any accrued dues or outstanding liabilities which are not brought to account under the cash basis of accounting followed by the Government.

 A detailed statement of receipts, disbursements and balances under heads of account relating to Debt, Contingency Fund and Public Account is given in Statement No. 16.

In a number of cases (indicated as footnotes in Statement No.16) there are un-reconciled differences in the closing balances as reported in Statement No. 16 and those shown in separate registers or other records maintained in the Accountant General's office/Departmental offices for the purpose. In many cases full details and documents required for the purpose of reconciliation are awaited from the Departmental/Treasury Officers; the more important cases are detailed in Appendix II.


In order to ascertain whether the balances outstanding in the books of the Accountant General's office under Loans and Advances represent the position correctly, these are communicated at the end of each year to the appropriate authorities and to the debtors themselves (where detailed accounts are kept by the Accountant General's Office) for verification and acceptance. Balances of loans and advances as on 31.03.1999 other than balances of loans to Government servants were communicated to 26 Heads of Departments for acceptance but the acknowledgements regarding acceptance of balances are still awaited*. Some illustrative cases are given in Appendix III. Balances in respect of loans to Government servants for purchase of Motor Conveyances and House Building Advances for the year ended 31st March, 2004 were communicated to Individual loanees for acceptance. Individual balances in respect of Motor conveyances / House Building Advances relating to Gazetted Officers, which were maintained at Main Office Srinagar, are in the process of reconstruction after the destruction of original records in the fire of March, 1977.

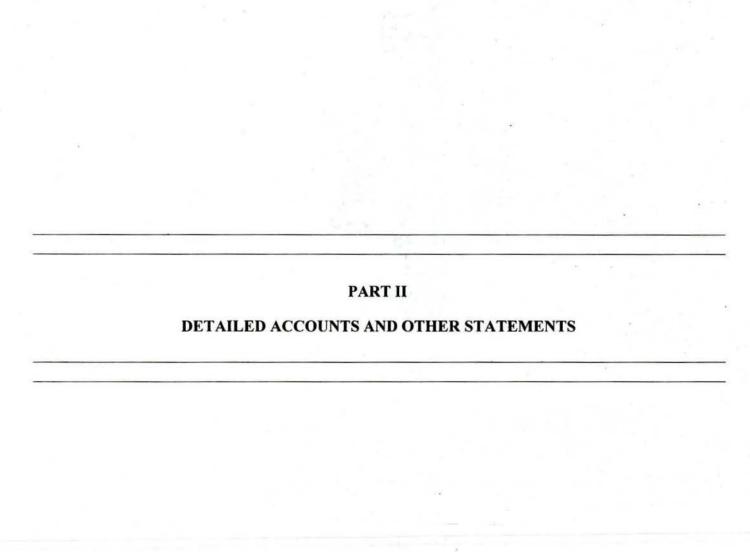
3. Government Account:- Under the system of book-keeping followed in the Government accounts, the amounts booked under revenue, capital heads and other transactions of Government, balances of which are not carried forward from year to year in accounts, are closed to a single head called "Government Account". The balance under this head represents the cumulative result of all such transactions so that after adding thereto the balances under the heads of account relating to Debt, Contingency Fund and Public Account, the closing cash balance at the end of the year may be worked out and proved.

The Government account for 2003-2004 given below will show how net amount at the end of the year has been arrived at:-

Debit Rs.	Details	Credit Rs.
1,25,90,56,68,377	A-Amount at the debit of the Government Account on 1st April, 2003	
	B-Revenue Receipts	82,11,66,66,942
77,54,16,60,784	C-Expenditure Heads (Revenue Account)	
18,80,47,82,179	D-Expenditure Heads (Capital account)	
	G-Amount at the debit of the Government	
	Account on 31st March, 2004	1,40,13,54,44,398
2,22,25,21,11,340	Total	2,22,25,21,11,340

^{*} Balances of such loans as on 31-03-2004 are yet to be communicated for acceptance (September, 2004).





A-REVENUE AND EXPENDITURE STATEMENT NO. 9

STATEMENT OF REVENUE AND EXPENDITURE UNDER DIFFERENT HEADS EXPRESSED AS A PERCENTAGE OF TOTAL REVENUE/TOTAL EXPENDITURE

Heads	,	Amount in lakhs of rupees	Percentage of total revenue	Percentage of total expenditure
(1)		(2)	(3)	(4)
REVI	ENUE-			377-175
A-	TAX REVENUE-			
(i)	Taxes on Income and Expenditure-			
040800	Corporation Tax	2,30,34.00	2.81	2.97
	Taxes on Income other than Corporation Tax	1,37,25.38	1.67	1.77
	Total- (i)	3,67,59.38	4.48	4.74
(ii)	Taxes on Property and Capital Transactions-			
7	Land Revenue	3,18.10	0.04	0.04
	Stamps and Registration Fees	33,57.77	0.41	0.44
	Taxes on Wealth	20.01	-	* -
	Taxes on Immovable Property other than			
	Agricultural Land	29.48	-	* _
	Total-(ii)	37,25.36	0.45	0.4
(iii)	Taxes on Commodities and Services-			-
	Customs	1,81,16.01	2.21	2.3
	Union Excise Duties	2,64,83.00	3.23	3.4
	State Excise	2,04,83.45	2.50	2.6
	Sales Tax	6,73,65.48	8.20	8.6
	Taxes on Vehicles	38,43.44	0.47	0.5
	Taxes on Goods and Passengers	1,82,62.63	2.22	2.3
	Taxes and Duties on Electricity	32,67.04	0.40	0.4
	Service Tax	1,08.72	0.01	0.0
	Other Taxes and Duties on Commodities and			
	Services	3,55.56	0.04	0.0
	Total-(iii)	15,82,85.33	19.28	20.4
	Total-A-Tax Revenue	19,87,70.07	24.21	25.6
B-	NON -TAX REVENUE-			
(i)	Interest Receipts, Dividends and Profits	1,33,89.59	1.63	1.7
(ii)	General Services	24,71.62	0.30	0.3
(iii)	Pensions and Miscellaneous General Services	8,62.94	0.11	0.1
(iv)	Social Services	18,43.79	0.22	0.2

Heads	Amount in lakhs of rupees	Percentage of total revenue	Percentage of total expenditure
(1)	(2)	(3)	(4)
REVENUE-(Concld.)	37.77		
B- NON -TAX REVENUE-(Concld.)			
(v) Economic Services-			
General Economic Services	63.84	0.01	0.01
Agriculture and Allied Activities	64,58.56	0.79	0.83
Rural Development	14.74	_*	_*
Special Areas Programmes	5,22.95	0.06	0.07
Irrigation and Flood Control	2,46.58	0.03	0.03
Energy	3,68,22.09	4.48	4.75
Industry and Minerals	5,45.47	0.07	0.07
Transport	11.29	-*	_*
Total- (v)	4,46,85.52	5.44	5.76
Total-B-Non-Tax Revenue	6,32,53.46	7.70	8.16
C- Grants-in-aid and Contributions	55,91,43.14	68.09	72.11
Grand Total- Revenue	82,11,66.67	1,00.00	1,05.90
EXPENDITURE (Revenue Account)- Fiscal Services- (i) Collection of Taxes on Property and Capital Transactions-			
Land Revenue	22,52.92	0.28	0.29
Stamps and Registration	2,35.81	0.03	0.03
Collection of other Taxes on Property and Capital Transactions	21.23	_*	0.01
Total-(i)	25,09.96	0.31	0.33
(ii) Collection of Taxes on Commodities and Services-			
State Excise	12,01.33	0.14	0.15
Sales Tax	10,60.06	0.13	0.14
Taxes on Vehicles	2,30.11	0.03	0.03
Other Taxes and Duties on Commodities and Services	74.39	0.01	0.01
Total-(ii)	25,65.89	0.31	0.33
(iii) Other Fiscal Services	5.26	_*	_*
Total-(iii)	5.26	_*	_*
Total-Fiscal Services	50,81.11	0.62	0.66
(iv) Interest payments and Servicing of Debt	12,46,00.84	15.17	16.07
* Negligible			10.07

STATEMENT NO. 9 (Concld.)

Heads		Amount in lakhs of rupees	Percentage of total revenue	Percentage of total expenditure
(1)		(2)	(3)	(4)
EXPE	NDITURE (Revenue Account)-(Concld.)			
(v)	Organs of State	53,06.83	0.65	0.68
(vi)	Pensions and Miscellaneous General Services	6,77,15.19	8.25	8.73
(vii)	Administrative Services	13,46,66.80	16.40	17.37
(viii)	Social Services	18,27,58.18	22.25	23.57
(ix)	Economic Services -			
	General Economic Services	84,65.90	1.03	1.09
	Agriculture and Allied Activities	4,72,75.92	5.76	6.10
	Rural Development	93,95.23	1.15	1.21
	Special Areas Programmes	1,88,38.20	2.29	2.43
	Irrigation and Flood Control	1,59,14.10	1.94	2.05
	Energy	14,17,42.70	17.26	18.28
	Industry and Minerals	92,82.70	1.13	1.20
	Transport	36,05.02	0.44	0.46
	Science, Technology and Environment	7,67.89	0.09	0.10
	Total- (ix)	25,52,87.66	31.09	32.92
(Grand Total Expenditure (Revenue Account)	77,54,16.61	94.43	100.00

STATEMENT NO. 10 STATEMENT SHOWING THE DISTRIBUTION BETWEEN CHARGED AND VOTED EXPENDITURE

Particulars		Actuals for 2003-2004	
	Charged	Voted	Total
(1)	(2)	(3)	(4)
	Rs.	Rs.	Rs.
Expenditure Heads			
(Revenue Account)	12,55,99,15,972	64,98,17,44,812	77,54,16,60,784
Expenditure Heads			
(Capital Account)	-	18,80,47,82,179	18,80,47,82,179
Disbursements under Public Debt			
and Loans and Advances (a)	95,12,79,14,982	68,29,55,723	95,81,08,70,705
Total _	1,07,68,78,30,954	84,46,94,82,714	1,92,15,73,13,668
(a)The figures have been arrived			
at as follows:-			
Public Debt-			
6003-Internal Debt of the State			
Government	82,92,34,93,137		82,92,34,93,137
6004-Loans and Advances from			
Central Government	12,20,44,21,845	-	12,20,44,21,845
Total-Public Debt	95,12,79,14,982	1	95,12,79,14,982
Loans and Advances		68,29,55,723	68,29,55,723
Total	95,12,79,14,982	68,29,55,723	95,81,08,70,705

STATEMENT NO. 11 DETAILED ACCOUNT OF REVENUE BY MINOR HEADS

	Heads		Actuals for 2003-2004
DECE	IPT HE A DC (Person A coount)		Rs.
	IPT HEADS - (Revenue Account) TAX REVENUE* -		
(a)	Taxes on Income and Expenditure-		
0020-	Corporation Tax-		
901-	and the same and t		2 20 24 00 000
901-	Share of net Proceeds assigned to States	T-+-1 0020	2,30,34,00,000
0021	Town I am do Com in Town	Total-0020	2,30,34,00,000
0021-	Taxes on Income other than Corporation Tax-	•	1 27 25 20 462
901-	Share of net Proceeds assigned to States	T-+-1 0021	1,37,25,38,462
	T. (-1 (-) T I	Total-0021	1,37,25,38,462
<i>a</i> v	Total-(a)-Taxes on Income and		3,67,59,38,462
(b)		ns-	
0029-	Land Revenue-		2.15.10.210
101-	Land Revenue / Tax		2,15,10,219
	Taxes on Plantation		1,10,419 3,26,264
	Rates and Cesses on Land		17,11,055
105- 800-	Receipts from Sale of Government Estates		81,52,111
800-	Other Receipts	Total- 0029	3,18,10,068
0020	Standard Designation Food	1011-0029	3,18,10,008
0030-	Stamps and Registration Fees-		
01-	Stamps-Judicial-		8,47,76,400
101-	Court Fees realised in Stamps		1,42,03,477
102- 800-	Sale of Stamps		24,184
800-	Other Receipts	Total-01	9,90,04,061
02	Stamma Non Indiaial	10tai-01	9,90,04,001
02- 102-	Stamps-Non-Judicial-		18,98,95,812
800-	Sale of Stamps Other Receipts		1,780
800-	Other Receipts	Total-02	18,98,97,592
02	Pagistration Face	10111-02	10,70,71,372
	Registration Fees- Fees for Registering Documents		4,19,37,708
104- 800-	Other Receipts		49,37,541
800-	Other Receipts	Total-03	4,68,75,249
		Total-0030	33,57,76,902
0022	Taxes on Wealth-	10141-0030	55,51,10,502
0032- 901-	Share of net Proceeds assigned to States		20,01,200
901-	Share of het Proceeds assigned to States	Total-0032	20,01,200

^{*} The figures are net after taking into account refunds.

	Heads		Actuals for 2003-2004
			Rs.
	RECEIPT HEADS - (Revenue Account) (Con	td.)	
A-	TAX REVENUE -(Contd.)		
(b)	Taxes on Property and Capital Transactions-	(Concld.)	
0035-	Taxes on Immovable Property other than Agricu	ltural Land-	
101-	Ordinary Collections		5,919
800-	Other Receipts		29,41,706
		Total-0035	29,47,625
	Total-(b)-Taxes on Property and Capital T	ransactions	37,25,35,795
(c)	Taxes on Commodities and Services-	·	
0037-	Customs-		
901-	Share of net Proceeds assigned to States		1,81,16,01,000
		Total-0037	1,81,16,01,000
0038-	Union Excise Duties-		
02-	Duties assigned to States-		
901-	Share of net Proceeds assigned to States		2,64,83,00,000
		Total-02	2,64,83,00,000
		Total-0038	2,64,83,00,000
0039-	State Excise-	to haze yet and a yet sensor water	
101-	Country Spirits-		
(a)	Sale of Country Liquor		34,23,03,835
104-	Liquor-		
(a)	Import and Excise Duty on Liquor		1,43,13,96,409
105-	Foreign Liquors and sprits		1,45,77,023
106-	Commercial and Denatured Spirits and Medicate	ed Wines	25,945
108-	Opium, Hemp and other Drugs-		0.0000000000000000000000000000000000000
(a)	Sale of Opium		839
800-	Other Receipts		26,00,41,212
		Total-0039	2,04,83,45,263
0040-	Sales Tax-	-	
102-	Receipts under State Sales Tax Act		6,40,05,47,478
103-	Tax on Sale of Motor Spirits and Lubricants		9,11,808
104-	Surcharge on Sales Tax		56,22,932
800-	Other Receipts		32,94,66,228
		Total-0040	6,73,65,48,446
0041-	Taxes on Vehicles-		
101-	Receipts under the Indian Motor Vehicles Act		1,45,51,270
102-	Receipts under the State Motor Vehicles Taxation	on Act	36,97,77,56
800-	Other Receipts		14,700
0.00		Total-0041	38,43,43,531

	Heads	Actuals for 2003-2004
		Rs.
	RECEIPT HEADS - (Revenue Account) (Contd.)	
A-	TAX REVENUE -(Concld.)	
(c)	Taxes on Commodities and Services-(Concld.)	
042-	Taxes on Goods and Passengers-	. 50 50 55 500
102-	Toll on Road	1,78,78,35,788
103-	Tax collections (Passenger Tax)	2,80,01,690
104-	Tax Collection (Goods Tax)	93,39,329
106-	Tax on Entry of goods into local Areas	10,85,705
	Total-00	42 1,82,62,62,512
043-	Taxes and Duties on Electricity-	
101-	Taxes on Consumption and Sale of Electricity	32,67,04,492
	Total-00	43 32,67,04,492
044-	Service Tax-	
101-	Tax on Telephone Billing	1,45,004
102-	Tax on General Insurance Premia	2,63,542
103-	Tax on Stock Brokerage Commission	10,59,223
104-	Advertising Services	28,79,257
105-	Courier Services	28,76,387
901-	Share of net proceeds assigned to States	36,48,152
	Total-00	44 1,08,71,565
045-	Other Taxes and Duties on Commodities and Services-	
101-	Entertainment Tax	24,03,485
800-	Other receipts	4,52,410
901-	Share of net proceeds assigned to States	3,27,00,000
	Total-00	45 3,55,55,895
	Total-(c)-Taxes on Commodities and Service	tes 15,82,85,32,704
	Total-A-Tax Reven	
B-	NON-TAX REVENUE-	
(b)	Interest Receipts, Dividends and Profits-	
049-	Interest Receipts-	
04-	Interest Receipts of State / Union Territory Governments-	
103-	Interest from Departmental Undertakings	1,16,07,00,000
800-	Other Receipts	1,91,07,591
	Total-00	49 1,17,98,07,591
050-	Dividends and Profits-	
101-	Dividends from Public Undertakings	15,91,51,596
	Total-00	50 15,91,51,596
	Total-(b)-Interest Receipts, Dividends and Prof	its 1,33,89,59,187

	Heads		Actuals for 2003-2004
			Rs.
	RECEIPT HEADS - (Revenue Account) (Co	ontd.)	
B-	NON-TAX REVENUE-(Contd)		
(c)	Other Non-Tax Revenue-(Contd)		
(i)	General Services-		
0051-	Public Service Commission-		
104-	U.P.S.C/S.S.C (Examination fee)		1,650
105-	State Public Service Commission-		
	Examination fee		25,675
800-	Other Receipts		860
	*	Total-0051	28,185
0055-	Police-	-	
101-	Police Supplies to Other Governments		79,77,821
103-	Fees, Fines and Forfeitures		2,16,86,298
104-	Receipts under Arms Act		97,89,365
800-	Other Receipts		3,31,41,470
171212		Total-0055	7,25,94,954
0056-	Jails-		.,,_,
800-	Other Receipts		6,74,255
000	o mer recorpto	Total-0056	6,74,255
0057-	Supplies and Disposal-		0,71,233
800-	Other Receipts		850
000	other receipts	Total-0057	850
0058-	Stationery and Printing -	10007	030
101-	Stationery Receipts		3,68,80,369
102-	Sale of Gazettes etc.		4,59,628
200-	Other stationery Receipts		19,73,673
800-	Other Receipts		20,320
000-	Other Receipts	Total-0058	3,93,33,990
0050	Public Works-	10141-0050	3,73,33,770
01-	Office Buildings-		
011-	Rents		31,33,184
102-	Hire Charges of Machinery and Equipment		5,64,143
800-	Other Receipts		2,33,45,852
000-	Other Receipts	Total-01	2,70,43,179
60	Other Duildines	10141-01	2,70,43,179
60-	Other Buildings-		22,52,675
800-	Other Receipts	Total 60	
0.0		Total-60	22,52,675
80-	General-		41.07.501
011-	Rents		41,86,501
102-	Hire Charges of Machinery and Equipment		3,36,92,183
800-	Other Receipts	TD . I DO	3,40,83,132
		Total-80	7,19,61,816

	Heads	Actuals for 2003-2004
	**************************************	Rs.
	RECEIPT HEADS - (Revenue Account) (Contd.)	1.12
B-	NON-TAX REVENUE-(Contd)	
(c)	Other Non-Tax Revenue-(Contd)	
(i)	General Services-(Concld.)	
0059-	Public Works-(Concld.)	was the same and the
	Total 0059	10,12,57,670
0070-	Other Administrative Services-	
01-	Administration of Justice-	
102-	Fines and Forfeitures	2,22,87,585
501-	Service and Service Fees	13,668
800-	Other Receipts	12,13,531
	Total-01	2,35,14,784
02-	Elections-	
101-	Sale Proceeds of Election Forms and Documents	7,538
	Total-02	7,538
60-	Other Services-	
109-	Fire Protection and Control	6,14,146
115-	Receipts from Guest Houses, Government Hotels etc.	87,57,521
800-	Other Receipts	3,77,587
	Total-60	97,49,254
	Total-0070	3,32,71,576
0071-	Contributions and Recoveries towards Pension and other	
1945W T	Retirement Benefits-	
01-	Civil-	
101-	Subscriptions and Contributions	1,32,61,770
800-	Other Receipts	38,27,055
W. S. S.	Total-0071	1,70,88,825
0075-	Miscellaneous General Services-	
800-	Other Receipts	6,92,05,372
000	Total-0075	6,92,05,372
	Total-(i)-General Services	33,34,55,67
(ii)	Social Services-	
0202-		
01-	General Education-	
101-	Elementary Education-	
101-	Admission Fees and other Fees	56,43,389
102-		50, 15,50
102-	Admission Fees and other Fees	32,40,269
	Admission rees and other rees	52,10,20

	STATEMENT NO. 11 (Contd.)	
	Heads	Actuals for 2003-2004
		Rs.
n	RECEIPT HEADS - (Revenue Account) (Contd.)	
B-	NON-TAX REVENUE-(Contd.)	
(c)	Other Non-Tax Revenue-(Contd.)	
(ii)	Social Services-(Contd.)	
	Education, Sports, Art and Culture-(Concld.)	
	General Education-(Concld.)	
103-	University and Higher Education-	14.04.120
000	Admission Fees and other Fees	14,84,130
800-	Other Receipts	73,303
	Total-01	1,04,41,091
	Technical Education-	
101-	Tuition and other Fees	6,25,275
800-	Other Receipts	4,17,087
	Total-02	10,42,362
03-	Sports and Youth Welfare-	
101-	Physical Education	1,61,299
800-	Other Receipts	1,32,101
	Total 03	2,93,400
04-	Arts and Culture-	
101-	Archives & Museums	7,303
102-	Public Libraries	21,460
800-	Other Receipts	3,777
	Total 04	32,540
	Total-0202	1,18,09,393
0210-	Medical and Public Health-	
01-	Urban Health Services-	
020-	Receipts from Patients for Hospital and Dispensary Services	2,54,16,098
	Medical Store Depots	29,32,821
107-	Receipts from Drug Manufacturers	3,300
800-	Other Receipts	79,89,253
	Total-01	3,63,41,472
02-	Rural Health Services-	
101-	Receipts/Contributions from Patients and Others	84,99,845
	Total-02	84,99,845
03-	Medical Education, Training & Research-	
05-	Allopathy	10,14,335
	Total -03	
04-	Public Health-	
		3,92,824
102-	Sales of Sera/Vaccine	3,72,027

	Heads		Actuals for 2003-2004
			Rs.
	RECEIPT HEADS - (Revenue Account) (Co	ntd.)	
B	NON-TAX REVENUE-(Contd.)		
(c)	Other Non-Tax Revenue-(Contd.)		
(ii)	Social Services-(Contd.)		
210-	Medical and Public Health-(Concld.)		
04-	Public Health-(Concld.)		
105-	Receipts from Public Health Laboratories		34,00,371
501-	Services & Service fees		9,61,334
800-	Other Receipts		1,14,95,110
		Total-04	2,61,80,826
80-	General-		
800-	Other Receipts		1,17,97,473
		Total-80	1,17,97,473
		Total-0210	8,38,33,951
211-	Family Welfare-		- F
800-	Other Receipts		25,777
		Total-0211	25,777
215-	Water Supply and Sanitation-		
01-	Water Supply-		
102-	Receipts from Rural Water Supply Schemes		1,13,13,403
103-	Receipts from Urban Water Supply Schemes		8,14,309
104-	Fees, Fines etc		84,58,390
501-	Services and Service Fees		12,11,628
800-	Other Receipts		3,70,92,707
		Total-01	5,88,90,437
02-	Sewerage & Sanitation-		
103-	Receipts from Sewerage Schemes		14,195
104-	Fees, Fines etc.		3,67,562
800-	Other Receipts		28,33,165
		Total-02	32,14,922
		Total-0215	6,21,05,359
216-	Housing-		
01-	Government Residential Buildings-		
106-	General Pool Accommodation		5,71,114
700-	Other Housing		65,59,248
		Total-01	71,30,362
02-	Urban Housing		
800-	Other Receipts		8,88,011
	1	Total-02	8,88,011

	Heads		Actuals for 2003-2004
	DECEMPT HEADS (B. A. A.C.	1.5	Rs.
n	RECEIPT HEADS - (Revenue Account) (Cont	d.)	
В-	NON-TAX REVENUE-(Contd.)		
(c)	Other Non-Tax Revenue-(Contd.)		
(ii)	Social Services-(Contd.)		
216-	Housing-(Concld)		
03-	Rural Housing-		2.00.682
800-	Other Receipts	T . 1.02	2,90,682
0.0		Total-03	2,90,682
80-	General-		
800-	Other Receipts		11,45,717
		Total-80	11,45,717
		Total-0216	94,54,772
217-	Urban Development-		
60-	Other Urban Development Schemes-		
800-	Other Receipts	_	41,338
		Total-0217	41,338
220-	Information and Publicity-		
60-	Others-		
800-	Other Receipts		45,474
		Total-0220	45,474
230-	Labour and Employment-		+
101-	Receipts under Labour Laws		39,35,306
102-	Fees for Registration of Trade Unions		36,69,332
103-	Fees for Inspection of Steam Boilers		150
104-	Fees realized under Factory's Act		94,732
106-	Fees under Contract Labour (Regulation and Abo	olition	24,804
	Rules)	19.5	
800-	Other Receipts		11,60,630
		Total-0230	88,84,954
)235-	Social Security and Welfare -		
01-	Rehabilitation-		
800-	Other Receipts		2,81,992
60-	Other Social Security and Welfare Programmes-		(
800-	Other Receipts		77,38,954
	•	Total-0235	80,20,946

	STATEMENT NO.	II (Conta.)	The state of the second
	Heads		Actuals for 2003-2004
		• •	Rs.
	RECEIPT HEADS - (Revenue Account) (Cont	d.)	
В-	NON-TAX REVENUE- (Contd.)		
(c)	Other Non-Tax Revenue-(Contd.)		
(ii)	Social Services-(Concld.)		
0250-	Other Social Services-	0.01	81 042
102-	Welfare of Scheduled Castes, Scheduled Trib	es & Other	81,043
	Backward Classes		76 110
800-	Other Receipts	m 1 0250 —	76,440
		Total-0250	1,57,483
	Total-(ii)-Soc	ial Services	18,43,79,447
(iii)	Economic Services-		
0401-	Crop Husbandry-		2.02.10.422
103-	Seeds		2,02,19,433
104-	Receipts from Sale of Agricultural Farms		12,93,722
105-	Sale of Manures and Fertilizers		9,87,269
107-	Receipts from Plant Protection Services		58,479
108-	Receipts from Sale of Commercial Crops	2	7,60,591
119-	Receipts from Sale of Horticulture and Vegetabl	e Crops	87,01,643
800-	Other Receipts	_	48,91,339
		Total-0401	3,69,12,476
0403-	Animal Husbandry-		1176103
102-	Receipts from Cattle and Buffalo Development		14,76,482
103-	Receipts from Poultry Development		32,89,596
104-	Receipts from Sheep and Wool Development		1,27,27,477
108-	Receipts from Other Live Stock Development		15,24,686
800-	Other Receipts	_	1,70,49,640
		Total-0403 _	3,60,67,881
0404-	Dairy Development		50.000
800-	Other Receipts		50,000
		Total-0404	50,000
0405-	Fisheries-		
102-	Licence Fees, Fines etc.		14,77,125
103-	Sale of Fish, Seeds etc.		52,23,950
800-	Other Receipts	The second secon	8,10,460
	77 Carrier 1 2 Car	Total-0405	75,11,535

	Heads		Actuals for 2003-2004
			Rs.
	RECEIPT HEADS - (Revenue Account) (Cont	d.)	
B-	NON-TAX REVENUE- (Contd.)		
(c)	Other Non-Tax Revenue-(Contd.)		
(iii)	Economic Services-(Contd.)		
0406-	Forestry and Wild Life-		
01-	Forestry-		
101-	Sale of Timber and other Forest Produce		44,85,84,025
102-	Receipts from Social and Farm Forestries		23,06,128
800-	Other Receipts		8,44,49,654
		Total-01	53,53,39,807
02-	Environment Forestry and Wild Life		
112-	Public Gardens		16,60,376
800-	Other Receipts		2,64,81,573
	•	Total-02	
		Total-0406	56,34,81,756
0408-	Food Storage and Warehousing-	Chi-dustral and Chapter	
101-	Food		76,840
		Total-0408	76,840
)425-	Co-operation-		, 0,0
101-	Audit Fees		7,58,034
800-	Other Receipts		8,14,701
100 CO		Total-0425	15,72,735
0435-	Other Agricultural Programmes-		10,72,700
800-	Other Receipts		1,82,622
OOO.	other receipts	Total-0435	1,82,622
0506-	Land Reforms-	10111 0 133	1,02,022
800-	Other Receipts		43,693
000	other receipts	Total-0506	43,693
0515	Other Rural Development Programmes-	10141-0300	45,075
102-	Receipts from Community Development Projects		4,78,146
800-	Other Receipts		9,52,281
800-	Other Receipts	Total-0515	14,30,427
0575	Other Cresial Areas Programmes	10tai-0313	14,50,427
0575-	Other Special Areas Programmes- Backward Areas-		
02-			7 62 665
253-	District Administration		7,62,665
255-			29,595
259-	Public Works		7,55,267
277-	Education		2,94,889

	Heads	Actuals for 2003-2004
		Rs.
	RECEIPT HEADS - (Revenue Account) (Contd.)	
В-	NON-TAX REVENUE-(Contd.)	
(c)	Other Non-Tax Revenue-(Contd.)	
(iii)	Economic Services-(Contd.)	
0575-	Other Special Areas Programmes-(Concld.)	
02-	Backward Areas-(Concld.)	(10 200
280-	Medical	6,10,290
281-	Family Welfare	218
282-	Public Health	6.19,782
285-	Information and Publicity	58,158
288-	Social Security and Welfare	1,22,599
298-	Co-operation	8,16,994
304-	Other General Economic Services	4,83,687
305-	Agriculture	13,60,550
307-	Soil and Water Conservation	1,652
309-	Food Storage and Ware Housing	11,215
310-	Animal Husbandry	24,22,829
312-	Fisheries	43,968
313-	Forestry and Wild Life	3,76,654
314-	Community Development	24,84,344
321-	Village and Small Industries	10,35,510
334-	Power Projects	1,54,60,863
339-	Tourism	2,82,475
	Total-02	2,80,34,204
04-	Ladakh Autonomous Hill Development Council-	
113-	Receipts creditable to Consolidated Fund	1,36,30,421
	Total-04	1,36,30,421
60-	Others	
800-	Other Receipts	1,06,30,083
000	Total-60	1,06,30,083
	Total-0575	5,22,94,708
0701	_	5,22,71,700
0701-	Major and Medium Irrigation- Major Irrigation-Commercial-	
	Ranbir Canal	11,75,000
601-		1,67,000
602-	Pratap Canal	3,79,000
603-	Kathua Feeder Channel	1,83,000
619-	Martand Canal	54,000
631-	Ahizi Canal	34,000

	Heads		Actuals for 2003-2004
			Rs.
224	RECEIPT HEADS - (Revenue Account) (Co	ntd.)	
B-	NON-TAX REVENUE-(Contd.)		
(c)	Other Non-Tax Revenue-(Contd.)		
(iii)	Economic Services-(Contd.)		
0701-	Major and Medium Irrigation-(Concld.)		
01-	Major Irrigation-Commercial-(Concld.)		Fig. 1 - No. 10 Constitution
632-	Zaingir Canal		1,44,000
800-	Other Receipts	WW 17 mars - 2	28,54,159
		Total-01	49,56,159
80-	General-		
800-	Other Receipts	THE RESERVE THE PARTY OF THE PA	53,86,781
		Total-0701	1,03,42,940
0702-	Minor Irrigation-		
01-	Surface Water-		
101-			3,06,811
102-	Receipts from Lift Irrigation Schemes		49,103
103-	Receipts from Diversion Schemes		1,985
800-	Other Receipts		15,33,549
		Total-01	18,91,448
02-	Ground Water-		
101-	Receipts from Tube Wells		12,839
800-	Other Receipts		16,506
		Total-02	29,345
04-	Flood Control-	-	
102-	Flood Control Projects		3,30,864
800-	Other Receipts		18,72,927
	And the second of the second o	Total-04	22,03,791
80-	General-		
800-	Other Receipts		1,01,90,614
000	oute. Receipto	Total-80	1,01,90,614
		Total-0702	1,43,15,198
0801-	Power-	10111-0702	1,75,15,170
01-	Hydel Generation-		
800-	Other Receipts		26,20,41,979
000-	Outer Receipts	Total-01	26,20,41,979
00	The second Company	10121-01	20,20,41,979
02-	Thermal Power Generation-		20 57 20 000
800-	Other Receipts	T 100	38,57,28,000
		Total-02	38,57,28,000
05-	Transmission and Distribution-		On Wightnesser
800-	Other Receipts	21452 III II I	1,48,934
		Total-05	1,48,934

	Heads		Actuals for 2003-2004
	DECEMBER HEADS (D. A. A.) (C.	. 1 \	Rs.
	RECEIPT HEADS - (Revenue Account) (Co	ntd.)	
B-	NON-TAX REVENUE-(Contd.)		
(c)	Other Non-Tax Revenue-(Contd.)		
(iii)	Economic Services-(Contd.)		
	Power-(Concld)		
	Rural Electrification-		
800-	Other Receipts	· ·	55,64,83,461
		Total-06	55,64,83,461
80-	General-		
800-	Other Receipts		2,47,78,06,556
		Total-80	2,47,78,06,556
		Total -0801	3,68,22,08,930
0851-	Village and Small Industries-		
101-	Industrial Estates		19,04,501
102-	Small Scale Industries		8,57,813
103-	Handloom Industries		56,058
	Handicraft Industries		13,56,435
	Sericulture Industries		27,39,337
	Other Receipts		1,41,473
		Total-0851	70,55,617
0852-	Industries-		, ,,,,,,,,,,,,,,,,,,,,,,,,,,,,,,,,,,,,,
01-	Iron and Steel Industries-		
101-	Mining		78,919
105-	Manufacture		19,451
105-	Manufacture	Total-01	98,370
02-	Cement and Non-Metallic Mineral Industries-	10111-01	70,570
205-	Cement and Non-Wetaric Willerar industries-		1,800
203-	Cement	Total 02	1,800
0.0		Total-02	1,800
80-	General-		24.70.00
800-	Other Receipts-	m . 1.00	34,78,804
		Total-80	34,78,804
		Total-0852	35,78,974

	Heads	Actuals for 2003-2004 Rs.
	RECEIPT HEADS - (Revenue Account) (Contd.)	KS.
B-	NON-TAX REVENUE-(Concld.)	
(c)	Other Non-Tax Revenue-(Concld.)	
(iii)	Economic Services-(Concld.)	
0853-	Non-Ferrous Mining and Metallurgical Industries-	
102-	Mineral Concession Fees, Rents and Royalties	4,37,18,599
104-	Mines Department	6,197
800-	Other Receipts	1,87,586
	Total-0853	4,39,12,382
1054-	Roads and Bridges-	
800-	Other Receipts	11,29,093
	Total-1054	11,29,093
1452-	Tourism-	
103-	Receipts from Tourist Transport	5,39,941
105-	Rent and Catering Receipts	4,71,369
800-	Other Receipts	22,32,414
	Total-1452	32,43,724
1475-	Other General Economic Services-	and the second s
103-	Fees for Registration of Trade Marks	51,644
106-	Fees for Stamping Weights and Measures	24,07,985
800-	Other Receipts	6,80,751
	Total-1475	31,40,380
	Total-(iii)-Economic Services	4,46,85,51,911
	Total-(c)-Other Non-Tax Revenue	4,98,63,87,035
	Total-B-Non-Tax Revenue	6,32,53,46,222
C-	GRANTS-IN-AID AND CONTRIBUTIONS -	
1601-	Grants-in-aid from Central Government-	
01-	Non-Plan Grants-	
104-	Grants under proviso to Article 275(I) of the Constitution	3,67,00,000
105-	Grants to meet Non-Plan Revenue deficit	21,58,36,55,000
115-	Modernization of Police Force	13,05,67,535
800-	Other Grants-	
	Election Department	5,13,67,000
	Relief and Rehabilitation Department	28,87,00,000
	Modernization of Prisoners	4,63,50,000
	Natural Calamity Relief Fund	30,30,00,000
	Security Related Expenditure	3,71,79,30,000
	Reimbursement of Transport Subsidy to Industrial Units	1,91,03,022

	Heads	Actuals for 2003-2004
		Rs.
0.023	RECEIPT HEADS - (Revenue Account) (Contd.)	
	GRANTS-IN-AID AND CONTRIBUTIONS –(Contd.)	
1601-	Grants-in-aid from Central Government-(Contd.)	
01-	Non Plan Grants-(Concld)	
800-	Other Grants-(Concld)	
	Re-imbursement of Relief Expenditure to Kashmiri	26,97,00,000
	Migrants	
	Ex-gratia Relief	9,24,00,000
	Other Administrative Services(Home Guards)	1,14,84,490
	Relief to Grazers	3,40,00,000
	Upgradation Services of Special Problem	65,42,000
	Total 01	26,59,14,99,047
02-	Grants for State Plan Schemes-	
101-	Block Grants	91,77,30,000
800-	Other Grants-	
	Special Central Assistance	8,50,68,34,000
	Special Plan Assistance	3,60,00,00,000
	Normal Central Assistance	10,71,74,40,041
	Border Areas Development Programme	1,00,00,00,000
	Additional Central Assistance for Externally Aided Projects	21,49,48,000
	Central Assistance under Prime Minister's Rozgar Yojna	8,82,688
	(PMRY)	
	Central Assistance under National Social Assistance Project	1,57,75,000
	Central Assistance for Tribal Sub-Plan	11,92,75,000
	State Plan	80,000
	Accelerated Power Development Reforms Programme	1,80,45,00,000
	Medical Aid Trust	24,00,000
	Grant for Central Road Fund	4,37,37,000
	Slum Development Programme	6,43,73,000
	Total-02	27,00,79,74,729
	STATE OF THE STATE	

	Heads	Actuals for 2003-2004
		Rs.
	RECEIPT HEADS - (Revenue Account) (Contd.)	
C-	GRANTS-IN-AID AND CONTRIBUTIONS -(Contd.)	
601-	Grants-in-aid from Central Government-(Contd.)	
03-	Grants for Central Plan Schemes-	6.74.200
204-	Sports and Youth Services	6,74,300
800-	Other Grants-	20.20.000
	Welfare of Fishermen	20,30,000
	Feed and Fodder Development	55,00,000
	Eco-Development	1,07,77,000
	Welfare of Scheduled Castes/Tribes	2,01,14,600
	Environmental Research and Ecological Regeneration Conservation Programme	11,13,000
	Development of Sports and Games	20,08,000
	Third Industrial Census	25,00,000
	Transport Subsidy (Seeds)	2,76,444
	National Iodine Deficiency Disorders Control Programme	43,00,000
	Maintenance Cost (9 th Plan)	12,08,000
	Area Intensive and Madrassa Modernization Programme	61,68,000
	Other Grants	2,03,500
	. Total-03	5,68,72,844
04-	Grants for Centrally Sponsored Plan Schemes-	
	Health and Family Welfare-	
	Medical Benefit Schemes	24,45,750
	Family Welfare Programme	27,76,46,000
	Blindness Control Programme	3,09,00,000
	Prevention and Control of Diseases	54,40,000
	Indian System of Medicine (ISM)	26,25,000
	Ministry of Power and Non-Conventional Energy-	
	Other Grants	1,99,20,000
	Ministry of Rural Areas and Employment-	
	Accelerated Water Supply Scheme	1,17,06,91,000
	Integrated Small and Medium Towns	58,00,000
	Ministry of Human Resources-	
	Elementary Education	20,00,000
	Integrated Child Development Scheme	34,42,24,000
	Law and Justice-	6. 16. 16.
	Eur did busined	
		46,31,000
	Infrastructural Facility for Judiciary Agriculture-	46,31,000

	Heads	Actuals for 2003-2004
		Rs.
	RECEIPT HEADS - (Revenue Account) (Contd.)	
C-	GRANTS-IN-AID AND CONTRIBUTIONS –(Contd.)	
1601-	Grants-in-aid from Central Government-(Contd.)	
04-	Grants for Centrally Sponsored Plan Schemes-(Contd.)	
	Agriculture Phase-(Concld.)	
	Poultry Development Schemes	42,50,000
	Agriculture Census	15,50,000
	Development of Pulses	4,00,000
	Development of Maize	5,00,000
	Live Stock Products	24,68,000
	Foot and Mouth Disease	4,80,000
	Other Crop Husbandry Schemes	13,51,688
	Improvement of Crop Statistics	19,00,000
	Macro Management on Agriculture	14,52,00,000
	Conducting of Live Stock Census	53,92,000
	National Project on Reinder Pest Eradication Programme	20,00,000
	Control of Animal Diseases	70,55,000
	Defence-	
	Social Security for Maintenance of Zila Sainik Boards	1,20,48,209
	Ministry of Rural Development-	
	Accelerated Water Supply Scheme	7,72,08,000
	Ministry of Textile-	
	Handloom Industries	12,000
	Din Dayal Hathkarga Protshan Yojana(DDHPY)	21,56,000
	Central Wool Development Board	60,75,000
	Ministry of Urban Development-	
	Swaran Jayanti Shahri Rozgar Yojana	69,60,000
	Integrated Development of Small and Medium Towns	1,95,00,000
	Ministry of Water Resources-	
	Command Area Development Programme	4,17,09,000
	Census -Minor Irrigation Schemes	11,70,000
		11,70,000
	Ministry of Welfare-	47,74,000
	Welfare of Scheduled Caste (Education)	1,91,43,000
	Hostels for Other Backward Classes (Boys and Girls)	47,12,000
	Post Matric Scholarship to SC students	47,12,000
	Ministry of Environment and Forestry-	1,00,00,000
	Forest Protection Scheme	16,00,000
	National Parks and Sanctuary (Hemis High Altitude)	
	National Parks and Sanctuary (Nindum)	18,80,000

	Heads	Actuals for 2003-2004 Rs.
	RECEIPT HEADS - (Revenue Account) (Concld.)	
C-	GRANTS-IN-AID AND CONTRIBUTIONS -(Concld.)	
1601-	Grants-in-aid from Central Government-(Concld.)	
04-	Grants for Centrally Sponsored Plan Schemes-(Concld.)	
	-National Parks and Sanctuary (Dachigam)	38,71,692
	-National Parks and Sanctuary (Chengthana cold desert)	19,00,000
	-National Parks and Sanctuary (Kishtwar High Altitude	5,60,000
	Park)	
	-National Parks and Sanctuary (Rangdum)	14,00,000
	-National Parks and Sanctuary (Ramnagar)	11,46,000
	-National Parks and Sanctuary (Jasrota)	2,22,800
	Total-04	2,25,79,67,139
	Total-1601	55,91,43,13,759
	Total-C-Grants-in-aid and Contributions	55,91,43,13,759
	Grand Total-Receipt Heads (Revenue Account)	82.11.66.66.942

STATEMENT NO. 12 DETAILED ACCOUNT OF EXPENDITURE BY MINOR HEADS

Figures in italics represent charged expenditure

Heads	Actuals for 2003-2004		
_	Non-Plan	Plan	Total
(1)	(2)	(3)	(4)
	Rs.	Rs.	Rs.
EXPENDITURE HEADS-			
(Revenue Account)			
A- GENERAL SERVICES-			
(a) Organs of State-			
2011- Parliament/State/Union			
Territory Legislatures-			
02- State/Union Territory			
Legislatures-			
101- Legislative Assembly	4,06,91,803	-	
	14,83,427	-	4,21,75,230
102- Legislative Council	1,71,01,615	-	
	12,02,664	-	1,83,04,279
103- Legislative Secretariat-			
Legislative Assembly			
(Secretariat)	3,40,10.385	-	
	79,055	-	3,40,89,440
104- Legislative Council			
(Secretariat)	36,294	-	36,294
Total-02	9,18,40,097		
	27,65,146	-	9,46,05,243
Total-2011	9,18,40,097		
	27,65,146	-	9,46,05,243
2012- President, Vice President/			
Governor/ Administrator of			
Union Territories-			
03- Governor/Administrator of			
Union Territories-			
090- Secretariat	1,88,13,892	-	1,88,13,892
101- Emoluments & Allowance of			
the Governor/ Administrator			
of Union Territories	1,07,000	_	1,07,000
Total-2012	1,89,20,892		1,89,20,892
2013- Council of Ministers-			
101- Salary of Ministers and			397
Deputy Ministers	2,16,34,222	-	2,16,34,222
105- Discretionary Grant by Ministers	4,48,385	2	4,48,385

Heads	Act	tuals for 2003-2004	
	Non-Plan	Plan	Total
(1)	(2)	(3)	(4)
	Rs.	Rs.	Rs.
EXPENDITURE HEADS-			
(Revenue Account)(Contd.)			
A- GENERAL SERVICES-			
(Contd.)			
(a) Organs of State-(Contd.)			
2013- Council of Ministers- (Concld.)			
108- Tour Expenses	5,86,075		5,86,075
Total-2013	2,26,68,682	<u> </u>	2,26,68,682
2014- Administration of Justice-			
102- High Courts	4,19,71,201	-	
	5,58,14,055	7 <u>=</u>	9,77,85,256
103- Special Courts	37,411	· ·	37,411
105- Civil and Session Courts	20,02,36,684		20,02,36,684
106- Small Causes Courts	4,85,369	-	4,85,369
108- Criminal Courts	4,85,000	-	4,85,000
114- Legal Advisors and Counsels	1,94,19,871	-	1,94,19,871
116- State Adminstrative Tribunal	69,94,968	-	69,94,968
Total-2014	26,96,30,504		
	5,58,14,055		32,54,44,559
2015- Elections-			
101- Election Commission	19,74,937	-	19,74,937
102- Electoral Officers	1,91,40,925	-	1,91,40,925
103- Preparation and Printing of			
Electoral Rolls	56,05,496	-	56,05,496
104- Charges for Conduct of			
Elections to Lok Sabha and			
State/ Union Territory			
Legislative Assembly	-	17,575	17,575
105- Charges for Conduct of Election			
to Parliament	2,59,94,375	4,72,469	2,64,66,844

^{*} Includes Rs.92,21,732 as Grants-in-aid paid to State Legal Service Authority /Bar Associations.

Heads	Act	uals for 2003-2004	
	Non-Plan	Plan	Total
(1)	(2)	(3)	(4)
5.0	Rs.	Rs.	Rs.
EXPENDITURE HEADS-			
(Revenue Account)(Contd.)			
A- GENERAL SERVICES-			
(Contd.)			
(a) Organs of State-(Concld.)			
2015- Elections- (Concld.)			
106- Charges for Conduct of			
Elections to State/Union			
Territory Legislature	1,57,64,972	/	1,57,64,972
800- Other Expenditure	72,624	28	72,624
Total-2015	6,85,53,329	4,90,044	6,90,43,373
Total-(a)-Organs of State	45,26,92,612		
(1)	7,75,00,093	4,90,044	53,06,82,749
(b) Fiscal Services-			
(ii) Collection of Taxes on			
Property and Capital			
Transactions-			
2029- Land Revenue-			
001- Direction and Administration	3,05,036	-	3,05,036
101- Collection Charges	19,16,48,965	-	19,16,48,965
103- Land Records	1,53,96,747	- 1	1,53,96,747
104- Management of Government			
Estates	1,06,63,463	-	1,06,63,463
800- Other Expenditure	72,77,768	*	72,77,768
Total-2029	22,52,91,979	-	22,52,91,979
2030- Stamps and Registration-			
01 Ct I. I'-'-1			
01- Stamps-Judicial-			
001- Stamps-Judicial- 001- Direction and Administration	1,12,13,969	_	1,12,13,969
	1,12,13,969 76,68,090	<u> </u>	
001- Direction and Administration			76,68,090
001- Direction and Administration 101- Cost of Stamps	76,68,090	<u>-</u>	76,68,090
001- Direction and Administration 101- Cost of Stamps	76,68,090		76,68,090 1,88,82,059 31,69,518
001- Direction and Administration 101- Cost of Stamps Total-01 02- Stamps Non-Judicial-	76,68,090 1,88,82,059	- - - -	1,12,13,969 76,68,090 1,88,82,059 31,69,518 10,53,222 42,22,740

Heads	Actuals for 2003-2004		
	Non-Plan	Plan	Total
(1)	(2)	(3)	(4)
	Rs.	Rs.	Rs.
EXPENDITURE HEADS-			
(Revenue Account)(Contd.)			
A- GENERAL SERVICES-			
(Contd.)			
(b) Fiscal Services-(Contd)			
(ii) Collection of Taxes on			
Property and Capital			
Transactions-(Concld.)			
2030- Stamps and Registration-			
(Concld.)			
03- Registration-			
001- Direction and Administration	4,76,802	1 *	4,76,802
Total-03	4,76,802		4,76,802
Total-2030 _	2,35,81,601		2,35,81,601
2035- Collection of other Taxes on	,		
Property and Capital			
Transactions-			
101- Taxes on Immovable Property			
other than Agricultural Land	20,68,880	53,751	21,22,631
Total-2035 _	20,68,880	53,751	21,22,631
Total - (ii) - Collection of Taxes on			
Property and Capital Transactions _	25,09,42,460	53,751	25,09,96,211
(iii) Collection of Taxes on			
Commodities and Services-			
2039- State Excise-			
001- Direction and Administration	7,27,06,770	*	7,27,06,770
102- Purchase of Opium etc.	16,000	=	16,000
104- Purchase of Liquor and Spirits	3,56,40,986		3,56,40,986
800- Other Expenditure	1,17,69,006		1,17,69,000
Total-2039	12,01,32,762		12,01,32,762
2040- Sales Tax-			
001- Direction and Administration	57,23,085		57,23,08
101- Collection Charges	9,93,17,586	2	9,93,17,58
800- Other Expenditure	9,65,380	-	9,65,380
Total-2040	10,60,06,051		10,60,06,05

Heads	Actua	als for 2003-2004	4
	Non-Plan	Plan	Total
(1)	(2)	(3)	(4)
91 114	Rs.	Rs.	Rs.
EXPENDITURE HEADS-			
(Revenue Account)(Contd.)			
A- GENERAL SERVICES-			
(Contd.)			
(b) Fiscal Services-(Concld.)			
(iii) Collection of Taxes on			
Commodities and Services-			
(Concld.)			
2041- Taxes on Vehicles-			
001- Direction and Administration	97,44,178	-	97,44,178
101- Collection Charges	1,32,66,522	5	1,32,66,522
Total-2041	2,30,10,700	4	2,30,10,700
2045- Other Taxes and Duties on			
Commodities and Services-			
101- Collection Charges-			
Entertainment Tax	50,98,848	-	50,98,848
104- Collection Charges-Taxes on			
Goods and Passengers	23,40,769	-	23,40,769
Total-2045	74,39,617	-	74,39,617
Total-(iii)-Collection of Taxes on		***	
Commodities and Services	25,65,89,130	-	25,65,89,130
(iv) Other Fiscal Services-			
2047- Other Fiscal Services-		1	
103- Promotion of Small Savings	5,15,117	10,530	5,25,647
Total-2047	5,15,117	10,530	5,25,647
Total-(iv)-Other Fiscal Services	5,15,117	10,530	5,25,647
Total-(b)-Fiscal Services	50,80,46,707	64,281	50,81,10,988
(c) Interest Payments and			
Servicing of Debt-			
2049- Interest Payments-			
01- Interest on Internal Debt-			
101- Interest on Market Loans	5,51,64,24,964	-)	5,51,64,24,964
200- Interest on other Internal Debts	86,29,99,122		86,29,99,122
Total-01	6,37,94,24,086	-	6,37,94,24,086

Heads	Volusia for 2001-2004	A)	Actuals for 2003-2004	- Florida
	Plan	Non-Plan	Plan	Total
(4-) (1)	(3)	(2)	(3)	(4)
Rs.		Rs.	Rs.	Rs.
EXPENDITURE	HEADS-		HEADS-	
(Revenue Accou	nt)(Contd.)			ечение Ассоин
A- GENERA	L SERVICES-		SERVICES-	A- GENERAL
(Contd.)				
(c) Interest P	ayments and			(d) Administra
Servicing	of Debt-(Concld.)			
	yments-(Concld.)	14K 62 K7 81U	Service	O2- State Public
03- Interest on	Small Savings	- 45 69 65 A 10		Commission
Provident	Fund etc-	2.21.03.021 2.22.89.68.3.13	Total-2051	
104- Interest on	State Provident	Let's above a switter	General Services-	
Funds		2,08,12,93,275	*	2,08,12,93,275
107- Interest on	Trust and	10606/2/6/8/2/6/8		OF THE STATE OF
Endowmer		7,00,000	- Total=2052	7,00,000
	Insurance and	16/46/00/82/529)53- District Ada
Pension Fu	CONTRACTOR OF THE PROPERTY OF	15,61,98,314	apprehiments	15,61,98,314
13 Jalisa 2800	Total-03	2,23,81,91,589		2,23,81,91,589
	Loans and Advances	903, 18.985El 44		194 Que Estab
from Cent	ral Government	123/04/04/2010		OF Commissio
en 23.53843.086 x	aliture	1.93.420	Total-2053	
	Loans for Non-Plan	15 35 54 580	-14.74.897	2 71 71 20 404
Schemes	nd Printing	2,71,71,29,499		2,71,71,29,499
	Ways and Means	72 22 26 021	6.47.137 -000	Administra
Advances	D 1004 05 I	73,23,26,031	han ataiwan A To	73,23,26,031
Section 1 and the second section of the second section 1	Pre-1984-85 Loans	32,62,09,994	of Accounts and	
Total-04	01 011 -	3,77,56,65,524	stablishment	3,77,56,65,524
GARRY LIBORRELINGS INTO	Other Obligations	66902611		6,68,02,611
701- Miscellane	1 1/13/14/SIPS	6,68,02,611	3,58,067 Suniba	
ASIL (OSEF APPorin	Total-60		2054_2054_	12,46,00,83,810
Tatal (a) I	Total-2049	12,46,00,83,810	19571.466	12,40,00,03,010
DOA" MIDTE ALOL	Servicing of Debt	12,46,00,83,810	nd Administration	12,46,00.83.810
10 5 4 14 5 6 16 August 19 6 19 6 19 6 19 6 19 6 19 6 19 6 19		63.4.6/14		
		753,349,92,479		mortenuted Solo

Heads	= 10002=2001 = 1 dimi-	Actuals for 2003-2004			
nto T	rur (r)	Non-Pla	n Plan	Total	
(4) (1)		(2)	(3)	(4)	
Rs.	25	Rs	Rs.	Rs.	
EXPENDITURE	HEADS-		VD2-	YPENDITURE HE	
(Revenue Accoun	nt)(Contd.)			(evenue Account)	
A- GENERAI	L SERVICES-			A- GENERAL SE	
(Contd.)					
(d) Administra	ative Services-			(d) Administrative	
(Contd.)					
2059- Public Wor	ks- (Concld.)				
01- Office Buil	ding-(Concld.)				
103- Furnishings	3	27,49		27,496	
799- Suspense		1,11,07	8 Personnel 8	1,11,078	
800- Other Expe	nditure	6,96,95	7 1,09,563	8,06,520	
2,00,21,871	Total 01	11,90,02	5 1,18,633	13,08,658	
60- Buildings-	20,61,471			(man2 forestell ST1)	
053- Maintenance	ce and Repairs	1,33,82	8 1,20,188	2,54,016	
103- Furnishings	3	12,50	Sérus Junta	12,504	
799- Suspense		8,32	1 -	8,321	
800- Other Expe	nditure	1111111111	5,22,888	5,22,888	
	Total-60	1,54,65	6,43,076	7,97,729	
80- General-					
001- Direction a	nd Administration	92,46,19,97	5 29,79,10,955	1,22,25,30,930	
003- Trainings		19,56	67,115	86,678	
004- Planning ar	nd Research		- 5,000	5,000	
053- Maintenand	ce and Repairs	54,61,29	2 2,23,205	56,84,497	
103- Furnishings	S	72,81,86	2 lo vino	72,81,862	
105- Public Wor	ks Workshop	48,31	2 464	48,776	
799- Suspense		1,65,90,15	6 19,90,901	1,85,81,057	
800- Other Expe	enses	4,13,32	6 2,67,778	6,81,104	
8 11/39 382	Total 80	95,44,34,48	6 30,04,65,418	1,25,48,99,904	
887.220	Total-2059	95,57,79,16	30,12,27,127	1,25,70,06,291	
2070- Other Adm	inistrative Services-	TITEORELL	Reng-Joseff	THE WAY THE	
003- Trainings		28,14,00		40,16,973	
104- Vigilance		5,11,13,96	2,98,949	5,14,12,911	
and the same of th	mmission of Enquiry	2,47,67,10	1 2,17,636	2,49,84,737	
106- Civil Defer	nce 1700	1,83,33,50	92,149	1,84,25,653	

Heads	Actuals for 2003-2004			
	Non-Plan	Plan	Tota	
(1)	(2)	(3)	(4)	
	Rs.	Rs.	Rs.	
EXPENDITURE HEADS-				
(Revenue Account)(Contd.)				
A- GENERAL SERVICES-				
(Contd.)				
(d) Administrative Services-				
(Concld.)				
2070- Other Administrative Services-				
(Concld.)	22.45.24.256	6.94.271	22 52 10 527	
107- Home Guards	22,45,34,256	6,84,271	22,52,18,527	
108- Fire Protection and Control114- Purchase and Maintenance of	40,24,21,641	18,63,784	40,42,85,425	
	8,55,45,525	84,47,576	9,39,93,101	
Transport 800- Other Expenditure	11,82,42,727	60,22,737	12,42,65,464	
Total-2070	92,77,72,716	1,88,30,075	94,66,02,791	
Total-(d)-Administrative Services	13,12,20,79,276	1,00,30,073	94,00,02,791	
Total-(d)-Administrative Services	1,82,66,102	32,63,35,036	13,46,66,80,414	
(e) Pensions and Miscellaneous				
2071- Pension and other Retirement				
Benefits-				
01- Civil-				
101- Superannuation and Retirement				
Allowances	3,37,96,36,518	-	3,37,96,36,518	
102- Commuted Value of Pensions	95,14,27,845	-	95,14,27,845	
103- Companionate Allowance	42,47,175		42,47,175	
104- Gratuities	1,25,85,63,859	K-8	1,25,85,63,859	
105- Family Pensions	72,64,70,386	-	72,64,70,386	
106- Pensionary Charges in respect				
of High Court Judges	2,09,789		2,09,789	
107- Contribution to Pension and				
Gratuities	29,68,751	-	29,68,751	
108- Contribution to Provident Fund				
	4,99,288		4,99,288	

^{*} Includes Rs.3,21,23,000 as Grants-in-aid paid to Institute of Management and Personnel Administration. (IMPA)

Heads	TEMENT NO. 12 (Co	ctuals for 2003-2004	1
Treads	Non-Plan	Plan	Total
(1)	(2)	(3)	(4)
(1)	Rs.	Rs.	Rs.
EXPENDITURE HEADS-	10.	10.	113.
(Revenue Account)(Contd.)			
A- GENERAL SERVICES-			
(Concld.)			
(e) Pensions and Miscellaneous			
General Services-(Concld.)			
2071- Pension and other Retirement			
Benefits- (Concld.)			
109- Pension to Employees of State			
Aided Educational Institutions	2,53,592		2,53,592
110- Pension of Employees of Local	The state of the s		
Bodies	7,57,990	-	7,57,990
111- Pensions to Legislators	1,65,61,229	-	1,65,61,229
115- Leave Encashment	42,69,81,443	/ -	42,69,81,443
200- Other Pensions	13,30,867	-	13,30,867
800- Other Expenditure	11,11,448		11,11,448
Total-2071	6,77,08,10,391	-	
	2,09,789	(#C	6,77,10,20,180
2075- Miscellaneous General Services-			
103- State Lotteries	2,84,395	/ -	2,84,395
800- Other Expenditure	2,14,348		2,14,348
Total-2075	4,98,743	-	4,98,743
Total-(e)-Pensions and	6,77,13,09,134		
Miscellaneous General	2,09,789	/ -	6,77,15,18,923
Total-A-General Services	20,85,41,27,729 12,55,60,59,794	32,68,89,361	33,73,70,76,884
B-SOCIAL SERVICES-		-	
(a) Education, Sports, Art and			
Culture-			
2202- General Education-			
01- Elementary Education-			
001- Direction and Administration	9,298	-	9,298
001- Direction and Administration	,,		

STATEMENT NO. 12 (Contd.)			
Heads	A	ctuals for 2003-2004	1
_	Non-Plan	Plan	Total
(1)	(2)	(3)	(4)
W 92	Rs.	Rs.	Rs.
EXPENDITURE HEADS-			
(Revenue Account)(Contd.)			
B-SOCIAL SERVICES-(Contd.)			
(a) Education, Sports, Art and			
Culture-(Contd.)			
2202- General Education-(Contd.)			
01- Elementary Education-(Concld.)			
101- Government Primary Schools	2,67,19,96,516	81,52,47,429	3,48,72,43,945
102- Assistance to Non-Government			
Primary Schools	2,87,773		2,87,773
104- Inspection	17,91,13,214	43,84,750	18,34,97,964
106- Teachers and Other Services	98,26,946	1,23,756	99,50,702
107- Teacher's Training	7,13,12,732	74,58,452	7,87,71,184
800- Other Expenditure	14,27,96,463	1,79,85,706	16,07,82,169
Total-01	3,07,53,42,942	84,52,29,093	3,92,05,72,035
02- Secondary Education-			
001- Direction and Administration	5,52,72,447	25,19,145	5,77,91,592
004- Research and Training	11,64,327	-	11,64,327
053- Maintenance of Buildings	-	3,49,900	3,49,900
101- Inspection	6,28,13,442	93,66,529	7,21,79,971
103- Non-Formal Education	3,03,723	45,328	3,49,051
105- Teachers Training	6,82,663	9,91,820	16,74,483
107- Scholarships	8,12,648	42,41,418	50,54,066
109- Government Secondary Schools	2,34,26,58,899	57,37,92,519	2,91,64,51,418
110- Assistance to Non-Government			
Secondary schools	3,55,10,745	68,36,741	4,23,47,486
800- Other Expenditure	94,92,401	2,86,259	97,78,660
Total-02	2,50,87,11,295	59,84,29,659	3,10,71,40,954
03- University and Higher			
Education-			
001- Direction and Administration	11,11,845	19,37,778	30,49,623
102- Assistance to Universities	2,13,67,658	-	2,13,67,658

Heads	A	Actuals for 2003-2004		
	Non-Plan	Plan	Total	
(1)	(2)	(3)	(4)	
15° (156	Rs.	Rs.	Rs.	
EXPENDITURE HEADS-				
(Revenue Account)(Contd.)				
B-SOCIAL SERVICES-(Contd.)				
(a) Education, Sports, Art and				
Culture-(Contd.)				
2202- General Education-(Concld.)				
003- University and Higher				
Education- (Concld.)				
103- Government Colleges and				
Institutes	50,55,38,290	8,13,93,359	58,69,31,649	
104- Assistance to Non-Government				
Colleges and Institutes	17,26,51,804	5,05,72,800	22,32,24,604	
105- Faculty Development				
Programme	1,46,490	8,19,60,610	8,21,07,100	
107- Scholarships	1,66,51,707	2.95,24,595	4,61,76,302	
Total-03	71,74,67,794	24,53.89,142	96,28,56,936	
004- Adult Education-				
103- Rural Functional Literacy				
Programmes	46,66,116	7.85,165	54,51,281	
Total-04	46,66,116	7,85,165	54,51,281	
80- General-				
001- Direction and Administration	6,00,000	<u> ~</u>	6,00,000	
003- Training	1,28,77,003	14,90,179	1,43,67,182	
004- Research	22,15,520	21,480	22,37,000	
800- Other Expenditure	1,56,850	6,92,964	8,49,814	
Total-80	1,58,49,373	22,04,623	1,80,53,996	
Total-2202	6,32,20,37,520	1,69,20,37,682	8,01,40,75,202	
2203- Technical Education-				
001- Direction and Administration	56,23,969	1,60,20,063	2,16,44,032	

^{*} Includes Rs.22,45,78,000, (Universities in J&K); Rs.5,97,08,200 (Non-Government Colleges); Rs.40,33,596 (Sanik Schools); Rs.8,01,20,000 (Ujala Society, Srinagar); Rs.5,00,000 (J&K Academy of Art, Culture and Languages); Rs.1,18,008 (IGNOU); Rs.1,36,424 (J&K Sports Council, Srinagar) and Rs.54,74,800 (Aided Private Institutions, Jammu Division) paid as Grants-in-aid.

STATEMENT NO. 12 (Contd.) Heads Actuals for 2003-2004 Non-Plan Plan Total (1)(4)(2)(3) Rs. Rs. Rs. EXPENDITURE HEADS-(Revenue Account)(Contd.) B-SOCIAL SERVICES-(Contd.) (a) Education, Sports, Art and Culture-(Concld.) 2203- Technical Education-(Concld.) 10,11,06,930 * 3,15,80,410 13,26,87,340 003- Training (A) 2,09,75,922 1,91,48,108 4,01,24,030 105- Polytechnics 107- Scholarships 2,547 2,547 108- Examinations 5,49,601 5,49,601 112- Engineering/Technical Colleges 20,54,179 96,47,640 1,17,01,819 and Institutions 20,67,09,369 Total-2203 13,03,13,148 7,63,96,221 2204- Sports and Youth Services-3,13,75,371 29,49,228 3,43,24,599 001- Direction and Administration 16,19,25,997 6,57,83,083 22,77,09,080 101- Physical Education 102- Youth Welfare Programmes for 1,68,85,020 38,83,903 2,07,68,923 Students 103- Students 11,76,543 3,55,028 15,31,571 104- Sports and Games 43,27,217 18,41,271 61,68,488 Total-2204 21.56.90.148 7.48,12,513 29,05,02,661 ** 2205- Art and Culture-10,39,852 1,41,735 11,81,587 001- Direction and Administration 11,57,773 11,57,773 101- Fine Art Education 102- Promotion of Art and Culture 3.05,38,660 5,64,340 3,11,03,000 # 43,09,551 8,08,424 51,17,975 103- Archaeology 13,72,617 6,21,040 19,93,657 104- Archives 3,50,97,695 51,25,372 4,02,23,067 105- Public Libraries 13,74,085 1,33,59,330 1,19,85,245 107- Museums 1,19,841 1,19,841 800- Other Expenditure 8,47,23,117 95,33,113 Total-2205 9,42,56,230 Total - (a) - Education, Sports, Art 6,75,27,63,933 1,85,27,79,529 8,60,55,43,462 and Culture

⁽A) Represents expenditure of 'Industrial Training Institutes' actually pertaining to Major Head 2230-Labour and Employment, but booked under this Head as per demand for grants. Please see footnote # at page 98 also.

^{**} Includes Rs.2,52,86,000 as Grants-in aid to J&K Sports Council.

[#] Includes Rs.3,04,80,000 as Grants-in-aid to Academy of Art & Culture and Languages.

Heads	A	ctuals for 2003-2004	1
	Non-Plan	Plan	Total
(1)	(2)	(3)	(4)
	Rs.	Rs.	Rs.
EXPENDITURE HEADS-			
(Revenue Account) (Contd.)			
B- SOCIAL SERVICES-(Contd.)			
(b) Health and Family Welfare-			
2210- Medical and Public Health-			
01- Urban Health Services-			
Allopathy-			
001- Direction and Administration	32,37,12,003	4,82,27,954	
	19,12,238	-	37,38,52,195
104- Medical Stores Depots	4,26,84,967	24,50,712	4,51,35,679
109- School Health Scheme	65,07,587	1,785	65,09,372
110- Hospitals and Dispensaries	85,87,65,576	23,09,59,302	1,08,97,24,878
200- Other Health Schemes	36,22,293	60,45,912	96,68,205
800- Other Expenditure	1,06,93,132	1,09,92,815	2,16,85,947
Total-01	1,24,59,85,558		
	19,12,238	29,86,78,480	1,54,65,76,276
02- Urban Health Services-			
Other Systems of Medicine-			
101- Ayurveda	7,41,43,853	55,97,253	7,97,41,106
102- Homeopathy	78,000	3,97,427	4,75,427
103- Unani	33,74,070	13,95,145	47,69,215
Total-02	7,75,95,923	73,89,825	8,49,85,748
03- Rural Health Services-			
Allopathy-			
101- Health Sub-Centres	8,45,02,364	22,38,27,557	30,83,29,921
102- Subsidiary Health Centres	44,41,916	5,24,332	49,66,248
103- Primary Health Centres	16,85,65,990	31,67,19,360	48,52,85,350
104- Community Health Centres	27,410	_	27,410
110- Hospitals and Dispensaries	8,61,74,265	8,15,27,807	16,77,02,072
Total-03	34,37,11,945	62,25,99,056	96,63,11,001
05- Medical Education, Training			
and Research-			
101- Ayurveda	1,49,875		1,49,875
105- Allopathy	67,44,33,777	4,20,53,383	71,64,87,160
200- Other Systems	8,72,440		8,72,440
Total-05	67,54,56,092	4,20,53,383	71,75,09,475

Heads	A	Actuals for 2003-2004	
_	Non-Plan	Plan	Total
(1)	(2)	(3)	(4)
	Rs.	Rs.	Rs.
EXPENDITURE HEADS-			
(Revenue Account) (Contd.)			
B- SOCIAL SERVICES-(Contd.)			
(b) Health and Family Welfare-			
(Contd.)			
2210- Medical and Public Health-			
(Concld.)			
06- Public Health-			
001- Direction and Administration	17,367		17,367
003- Trainings	47,590	*	47,590
101- Prevention and Control of			
Diseases	9,94,51,334	54,23,142	10,48,74,476
102- Prevention of Food Adulteration	25,75,606	2,11,715	27,87,321
104- Drug Control	1,78,10,220	72,65,516	2,50,75,736
106- Manufacture of Sera/ Vaccine	1,62,591	2,05,052	3,67,643
107- Public Health Laboratories	11,28,88,935	2,34,53,058	13,63,41,993
112- Public Health Education	2,15,54,725	23,51,549	2,39,06,274
800- Other Expenditure	92,51,238	4,46,95,603	5,39,46,841
Total-06	26,37,59,606	8,36,05,635	34,73,65,241
80- General-			
004- Health Statistics & Evaluations	11,10,916	4,70,760	15,81,676
800- Other Expenditure	3324611	24,00,000	57,24,611
Total-80 _	44,35,527	28,70,760	73,06,287
Total-2210	2,61,09,44,651		
_	19,12,238	1,05,71,97,139	3,67,00,54,028
2211- Family Welfare-			
001- Direction and Administration		3,22,19,232	3,22,19,232
003- Training and Research	-	33,84,815	33,84,815
004- Research and Evaluation		71,31,045	71,31,045
101- Rural Family Welfare Services		15,94,17,971	15,94,17,971
102- Urban Family Welfare Services	-	28,90,946	28,90,946

^{*} Includes Rs.62,02,000 as Grants-in aid paid to various Charitable Hospitals Associations and Societies etc. and Rs.1,00,000 to Indian Red Cross Society, Jammu.

Heads	Actuals for 2003-2004			
_	Non-Plan	Plan	Total	
(1)	(2)	(3)	(4)	
***	Rs.	Rs.	Rs.	
EXPENDITURE HEADS-				
(Revenue Account) (Contd.)				
B- SOCIAL SERVICES-(Contd.)				
(b) Health and Family Welfare-				
(Concld.)				
2211- Family Welfare- (Contd.)				
105- Compensation	_	8,18,574	8,18,574	
200- Other Services and Supplies		1,24,20,404	1,24,20,404	
Total-2211	-	21,82,82,987	21,82,82,987	
Total-(b)-Health and Family	2,61,09,44,651			
Welfare	19,12,238	1,27,54,80,126	3,88,83,37,015	
(c) Water Supply, Sanitation,				
Housing and Urban				
Development-				
2215- Water Supply and Sanitation-				
01- Water Supply-				
001- Direction and Administration	1,50,78,13,259	31,90,95,285	1,82,69,08,544	
004- Research	17,316	-	17,316	
005- Survey and Investigation	98,37,255	1,28,840	99,66,095	
052- Machinery and Equipment	13,61,964	54,43,522	68,05,486	
101- Urban Water Supply				
Programmes	2,84,55,312	3,62,937	2,88,18,249	
102- Rural Water Supply				
Programmes	37,96,99,575	19,05,515	38,16,05,090	
191- Assistance to Local Bodies,				
Municipalities etc.	1,68,500	-	1,68,500	
799- Suspense	(-)64,12,642	(-)14,40,237	(-)78,52,879	
Total-01 _	1,92,09,40,539	32,54,95,862	2,24,64,36,401	
02- Sewerage and Sanitation-			00.46.066	
001- Direction and Administration	6,08,380	82,37,686	88,46,066	
004- Research	1,46,566		1,46,566	
052- Machinery and Equipment	7,29,734	-	7,29,734	
105- Sanitation Services	44,770	25 200	44,770	
107- Sewerage Services	4.04.000	35,280	35,280	
799- Suspense	4,94,890	(-)25,000	4,69,890	
* Includes Re 6.68 000 as Grants in aid pai	20,24,340	82,47,966	1,02,72,306	

^{*} Includes Rs.6,68,000 as Grants-in-aid paid to Indian Red Cross Society J&K.

	EMENT NO. 12 (Co		
Heads	*** *** *** *** *** *** *** *** *** **		
	Non-Plan	Plan	Total
(1)	(2)	(3)	(4)
	Rs.	Rs.	Rs.
EXPENDITURE HEADS-			
(Revenue Account) (Contd.)			
B- SOCIAL SERVICES-(Contd.)			
(c) Water Supply, Sanitation,			
Housing and Urban			
Development-(Contd.)			
2215- Water Supply and Sanitation-			
(Concld.)			
80- General-			
800- Other Expenditure	12,49,837	3,62,937	16,12,774
Total -80	12,49,837	3,62,937	16,12,774
Total-2215	1,92,42,14,716	33,41,06,765	2,25,83,21,481
2216- Housing-			
01- Government Residential			
Buildings-			
106- General Pool Accomodation	4,82,18,610	2,23,769	4,84,42,379
700- Other Housing	16,72,24,115	20,81,191	16,93,05,306
800- Other Expenditure	44,96,870	-	44,96,870
Total-01	21,99,39,595	23,04,960	22,22,44,555
02- Urban Housing		39/2	
800- Other Expenditure	35,79,608	-	35,79,608
Total-02	35,79,608		35,79,608
03- Rural Housing			
103- Assistance to Housing Boards	5,31,636	68,550	6,00,186
104- Housing Co-operatives	88,183	25,990	1,14,173
800- Other Expenditure	10,14,262	12,76,368	22,90,630
Total-03	16,34,081	13,70,908	30,04,989

Heads	Actuals for 2003-2004			
	Non-Plan	Plan	Total	
(1)	(2)	(3)	(4)	
	Rs.	Rs.	Rs.	
EXPENDITURE HEADS-				
(Revenue Account) (Contd.)				
B- SOCIAL SERVICES-(Contd.)				
(c) Water Supply, Sanitation,				
Housing and Urban				
Development-(Contd.)				
2216- Housing- (Concld.)				
80- General-				
001- Direction and Administration	1,35,61,029	-	1,35,61,029	
800- Other Expenditure	52,73,377	7,47,064	60,20,441	
Total-80	1,88,34,406	7,47,064	1,95,81,470	
Total-2216	24,39,87,690	44,22,932	24,84,10,622	
2217- Urban Development-			No	
01- State Capital Development-				
053- Maintenance and Repairs	18,94,402	-	18,94,402	
Total-01	18,94,402		18,94,402	
03- Integrated Development of				
Small and Medium Towns-				
001- Direction and Administration	5,31,67,698	1,34,23,022	6,65,90,720	
053- Maintenance and Repairs	2,880	₩.	2,880	
191- Assistance to Local Bodies,				
Corporations, Urban				
Development Authorities, Town	*			
Improvement Boards, etc.	12,77,88,826	3,30,87,141	16,08,75,967	
Total-03	18,09,59,404	4,65,10,163	22,74,69,567	
04- Slum Area Development				
053- Maintenance and Repairs	1,98,817	6,19,981	8,18,798	
Total-04	1,98,817	6,19,981	8,18,798	
05- Other Urban Schemes-	2/2/2012/201			
001- Direction and Administration	86,60,573		86,60,573	
052- Maintenance and Equipment	6,36,471		6,36,471	
053- Maintenance and Repairs	66,14,795	25,39,525	91,54,320	

Heads	Actuals for 2003-2004			
	Non-Plan	Plan	Total	
(1)	(2)	(3)	(4)	
	Rs.	Rs.	Rs.	
EXPENDITURE HEADS-				
(Revenue Account) (Contd.)				
B- SOCIAL SERVICES-(Contd.)				
(c) Water Supply, Sanitation,				
Housing and Urban				
Development-(Concld.)				
2217- Urban Development- (Concld.)				
05- Other Urban Schemes-				
(Concld.)				
191- Assistance to Local Bodies,				
Corporations, Urban				
Development Authorities, Town				
Improvement Boards, etc.	45,51,92,783	6,15,58,195	51,67,50,978	
800- Other Expenditure	2,27,32,485	1,29,27,924	3,56,60,409	
Total-05	49,38,37,107	7,70,25,644	57,08,62,751	
80- General-				
001- Direction and Administration	4,92,06,615	30,196	4,92,36,811	
800- Other Expenditure	1,08,785	15,198	1,23,983	
Total-08	4,93,15,400	45,394	4,93,60,794	
Total-2217	72,62,05,130	12,42,01,182	85,04,06,312	
Total-(c)- Water Supply, Sanitation,				
Housing and Urban Development	2,89,44,07,536	46,27,30,879	3,35,71,38,415	
(d) Information and Broadcasting				
2220- Information and Publicity-				
60- Others-				
001- Direction and Administration	2,71,06,482	71,56,806	3,42,63,288	
003- Research and Training in Mass				
Communication	-	57,972	57,972	
101- Advertising and Visual	21,95,711	13,135	22,08,846	
102- Information Centres	3,62,19,844	7,85,289	3,70,05,133	

[#] Includes Rs.71,58,70,000 as Grants-in-aid paid to Local Bodies/ Town Area Committees etc.

Heads	Actuals for 2003-2004			
*	Non-Plan	Plan	Total	
(1)	(2)	(3)	(4)	
	Rs.	Rs.	Rs.	
EXPENDITURE HEADS-				
(Revenue Account) (Contd.)				
B- SOCIAL SERVICES-(Contd.)				
(d) Information and Broadcasting				
2220- Information and Publicity-				
(Concld.)				
60- Others-(Concld.)				
103- Press Information Services	-	29,243	29,243	
106- Field Publicity	1,73,32,696	3,34,763	1,76,67,459	
111- Community Radio and				
Television	2,53,062	-	2,53,062	
800- Other Expenditure	36,28,593	1,49,365	37,77,958	
Total-60	8,67,36,388	85,26,573	9,52,62,961	
Total-2220	8,67,36,388	85,26,573	9,52,62,961	
Total-(d)-Information and				
Broadcasting	8,67,36,388	85,26,573	9,52,62,961	
(e) Welfare of Scheduled Castes,				
Scheduled Tribes and other				
Backward Classes-				
2225- Welfare of Scheduled Castes,				
Scheduled Tribes and other				
Backward Classes-				
01- Welfare of Scheduled Castes-				
001- Direction and Administration	15,39,821	9,58,903	24,98,724	
102- Economic Development	58,500	30,99,526	31,58,026	
277- Education	36,300	9,00,446	9,00,446	
793- Special Central Assistants for	-	2,00,440	7,00,440	
Scheduled Castes Component	34,10,713	14,61,621	48,72,334	
Plan 800- Other Expenditure	66,42,959	5,30,235	71,73,194	
	1,16,51,993	69,50,731	1,86,02,724	
Total-01	1,16,51,993	09,30,731	1,80,02,72	

STATEMENT NO. 12 (Contd.) Actuals for 2003-2004 Heads Non-Plan Plan Total (4) (1)(2) (3) Rs. Rs. Rs. EXPENDITURE HEADS-(Revenue Account) (Contd.) B- SOCIAL SERVICES-(Contd.) (e) Welfare of Scheduled Castes, Scheduled Tribes and other Backward Classes-(Contd.) 2225- Welfare of Scheduled Castes. Scheduled Tribes and other Backward Classes-(Contd.) 02- Welfare of Scheduled Tribe-5.01,913 5.01.913 102- Economic Development 7,40,750 1,08,990 8,49,740 282- Health 283- Housing 9,62,133 20,94,057 30,56,190 794- Special Central Assistants for Tribal Sub Plan 15,56,063 1,41,04,239 1,56,60,302 800- Other Expenditure 14,02,416 4,69,04,952 4,83,07,368 Total-02 46,61,362 6,37,14,151 6,83,75,513 03- Welfare of Backward Classes 001- Direction and Administration 70,61,152 6,01,466 76,62,618 102- Economic Development 60,42,745 1,60,93,000 2,21,35,745 277- Education 1,16,22,785 3,57,85,033 4,74,07,818 282- Health 1,64,146 10,71,367 12,35,513 283- Housing 2,00,000 37,01,133 39,01,133 800- Other Expenditure 44,54,105 44,54,105 Total-03 2,50,90,828 6,17,06,104 8,67,96,932 80- General-

4,83,758

8,45,416

25,99,285

14,47,705

30,83,043

22,93,121

001- Direction and Administration

Nomadic Tribes

101- Welfare of Denotified and Other

Heads	Actuals for 2003-2004			
	Non-Plan	Plan	Total	
(1)	(2)	(3)	(4)	
	Rs.	Rs.	Rs.	
EXPENDITURE HEADS-				
(Revenue Account) (Contd.)				
B- SOCIAL SERVICES-(Contd.)				
(e) Welfare of Scheduled Castes,				
Scheduled Tribes and other				
Backward Classes-(Concld.)				
2225- Welfare of Scheduled Castes.				
Scheduled Tribes and other				
Backward Classes-(Concld.)				
80- General-(Concld.)				
800- Other Expenditure	70.06.844	2,74,00,098	3,44,06,942	
Total-80	83.36,018	3,14,47,088	3,97,83,106	
Total-2225	4,97,40,201	16,38,18,074	21,35,58,275 *	
Total - (e) - Welfare of Scheduled				
Castes, Scheduled Tribes and other	7.44.12.44.			
Backward Classes	4,97,40,201	16,38,18,074	21,35,58,275	
(f) Labour and Employment-				
2230- Labour-				
.001- Direction and Administration	4,38,38,676	8,43,33,483	12,81,72,159	
101- Industrial Relation	20,55,807	57,281	21,13,088	
102- Working Conditions and Safety	14,19,120	97,411	15,16,531	
103- General Labour Welfare	1,09,31,590	1,44,32,499	2,53,64,089	
115- Rural Labour	8,518	-	8,518	
800- Other expenditure	1,90,944		1,90,944	
Total-01	5,84,44,655	9,89,20,674	15,73,65,329	
2230- Employment and Service-				
02- Direction and Administration	500 (V. 200 F00)			
001- Direction and Administration	57,66,553	2,61,72,155	3,19,38,,708	
Total-02	57,66,553	2,61,72,155	3,19,38,708	
Total-2230	6,42,11,208	12,50,92,829	18,93,04,037 #	
Total - (f) - Labour and Labour Welfare	6,42,11,208	12,50,92,829	18,93,04,037	

^{*} Includes Rs.65,66,000 as assistance to Madiri-Meharban Institution, Srinagar and Social Welfare Department, Srinagar.

[#] Expenditure in respect of 'Industrial Training Institutes' has been booked under M.H 2203-Technical Education as per Demand for grants. Please see footnote(A) at page 89.

Heads	Actuals for 2003-2004			
_	Non-Plan	Plan	Total	
(1)	(2)	(3)	(4)	
	Rs.	Rs.	Rs.	
EXPENDITURE HEADS-				
(Revenue Account) (Contd.)				
B- SOCIAL SERVICES-(Contd.)				
(g) Social Welfare and Nutrition-				
2235- Social Security and Welfare-				
01- Rehabilitation-				
001 Direction and Administration	73,44,737	1,39,89,875	2,13,34,612	
200- Other Relief Measures	2,17,03,038	5,96,000	2,22,99,038	
Total-01	2,90,47,775	1,45,85,875	4,36,33,650	
02- Social Welfare-		· · · · · · · · · · · · · · · · · · ·		
001- Direction and Administration	7,86,88,724	1,69,16,724	9,56,80,448	
	75,000			
101- Welfare of Handicapped	19,49,205	30,59,415	50,08,620	
102- Child Welfare	5,91,80,707	31,20,32,671	37,12,13,378	
103- Women's Welfare	9,14,37,273	5,33,37,017	14,47,74,290	
104- Welfare of Aged, infirm and				
Destitute	44,75,86,200	12,19,40,319	56,95,26,519	
200 Other Programme	1,08,83,717	¥ **	1,08,83,717	
800- Other Expenditure	19,15,989	3,78,827	22,94,816	
Total-02	69,16,41,815	-		
	75,000	50,76,64,973	1,19,93,81,788	
60- Other Social Security and				
Welfare Programmes-				
102- Pension under Social Security				
Scheme (OAP)	78,27,491	7,90,871	86,18,362	
104- Deposit Linked Insurance		120211202121		
Scheme	5,39,921	30,000	5,69,921	

Heads	Actuals for 2003-2004			
	Non-Plan	Plan	Total	
(1)	(2)	(3)	(4)	
	Rs.	Rs.	Rs.	
EXPENDITURE HEADS-				
(Revenue Account) (Contd.)				
B- SOCIAL SERVICES-(Contd.)				
(g) Social Welfare and Nutrition-				
(Contd.)				
2235- Social Security and Welfare-				
(Concld.)				
60- Other Social Security and				
Welfare Programmes-(Concld.)				
105- Government Employees				
Insurance Schemes	86,948	-	86,948	
107- Swatantrata Sainik Samman				
Pension Scheme	1,27,94,847	-	1,27,94,847	
110- Other Insurance Scheme	95,248	2,50,000	3,45,248	
200- Other Programme	3,95,887	9,53,000	13,48,887	
800- Other expenditure	44,38,240	15,884	44,54,124	
Total-60	2,61,78,582	20,39,755	2,82,18,337	
Total-2235	74,68,68,172			
_	75,000	52,42,90,603	1,27,12,33,775	
2236- Nutrition-				
02- Distribution of Nutritious Food				
and Beverages				
800- Other Expenditure	64,19,251	1,77,07,480	2,41,26,731	
Total-02	64,19,251	1,77,07,480	2,41,26,731	
80- General				
001- Direction and Administration	13,00,957	44,35,567	57,36,524	
800- Other Expenditure	1,000	1,000	2,000	
Total-80	13,01,957	44,36,567	57,38,524	
* Includes Rs.32,16,724 paid as Grants- in-	77,21,208	2,21,44,047	2,98,65,255	

^{*} Includes Rs.32,16,724 paid as Grants- in- Aid to SKICC (Rs.10,65,579), Social Welfare (Rs.17,87,300), Zila Sainik Welfare, Jammu (Rs.3,43,545) and New Light Women's Society, Rajbagh (Rs.20,300)

STAT	EMENT NO. 12 (
Heads	Actuals for 2003-2004		
	Non-Plan	Plan	Total
(1)	(2)	(3)	(4)
	Rs.	Rs.	Rs.
EXPENDITURE HEADS-			
(Revenue Account) (Contd.)			
B- SOCIAL SERVICES-			
(Concld.)			
(g) Social Welfare and Nutrition-			
(Concld.)			
2245- Relief on Account of Natural			
Calamities-			
02- Flood Cyclones etc.			
101- Gratuitious Relief	2,99,588	·	2,99,588
Total-02	2,99,588	-	2,99,588
05- Calamity Relief Fund-			290
101- Transfer to Reserve Funds and			
Deposit Accounts - Calamity			
Relief Fund	54,83,00,000	-	54,83,00,000
Total-05	54,83,00,000	-	54,83,00,000
80- General-		·	
001- Direction and Administration	23,02,795	-	23,02,795
Total-80	23,02,795	-	23,02,795
Total-2245	55,09,02,383	-	55,09,02,383
Total - (g) - Social Welfare and	1,30,54,91,763	! !	
Nutrition	75,000	54,64,34,650	1,85,20,01,413
(h) Others-			
2250- Other Social Services-			
800- Other Expenditure	96,45,438	2,256	96,47,694
Total-2250	96,45,438	2,256	96,47,694
2251- Secretariat-Social Services-		•	
090- Secretariat	6,50,25,158	-	6,50,25,158
Total 2251	6,50,25,158	-	6,50,25,158
Total-(h)-Others	7,46,70,596	2,256	7,46,72,852
Total-B-Social Services	13,83,89,66,276 19,87,238	4,43,48,64,916	18,27,58,18,430

^{*} Includes Rs.7,00,000 as Grants-in-aid paid to Auquaf Islamia, Jammu.

Heads	Actuals for 2003-2004			
	Non-Plan	Plan	Total	
(1)	(2)	(3)	(4)	
	Rs.	Rs.	Rs.	
EXPENDITURE HEADS-				
(Revenue Account) (Contd.)	1 1 1 1 1 1 1 1 1 1			
C- ECONOMIC SERVICES-				
(a) Agriculture and Allied				
Activities-				
2401- Crop Husbandry-				
001- Direction and Administration	12,05,73,851	11,62,95,785	23,68,69,636	
103- Seeds	55,57,953	1,27,95,517	1,83,53,470	
104- Agricultural Farms	2,31,073	1,000	2,32,073	
105- Manures and Fertilizers	84,35,327	6,65,960	91,01,287	
107- Plant Protection	5,92,33,709	3,35,07,843	9,27,41,552	
108- Commercial Crops	1,46,89,440	96,59,755	2,43,49,195	
109- Extension and Farmer's	2,67,03,882	27,88,04,290	30,55,08,172	
111- Agricultural Economics and	X X X			
Statistics	11,40,787	72,77,609	84,18,396	
113- Agricultural Engineering	31,74,340	31,10,330	62,84,670	
119- Horticulture and Vegetable				
Crops	17,26,95,993	2,86,00,167	20,12,96,160	
800- Other Expenditure	89,86,643	17,48,53,195	18,38,39,838	
Total-2401	42,14,22,998	66,55,71,451	1,08,69,94,449	
2402- Soil and Water Conservation-				
001- Direction and Administration	2,29,98,124	4,13,54,983	6,43,53,107	
101- Soil Survey and Testing	87,37,611	35,62,626	1,23,00,237	
102- Soil Conservation	4,07,26,872	10,37,52,463	14,44,79,335	
103- Land Reclamation and				
Development	17,81,385	5,79,246	23,60,631	
109- Extensions and Trainings	-	10,33,688	10,33,688	
796- Tribal Area Sub- Plan		21,000	21,000	
800- Other Expenditure	10,86,860	1,37,06,251	1,47,93,111	
Total-2402	7,53,30,852	16,40,10,257	23,93,41,109	
2403- Animal Husbandry-			19 20 00 00	
001- Direction and Administration	6,04,44,319	9,98,91,975	16,03,36,294	
101- Veterinary Services and Animal			10 == == 0=0	
Health	17,73,42,645	2,02,34,227	19,75,76,872	

	STATEMENT NO. 12 (Contd.)				
Heads		ctuals for 2003-2004			
	Non-Plan	Plan	Total		
(1)	(2)	(3)	(4)		
-	Rs.	Rs.	Rs.		
EXPENDITURE HEADS-					
(Revenue Account) (Contd.)					
C- ECONOMIC SERVICES-					
(Contd.)					
(a) Agriculture and Allied					
Activities-(Contd.)					
2403- Animal Husbandry- (Concld.)					
102- Cattle and Buffalo Development	17,42,70,045	2,28,59,075	19,71,29,120		
103- Poultry Development	7,09,17,715	44,68,288	7,53,86,003		
104- Sheep and Wool Development	34,80,87,809	8,70,34,633	43,51,22,442		
106- Other Live Stock Development	11,674	2,07,582	2,19,256		
107- Fodder and Feed Development	96,24,247	27,75,624	1,23,99,871		
109- Extension and Training	36,52,962	72,791	37,25,753		
800- Other Expenditure	1,77,75,772	6,39,688	1,84,15,460		
Total-2403	86,21,27,188	23,81,83,883	1,10,03,11,071		
2405- Fisheries-					
001- Direction and Administration	13,41,10,466	1,68,70,304	15,09,80,770		
Total-2405	13,41,10,466	1,68,70,304	15,09,80,770		
2406- Forestry and Wild Life-					
01- Forestry-					
001- Direction and Administration	81,75,23,170	11,77,45,555	93,52,68,725		
003- Educations and Trainings	9,36,024	13,33,167	22,69,191		
004- Research	4,070	99,967	1,04,037		
005- Survey and Utilization of Forest		27.072	27.072		
Resources	-	27,072	27,072		
070- Communications and Buildings	38,01,117	69,49,915	1,07,51,032		
101- Forest Conservation,					
Development and Regeneration	52,02,183	9,64,555	61,66,738		
102- Social and Farm Forestry	10,613	73,17,806	73,28,419		
105- Forest Produce	8,40,05,483	34,92,504	8,74,97,987		

Heads	A	ctuals for 2003-2004	4
	Non-Plan	Plan	Total
(1)	(2)	(3)	(4)
	Rs.	Rs.	Rs.
EXPENDITURE HEADS-			
(Revenue Account) (Contd.)			
C- ECONOMIC SERVICES-			
(Contd.)			
(a) Agriculture and Allied			
Activities-(Contd.)			
2406- Forestry and Wild Life-			
01- Forestry-(Concld.)			
112- Resin and Turpentine Factories	1,28,363	4	1,28,363
800- Other Expenditure	60,31,268	37,45,33,703	38,05,64,971
Total-01	91,76,42,291	51,24,64,244	1,43,01,06,535
02- Environmental Forestry and			
Wild Life-	47.26.627	25.07.455	02.24.002
001- Direction and Administration	47,36,627	35,97,455	83,34,082
110- Wild Life Preservation	1,71,98,372	37,82,471	2,09,80,843
112- Public Gardens	7,45,76,080	7,06,83,341	14,52,59,421
800- Other Expenditure	59,264	66,34,736	66,94,000
Total-02	9,65,70,343	8,46,98,003	18,12,68,346
04- Afforestation and Ecology			
Development- 101- National Afforestation and			
Ecology Development			
Programme	2,83,734	72655	3,56,389
Total-04	2,83,734	72655	3,56,389
Total-2406	1,01,44,96,368	59,72,34,902	1,61,17,31,270
2408- Food, Storage and Warehousing-			
02- Storage and Warehousing-			
001- Direction and Administration	2,49,817	58,14,656	61,62,523
The state of the s	98,050		- 1, 2-1-20
101- Rural Godowns Programme	4,000		4,000
			A STATE OF THE STA

Heads	Actuals for 2003-2004			
_	Non-Plan	Plan	Total	
(1)	(2)	(3)	(4)	
****	Rs.	Rs.	Rs.	
EXPENDITURE HEADS-				
(Revenue Account) (Contd.)				
C- ECONOMIC SERVICES-				
(Contd.)				
(a) Agriculture and Allied			(F)	
Activities-(Contd.)				
2408- Food, Storage and Warehousing-				
(Concld.)				
02- Storage and Warehousing-				
(Concld.)				
800- Other Expenditure	2,28,064	42,05,419	44,33,483	
Total-02	4,81,881			
	98,050	1,00,20,075	1,06,00,006	
Total-2408	4,81,881			
	98,050	1,00,20,075	1,06,00,006	
2415- Agricultural Research and	7.3			
Education-				
01- Crop Husbandry-				
004- Research	3,16,77,478	1,00,33,856	4,17,11,334	
Total-01	3,16,77,478	1,00,33,856	4,17,11,334	
80- General-				
120- Assistance to other Institutions	9,73,02,000	24,53,25,000	34,26,27,000	
Total-80	9,73,02,000	24,53,25,000	34,26,27,000	
Total-2415	12,89,79,478	25,53,58,856	38,43,38,334	
2425- Co-operation				
001- Direction and Administration	7,68,60,608	1,12,61,946	8,81,22,554	
101- Audit of Co-operatives	1,39,16,543	14,62,160	1,53,78,703	
800- Other Expenditure		1,87,000	1,87,000	
Total-2425	9,07,77,151	1,29,11,106	10,36,88,257	
2435- Other Agricultural Programmes-				
01- Marketing and Quality Control-				
101- Marketing Facilities	2,24,73,582	8,56,408	2,33,29,990	
* Includes Rs.22,41,13,000 and Rs.13,76,62		NEW WINDSHIP CONTROLS		

^{*} Includes Rs.22,41,13,000 and Rs.13,76,62,000 paid as Grants-in-aid to Sher-i-Kashmir University of Agricultural, Sciences and Technology (SKUAST) Kashmir /Jammu respectively.

Heads	Actuals for 2003-2004			
	Non-Plan	Plan	Total	
(1)	(2)	(3)	(4)	
	Rs.	Rs.	Rs.	
EXPENDITURE HEADS-				
(Revenue Account) (Contd.)				
C- ECONOMIC SERVICES-				
(Contd.)				
(a) Agriculture and Allied				
Activities-(Concld.)				
2435- Other Agricultural Programmes-				
(Concld)				
01- Marketing and Quality Control-				
(Concld.)				
102- Grading and Quality Control				
Facilities	93,53,120	10,61,522	1,04,14,642	
800- Other Expenditure	51,40,441	7,21,674	58,62,115	
Total-2435	3,69,67,143	26,39,604	3,96,06,747	
Total - (a) - Agriculture and Allied				
Activities	2,76,46,93,525			
_	98,050	1,96,28,00,438	4,72,75,92,013	
(b) Rural Development-				
2501- Special Programmes for Rural				
Development-				
01- Integrated Rural Development				
Programme-				
800- Other Expenditure	2,97,354	3,53,15,782	3,56,13,136	
Total-01 _	2,97,354	3,53,15,782	3,56,13,136	
02- Drought Prone Areas				
Development Programme		2 24 00 425	2 24 00 425	
800- Other Expenditure		3,24,88,425	3,24,88,425	
Total-02	2,97,354	3,24,88,425 6,78,04,207	3,24,88,425 6,81,01,561	
* Includes Rs.10.00.000 as Grants-in-aid p	AND SECTION ASSESSED.	Charles Constitution of Manager (177)	CONTRACTOR OF THE PROPERTY OF	

^{*} Includes Rs.10,00,000 as Grants-in-aid paid to J&K Horticulture Produce, Marketing and Processing Corporation Limited.

Heads	FEMENT NO. 12 (Contd.) Actuals for 2003-2004			
	Non-Plan	Plan	Total	
(1)	(2)	(3)	(4)	
	Rs.	Rs.	Rs.	
EXPENDITURE HEADS-				
(Revenue Account) (Contd.)				
C- ECONOMIC SERVICES-				
(Contd.)				
(b) Rural Development- (Contd.)				
2506- Land Reforms-				
102- Consolidation of Holdings	1,30,77,969	1,44,90,813	2,75,68,782	
800- Other Expenditure	13,46,76,828	6,27,67,954	19,74,44,782	
Total-2506	14,77,54,797	7,72,58,767	22,50,13,564	
2515- Other Rural Development				
Programme-				
001- Direction and Administration	4,40,40,633	1,69,61,057		
	10,37,050	-	6,20,38,740	
004- Research	3,65,794		3,65,794	
101- Panchayat Raj	16,99,505	70,45,916	87,45,421	
102- Community Development	27,63,60,722	22,14,47,410	49,78,08,132	
800- Other Expenditure	5,41,72,029	2,32,77,492	7,74,49,521	
Total-2515	37,66,38,683	26,87,31,875	64,64,07,608	
_	10,37,050			
Total - (b) - Rural Development	52,46,90,834	41,37,94,849	93,95,22,733	
-	10,37,050			
(c) Special Areas Programmes-				
2575- Other Special Areas				
Programmes-				
02- Backward Areas-				
253- District Administration	5,88,38,422	1,19,07,323	7,07,45,745	
255- Police	2,03,17,023	5,22,169	2,08,39,192	
258- Stationery Depot	3,55,107	47,593	4,02,700	
259- Public Works	4,09,81,453	1,05,89,903	5,15,71,356	
277- Education	16,56,55,402	5,33,94,795	21,90,50,197	
278- Art and Culture	2,49,711	38,285	2,87,996	
280- Medical	5,00,72,897	2,71,58,067	7,72,30,964	
281- Family Welfare	9,67,773	1,31,925	10,99,698	
282- Public Health	1,51,68,790	41,84,375	1,93,53,165	
285- Information and Publicity	26,95,560	4,09,489	31,05,049	

Heads	1		
_	Non-Plan	Actuals for 2003-2004 Non-Plan Plan	
(1)	(2)	(3)	(4)
	Rs.	Rs.	Rs.
EXPENDITURE HEADS-			
(Revenue Account) (Contd.)			
C- ECONOMIC SERVICES-			
(Contd.)			
(c) Special Areas Programmes-			
(Concld.)			
2575- Other Special Areas			
Programmes-(Concld.)		*	X
02- Backward Areas-(Concld.)			
288- Social Security and Welfare	50,09,629	50,89,189	1,00,98,818
298- Co-operation	70,02,336	8,73,926	78,76,262
304- Other General Economic			
Services	48,29,741	28,01,045	76,30,786
305- Agriculture	1,30,68,700	55,86,876	1,86,55,576
307- Soil and Water Conservation	40,27,074	14,76,281	55,03,355
309- Food, Storage and Warehousing	90,86,559	23,32,953	1,14,19,512
310- Animal Husbandry	5,06,83,167	1,42,14,170	6,48,97,337
312- Fisheries	19,62,486	8,45,701	28,08,187
3-13- Forestry and Wild Life	51,09,880	35,18,371	86,28,251
314- Community Development	1,76,17,404	70,38,718	2,46,56,122
321- Village and Small Scale			
Industries	60,50,369	56,74,648	1,17,25,017
334- Power Projects	2,21,58,137	-	2,21,58,137
339- Tourism	40,68,553	10,66,829	51,35,382
799- Suspense	15,25,744	7,50,155	22,75,899
Total 02	50,75,01,917	15,96,52,786	66,71,54,703
04- Ladakh Autonomous Hill			
Development Council-			
113- Amount Transferred to Ladakh			
Autonomous Hill Development			
Council Fund	41,65,09,000	78,85,73,725	1,20,50,82,725
800- Other Expenditure	1,10,81,798	5,01,121	1,15,82,919
Total-04	42,75,90,798	78,90,74,846	1,21,66,65,644
Total-2575	93,50,92,715	94,87,27,632	1,88,38,20,347
Total (c)Special Areas			
Programmes	93,50,92,715	94,87,27,632	1,88,38,20,347

STATE	STATEMENT NO. 12 (Contd.)				
Heads	Ac	tuals for 2003-2004			
	Non-Plan	Plan	Total		
(1)	(2)	(3)	(4)		
	Rs.	Rs.	Rs.		
EXPENDITURE HEADS-					
(Revenue Account) (Contd.)					
C- ECONOMIC SERVICES-					
(Contd.)					
(d) Irrigation and Flood Control-					
2701- Major and Medium Irrigation-					
01- Major Irrigation-Commercial-					
001- Direction and Administration	6,73,10,056	7,96,30,718	14,69,40,774		
052- Machinery and Equipment	4,75,001	-	4,75,001		
601- Ranbir Canal	60,40,452	-	60,40,452		
602- Partap Canal	23,16,901	3,49,246	26,66,147		
603- Kathua Feeder Channel	16,04,076	3 8 1	16,04,076		
605- Lethpora Lift Irrigation Scheme	2,03,409	-	2,03,409		
607- Marwal Lift Scheme	9,65,092	-	9,65,092		
609- Rajal Canal	21,18,146	3,25,820	24,43,966		
610- Ranjan Lift Scheme	25,71,517	2,566	25,74,083		
611- Ravi Canal	1,81,58,147	10,860	1,81,69,007		
612- Tawi Lift Irrigation	3,40,11,858	21,960	3,40,33,818		
617- Dudder Canal	14,64,753	-	14,64,753		
618- Pargwal Canal	6,99,644	2,11,820	9,11,464		
619- Martand Canal	61,397		61,397		
622- Awantipora Canal	59,131	-	59,131		
629- Kashtigarh Canal	8,33,527	-	8,33,527		
630- Dadi Canal	4,89,242	-	4,89,242		
799- Suspense	(-) 1,44,742	(-)19,548	(-) 1,64,290		
800- Other Expenses	1,49,942	80,828	2,30,770		
Total-01	13,93,87,549	8,06,14,270	22,00,01,819		
80- General	2/3		4		
001- Direction and Administration		17,11,338	17,11,338		
799- Suspense		(-)20,000	(-)20,000		
800- Other Expenditure	2,82,350		2,82,350		
Total-80	2,82,350	16,91,338	19,73,688		
Total-2701	13,96,69,899	8,23,05,608	22,19,75,507		

Heads	A	actuals for 2003-2004	3
	Non-Plan	Plan	Total
(1)	(2)	(3)	(4)
	Rs.	Rs.	Rs.
EXPENDITURE HEADS-			
(Revenue Account) (Contd.)			
C- ECONOMIC SERVICES-			
(Contd.)			
(d) Irrigation and Flood Control-			
(Contd.)			
2702- Minor Irrigation-			
01- Surface Water-			
102- Lift Irrigation Scheme	1,09,46,640	1,73,860	1,11,20,120
800- Other Expenditure	17,82,723	<u> </u>	17,82,723
Total-01	1,27,28,983	1,73,860	1,29,02,843
80- General-			
001- Direction and Administration	64,14,75,216	26,02,56,640	90,17,31,856
005- Investigation	95,196	7,29,661	8,24,857
052- Machinery and Equipment	14,815	-	14,815
799- Suspense	(-) 8,88,722	(-)3,102	(-)8,91,824
800- Other Expenditure	4,23,52,004	18,38,463	4,41,90,467
Total-80	68,30,48,509	26,28,21,662	94,58,70,171
Total-2702	69,57,77,492	26,29,95,522	95,87,73,014
2705- Command Area Development-			
602- Command Areas Kashmir	30,58,737	3,61,16,306	3,91,75,043
603- Command Areas Jammu	4,33,04,154	4,88,76,119	9,21,80,273
800- Other Expenditure	-	4,11,027	4,11,027
Total-2705	4,63,62,891	8,54,03,452	13,17,66,343
2711- Flood Control and Drainage-			
01- Flood Control-			
001- Direction and Administration	15,18,08,816	11,68,85,682	26,86,94,498
052- Machinery and Equipment	8,37,953	•	8,37,953
103- Civil Works	67,62,424	*	67,62,424
799- Suspense	(-) 4,59,508		(-) 4,59,508
800- Other Expenditure	8,81,710	2,58,278	11,39,988
Total-01	15,98,31,395	11,71,43,960	27,69,75,355
03- Drainage			
001- Direction and Administration	-	5,762	5,762

STATEMENT NO. 12 (Contd.)					
Heads	A	ctuals for 2003-200	4		
	Non-Plan	Plan	Total		
(1)	(2)	(3)	(4)		
	Rs.	Rs.	Rs.		
EXPENDITURE HEADS-					
(Revenue Account) (Contd.)					
C- ECONOMIC SERVICES-					
(Contd.)					
(d) Irrigation and Flood Control-					
(Concld.)					
2711- Flood Control and Drainage-					
(Concld.)					
03- Drainage-(Concld.)					
103- Civil Works	19,16,952	-	19,16,952		
799- Suspense	(-) 2,563 ·		(-) 2,563		
Total- 03	19,14,389	5,762	19,20,151		
Total- 2711	16,17,45,784	11,71,49,722	27,88,95,506		
Total(d) Irrigation and Flood		200	107 E 160		
Control _	1,04,35,56,066	54,78,54,304	1,59,14,10,370		
(e) Energy-					
2801- Power-					
01- Hydel Generation-					
101- Purchase of Power	10,80,00,99,778	-	10,80,00,99,778		
800- Other Expenditure	7,33,840	-	7,33,840		
Total-01	10,80,00,99,778				
	7,33,840	-	10,80,08,33,618		
02- Thermal Power Generation-					
001- Direction and Administration	4,25,321	-	4,25,321		
601- Sub Transmission Division-IV-					
Kalakote	32,53,833		32,53,833		
Total-02	36,79,154	-	36,79,154		
04- Diesel/Gas Power Generation-					
609- Load-Dispatch MT Jammu	25,00,00,000	-	25,00,00,000		
Total- 04	25,00,00,000		25,00,00,000		
05- Transmission and Distribution-	7.5				
001- Direction and Administration	66,01,642	-	66,01,642		
052- Machinery and Equipment	49,818	-	49,818		

Heads	A	Actuals for 2003-2004	
-	Non-Plan	Plan	Total
(1)	(2)	(3)	(4)
(a) 40	Rs.	Rs.	Rs.
EXPENDITURE HEADS-			
(Revenue Account) (Contd.)			
C- ECONOMIC SERVICES-			
(Contd.)			
(e) Energy-(Contd.)			
2801- Power-(Contd.)			
05- Transmission and Distribution-			
(Concld.)			
602- Transmission Line, Sopore	1,67,47,960	-	1,67,47,960
603- Transmission Line, Bemina,			
Srinagar	2,67,81,360	<u> </u>	2,67,81,360
604- Transmission Line, Janipur	3,02,93,946	_	3,02,93,946
605- Transmission Line, Gladni	2,11,48,860	-	2,11,48,860
606- Transmission Line, Udhampur	2,72,07,590	-	2,72,07,590
607- Transmission Line, Pampore	1,64,50,084		1,64,50,084
608- Transmission Line Batote	22,79,830	-	22,79,830
609- Load Despatch MT, Division,			
Jammu	72,78,760	¥	72,78,760
610- Load Despatch MT, Division,			
Srinagar	89,05,552		89,05,552
799- Suspense	31,83,90,986		31,83,90,986
800- Other Expenditure	27,05,238	-	27,05,238
Total-05	48,48,41,626	_	48,48,41,626
06- Rural Electrification-			
001- Direction and Administration	16,36,76,001		16,36,76,001
052- Machinery and Equipment	48,462	•	48,462
611- Rural Electrification, Jammu	18,38,69,958	~	18,38,69,958
612- Rural Electrification, Kathua	5,26,23,697	·	5,26,23,697
613- Rural Electrification, Poonch	2,26,39,429		2,26,39,429
614- Rural Electrification, Rajouri	4,00,22,934	-	4,00,22,934
615- Rural Electrification, Udhampur	5,15,45,361	385	5,15,45,361
616- Rural Electrification, Batote	2,27,35,475	=	2,27,35,475
617- Rural Electrification, Doda	4,10,97,110	-	4,10,97,110

Heads	THE PERSON	Actuals for 200	03-2004	1
4 (00° of (00° vill) (00° v	Non-Plan		Plan	Total
(1)	(2)		(3)	(4)
724 77	Rs.		Rs.	Rs.
EXPENDITURE HEADS-	V			
(Revenue Account) (Contd.)				H DRIFTED FOR
C- ECONOMIC SERVICES-				(introd marred
(Contd.)				
(e) Energy-(Contd.)				
2801- Power-(Contd.)				
06- Rural Electrification-(Concld.)				
618- Rural Electrification, Srinagar	21,67,41,813			21,67,41,813
619- Rural Electrification, Anantnag	4,06,69,551		17 P.	4,06,69,551
620- Rural Electrification,				Harris Land
Awantipora	16,83,689		-	16,83,689
621- Rural Electrification, Pulwama	3,47,01,406		-	3,47,01,406
622- Rural Electrification,				
Baramulla	4,14,76,233			4,14,76,233
623- Rural Electrification, Budgam	4,72,62,447		mar all	4,72,62,447
624- Rural Electrification, Handwara	3,74,61,984		-	3,74,61,984
625- Rural Electrification, Kulgam	2,70,03,577		-	2,70,03,577
626- Rural Electrification, Sumbal	3,01,17,247		-	3,01,17,247
627- Rural Electrification, Sopore	4,61,98,896			4,61,98,896
628- Rural Electrification, Bijbehara	2,98,48,218			2,98,48,218
629- Rural Electrification, Ganderbal	2,44,81,362			2,44,81,362
630- Rural Electrification, Vijaypur	57,73,753		-	57,73,753
631- Commercial PDD Srinagar	24,83,352		- 10	24,83,352
632- Commercial PDD Jammu	32,05,805		_	32,05,805
799- Suspense	(-) 33,42,49,420		-	(-) 33,42,49,420
800- Other Expenditure-	5,09,013			5,09,013
Total-06	83,36,27,353		-Hot	00.06.07.050
the after the second		end Intell		

Heads	Ad	ctuals for 2003-200	4
•	Non-Plan	Plan	Total
(1)	(2)	(3)	(4)
	Rs.	Rs.	Rs.
EXPENDITURE HEADS-			
Revenue Account) (Contd.)			
C- ECONOMIC SERVICES-			
(Contd.)			
(e) Energy-(Concld.)			
2801- Power-(Concld.)			
80- General			
001- Direction and Administration	8,293	=	8.293
800- Other Expenditure	1,80,12,80,352	<u> </u>	1,80,12,80,352
Total -80	1,80,12,88,645		1,80,12,88,645
Total-2801	14,17,35,36,556	-	
:2	7,33,840		14,17,42,70,396
Total-(e)-Energy	14,17,35,36,556		
	7,33,840	-	14,17,42,70,396
(f) Industry and Minerals-			
2851- Village and Small Industries-			
001- Direction and Administration	1,51,16,668	58,99,356	2,10,16,024
004- Research and Development	1,04,85,446	86,93,639	1,91,79,085
101- Industrial Estates	40,38,650	80,891	41,19,541
102- Small Scale Industries	3,37,35,859	8,40,33,506	11,77,69,365
103- Handloom Industries	1,45,74,377	57,45,413	2,03,19,790
104- Handicraft Industries	8,39,18,411	9,34,95,983	17,74,14,394
105- Khadi and Village Industries	48,15,452	1,94,44,000	2,42,59,452
107- Sericulture Industries	16,08,43,171	4,27,53,576	20,35,96,747
200- Other village industries	45,98,889	8,39,374	54,38,263
800- Other Expenditure		81,34,045	81,34,045
Total-2851	33,21,26,923	26,91,19,783	60,12,46,706
2852- Industries-			
80- General-			
001- Direction and Administration	17,95,84,576	19,34,288	18,15,18,864
003- Industrial Education, Research			
and Training	3,27,06,234	2,20,62,991	5,47,69,225
102- Industrial Products	-	1,87,199	1,87,199
Total-2852	21,22,90,810	2,41,84,478	23,64,75,288

^{*} Includes Rs.2,42,58,000 as Grants-in-aid paid to Khadi and Village Industry Board.

the year		Expenditure to end of the
Plan	Total	year
(3)	(4)	(5)
Rs.	Rs.	Rs
33,257	33,257	33,257
94,80,128	94,80,128	94,80,128
7,56,20,000	7,56,20,000	7,56,20,000
1,00,000	1,00,000	1,00,000
	-	2,04,96,82,905
30,94,103	30,94,103	35,04,201
31,94,103	31,94,103	2,05,32,87,106
3,35,795	3,35,795	3,35,795
-	F <u>-</u>	70,36,798
5,60,11,344	5,60,11,344	5,60,11,344
49,57,750	49,57,750	49,57,750
6,13,04,889	6,13,04,889	6,83,41,687
6,80,53,605	6,80,53,605	6,80,53,605
6,80,53,605	6,80,53,605	6,80,53,605
44,30,38,592	44,30,38,592	4,21,07,96,938
	-	1,07,15,138
		1,08,09,156
		3,09,98,843
		2,69,94,441
-		1,00,000
		7,96,17,578
44,30,38,592	44,30,38,592	4,29,04,14,516

1,02,37,273

1,70,00,000

16,22,969

1,02,37,273

1,70,00,000

16,22,969

9,52,56,140

6,39,73,589

16,11,19,641

	STATEMENT
Nature of expenditure	Expenditure during
	Non-Plan
(1)	(2)
	Rs.
B- CAPITAL ACCOUNT OF SOCIAL SERVICES-(Contd.)	
(c) Water Supply, Sanitation, Housing and Urban Development-(Contd.	.)
4215- Capital outlay on Water Supply and Sanitation- (Contd.)	
01- Water Supply- (Contd.)	
Augmentation Srinagar City Master Plan Water Supply	¥
Improvement /Augmentation of Water Supply to Jammu City unde	er
Master Plan	3 = 2
102- Rural Water Supply-	
Augmentation of Water Supply, Baramulla Town	-
Improvement of Urban Water Supply, Jammu City	-
Water Supply, Sanitation Tullamulla	~
Water Supply, Chatargul	-
Water Supply, Harwan	ו
Water Supply, Sherpathri	150
Water Supply, Jammu Kandi Area	-
Water Supply, Ampal Shapathri	-
Water Supply, Aripal Tral	-
Water Supply, Doodganga, Srinagar	-
Water Supply, Bagati Kanipora	-
Water Supply, Sonawari Zone-I	-
Water Supply, Rambirpora Dathu	-
Water Supply, Kharipora Saloora	
Water Supply, Kralpora Zomireshi	
Water Supply, Aishmuji Redwani	-
Water Supply, Sursyar	-
Water Supply, Kellar Block	
Water Supply, Basantnag	
Water Supply, Treng Turk Wangam	
Water Supply, Chrar-i-Sharief	-
Water Supply, Kilam Kankroosa	-
Water Supply, Tengzan Punipora	-
Water Supply, Augmentation Ganderbal	-
Water Supply, Karimabad	-
Water Supply, Pahloo Kilam	-
Water Supply, Rekshalmar	
Water Supply, Magam Narbal	-
Water Supply, Doodh Pathri	*

the year		Expenditure to end of the
Plan	Total	year
(3)	(4)	(5)
Rs.	Rs.	Rs.

2,10,00,669	2,10,00,669	1,07,30,88,127
39,25,500	39,25,500	1,07,33,84,900
28 00 000	28 00 000	20 24 17 600
38,00,000	38,00,000	29,34,17,699
15 40 806	15 40 900	30,18,31,552
15,49,806	15,49,806	6,86,10,251
12,99,995	12,99,995	3,34,57,543
6,49,928	6,49,928	7,37,83,246
10,00,127	10,00,127	5,62,23,361
1,26,72,705	1,26,72,705	5,21,51,314
-	-	4,37,74,744
5,83,500	5,83,500	5,32,99,612
-		7,08,46,040
-		4,94,97,463
35,36,141	35,36,141	10,25,60,801
7.2		3,15,82,210
-	-	3,88,32,237
95,41,382	95,41,382	6,52,02,849
9,22,561	9,22,561	3,03,73,795
17,98,804	17,98,804	13,48,20,988
24,99,988	24,99,988	5,92,59,177
- 1,77,700		5,62,20,010
6,57,682	6,57,682	5,29,28,179
29,99,925	29,99,925	10,31,06,244
27,77,725	27,77,723	5,08,26,068
		6,88,01,964
11,14,905	11,14,905	21,72,37,074
77,412	77,412	6,01,88,180
5 00 000	5 00 000	12,14,36,540
5,00,000	5,00,000	3,43,60,551
25,18,319	25,18,319	4,72,62,626
24,50,032	24,50,032	7,53,07,295

	STATEMENT
Nature of expenditure	Expenditure during
	Non-Plan
(1)	(2)
	Rs.
B- CAPITAL ACCOUNT OF SOCIAL SERVICES-(Contd.)	
(c) Water Supply, Sanitation, Housing and Urban Development-(Con	itd.)
4215- Capital outlay on Water Supply and Sanitation-(Contd.)	
01- Water Supply-(Contd.)	
Water Supply, Gogji Pathri	-4 (44 ¹)
Water Supply, Soibugh	Ĭ.
Water Supply, Chandiloora, Hardshoora	¥.
Water Supply, Quilmugam	-
Water Supply, Drugmulla	-
Water Supply, Mujgund Panzinara	
Water Supply, Ganeshpora Siligam	9
Water Supply, Khag	
Water Supply, Niloo Mohan Pora	
Water Supply, Panzan Vessu	-
Water Supply, Zainagir Area	-
Water Supply, Kakapora Nehama	-
Water Supply, Punjoa Surisyar	-
Water Supply, Augmentation Budgam	A
Water Supply, Chanpora Zabgul	=
Water Supply, APO Nullah	-
Water Supply, Gushi Pazipora	-
Water Supply, Shirpora Wangan Dora	-
Water Supply, Waripora Magam	-
Water Supply, B.K. Pora	
Water Supply, Chowgam Shangus	+
Water Supply, Gussi	-
Water Supply Improvement, Samba	
Water Supply, Toot	-
Water Supply, Baspora Choga	-
Water Supply Improvement, Rajouri	
Water Supply Augmentation and Extension of Udhampur Town	
Water Supply Service Improvement at Rampathri	¥
Water Supply Service, Achbal Budgam	
Water Supply Augmentation, Kupwara	-
Water Supply Pastoona, Rajpora	-
Water Supply, Sultanpora - Tangpora	-
Water Supply, Manwal Zoura	-

Total

Expenditure to end of the

year

the year

Plan

NO.13 (Contd.)

Non-Plan

(2)	(3)	(1) (4)	(5)
- Rs.	Rs.	Rs.	Rs.
		DE SOCIAL SERVICES-(C	Committee of the second
			(c) Water Supply, Sanitation,
		pine 21-nonaminac ona viddin	4215- Capital outlay on Water S
	17,71,804	17,71,804	OL. Water Supply-(Contd.)
	3,58,439		18,87,08,852
	3,36,439		7 Isdadə A. Alqqu 3,06,18,712 3 Isdadə A. Alqqu 2,97,31,346
	5.39,806	3340Bull (181)	nawbaW ylogu 6,53,93,683
	4,96,409	4,96,409	6,20,72,735
	4,90,409	4,90,409	6,28,82,977
	12,91,710	13,03,03,0	7,04,54,543
			7,96,69,906
	27,99,995	27,99,995	7,40,39,547
	15,00,000	15,00,000	6,95,25,489
			10,33,75,106
			5,05,08,675
		magani	6,65,62,073
	36,27,873	36,27,873	4,77,72,918
	7,95,614	7,95,614	3,06,59,667
	7,23,011	7,55,611	3,02,28,199
	62,230	62.230	2,98,07,846
	15,00,000		6,10,67,263
	12,00,00		8,38,72,827
	20,99,924	20,99,924	3,41,47,656
	1.48.00,924	-A. M. 155-1 162-7 IA	5,18,49,491
-	1,22,43,443		2,99,19,708
	38,13,434	38,13,434	10,45,64,073
	10,98,713		9,47,84,363
	1.61,40,087		2,81,90,971
	18,55,000	18,55,000	8,90,35,236
	77,49,832	77,49,832	11,62,00,850
100	1,85,22,230	1.8302.230	mogslilaM_vlagu12,21,93,711
	1,00,000	1,00,000	8,62,08,726
	99,910	1010,99 e oxure and less	12,47,70,679
	15,01,848	15,01,848	4,71,41,089
	oral of the	2,70.78,31,316	6,74,70,441
	of Francis Accesses 2002-0	7 Jay Kit. See High Colonia Study	6,14,40,437

STATEMENT Nature of expenditure Expenditure during Non-Plan (1) (2) Rs. B- CAPITAL ACCOUNT OF SOCIAL SERVICES-(Contd.) (c) Water Supply, Sanitation, Housing and Urban Development-(Contd.) 4215- Capital outlay on Water Supply and Sanitation-(Concld.) 02- Sewerage and Sanitation-101- Urban Sanitation Services 102- Rural Water Supply 106- Sewerage Services 800- Other Expenditure Total-02 Total-4215 4216- Capital outlay on Housing-01- Government Residential Buildings-106- General Pool Accommodation 700- Other Housing Total-01 02- Urban Housing-800- Other Expenditure Total-02 03- Rural Housing-800- Other Expenditure Total-03 80- General-001- Direction and Administration 191- Investments in Housing Corporations 201- Investments in Housing Boards 800- Other Expenditure Total-80 Total-4216 4217- Capital outlay on Urban Development-01- State Capital Development-001- Direction and Administration 050- Land 051- Construction 1912 Assistance to Local Bodies, Corporations, Urban Development Authorities, Town Improvement Boards, etc. 800- Other Expenditure Total-01

the year

Expenditure to end of the

xpenditure to end of the		initials similars and the year
year	Total	nel 9-novi Plan
(5)	(4)	(3)
Rs.	Rs.	Rs.
B- CAPITAL ACCOU	INT OF SOCIAL SERVICE	S-(Comd.)
(c) Water Supply, Sanita	tion, Housing and Urban Dev	dopment-(Concid.)
7- Capital outlay on Url	ban Development-(Concld.)	(2.50.105
62,50,185	62,50,185	62,50,185
5,68,10,261	5,68,10,261	5,68,10,261
1,08,84,44,330	0 (5 00 071	
2,65,03,971		2,65,03,971
1,17,80,08,747	11,21,86,906	11,21,86,906
22,72,21,62,931	2,82,00,18,212	2,82,00,18,212
4- Sluin Area Improver		
65,17,97,194	44,79,732	44,79,732
93,29,79,396	9,84,62,707	9,84,62,707
1,58,47,76,590	10,29,42,439	10,29,42,439
01,61,063	0121.023	10,22,12,137
3,76,91,710	prinent Schemes-	-
3,76,91,710	ac,14,204	80,14,304
52 Michinery and Equi	1,48,57,071 Inamini	1.48,39,071
4,59,755	4,59,755	4,59,755
4,59,755	4,59,755	4,59,755
0,11,09,04,977	otal-(c)-Water Supply, Sanit	ation, Housing and
1,88,72,199		rban Devglopment ne z
3,00,000		5,20,96,97,610
1,49,75,111	formation and Publicity-	-
45,50,087	45,50,087	45,50,087
3,86,97,397	45,50,087	45,50,087
1,66,16,25,452	10,79,52,281	10,79,52,281
1 17 74 068	inamoini-(b)-informati	
	of Castes, Schedeled Tribes an	
2,09,846	2,09,846	2,09,846
42,12,293	/elfare 024,20,450 Castes.	
01- Welfare of Schedul		42,12,293
	sistance for Scheduled Caste C	and sanonana
67,39,222	67,39,222	67,39,222
		The state of the s

. White the ref section is the		S	TATEMENT
Nature of expenditure			nditure during
year	lato I	Plan	Non-Plan
(5)	(1)		(2)
Rs.	A CONTRACTOR OF THE PARTY OF TH		Rs.
B- CAPITAL ACCOUNT		A STATE OF THE STA	
(e) Welfare of Scheduled Cas	tes, Scheduled Tribes an	nd other Backward	
Classes-(Concld.)			
4225- Capital outlay on Welfare		Scheduled Tribes	
and Other Backward Class			
01- Welfare of Scheduled Car	stes (Concld.)		
800- Other Expenditure			
32,337,2873		Total-01	-
02- Welfare of Scheduled Tri		12,91,24,807	
102- Economic Development	32,94,74,807		
277- Education			-
283- Housing			-
794- Special Central Assistance	e for Tribal Sub Plan		
800- Other Expenditure	24,54,617	24,54,617	-
61,21,825	61,21,825	Total-02	-
03- Welfare of Backward Cla	sses-		
102- Economic Development	86,14,964	86.14.904	-
283- Housing	1,48,59.071		12
800- Other Expenditure	13.14,639	13.14.639	-
2,47,88,674	2,47,88.674	Total-03	-
80- General-	Vinter Supply and	11.16.01.11	
796- Tribal area Sub Plan	Except anidah ang	Albert Landstone Blod	.=
800- Other Expenditure	1,29,96,37,610	3,29,96,37,670 cll mails	-
(a) thurshallon and property	The same of the sa	Total-80	14
	on and talls with	Total-4225	-
Total-(e)-Welfare of S	Scheduled Castes, Sched	uled Tribes and other	
880, FT, Txpenditure		Backward Classes	-
(g) Social Welfare and Nutrit	ion-Talkara		
4235- Capital outlay on Social S	Security and Welfare-		
01- Rehabilitation-	PERSONAL PROPERTY		
201- Other Rehabilitation Scho	emes		-
		Total-01	-
02- Social Welfare-			
101 Walfers of Handisannad			

the year		Expenditure to end of the
Plan	Total	year
(3)	(4)	(5)
Rs.	Rs.	Rs.

51,85,351	51,85,351	51,85,351
1,10,41,589	1,10,41,589	1,10,41,589
1.52.660	1.52.660	1.52.660
1,53,660	1,53,660	1,53,660
<u>~</u>)	-	61,82,954
7,03,014	7,03,014	7,03,014
27,060	27,060	27,060
45,20,853	45,20,853	45,20,853
54,04,587	54,04,587	1,15,87,541
37,03,458	37,03,458	97,97,207
3,00,000	3.00,000	3,00,000
60,08,613	60,08,613	87,09,933
1,00,12,071	1,00,12,071	1,88,07,140
92,62,310	92,62,310	92,62,310
1,13,10,449	1,13,10,449	8,46,78,499
2,05,72,759	2,05,72,759	9,39,40,809
4,70,31,006	4,70,31,006	13,53,77,079
4,70,31,006	4,70,31,006	13,53,77,079
<u> </u>	i e	21,62,827
		21,62,827
35,18,328	35,18,328	35,18,328

	STATEMENT
Nature of expenditure	Expenditure during
	Non-Plan
(1)	(2)
	Rs.
B- CAPITAL ACCOUNT OF SOCIAL SERVICES-(Contd.)	
(g) Social Welfare and Nutrition- (Contd.)	
4235- Capital outlay on Social Security and Welfare (Concld.)	
02- Social Welfare (Concld.)	
102- Child Welfare-	
Gross Expenditure	-
Deduct Receipt and Recoveries	-
Net Expenditure	
103- Women's Welfare	-
190- Investments in Public Sector and other Undertakings-	
(i) Investment in Jammu and Kashmir Scheduled Castes and Backward	
Classes Development Corporation	
(ii) Investment in Jammu and Kashmir Women's Development	
Corporation Limited	
800- Other Expenditure	*
Total-0)2
60- Other Social Security and Welfare Programmes-	
800- Other Expenditure-	
Sugar-	
Gross Expenditure	73,93,02,599
Deduct-Receipts and Recoveries	(-)50,47,49,214
Net Expenditure	23,45,53,385
Kerosene Oil-	
Gross Expenditure	2,57,41,000
Deduct-Receipts and Recoveries	(-)2,09,24,492
Net Expenditure	48,16,508
Hard Coke-	,10,200
Gross Expenditure	_
Deduct-Receipts and Recoveries	_
Net Expenditure	
Other Expenditure	
Deduct-Receipts and Recoveries	-
	VEI VEI
Net Expenditure Total-0	23,93,69,893
Total-423	
10tar-42.	35 23,93,69,893

the year		Expenditure to end of the
Plan	Total	year
(3)	(4)	(5)
Rs.	Rs.	Rs.
18,54,472	18,54,472	1,08,04,555
-	*	(-) 4,515
18,54,472	18,54,472	1,08,00,040
16,68,878	16,68,878	41,68,878
50,00,000	50,00,000	4,46,81,148
1,50,00,000	1,50,00,000	3,86,50,789
63,76,172	63,76,172	6,44,69,319
3,34,17,850	3,34,17,850	16,62,88,502
250		
	73,93,02,599	5,43,06,71,663
	(-)50,47,49,214	(-) 5,64,18,37,737
	23,45,53,385	(-)21,11,66,074
	2,57,41,000	25,48,46,797
	(-)2,09,24,492	(-) 23,04,43,502
	48,16,508	2,44,03,295
		8,20,43,110
		(-) 7,14,31,176
-		1,06,11,934
	-	37,87,931
-	-	(-)19,99,05,653
-	2₩	(-)19,61,17,722
-	23,93,69,893	(-)37,22,68,567
3,34,17,850	27,27,87,743	(-) 20,38,17,238

	STATEMENT
Nature of expenditure	Expenditure during
	Non-Plan
(1)	(2)
	Rs.
B- CAPITAL ACCOUNT OF SOCIAL SERVICES-(Concld.)	
(g) Social Welfare and Nutrition- (Concld.)	
1236- Capital outlay on Nutrition -	
02- Distribution of Nutritious Food and Beverages-	
800- Other Expenditure	-
80- General-	
800- Other Expenditure	
Total-423	6 -
Total-(g)-Social Welfare and Nutritio	n 23,93,69,893
(h) Others-	
4250- Capital outlay on other Social Services-	
191- Labour Co-operatives	
201- Labour	
800- Other Expenditure	
Total-425	0 -
Total-(h)-Other	
TOTAL B-CAPITAL ACCOUNT OF SOCIAL SERVICE	
C- CAPITAL ACCOUNT OF ECONOMIC SERVICES -	
(a) Capital Account of Agriculture and Allied Activities-	
4401- Capital outlay on Crop Husbandry-	
052- Machinery and Equipment	_
101- Farming Co-operatives	-
102- Food Grains Crops	
103- Seeds-	
Gross Expenditure	3,33,68,001
Deduct-Receipts and Recoveries	(-) 5,62,63,576
Net Expenditure	(-)2,28,95,575
104- Agricultural Farms-	(-)2,20,73,313
	8,43,06,681
Gross Expenditure	
Deduct-Receipts and Recoveries	(-) 25,67,337
Net Expenditure	8,17,39,344
105- Manures and Fertilizers-	4.70.000
Gross Expenditure	4,78,008
Deduct-Receipts and Recoveries	4.70.000
Net Expenditure	4,78,008

the year		Expenditure to end of the
Plan	Total	year
(3)	(4)	(5)
Rs.	Rs.	Rs.
•	-	6,37,083
44,95,962	44,95,962	2,57,88,018
44,95,962	44,95,962	2,64,25,101
3,79,13,812	27,72,83,705	(-)17,73,92,137
-	* =	2,27,000
4	-	70,10,944
		6,45,95,061
		7,18,33,005
	-	7,18,33,005
4,62,48,40,589	4,86,42,10,482	39,03,26,79,749
50,630	50,630	50,630
	20	11,02,000
11,100	11,100	11,100
	3,33,68,001	73,67,26,068
	(-) 5,62,63,576	(-) 83,23,24,546
	(-)2,28,95,575	(-) 9,55,98,478
	8,43,06,681	84,21,65,457
	(-) 25,67,337	(-) 36,54,59,555
	8,17,39,344	47,67,05,902
	4,78,008	43,07,22,713
		()17 17 04 057
	4,78,008	(-)17,17,94,957 25,89,27,756

^{*} Includes an expenditure of Rs. 4,68,54,461 relating to 'Zoological and Public Gardens' under Forestry and Wild Life. However, expenditure for the year 2003-04 has been booked under Major Head 4406-Capital outlay on Forestry and Wild Life. Also includes Rs. 1,76,23,600-pre-1974-75 outlays not allocated.

	STATEMENT
Nature of expenditure	Expenditure during
	Non-Plan
(1)	(2)
	Rs.
C- CAPITAL ACCOUNT OF ECONOMIC SERVICES -(Contd.)	
(a) Capital Account of Agriculture and Allied Activities- (Contd.)	
4401- Capital outlay on Crop Husbandry-(Concld.)	
107- Plant Protection-	
Gross Expenditure	1,79,48,602
Deduct-Receipts and Recoveries	(-) 5,31,993
Net Expenditure	1,74,16,609
113- Agricultural Engineering-	
Gross Expenditure	-
Deduct-Receipts and Recoveries	-
Net Expenditure	-
119- Horticulture and Vegetable Crops-	
Gross Expenditure	2,99,918
Deduct-Receipts and Recoveries	-
Net Expenditure	2,99,918
190- Investments in Public Sector and other Undertakings-	()
(i) Investments as Share Capital in J&K State Agro-Industries	
Development Corporation Limited	*
(ii) Investments as Share Capital in J&K Horticulture Produce,	
Marketing and Processing Corporation Limited	-
(iii) Sher-I-Kashmir University of Agricultural Sciences and Technology	-
800- Other Expenditure-	
Gross Expenditure	10,460
Deduct Receipts and Recoveries	-
Net Expenditure	10,460
(i) Direction and Administration	
(ii) National Water Shed Development	7
(iii) Trainings and Visits	-
(iv) Other Expenditure	-
(v) Agriculture Production-	
Gross Expenditure	: -
Deduct Receipts and Recoveries	-
Net Expenditure	
Total-440	1 7,70,48,764

the ye		Expenditure to end of the
Plan	Total	year
(3)	(4)	(5)
Rs.	Rs.	Rs.
₩	1,79,48,602	88,84,79,976
-	(-) 5,31,993	(-)37,23,06,242
-	1,74,16,609	51,61,73,734
-		19,80,36,272
-	-	(-)1,99,87,793
-	-	17,80,48,479
2	2,99,918	12,74,72,496
	2,22,210	(-) 6,14,30,256
	2,99,918	6,60,42,240
¥		
		2.57.17.72
-	-	2,56,17,639
	-	1,20,34,860
-	-	19,53,86,932
21,70,601	21,81,061	51,29,63,161
-	-	(-)2,09,99,984
21,70,601	21,81,061	49,19,63,177
2,42,895	2,42,895	3,50,67,682
	-	81,11,605
,£	-	1,56,975
		20,51,15,212
8,78,71,204	8,78,71,204	25,51,35,447
(-)2,55,74,138	(-)2,55,74,138	(-) 3,18,71,620
6,22,97,066	6,22,97,066	22,32,63,827
6,47,72,292	14,18,21,056	2,59,81,81,272

STATEMENT Nature of expenditure Expenditure during Non-Plan (1)(2) Rs. C- CAPITAL ACCOUNT OF ECONOMIC SERVICES -(Contd.) (a) Capital Account of Agriculture and Allied Activities- (Contd.) 4402- Capital outlay on Soil and Water Conservation-001- Direction and Administration 101- Soil Survey and Testing 102- Soil Conservation 800- Other Expenditure Total-4402 4403- Capital outlay on Animal Husbandry-001- Direction and Administration 101- Veterinary Services and Animal Health 102- Cattle and Buffalo Development 103- Poultry Development 104- Sheep and Wool Development 106- Other Live Stock Development 800- Other Expenditure Total-4403 4404- Capital outlay on Dairy Development-102- Dairy Development Projects 190- Investments in Public Sector and other Undertakings-Share Capital in Milk Supply Co-operatives 800- Other Expenditure Total-4404 4405- Capital outlay on Fisheries-001- Direction and Administration 052- Machinery and Equipment 101- Inland Fisheries 103- Marine Fisheries 105- Processing, Preservation and Marketing 109- Extension and Training 191- Fishermen's Co-operatives 800- Other Expenditure Total-4405

Expenditure to end of the	the year			
year	Total	Plan		
(5	(4)	(3)		
Rs	Rs.	Rs.		
32,32,38,819	~	¥		
4,950	4,950	4,950		
46,89,65,155	22,46,43,388	22,46,43,388		
1,39,99,39,493	11,53,61,388	11,53,61,388		
2,19,21,48,417	34,00,09,726	34,00,09,726		
12,72,276	12,72,276	12,72,276		
29,13,11,573	1,52,32,396	1,52,32,396		
1,47,81,061	4,95,438	4,95,438		
86,92,906	26,558	26,558		
16,67,50,927	1,53,38,156	1,53,38,156		
3,18,100	3,18,100	3,18,100		
8,29,63,640	36,35,674	36,35,674		
56,60,90,483	3,63,18,598	3,63,18,598		
1,86,70,542	-	-		
5,60,15,000	72,00,000	72,00,000		
1,85,43,920		-		
9,32,29,462	72,00,000	72,00,000		
10,30,42,646	7,44,647	7,44,647		
5,19,108	5,19,108	5,19,108		
2,11,45,054	12,73,687	12,73,687 72,960		
72,960	72,960			
19,99,478	8,85,629	8,85,629		
9,81,233				
6,98,768	6,98,768	6,98,768		
37,99,64,856	6,30,66,476	6,30,66,476		
50,84,24,103	6,72,61,275	6,72,61,275		

		STATEMENT
Nature of expenditure		Expenditure during
		Non-Plan
(1)		(2)
		Rs.
C- CAPITAL ACCOUNT OF ECONOMIC SERVICES	(A)	
(a) Capital Account of Agriculture and Allied Activities- (Co	ontd.)	
4406- Capital outlay on Forestry and Wild Life-		
01- Forestry-		
070- Communication and Buildings		-
101- Forest Conservation, Development and Regeneration		
105- Forest Produce		
800- Other Expenditure		-
	Total-01	¥ 1
02- Environmental Forestry and Wild Life-		
110- Wild Life		*
112- Public Gardens		-
800- Other Expenditure		-
	Total-02	-
	Total-4406	-
4408- Capital outlay on Food, Storage and Warehousing-		
01- Food-		
101- Procurement and Supply-		
Rice / Paddy-		
Gross Expenditure		3,16,16,78,689
Deduct-Receipts and Recoveries		(-) 2,56,29,78,232
Net Expenditure		59,87,00,457
Wheat/Atta-		
Gross Expenditure		1,66,53,91,555
Deduct-Receipts and Recoveries		(-) 79,98,22,376
Net Expenditure		86,55,69,179
Maize-		
Gross Expenditure		-
Deduct-Receipts and Recoveries		(-)1,24,943
Net Expenditure		(-)1,24,943
Direction and Administration-		
Gross Expenditure		37,80,66,820
Deduct Receipts and Recoveries		-
Net Expenditure		37,80,66,820
103- Food Processing-		
Gross Expenditure		*
Deduct Receipts and Recoveries		(-)2,31,404
Net Expenditure		(-)2,31,404
13et Experience		()2,51,101

the year		Expenditure to end of the
Plan	Total	year
(3)	(4)	(5
Rs.	Rs.	Rs
49,81,090	49,81,090	5,13,25,835
25,605 2,60,76,035	25,605	17,63,776
	2,60,76,035	2,63,22,05
9,96,38,802	9,96,38,802	1,10,18,51,029
13,07,21,532	13,07,21,532	1,18,12,62,69
4,88,231	4,88,231	4,88,23
2,40,46,308	2,40,46,308	2,40,46,30
1,96,56,139	1,96,56,139	1,96,56,13
4,41,90,678	4,41,90,678	4,41,90,67
17,49,12,210	17,49,12,210	1,22,54,53,37
	3,16,16,78,689	26,73,62,17,43
-	3,16,16,78,689 (-) 2,56,29,78,232	A STANDARD STANDARD STANDARD STANDARD
		(-) 24,34,54,20,40
	(-) 2,56,29,78,232 59,87,00,457	(-) 24,34,54,20,40 2,39,07,97,03
	(-) 2,56,29,78,232 59,87,00,457 1,66,53,91,555	(-) 24,34,54,20,40 2,39,07,97,03 9,43,07,65,28
	(-) 2,56,29,78,232 59,87,00,457	(-) 24,34,54,20,40 2,39,07,97,03 9,43,07,65,28 (-) 10,66,88,65,09
	(-) 2,56,29,78,232 59,87,00,457 1,66,53,91,555 (-) 79,98,22,376	(-) 24,34,54,20,40 2,39,07,97,03 9,43,07,65,28 (-) 10,66,88,65,09 (-) 1,23,80,99,80
	(-) 2,56,29,78,232 59,87,00,457 1,66,53,91,555 (-) 79,98,22,376 86,55,69,179	(-) 24,34,54,20,40 2,39,07,97,03 9,43,07,65,28 (-) 10,66,88,65,09 (-) 1,23,80,99,80
	(-) 2,56,29,78,232 59,87,00,457 1,66,53,91,555 (-) 79,98,22,376 86,55,69,179	(-) 24,34,54,20,40 2,39,07,97,03 9,43,07,65,28 (-) 10,66,88,65,09 (-) 1,23,80,99,80 13,22,20 (-) 10,34,25,73
	(-) 2,56,29,78,232 59,87,00,457 1,66,53,91,555 (-) 79,98,22,376 86,55,69,179	(-) 24,34,54,20,40 2,39,07,97,03 9,43,07,65,28 (-) 10,66,88,65,09 (-) 1,23,80,99,80 13,22,20 (-) 10,34,25,73
	(-) 2,56,29,78,232 59,87,00,457 1,66,53,91,555 (-) 79,98,22,376 86,55,69,179	(-) 24,34,54,20,40 2,39,07,97,03 9,43,07,65,28 (-) 10,66,88,65,09 (-) 1,23,80,99,80 (-) 10,34,25,73 (-) 10,21,03,52 4,53,79,00,11
	(-) 2,56,29,78,232 59,87,00,457 1,66,53,91,555 (-) 79,98,22,376 86,55,69,179 (-)1,24,943 (-)1,24,943 37,80,66,820	(-) 24,34,54,20,40 2,39,07,97,03 9,43,07,65,28 (-) 10,66,88,65,09 (-) 1,23,80,99,80 (-) 10,34,25,73 (-) 10,21,03,52 4,53,79,00,11 (-)73,17,21,30
	(-) 2,56,29,78,232 59,87,00,457 1,66,53,91,555 (-) 79,98,22,376 86,55,69,179 (-)1,24,943 (-)1,24,943	(-) 24,34,54,20,40 2,39,07,97,03 9,43,07,65,28 (-) 10,66,88,65,09 (-) 1,23,80,99,80 (-) 10,34,25,73 (-) 10,21,03,52 4,53,79,00,11 (-)73,17,21,30
	(-) 2,56,29,78,232 59,87,00,457 1,66,53,91,555 (-) 79,98,22,376 86,55,69,179 (-)1,24,943 (-)1,24,943 37,80,66,820	(-) 24,34,54,20,40 2,39,07,97,03 9,43,07,65,28 (-) 10,66,88,65,09 (-) 1,23,80,99,80 (-) 10,34,25,73 (-) 10,21,03,52 4,53,79,00,11 (-)73,17,21,30 3,80,61,78,80
	(-) 2,56,29,78,232 59,87,00,457 1,66,53,91,555 (-) 79,98,22,376 86,55,69,179 (-)1,24,943 (-)1,24,943 37,80,66,820	26,73,62,17,43 (-) 24,34,54,20,40 2,39,07,97,03 9,43,07,65,28 (-) 10,66,88,65,09 (-) 1,23,80,99,80 (-) 1,23,80,99,80 (-) 10,34,25,73 (-) 10,21,03,52 4,53,79,00,11 (-)73,17,21,30 3,80,61,78,80 12,58,81,53 (-)8,54,49,17

STATEMENT Nature of expenditure Expenditure during Non-Plan (1) (2) Rs. C- CAPITAL ACCOUNT OF ECONOMIC SERVICES -(Contd.) (a) Capital Account of Agriculture and Allied Activities- (Contd.) 4408- Capital outlay on Food, Storage and Warehousing-(Concld.) 01- Food-(Concld.) 800- Other Expenditure-Gross Expenditure 19,22,141 (-)7,17,02,533Deduct-Receipts and Recoveries (-)6,97,80,392Net Expenditure Total-01 1,77,21,99,717 02- Storage and Warehousing-101- Rural Godown Programmes (-)63,139190- Investments in Public Sector and other Undertakings-Share Capital for Setting up of Cold Storage Plant 800- Other Expenditure-20,355 Total-02 (-)42,7841,77,21,56,933 Total-4408 4415- Capital outlay on Agricultural Research-01- Crop Husbandry-004- Research-Gross Expenditure Deduct-Receipts and Recoveries Net Expenditure 800- Other Expenditure Total-01 03- Animal Husbandry-277- Education Total-03 04- Dairy Development-800- Other Expenditure Total-04 80- General-277- Education 800- Other Expenditure Total-80 Total-4415

the year		Expenditure to end of the
Plan	Total	year
(3)	(4)	(5)
Rs.	Rs.	Rs.
-	19,22,141	2,00,01,33,777
	(-)7,17,02,533	(-) 3,57,39,73,710
-	(-)6,97,80,392	(-) 1,57,38,39,933
	1,77,21,99,717	3,32,33,64,934
¥	(-)63,139	76,27,204
-	¥	37,61,650
	20,355	20,355
	(-)42,784	1,14,09,209
	1,77,21,56,933	3,33,47,74,143
		5 00 61 752
-		5,09,61,753
		(-) 18,50,460
	-	4,91,11,293
		13,18,808
	<u></u>	5,04,30,101
		7.02.050
	_	7,82,858
<u> </u>	¥*	7,82,858
		90 974
		89,874
	-	89,874
9.04.16.000	8 04 16 000	9.04.16.000
8,04,16,000	8,04,16,000	8,04,16,000
9.04.16.000	9 04 16 000	71,00,000
8,04,16,000	8,04,16,000	8,75,16,000

^{*} Includes Rs. 31,25,000/- paid as Grants-in-aid to Sher-i-Kashmir University of Agricultural Sciences and Technology (SKUAST)

8,04,16,000 *

8,04,16,000

13,88,18,833

		STATEMENT
	Nature of expenditure	Expenditure during
		Non-Plan
	(1)	(2)
		Rs.
C-	CAPITAL ACCOUNT OF ECONOMIC SERVICES -(Contd.)	
(a)	Capital Account of Agriculture and Allied Activities-(Contd.)	
4416-	Investments in Agricultural Financial Institutions-	
190-	Investments in Public Sector and other Undertakings	-
	Total-4416	-
4425-	Capital outlay on Co-operation-	
001-	Direction and Administration	-
106-	Investment in Multi-Purpose Rural Co-operatives	
	Investments in Credit Co-operatives-	
(i)	Share Capital investment in Jammu and Kashmir Land Development	
	Bank	-
(ii)	Jammu and Kashmir Co-operative Bank	
(iii)	Share Capital Investment in Primary Agriculture Co-operative	
	Societies	
(iv)	Others	-
108-	Investment in other Co-operatives-	
(i)	Warehousing and Marketing Co-operatives	-
(ii)	Processing Co-operatives	-
(iii)	Consumer Co-operatives	₩
(iv)	Other Co-operatives	-
190-	Investments in Public Sector and other Undertakings-	
(i)	Share Capital Investment in Marketing Consumer Business, Kashmir	
(ii)	Share Capital Investment in Marketing Societies Consumer Business,	
	Jammu	=
	Other Investments-	
	Other Investments	-
(ii)	Margin Money for Fertilizer Marketing	
	Total-4425	-
	Capital outlay on other Agricultural Programmes-	
01-	Marketing and Quality Control-	
101-	Marketing Facilities	T-3

the y	ear		Expenditure	e to end of the
Plan		Total	year	
(3)		(4)		(5)
Rs.		Rs.	- 10	Rs
				40,000
	J.	120	ATT.	40,000
14,58,000		14,58,000		1,31,41,954
-		-		26,33,138
				77,32,656
-		ie tuno-e i	~ (qu.)-(n)-(n)	60,89,070
		-111210161	vn.Sl. 1-	The state of the state of
,		isempo =		59,58,020
				81,47,939
				*
:->		· ·		49,30,471
-		-		47,71,000
-				3,34,88,611
*		-		1,64,62,759
w		=		2,51,34,371
-				44,07,164
				1,64,41,184
1,69,02,500		1,69,02,500		2,98,17,500
1,83,60,500		1,83,60,500 *		17,91,55,837
				65,15,049

^{*} Includes Rs. 14,58,000 paid as Grants-in-aid to J&K Co-operative Union Limited.

STATEMENT Nature of expenditure Expenditure during Non-Plan (1)(2)Rs. C- CAPITAL ACCOUNT OF ECONOMIC SERVICES -(Contd.) (a) Capital Account of Agriculture and Allied Activities-(Concld.) 4435- Capital outlay on other Agricultural Programmes-(Concld.) 01- Marketing and Quality Control-(Concld.) 190- Investments in Public Sector and other Undertakings 800- Other Expenditure Total-01 60- Others-800- Other Expenditure Total-60 Total-4435 Total-(a)-Capital Account of Agriculture and Allied Activities 1,84,92,05,697 (b) Capital Account of Rural Development-4515- Capital outlay on other Rural Development Programmes-102- Community Development-(i) Construction of Panchayat Ghars (ii) Community Development (iii) Rural Sanitation (iv) Rural Roads (iv) IREP 103- Rural Development-(i) Integrated Rural Development Programme (ii) Employment Assurance Scheme (iii) Jawahar Rozgar Yojna (iv) Rural Development (v) J.G.S.Y (vii) 11th Finance Commission (viii) P.M.G.S.Y 800- Other Expenditure-(i) Assistance to Small and Marginal Farmers (ii) R.L.E.G.P. (iii) Other Expenditure

the year		Expenditure to end of the
Plan	Total	year
(3)	(4)	(5)
Rs.	Rs.	Rs.
	. 5	40,775
-	-	16,86,629
		82,42,453
-		2,68,262
	-	2,68,262
		85,10,715
78,92,50,601	2,63,84,56,298	10,84,48,26,636
<u>.</u> .	V =7	32,35,15,839
70,06,247	70,06,247	2,19,95,711
25,22,465	25,22,465	43,28,752
1,05,888	1,05,888	11,11,77,611
42,200	42,200	42,200
1,62,71,836	1,62,71,836	2,24,88,588
9,40,18,259	9,40,18,259	48,53,67,122
2,92,94,308	2,92,94,308	11,23,22,428
2,83,37,839	2,83,37,839	2,83,37,839
2,33,04,235	2,33,04,235	2,33,04,235
27,69,83,852	27,69,83,852	27,69,83,852
1,34,58,986	1,34,58,986	1,34,58,986
-		31,38,04,111
÷.		7,46,66,070
2//		62,58,76,605

	STATEMENT
Nature of expenditure	Expenditure during
	Non-Plan
(1)	(2)
	Rs.
C- CAPITAL ACCOUNT OF ECONOMIC SERVICES -(Contd.)	
(b) Capital Account of Rural Development-(Concld.)	
4515- Capital outlay on other Rural Development Programmes-(Concld.)	
800- Other Expenditure-(Concld.)	
(iv) Employment Assurance Scheme	*
(v) Indira Awas Yojana	-
(vi) 11th Finance Commission	
Total-451	5
Total (b) Capital Account of Rural Developmen	at
(c) Capital Account of Special Areas Programmes-	
4575- Capital outlay on other Special Areas Programmes-	
02- Backward Areas-#	
253- District Administration	
259- Public Works	
277- Education	
280- Medical	-
282- Public Health, Sanitation and Water Works	-
285- Information and Publicity	-
288- Food Fair Price Shop	
298- Co-operation	-
305- Agriculture	-
306- Minor Irrigation	-
307- Soil and Water Coservation	=
309- Food and Nutrition	-
310- Animal Husbandry	-
313- Forest	-
314- Community Development	-
321- Village and Small Scale Industries	1 2-
333- Irrigation and Flood Control Projects	-
334- Power Projects-	
Development of Hydro-electric Project and Rural Electrification	-
Development of Leh-Stakna Hydel Project and Rural Electrification	S#
Diesel and Wind Power	
Electrification of Leh and Kargil	
# Represents expenditure on development of Ladakh.	

the year		Expenditure to end of the
Plan	Total	year
(3)	(4)	(5)
Rs.	Rs.	Rs.
6,19,659	6,19,659	6,19,659
5,30,26,878	5,30,26,878	5,30,26,878
1,58,73,056	1,58,73,056	1,58,73,056
56,08,65,708	56,08,65,708	2,50,71,89,542
56,08,65,708	56,08,65,708	2,50,71,89,542
14,38,89,666	14,38,89,666	14,38,89,666
14,75,38,622	14,75,38,622	3,00,75,28,355
83,10,117	83,10,117	83,10,117
38,11,594	38,11,594	38,11,594
3,02,53,100	3,02,53,100	29,67,12,764
5,35,130	5,35,130	5,35,130
18,11,362	18,11,362	8,82,85,345
9,33,689	9,33,689	3,04,26,542
46,32,037	46,32,037	46,32,037
9,06,749	9,06,749	15,54,96,283
1,81,91,966	1,81,91,966	1,81,91,966
(-)2,64,072	(-)2,64,072	80,43,931
16,80,346	16,80,346	16,80,346
53,42,792	53,42,792	9,88,53,125
3,17,08,126	3,17,08,126	3,17,08,126
22,07,589	22,07,589	22,07,589
1,71,531	1,71,531	29,87,99,708
-		31,76,49,556
		56,81,38,961
		4,86,84,220
64,90,165	64,90,165	15,25,24,809

STATEMENT Nature of expenditure Expenditure during Non-Plan (1) (2)Rs. C- CAPITAL ACCOUNT OF ECONOMIC SERVICES -(Contd.) (c) Capital Account of Special Areas Programmes-(Concld.) 02- Backward Areas-(Concld.) 4575- Capital outlay on other Special Areas Programmes-(Concld.) 601- Purchase of Mini Bus 602- Flood Control and Anti-sea Erosion Projects 603- Upgradation (as per 8th Finance Commission) 800- Other Expenditure Total-02 04- Ladakh Autonomous Hill Development Council-113- Ladakh Autonomous Hill Development Council Fund Total-04 60- Others Total-60 Total-4575 Total - (c) -Capital Account of Special Areas Programmes (d) Capital Account of Irrigation and Flood Control-4701- Capital outlay on Major and Medium Irrigation-01- Major Irrigation-Commercial-001- Direction and Administration 052- Machinery and Equipment 382- Accelerated Irrigation Benefit Programme 601- Remodelling of Ranbir Canal 602- Partap Canal 603- Kathua Feeder Canal 604- Baramulla Lift Irrigation Scheme 605- Lethpora Lift Scheme 606- Manwal Zoura Irrigation Scheme 607- Marval Lift Scheme 608- New Krewa Lift Scheme 609- Rajal Lift Irrigation 610- Ranjan Lift Irrigation Scheme 611- Ravi Canal 612- Ravi Tawi Lift Irrigation Scheme 613- Yousmarg Storage Tank Scheme

NO.13 (Contd.)		
the year		Expenditure to end of the
Plan	Total	year
(3)	(4)	(5)
Rs.	Rs.	Rs.
		51,480
		2,46,13,294
	-	2,20,23,373
2,06,713	2,06,713	7,82,03,043
40,83,57,222	40,83,57,222	5,41,10,01,360
	-	1,81,21,60,400
	•	1,81,21,60,400
5,85,53,969	5,85,53,969	5,85,53,969
5,85,53,969	5,85,53,969	5,85,53,969
46,69,11,191	46,69,11,191 *	7,28,17,15,729
46,69,11,191	46,69,11,191	7,28,17,15,729
1,83,66,984	1,83,66,984	11,00,39,74
10,55,312	10,55,312	10,55,312
3,39,15,260	3,39,15,260	3,39,15,260
8,90,09,923	8,90,09,923	59,41,92,353
2,87,92,140	2,87,92,140	13,78,77,57
2,80,25,519	2,80,25,519	11,63,73,58
1,82,34,618	1,82,34,618	3,31,80,98
78,39,435	78,39,435	7,34,53,72
- 2	•	1,68,51,60
1,73,54,600	1,73,54,600	17,04,48,50
-		3,13,27,65
25,00,238	25,00,238	8,29,95,51
55,01,791	55,01,791	12,72,20,15
2,07,34,100	2,07,34,100	94,59,63,386
2,54,649	2,54,649	13,75,43,032
	-	1,94,46,205

^{*} Includes Rs. 20,00,000 paid as Grants-in-aid to Muncipal Committee, Kargil

STATEMENT Nature of expenditure Expenditure during Non-Plan (1) (2) Rs. C- CAPITAL ACCOUNT OF ECONOMIC SERVICES -(Contd.) (d) Capital Account of Irrigation and Flood Control-(Contd.) 4701- Capital outlay on Major and Medium Irrigation-(Concld.) 01- Major Irrigation-(Concld.) 614- Koil Lift Irrigation Scheme 615- Tral Lift Irrigation Scheme 381- ANS Irrigation Scheme 383- Modernisation of Canals 617- Raya Lift Scheme 619- Martand Canal 630- Dadi Canal 631- Ahizi Canal 632- Zainagir Canal 799- Suspense 616- Other Works each costing Rs.one crore and less Total-01 80- General-005- Survey and Investigation 052- Machinery and Equipment 800- Other Expenditure Total-80 Total-4701 4702- Capital outlay on Minor Irrigation-101- Surface Water 800- Other Expenditure Total-4702 4711- Capital outlay on Flood Control Projects-01- Flood Control-001- Direction and Administration 103- Civil Works-Construction of Outfall Channel Works Flood Protection Works, Jammu Flood Protection Works, Kashmir Flood Restoration Works Flood Control Department Other Works each costing Rs.one crore and less

the year		Expenditure to end of the
Plan	Total	year
(3)	(4)	(5)
Rs.	Rs.	Rs
5 (2 70 025	5 (2 70 025	16.46.20.60
5,62,70,025	5,62,70,025	16,46,30,694
11,28,46,000	11,28,46,000	21,42,54,533
-	-	24,10,62,872
-	-	6,92,87,697
69,08,859	69,08,859	69,08,859
67,36,000	67,36,000	67,36,000
1,21,94,000	1,21,94,000	1,21,94,000
43,87,001	43,87,001	43,87,001
2,14,08,001	2,14,08,001	2,14,08,001
(-) 71,611	(-) 71,611	1,70,40,61
12,20,86,452	12,20,86,452	71,07,74,170
61,43,49,296	61,43,49,296	4,10,05,69,00
7,67,360	7,67,360	7,67,360
31,478	31,478	31,478
-	-	18,34,61,27
7,98,838	7,98,838	18,42,60,11:
61,51,48,134	61,51,48,134	4,28,48,29,12
14,44,96,336	14,44,96,336	14,44,96,336
6,45,06,757	6,45,06,757	1,30,29,96,42
20,90,03,093	20,90,03,093	1,44,74,92,75
18,82,085	18,82,085	12,31,04,434
10,02,003	10,02,000	
		47,59,61,88
~	-	40,73,64,71
-	-	17,95,16,47
-	-	4,63,34,01
11,97,92,449	11,97,92,449	11,97,92,449
·-	1 -	52,62,51,55

^{*}Includes Rs. 5,61,01,008 as 'Pre-1974-75 outlays not allocated'

STATEMENT Nature of expenditure Expenditure during Non-Plan (1)(2) Rs. C- CAPITAL ACCOUNT OF ECONOMIC SERVICES -(Contd.) (d) Capital Account of Irrigation and Flood Control-(Concld.) 4711- Capital outlay on Flood Control Projects (Concld.) 01- Flood Control (Concld.) 799- Suspense 800- Other Expenditure Total-01 02- Anti-Sea Erosion Projects-052- Machinery and Equipment 800- Other Expenditure-Anti-erosion Works Total-02 03- Drainage-103- Civil Works-Total-03 Total-4711 Total-(d)-Capital Account of Irrigation and Flood Control (e) Capital Account of Energy-4801- Capital outlay on Power Projects-01- Hydel Generation-001- Direction and Administration 190- Investments in Public Sector and other Undertakings-Investment in National Projects Construction Corporation, Limited Investment in Bhagliar Power Project 799- Suspense-Electric Central Stores Division, Pampore-Srinagar Chenani Hydel Project Jammu Joginder Nagar Miran Sahib Power Projects Lower Jehlum Hydel Project Sindh Valley Schemes and Mohra Power House Upper Sindh Hydel Project-I (Sumbal) Grid Station, Amargarh Grid Station, Wanpoh

Expenditure to end of the		the year
year	Total	Plan
(5)	(4)	(3)
Rs.	Rs.	Rs.
(-) 4,84,806	*	
3,87,55,956	3,87,55,956	3,87,55,956
1,91,65,96,675	16,04,30,490	16,04,30,490
1,91,03,90,073	10,04,30,490	10,04,30,490
1,47,119	~	*
7,06,76,957	_	*
7,08,24,076	-	
1,81,545	1,81,545	1,81,545
1,81,545	1,81,545	1,81,545
1,98,76,02,296	16,06,12,035	16,06,12,035
7,71,99,24,176	98,47,63,262	98,47,63,262
3,44,60,989	3,44,60,989	3,44,60,989
10,00,000	<u>u</u> .	
3,14,81,71,714	~	-
(-)18,06,666	(-)18,06,666	(-)18,06,666
16,11,47,653		.=.
4,83,69,587		
1,86,41,54,595	-	*
9,99,44,123		
3,65,92,049	-	
4,40,31,096		-
17,66,24,225		

[#] Includes Rs. 6,29,85,211 on account of 'Pre 1974-75 outlays not allocated'.

^{*} Matter regarding allocation of proper head of account is under correspondence with the State Government

	STATEMENT
Nature of expenditure	Expenditure during
	Non-Plan
(1)	(2)
N .	Rs.
C- CAPITAL ACCOUNT OF ECONOMIC SERVICES -(Contd.))
(e) Capital Account of Energy-(Contd.)	
4801- Capital outlay on Power Projects-(Contd.)	
01- Hydel Generation-(Concld.)	
New Tunnel	
Upper Sindh Hydel Project-II (Kangan)	
Micro Hydel Station, Karnah	-
New Generations, Karnah	
132-Grid Station, Gladni	•
Grid Station, Pampore	·-
Grid Station, Habak	-
Sewa Project, Basohli	-
Other Works each costing Rs.one crore and less	
800- Other Expenditure	-
Tota	1-01 -
02- Thermal Power Generation-	
001- Direction and Administration	-
799- Suspense-	
Thermal Power Project, Kalakote including Transmission Line	
Kalakote	
Other Works each costing Rs.one crore and less	-
Tota	1-02
04- Diesel / Gas Power Generation-	
001- Direction and Administration	
652- DG Station, Kargil	-
676- Generation Schemes	:=
799- Suspense-	
Diesel Station, Srinagar including Purchase and Installation of	
Generating Station, Srinagar.	*
Other Works each costing Rs.one crore and less	
Tota	1-04
05- Transmission and Distribution-	
001- Direction and Administration	
052- Machinery and Equipment	-
602- 220 K.V Gladni Udhampur Trasmission Line	Æ
603- Buran Janipora Trasmission Line	98
628- Grid Station, Mattan	H
631- Grid Station, Kangan	-

the year		Expenditure to end of the
Plan	Total	year
(3)	(4)	(5)
Rs.	Rs.	Rs.
<u>.</u>	1 <u>=</u> 1	49,41,42,852
- 0	-	2,64,91,63,688
-		26,97,24,208
	-	1,59,88,749
-	-	14,76,24,992
		12,36,91,850
_	-	3,18,69,021
-	_	1,76,19,48,396
-	-	2,64,43,86,412
·	-	3,12,26,00,000
3,26,54,323	3,26,54,323	16,87,38,29,533
3,43,28,704	3,43,28,704	3,43,28,704
	_	2,08,80,893
_	-	1,43,275
3,43,28,704	3,43,28,704	5,53,52,872
	5,15,25,151	
25,07,574	25,07,574	25,07,574
2,31,75,660	2,31,75,660	2,31,75,660
9,50,47,720	9,50,47,720	9,50,47,720
	, , , , , , , , , , , , , , , , , , ,	,,,,,,
		4,89,65,75,662
1,21,55,570	1,21,55,570	1,65,53,655
13,28,86,524	13,28,86,524	5,03,38,60,27
4,23,49,24,904	4,23,49,24,904	4 22 40 24 00
1,41,625	1,41,625	4,23,49,24,904
1,05,95,868		1,41,625
1,05,95,868	1,05,95,868 1,06,74,455	1,05,95,868
1,35,46,988	1,35,46,988	1,06,74,455
		1,35,46,988
1,08,77,396	1,08,77,396	1,08,77,396

STATEMENT Nature of expenditure Expenditure during Non-Plan (1)(2)Rs. C- CAPITAL ACCOUNT OF ECONOMIC SERVICES -(Contd.) (e) Capital Account of Energy-(Concld.) 4801- Capital outlay on Power Projects-(Concld.) 05- Transmission and Distribution-(Concld.) 637- Grid Station, Buran 665- 132-Grid Station, Gladni 667- Rural Electrification of Tube Wells in kandi Areas, Electrification of Tourist Spots in Jammu/Srinagar 669- Udhampur/Srinagar including Link between Jammu/Srinagar 670- Sub-Transmission Lines and Iprovement in Distribution System 671- L.T. Distribution System 672- 132-KV line Janipur Gladni 673- Load Despatch Centre-Jammu/Srinagar 677- Other Grid Station-Udhampur/Srinagar 678- 220-KV line Tranmission Project, Udhampur Other Works each Costing Rs. one crore and Less 799- Suspense Total-05 06- Rural Electrification-001- Direction Administration 799- Suspense 898- Sub-Transmission Division II- Jammu 908- M & R Electrification Division- III 909- Executive Engineer Electric Division II-Srinagar 935- Electric Division-Badgam 956- Sub-Transmission Division I- Srinagar 1366- Electric Maintanence and Rural Electrification Division I-Parade 1367- Electric Maintenance and Rural Electricification Division II-Gandhi Nagar, Jammu 1803- Electric Maintenance and Rural Engineering-Vijaypur, Jammu Other Works each costing Rs. One crore and less Total-06 Total-4801 Total-(e)-Capital Account of Energy

the year		Expenditure to end of the	
Plan	Total	year	
(3)	(4)	(5)	
Rs.	Rs.	Rs.	
1,57,33,673	1,57,33,673	1,57,33,673	
:-	>=	5,31,24,901	
#	-	3,30,76,29,115	
-	-	1,25,64,25,134	
-	-	5,34,49,40,072	
~	-	1,93,39,78,917	
; -	0 = .	7,58,09,875	
-	(m.)	5,66,37,557	
*	(S	3,21,49,86,488	
		2,33,62,172	
69,36,50,219	69,36,50,219	5,95,97,94,455	
(-)9,90,868	(-)9,90,868	(-)9,90,868	
4,98,91,54,260	4,98,91,54,260	25,52,21,92,727	
14,82,04,155	14,82,04,155	14,82,04,155	
(-)225	(-)225	(-)225	
3,75,44,024	3,75,44,024	3,75,44,024	
3,70,51,442	3,70,51,442	3,70,51,442	
1,24,02,040	1,24,02,040	1,24,02,040	
1,24,99,849	1,24,99,849	1,24,99,849	
1,01,15,869	1,01,15,869	1,01,15,869	
1,43,05,042	1,43,05,042	1,43,05,042	
2,30,33,094	2,30,33,094	2,30,33,094	
1,72,27,180	1,72,27,180	1,72,27,180	
1,96,11,549	1,96,11,549	1,96,11,549	
33,19,94,019	33,19,94,019	33,19,94,019	
5,52,10,17,830	5,52,10,17,830	47,81,72,29,422	
5,52,10,17,830	5,52,10,17,830	47,81,72,29,422	

STATEMENT Nature of expenditure Expenditure during Non-Plan (1) (2)Rs. C- CAPITAL ACCOUNT OF ECONOMIC SERVICES -(Contd.) (f) Capital Account of Industry and Minerals-4851- Capital outlay on Village and Small Industries-101- Industrial Estates 102- Small Scale Industries 103- Handloom Industries 104- Handicraft Industries-(i) Provision of Common Facilities (ii) Craftsmen Community Centre (iii) Other Expenditure 105- Khadi & Village Industries 107- Sericulture Industries 109- Composite Village and Small Industries Co-operatives 190- Investments in Public Sector and Other Undertakings-(i) Investment in Share Capital of J&K Handicrafts (Sales and Export) Corporation Limited (ii) Investment in Jammu and Kashmir State Handloom Development Corporation Limited (iii) Investment in Jammu and Kashmir Industries Limited (iv) Other Share Capital Investment in Industrial Sector (v) Other Share Capital Investment in Handloom Sector (vi) Other Share Capital Investment in Handicrafts Sector 800- Other Expenditure Total-4851 4852- Capital outlay on Iron and Steel Industries-01- Manufacture-800- Other Expenditure Total-01 02- Manufacture-190- Investments in Public Sector and Other Undertakings-(i) SICOP (ii) SIDCO Total-02 Total-4852

the year	Expenditure to end of the	
Plan	Total	year
(3)	(4)	(5)
Rs.	Rs.	Rs.
7,02,05,201	7,02,05,201	1,04,08,79,195
17,33,47,291	17,33,47,291	59,47,84,121
1,30,49,596	1,30,49,596	4,28,82,236
		2,93,04,790
14,16,670	14,16,670	1,69,18,518
3,00,23,541	3,00,23,541	4,66,37,597
1,05,53,219	1,05,53,219	8,10,67,665
2,26,90,716	2,26,90,716	33,99,89,428
34,988	34,988	34,988
20,00,000	20,00,000	15,76,60,148
		3,53,50,260
-	÷	8,02,33,173
-		63,03,333
1,50,000	1,50,000	10,08,71,128
18,49,621	18,49,621	18,49,621
42,59,436	42,59,436	83,32,575
32,95,80,279	32,95,80,279	2,58,30,98,776
*		
<u>-</u>		3,68,97,116 3,68,97,116
		3,68,97,116
		15.00.000
-	-	15,00,000
		30,00,000 45,00,000
	200	4,13,97,116
	-	4.13.97.110

STATEMENT Nature of expenditure Expenditure during Non-Plan (1) (2)Rs. C- CAPITAL ACCOUNT OF ECONOMIC SERVICES -(Contd.) (f) Capital Account of Industry and Minerals-(Contd.) 4853- Capital outlay on Non-Ferrous Mining and Metallurgical Industries-01- Mineral Exploration and Development-190- Investment in Public Sector and other Undertakings-(i) Investment in J&K Minerals Limited (ii) Geology and Mining 800- Other Expenditure Total-4853 4854- Capital outlay on Cement and Non-Metallic Mineral Industries-01- Cement-004- Research and Development Total-4854 4858- Capital outlay on Engineering Industries-60- Other Engineering Industries-190- Investments in Public Sector and other Undertakings-(i) Investment in Tawi Scooters Limited (ii) Other Industries Total-4858 4860- Capital outlay on Consumer Industries-01- Textiles 05- Paper and Newsprint-800- Other Expenditure Total-05 60- Others-600- Others-Cement Ceramics Wool Match Factory / Pharmaceuticals Joinery Mill Investment in J&K Industries Limited Share Capital of J&K Minerals Deduct-Receipts and Recoveries Total-60 Total-4860

the	year	Expenditure to end of the
Plan	Total	year
(3)	(4)	(5)
Rs.	Rs.	Rs.
_		
		16,18,44,389
1,11,15,014	1,11,15,014	16,73,79,381
1,11,15,014	1,11,15,014	32,92,23,770
_		24,06,558
-	-	24,06,558
15		
-		10,00,000
-	-	1,15,23,000
	¥	1,25,23,000
Y		1 20 40 000
	-	1,39,40,000
		1,52,145
		1,52,145
	-	15,36,17,000
-		28,36,171
#X	-	1,59,91,621
**		4,00,000
*	-	60,00,000
100		9,45,48,710
, E	-	2,58,91,000
41		(-) 12
H	-	29,92,84,490
	-	31,33,76,635

^{*} The expenditure was debitable to Major Head '4854-Capital outlay on Cement and Non-metallic Mineral Industries' but taken under this Major head of Account as per Demand for Grants.

STATEMENT Nature of expenditure Expenditure during Non-Plan (1) (2)Rs. C- CAPITAL ACCOUNT OF ECONOMIC SERVICES -(Contd.) (f) Capital Account of Industry and Minerals-(Concld.) 4875- Capital outlay on other Industries-60- Other Industries-800- Other Expenditure Total-4875 4885- Other Capital outlay on Industries and Minerals-01- Investments in Industrial Financial Institutions-190- Investments in Public Sector and other Undertakings-(i) Investment in J&K State Industrial Development Corporation (ii) Share Capital in J&K Financial Corporation Limited (iii) Investment in J&K Small Scale Industrial Development Corporation Limited 200- Other Investments-(i) Participation with Private Sector (ii) Briquetting Plant (iii) Building Industries Total-01 60- Others-800- Other Expenditure-(i) Development of Industrial Areas (ii) Other Expenditure Total-60 Total-4885 Total-(f)-Capital Account of Industry and Minerals (g) Capital Account of Transport-5054- Capital outlay on Roads and Bridges-01- National Highways-052- Machinery & Equipment 101- Permanent Bridges 337- Road Works 800- Other Expenditure Total-01

Expenditure to end of the		the year
year	Total	Plan
(5)	(4)	(3)
Rs.	Rs.	Rs.
5,39,592	-	-
5,39,592	-	
30,76,54,698	~	9 4 .
40,66,000	.=	-
3,47,50,000	9-	-
17,27,037	22	2
14,58,782	.(=	
1,92,04,909	: =	
36,88,61,426		
4,43,65,749	_	
1,40,64,110		
5,84,29,859		
42,72,91,285		
3,70,98,56,732	34,06,95,293	34,06,95,293
		· · ·
24,24,586	24,24,586	24,24,586
50,06,764	50,06,764	50,06,764
3,45,59,129	3,45,59,129	3,45,59,129
1,35,34,517	1,35,34,517	1,35,34,517
5,55,24,996	5,55,24,996	5,55,24,996

		STATEMENT
Nature of expenditure	Exp	enditure during
		Non-Plan
(1)		(2)
, S. 15,		Rs.
C- CAPITAL ACCOUNT OF ECONOMIC SERVICE	CES -(Contd.)	
(g) Capital Account of Transport-(Contd.)		
5054- Capital outlay on Roads and Bridges-(Concld.)		
02- Strategic and Border Roads-		
101- Bridges		-
337- Road Works		-
800- Other Expenditure		-
	Total-02	-
03- State Highways-		
001- Direction and Administration		`-
101- Bridges		¥
337- Road Works		·_
799- Suspense		-
800- Other Expenditure		3,11,708
MEDICAL SCHOOLSHOOK SCHOOL SCHOOL SCHOOL	Total-03	3,11,708
04- District and other Roads-		
101- Bridges		-
337- Road Works		2,59,19,435
800- Other Expenditure		-
	Total-04	2,59,19,435
05- Roads-		
101- Bridges		-
337- Road Works		88,22,519
800- Other Expenditure		-
600- Other Experience	Total-05	88,22,519
80- General-		00,22,019
001- Direction and Administration		_
800- Other Expenditure		
800- Other Experiance	Total-80	
	Total-5054	3,50,53,662
5055- Capital outlay on Road Transport-	1014-3034	3,30,33,002
050- Lands and Buildings		201
		50
102- Acquisition of Fleet		-
103- Work Shop Facilities	7	
190- Investment in Jammu and Kashmir Road Transport C	corporation	-
800- Other Expenditure	T . 1.5055	
	Total-5055	

the year		Expenditure to end of the
Plan	Total	year
(3)	(4)	(5)
Rs.	Rs.	Rs.
10,30,759	10,30,759	10,30,759
80,34,150	80,34,150	80,34,150
21,56,060	21,56,060	21,56,060
1,12,20,969	1,12,20,969	1,12,20,969
3,23,277	3,23,277	3,23,277
9,78,88,303	9,78,88,303	9,78,88,303
-	-	1,15,29,94,419
(-)47,930	(-)47,930	4,59,645
62,78,09,859	62,81,21,567	62,81,21,567
72,59,73,509	72,62,85,217	1,87,97,87,211
		-
27,56,32,021	27,56,32,021	27,56,32,021
1,07,54,93,280	1,10,14,12,715	1,10,14,12,715
2,43,58,360	2,43,58,360	15,28,63,14,857
1,37,54,83,661	1,40,14,03,096	16,66,33,59,593
1,38,01,272	1,38,01,272	1,38,01,272
12,98,80,738	13,87,03,257	13,87,03,257
2,51,70,248	2,51,70,248	2,51,70,248
16,88,52,258	17,76,74,777	17,76,74,777
9,69,149	9,69,149	9,69,149
3,64,56,203	3,64,56,203	3,64,56,203
3,74,25,352	3,74,25,352	3,74,25,352
2,37,44,80,745	2,40,95,34,407	18,82,49,92,898
		5,20,16,594
2,10,01,143	2,10,01,143	14.20,17,417
8,00,000	8,00,000	1,58,25,512
	1 20 0202 0 200 0	88,62,11,367
42,32,933	42,32,933	8,00,86,566
2,60,34,076	2,60,34,076	1,17,61,57,456

	STATEMENT
Nature of expenditure	Expenditure during
	Non-Plan
(1)	(2)
	Rs.
C- CAPITAL ACCOUNT OF ECONOMIC SERVICES -(Contd.)	
(g) Capital Account of Transport-(Concld.)	
5056- Capital outlay on Inland Water Transport-	
104- Navigation-	
Tulbul Navigation Lock	
Total-505	6 -
Total-(g)-Capital Account of Transpor	rt 3,50,53,662
(h) Capital Account of Communication-	
5275- Capital outlay on other Communication Services-	
101- Other Communication Facilities	-
800- Other Expenditure	
Total-527	5
Total-(h)-Capital Account of Communicatio	n -
(i) Capital Account of General Economic Services-	
5452- Capital outlay on Tourism-	
01- Tourist Infrastructure-	
101- Tourist Centre	-
102- Tourist Accommodation	
103- Tourist Transport	
800- Other Expenditure	
Total-0	1 -
80- General-	
104- Promotion and Publicity	
190- Investments in Public Sector and other Undertakings-	
(i) Jammu and Kashmir Tourism Development Corporation Limited	-
(ii) Sher-i-Kashmir International Conference Centre	-
(iii) Jawahar Institute of Mountaineering, Batote	-
(iv) Cable Car Corporation	-

the year		Expenditure to end of the
Plan	Total	year
(3)	(4)	(5)
Rs.	Rs.	Rs.
		27,74,37,094
(-)		27,74,37,094
2,40,05,14,821	2,43,55,68,483	20,27,85,87,448
	-	40,452
:=:	-	1,68,758
-	-	2,09,210
		2,69,210
22.26.029	22.27.020	22.26.22
32,36,038 70,51,533	32,36,038	32,36,038
1,98,436	70,51,533 1,98,436	1,26,14,10,401
15,96,296	15,96,296	1,98,436 40,85,17,385
1,20,82,303	1,20,82,303	1,67,33,62,260
1,20,02,505	1,20,02,505	1,07,55,02,200
10,00,000	10,00,000	41,85,42,636
	-	21,12,78,866
_	+ 3	8,39,51,887
_		
60,00,000	60,00,000	7,00,000 10,03,25,000

	STATEMENT
Nature of expenditure	Expenditure during
	Non-Plan
(1)	(2)
	Rs.
C- CAPITAL ACCOUNT OF ECONOMIC SERVICES -(Concld.)	
(i) Capital Account of General Economic Services-(Concld.)	
5452- Capital outlay on Tourism-(Concld.)	
80- General-(Concld.)	
800- Other Expenditure	-
Total 80	÷
Total 5452	-
5465- Investments in General Financial and Trading Institutions-	
01- Investments in General Financial Institutions-	
190- Investments in Public Sector and other Undertakings, Banks etc	
(i) Investment in J&K Bank	-
(ii) Investment in J&K Financial Corporation	-
(iii) Investment in Kamraz Rural Bank	
(iv) Investment in Jammu Rural Bank	
(v) Investments in Public Sector and other Undertakings, Banks etc.	-
Total-01	-
Total-5465	Ę.
5475- Capital outlay on other General Economic Services-	
800- Other Expenditure	-
Total 5475	
Total-(i) - Capital Account of General Economic Services	P Carl 4
TOTAL C-CAPITAL ACCOUNT OF ECONOMIC SERVICES	1,88,42,59,359
TOTAL CAPITAL EXPENDITURE	2,38,98,03,916

the year		Expenditure to end of the
Plan	Total	year
(3)	(4)	(5)
Rs.	Rs.	Rs.
22,78,42,822	22,78,42,822	1,24,54,41,754
23,48,42,822	23,48,42,822	2,06,02,40,143
24,69,25,125	24,69,25,125 *	3,73,36,02,403
		23,31,34,900
	-	44,03,63,900
		2,15,79,136
	-	1,25,96,400
6,29,072	6,29,072	6,29,072
6,29,072	6,29,072	70,83,03,408
6,29,072	6,29,072	70,83,03,408
6,10,22,407	6,10,22,407	12,34,47,338
6,10,22,407	6,10,22,407	12,34,47,338
30,85,76,604	30,85,76,604	4,56,53,53,149
11,37,25,95,310	13,25,68,54,669	1,04,72,48,92,044
16,41,49,78,263	18,80,47,82,179	1,48,92,02,24,082

^{*} Includes Grants-in-aid of Rs.21,20,000 paid to Jawahar Institute of Mountaineering and Winter Sports, Batote.

STATEMENT STATEMENT SHOWING THE DETAILS OF INVESTMENT COMPANIES, OTHER JOINT STOCK COMPANIES, CO-OPERATIVE

S. No.	Name of concern	Year(s) of investment			of investment
	¥		Type	No. of shares and Government inve	**************************************
				total p	aid-up capital
(1)	(2)	(3)	(4)	(5)	
I-	- Statutory				
	Corporations-				
1	The Jammu and Kashmir State	1959-60 to 2002-2003	Ordinary	42,67,400	28
	Financial Corporation				
		2003-2004		-Nil-	
2	Jammu and Kashmir State	1976-77 to 2002-2003	Ordinary	Shares have not been issued	67.90%
	Road Transport Corporation			(September, 2004)	
	2000 to • ▲ 600 to 600 to 600 to 600 t				
		2003-2004			
3	The Jammu and Kashmir State	1979-80 to 2002-2003	Ordinary	Shares have not been issued (September,	v
	Forest Corporation			2004)	
		2003-2004			
				-	

Total-I-Statutory Corporations

NO. 14
OF GOVERNMENT IN STATUTORY CORPORATIONS, GOVERNMENT
BANKS AND SOCIETIES, ETC. UPTO THE END OF 2003-2004

Face value	Amount invested	PTO THE END OF 2003- Amount of dividend	
of each		declared / interest received	
share		and credited to Government	
Share	2003-2004	during the year	
		during the year	
(6)	(7)	(8)	(9)
Rs.	(7)	TO THE STATE OF TH	(9)
KS.	Rs.	Rs.	
100	42,67,40,000		Share Certificates have been issued for the entire amount of State Government's investment. Accounts have been finalised upto 2002-2003. Loss for the year 2002-2003 was Rs11,46.91
	-Nil-	-Nil-	lakh. Cumulative loss at the end of 2002-2003 stood at Rs.1,94,63.32 lakh.
100	42,67,40,000	-Nil-	
	90,82,06,000		Accounts have been finalised upto the year 2002-2003. The Corporation suffered a loss of Rs.44,90.77 lakh during the year 2001-2002 and Rs. 47,22.42 lakh during the year 2002-2003. Cumulative loss at the end of 2002-2003 stood at Rs.4,90,35.76 lakh.
	-Nil-	-Nil-	idkii.
	90,82,06,000	-Nil-	•
	9,03,00,000		Share Capital stands held by the State Government in lump sum. The Corporation was incorporated on 1st July, 1979. The Corporation has not finalized any Account so far (September, 2004).
,	-Nil-	-Nil-	2004).
	9,03,00,000	Nil-	
	1,42,52,46 ,000	-Nil-	•

				SIA	TEMENT
S. No.	Name of concern	Year(s) of investment	Туре	Details of No. of percentage of G investment to the	shares and overnment
(1)	(2)	(3)	(4)	(5)	
II-	- Government Companies-				
1	Jammu and Kashmir Minerals Limited	1960-61 to 2002-2003	Equity	8,00,000	6
		2003-2004		-Nil-	
				8,00,000	100.00%
2	The Jammu and Kashmir Bank Limited	1939-40 to 2002-2003	Equity	2,57,75,266	
		2003-2004		-Nil- 2,57,75,266	53.48%
3	National Projects Construction Corporation Limited	1957-58 to 2002-2003 2003-2004	Equity	1,000 Awaited 1,000	100.00%
4	The Jammu and Kashmir Projects Construction Corporation Limited	1965-66 to 2002-2003	Equity	15,250	
		2003-2004		-Nil- 15,250	100.00%

NO. 14 (Contd.)

Face	Amount invested upto	Amount of dividend	Remarks
value of	the end of 2003-2004	declared/interest	
each share		received and	
		credited to	
		Government during	
		the year	
(6)	(7)	(8)	(9)
Rs.	Rs.	Rs.	
100	8,00,00,000		Shares have been allotted for the entire paid- up capital. Accounts for 1990-91 and onwards are in arrears. The Company suffered a loss of Rs.2,15.77 lakh during 1989-90. Cumulative
	Nil-	-Nil-	loss ending 1989-90 stood at Rs.12,39.39 lakh.
100	8,00,00,000	-Nil-	и
10	25,77,52,660		Accounts upto 2003-2004 have been finalized. The Bank earned profits of Rs.3,37,75.09 lakh and Rs.4,06,33.00 lakh during the years 2002-2003 and 2003-2004 respectively. Dividend of Rs.15,46.52 lakh relating to profit for the year 2002-2003 has been credited into the Government Account during 2003-2004. A dividend of 100% has been declared in respect
	-Nil-	15,46,51,596	of profit for the year 2003-2004 which is yet to be credited to Government Account.
10	25,77,52,660	15,46,51,596	- to be credited to Government Account.
1,000	10,00,000	*	Information is awaited from the Company.
Awaited	Awaited		(September, 2004)
1,000	10,00,000	Awaited	
1,000	1,52,50,000		Accounts for the year 1986-87 and onwards are in arrears. A loss of Rs.36.94 lakh was incurred by the Company during 1985-86 and the total loss accumulated to Rs.79.78 lakh at the end of 1985-86. Share certificates have been issued for the entire paid-up capital
- 10.151AT	-Nil-	-Nil-	
1,000	1,52,50,000	-Nil-	

				SIN	LEMIENT
S. No.	Name of concern	Year(s) of investment	Type	Details of i No. of percentage of G investment to the	shares and overnment
(1)	(2)	(3)	(4)	(5)	
11-	Government				
5	Companies-(Contd.) Jammu and Kashmir Police Housing Corporation Limited	1997-98 to 2002-2003		2,05,000	
	P	2003-2004		-Nil- 2,05,000	100.00%
6	The Jammu and Kashmir State Industrial Development Corporation Limited	1968-69 to 2002-2003	Equity	17,64,640	100.0070

		2003-2004		-Nil- 17,64,640	100.00%
7	The Jammu and Kashmir State Agro-	1975-76 to 2002-2003	Equity	2,59,920	
	Industries Development Corporation Limited	2003-2004		-Nil- 2,59,920	73.49%

Face	Amount invested upto	Amount of dividend	Remarks
value of	the end of 2003-2004	declared/interest	
each share		received and	
		credited to	
		Government during	
		the year	
(6)	(7)	(8)	(9)
Rs.	Rs.	Rs.	
100	2,05,00,000		The Company has finalised its first Account
			for the year 1997-98 in August, 2002
			However, no Profit and Loss Account ha
			been prepared and only preliminary expense
	-Nil-	-Nil-	have been exhibited in the Balance Sheet. The
100	2,05,00,000	-Nil-	Accounts for the year 1998-99 and onward are awaited.(September, 2004)
			-
100	17,64,64,000		The Company has received an amount of
			Rs.48,27.24 lakh upto 31st March, 2004 from
			the Jammu and Kashmir State Governmen
			out of this, Rs.17,64.64 lakh is contribution
			towards Share Capital and the rest is Pla
			Assistance; shares have been allotted to the
			State Government to the extent of Rs.14,47.3
			lakh upto March,2004. This information was communicated by the Company in May,200-
			The correction has accordingly been carrie
			out as the figures intimated now differ from
			those furnished by the Company earlier for
			incorporation in Finance Accounts 2002-2003
			Accounts for the year 1996-97 and onward
			are in arrears. A loss of Rs.5,43.19 lakh wa
			incurred by the Company during 1995-96 an
			cumulative loss ending 1995-96 stood
	-Nil-	-Nil-	Rs.28,64.48 lakh.
100	17,64,64,000	-Nil-	
100	2,59,92,000		Accounts for the year 1987-88 and onward
			are in arrears. Loss for the years 1985-86 an
	-Nil-	-Nil-	1986-87 was Rs.2,34.27 lakh and Rs.1,95.0 lakh respectively. Cumulative loss endin
100	2,59,92,000		1986-87 stood at Rs.5,84.71 lakh.
A 10 W	2,000	1 111	The state of the s

				SIA	I EMENT
S. No.	Name of concern	Year(s) of investment	Туре		
(1)	(2)	(3)	(4)	(5)	
П	- Government Companies-(Contd.)				
8	The Jammu and Kashmir Tourism Development Corporation Limited	1969-70 to 2002-2003	Equity	2,35,083	
	Corporation Enimed	2003-2004		-Nil-	100 000
				2,35,083	100.00%
9	The Jammu and Kashmir Handicrafts (Sales and Export) Corporation Limited	1970-71 to 2002-2003	Equity	6,05,120	
	Corporation Limited				
		2003-2004		20,000	
				6,25,120	87.79%

NO. 14 (Contd.)

100

6,25,12,000

Face value of	Amount invested upto the end of 2003-2004	Amount of dividend declared/ interest	
each share		received and	
		credited to	
		Government during	
		the year	
(6)	(7)	(8)	(9)
Rs.	Rs.	Rs.	***
1,000	23,50,83,000		Shares for Rs.20,27.25 lakh are held in share suspense. Accounts for 1990-91 and onwards are in arrears. Loss for the year 1989-90 was
-			Rs.88.19 lakh and cumulative loss at the end
	-Nil-	-Nil-	of 1989-90 stood at Rs.1,91.45 lakh.
1,000	23,50,83,000	-Nil-	
100	6,05,12,000		Accounts for 1994-95 and onwards are in arrears. Loss for the years 1991-92; 1992-93 and 1993-94 was Rs.2,50.18 lakh; Rs.6.64
			lakh and Rs.2,29.82 lakh respectively.
			Cumulative loss ending 1993-94 stood at Rs.9,86.70 lakh. Shares stand issued for an
			amount of Rs.6,02,12,000 only out of the total
			paid-up capital of Rs.6,25,12,000 ending
100	20,00,000	-Nil-	2003-2004

-Nil-

S. No.	Name of concern	Year(s) of investment	Type	Details of investment No. of shares and percentage of Government investment to the total paid- up capital
(1)	(2)	(3)	(4)	(5)
11- 10	- Government Companies-(Contd.) The Jammu and Kashmir Industries Limited	1963-64 to 2002-2003	Equity	1,78,382

		2003-2004		-Nil- 1,78,382	100.00%
11	The Jammu and Kashmir Cements Limited	1976-77 to 2002-2003	Equity	14,99,670	
	s.			-Nil-	
		2003-2004		14,99,670	100.00%

NO. 14 (Contd.)

Remarks	Amount of dividend	Amount invested upto	Face
	declared/interest	the end of 2003-2004	value of
	received and		each share
	credited to		
	Government during		
	the year		
(9)	(8)	(7)	(6)
	Rs.	Rs.	Rs.

1,000 17,83,82,796

The Company shows the State Government's investment standing at Rs.16,26.64 lakh on March 31, 2004 excluding Rs.1,66.96 lakh representing capital pertaining to 'Watch-case Project' transferred to Jammu and Kashmir State Industrial Development Corporation (SIDCO). Since the latter has acknowledged the transferred investment the same has been taken as Government's paid-up capital in the Company amounting to Rs.17,93.60 lakh. The variation of Rs.9.77 lakh persists and is yet to be explained by the Company. Accounts have been finalised upto 1996-97 and Accounts for the year 1997-98 and onwards are in arrears. The Company sustained a loss of Rs.22,05.67 lakh during 1996-97 and cumulative loss at the end of 1996-97 stood at Rs.1,18,69.27 lakh.

Nil-	-Nil-
17,83,82,796	-Nil-
14,99,67,000	3
-Nil-	-Nil-
14,99,67,000	-Nil-
	17,83,82,796 14,99,67,000 -Nil-

Accounts for the year 1995-96 and onwards are in arrears. Share certificates have been issued for the entire amount of paid-up capital of Rs.14,99,67,000. A loss of Rs.1,53.84 lakh was incurred during 1994-95 and cumulative loss at the end of 1994-95 stood at Rs.9,66.08 lakh.

	ALEMENI
A STATE OF THE STA	
(3) (4) (5)	
1975-76 to 2002-2003 Equity 3,11,850	19
2003-2004 -Nil-	
3,11,850	100.00%
ed 1976-77 to2002-2003 Equity 8,04,000	
2003-2004 -Nil-	
8,04,000	100.00%
1977-78 to 2002-2003 Equity 1,36,500	
1,36,500	100.00%
1978-79 to 2002-2003 Equity 6,00,000 end on	
2003-2004 -Nil-	
6,00,000	65.21%

Face value of	Amount invested upto the end of 2003-2004	Amount of dividend declared/interest	
each share	the end of 2003-2004	received and	
caen share		credited to	
	*	Government during	
		the year	
(6)	(7)	(8)	(9)
Rs.	Rs.	Rs.	
100	3,11,85,000 -Nil-	Nii	Accounts for the year 1985-86 and onwards are in arrears. A profit of Rs.9.55 lakh was earned during 1984-85. Share certificates have been issued for the entire paid-up capital of
100	3,11,85,000	-Nil-	Rs.3,11,85,000.
10	80,40,000		Seven (7) shares of face value of Rs.10/- each are held in the shape of share suspense. The Company is under liquidation which has go
	-Nil-	-Nil-	delayed as the assets of the Company are sub
10	80,40,000	-Nil-	judice. The position is static.
100	1,36,50,000		Total paid-up capital includes share suspense of Rs.20.50 lakh, shares for which have no been issued. Accounts have been finalized up to 1999-2000. Cumulative loss ending 1999 2000 stood at Rs.10,49.02 lakh. The Company was wound up in 2000-01 vide Cabine
100	1,36,50,000	-Nil-	decision No 129/12 dt.18 August, 2000.
100	6,00,00,000		The Corporation has received a budgetary support of Rs.1,07.08 lakh during the yea 2003-2004 from the Jammu and Kashmir State
			Government which does not form part of the paid-up capital and was converted into loan Accounts for the year 1992-93 and onward are in arrears. Loss for the year 1991-92 was Rs.6,07.66 lakh and cumulative loss at the end
	-Nil-		of March, 1992 stood at Rs.30,70.18 lakh.
100	6,00,00,000	-Nil-	

C'A PROP	. X PT	-	 	TFE
ST	A .		14.1	
	1		2.7	•

			-	SIA	I ENTERI
S. No.	Name of concern	Year(s) of investment	Туре		
(1)	(2)	(3)	(4)	(5)	-r
II-	Government				
	Companies-(Contd.)				
16	The Jammu and Kashmir State Handloom Development Corporation Limited	1981-82 to 2002-2003	Equity	1,74,430	
		2003-2004		-Nil-	
		2003-2004		1,74,430	53.75%
17	The Jammu and Kashmir Scheduled Castes, Scheduled Tribes and Backward	1985-86 to 2002-2003	Equity	5,74,000	
	Classes Development Corporation Limited				
		2003-2004		1,50,000	
				7,24,000	58.01%
18	The Jammu and Kashmir State Cable Car Corporation Limited	1988-89 to 2002-2003	Equity	3,40,011.80	*
		20032004		6,000.00	
				3,46,011.80	100.00%

Face	Amount invested upto		
value of	the end of 2003-2004	declared/interest	
each share		received and	
		credited to	
		Government during	
		the year	
(6)	(7)	(8)	(9)
Rs.	Rs.	Rs.	
100	1,74,43,000	T.	Shares have been allotted to the State
			Government for the entire amount of paid-up capital. Accounts for the year 1995-1996 and
			onwards are in arrears. The Company
			incurred a loss of Rs.71.48 lakh during 1993
			1994 and eared a profit of Rs.1,23.05 lake
	-Nil-	-Nil-	during 1994-95. Cumulative loss, however
100	1,74,43,000	-Nil-	stood at Rs.2,53.59 lakh at the end of 1994 95.
100	5,74,00,000		Shares have been allotted for an amount o
			Rs.5,39.00 lakh ending March,2004. Account for the year 1994-95 and onwards are in arrears. A profit of Rs.6.13 lakh was earned during 1993-94. The Company has no reported to have declared any dividend.
100	1,50,00,000	Awaited	
100	7,24,00,000	Awaited	
1,000	34,00,11,800		Certificates for 2,35,700 shares have been
			issued to the State Government. Matte
			regarding allotment of shares for the balance
			amount of Rs.11,03,11,800 is pending Accounts for 1994-95 and onwards are i
			arrears. The Company had not started it
			business as on the date of Balance Sheet so n
1,000	60,00,000	-Nil-	profit or loss had been shown by the Company
1,000	34,60,11,800	-Nil-	- for the years 1990-1991 to 1993-1994.

				STA	TEMENT
S. No.	Name of concern	Year(s) of investment	Туре		
(1)	(2)	(3)	(4)	(5)	
II-	Government Companies-(Concld.)				
19	The Jammu and Kashmir Women's Development Corporation Limited	1991-92 to 2002-2003	Equity	1,93,530	
		2003-2004		50,000	
				2,43,530	100.00%
20	The Jammu and Kashmir Power	Upto2002-2003	Equity	50,000	*
	Development	2003-2004		-Nil-	
	Corporation Limited			50,000	100.00%
21	The Jammu and Kashmir State	Up to 2002-2003	Ordinary	40,000	
	Handloom Handicrafts Raw Material Supplies Organisation Limited				
					EL COMPANIES DE CONT
			m	40,000	100.00%
Ш	Other Joint Stock Companies-		Total-II-	Government C	ompanies
1	The Ply-Board Industries Limited	1961-62 to 1964-65	Ordinary	50,000	20.00%
2	The Kashmir Ceramics	1961-62 to 1970-71	Ordinary	29,400	49.00%
	Limited	Tota	al-III- Othe	r Joint Stock C	ompanies

NO. 14 (Co	And the second s		*
Face value of	Amount invested upto the end of 2003-2004	Amount of dividend declared/interest	
each share		received and	
		credited to	
		Government during	
(6)	(7)	the year	
(6) Rs.	(7) Rs.	(8) Rs.	(9)
	100	A.O.	
100	1,93,53,000		Certificates for 1,54,400 shares only have been issued to the State Government so far Accounts for the year 1994-95 and onwards are in arrears. No profit / loss for the year 1993-94 and cumulative profit / loss for the
100	50,00,000	-Nil-	year ended 1993-94 has been shown by the Corporation.
100	2,43,53,000	-Nil-	Corporation.
1,000	5,00,00,000		Shares for entire amount of State
2	-Nil-	-Nil-	Government's investment have been allotted Accounts are in arrears for 1996-97 and onwards.
1,000	5,00,00,000	-Nil-	
100	40,00,000	*	The Company has been wound-up in 2000 2001 vide Cabinet decision No.129/12 dated 18th August, 2000. Share certificates had no been issued as the Government order had no specified to whom the shares were to be allotted. Accounts were finalised upto the year 1991-92.
100	40,00,000	-Nil-	
	1,82,99,86,256	15,46,51,596	
10	5,00,000	-Nil-	Does not include debentures of Rs.20 lakk
10	2,00,000		Latest position awaited (September, 2004).
100	29,40,000	-Nil-	Latest position awaited (September, 2004)
	34,40,000	-Nil-	-

STATEMENT

S. No.	Name of concern	Year(s) of investment	Туре	Details of i No. of percentage of Go investment to the	shares and overnment
(1)	(2)	(3)	(4)	(5)	
IV-	- Co-operative Institutions-				
1	The Jammu and Kashmir State Co- operative Bank Limited Srinagar	1965-66 to 2002-2003	Ordinary	68,450	
		2003-2004		-Nil-	
				68,450	42.89%
2	The Citizen's Co- operative Bank Limited, Jammu.	Upto 2002-2003	Ordinary	67,400	
		2003-2004		-Nil-	
		- n		67,400	100%
3	The Jammu Central Co- operative Bank Limited, Jammu	1962-63 to 2002-2003	Ordinary	1,50,500	
		2003-2004		-Nil-	
				1,50,500	29.76%
4	The Urban Co- operative Bank Limited, Anantnag	Up to 2002-2003	Ordinary	285	
		2003-2004		-Nil-	
		*		285	24.97%

Face	Amount invested upto	Amount of dividend	Remarks
value of	the end of 2003-2004	declared/interest	
each share		received and	
		credited to	
		Government during	
		the year	
(6)	(7)	(8)	(9)
Rs.	Rs.	Rs.	
100	68,45,000		Accounts have been finalized up to 2003-2004. The Bank has shown a profit of Rs.9,95.32 lakh during the year 2003-2004 thereby clearing the cumulative loss amounting to Rs.5,00.15 lakh in full at the end
	-Nil-	-Nil-	of 2001-2002 and showing a surplus of
100	68,45,000	-Nil-	Rs.4,95.17 lakh at the end of 2003-2004.
10	6,74,000		26,960 shares of face value of Rs.10/- each amounting to Rs.2,69,600 have been issued so
			far. The Bank has finalized its accounts upto 2003-2004 and has earned a profit of Rs 2,97.54 lakh during the year 2003-2004. The
	-Nil-	-Nil-	Bank has been included in this Statement for
10	6,74,000	-Nil-	the first time.
100	1,50,50,000		Shares have been allotted for the entire paid up capital. The Accounts have been finalised upto 2002-2003. Bank suffered a loss of
			Rs.1,45.17 lakh during the year 2002-2003
72.200	-Nil-		and cumulative loss ending 2002-2003 stood at Rs.59.34.55 lakh.
100	1,50,50,000	-Nil-	at N3.37.34.33 lakii.
1,000	2,85,000		Share certificates have been allotted for the entire paid-up capital. The Accounts have been finalised up to 2003-2004. The Bank has
			earned a profit of Rs1.87 lakh; Rs.1.91 lakh
ya manana	-Nil-		and Rs.1.95 lakh during the years 2001-2002
1,000	2,85,000	-Nil-	2002-2003 and 2003-2004 respectively.

STATEMENT

				SIA	LEMENT
S. No.	Name of concern	Year(s) of investment	Туре	Details of i No. of percentage of Go investment to the	shares and overnment
(1)	(2)	(3)	(4)	(5)	
IV	- Co-operative Institutions-(Contd.)				
5	The Baramulla Central Co-operative Bank Limited	Up to 2002-2003	Ordinary	2,715	
		2003-2004		-Nil-	
				2,715	46.59%
6	The Jammu and Kashmir Handloom Fabrics Marketing Co- operative Societies	Up to 2002-2003	Ordinary	508	
	Limited	2003-2004		-Nil-	
				508	33.66%
7	Jammu Rural Bank	Up to 2002-2003	Ordinary	1,40,960	
		2003-2004		-Nil-	
				1,40,960	15.00%
8	Kamraz Rural Bank, Sopore	Up to 2002-2003	Ordinary	15,000	
		2003-2004		-Nil-	
				15,000	15.00%

		Amount invested upto	Face
	declared/interest	the end of 2003-2004	value of
	received and		each share
	credited to		
	Government during		
	the year		
(9)	(8)	(7)	(6)
	Rs.	Rs.	Rs.
Accounts have been finalized up to 200 2003. The Bank has shown a loss of Rs.44.		27,15,000	1,000
lakh during 2002-2003. Cumulative loss sto			
at Rs.44.75 lakh at the end of the year 200		-Nil-	
2003. Share certificates for the entire amou	-Nil-	27,15,000	1,000
of State Government's paid-up capital Rs.27,15,000 have been issued.			
Share certificates for the entire paid-up capit have been allotted. Accounts have be finalized up to 1998-99 and the Institution have suffered a loss of Rs.70.53 lakh during the year 1998-99. Cumulative loss ending 1998-99.		50,800	100
1999 stood at Rs.70.53 lakh.	-Nil-	-Nil-	
	-Nil-	50,800	100
Accounts up to the year 2002-2003 have be finalised. The annual profit for the year 200 2003 has been shown as Rs.9,91.61 lal		1,40,96,000	100
Share certificates for entire paid-up capi	-Nil-	-Nil-	
have been iccued	-Nil-	1,40,96,000	100
-			
Share certificates for entire paid-up capit have been issued. Accounts have be finalized up to the year 2002-2003. The Ba		15,00,000	100
has incurred a loss of Rs.3,71.27 lakh duri			
2002 2002	NU	-Nil-	
2002-2003 and accumulated loss endi March, 2003 amounted to Rs.32,26.60 lakh.	-INII-	-1411-	

				STAT	TEMENT
S. No.	Name of concern	Year(s) of		Details of in	nvestment
			Type	No. of s	shares and
				pero	centage of
				Government is	nvestment
				to the tot	al paid-up
					capital
(1)	(2)	(3)	(4)	(5)	
IV-	- Co-operative Institutions-				
	(Concld.)				
9	The J&K State Co-operative	Up to 2002-2003	Ordinary	13,74,000	
	Agriculture and Rural				
	Development Bank Limited, Srinagar				
		2003-2004		-Nil-	
				13,74,000	30%
10	Co-operative Societies	Up to 2002-2003		Awaited	
		2003-2004		Awaited	
				Awaited	Awaited
				Awaited	Await

Total-IV-Co-operative Institutions

Grand Total

⁽A) The variations in the figures of investment shown in Statement No. 14 and the corresponding progressive expenditure figures in Statement No. 13 are under reconciliation. (September, 2004).

⁽B) Does not include debentures of Rs.96,41,775.

-	3,49,92,54,674		position is awaited (September 2004)
Tivated	24,05,82,418		Kashmir, Jammu. However, lates
Awaited	72,00,000 18,56,26,618	(*) Awaite	-96 as reported by the Registrar, Co-
Awaited	17,84,26,618		Institution-wise details of investment are awaited from the Government. The amount includes Rs.40,30,000 representing amount fraudulently withdrawn on account of the share capital of various Cooperative Institutions by the Drawing and Disbursing Officers
10	-Nil- 1,37,40,000	-Ni	
10	1,37,40,000		The Accounts have been finalised upto the year 2002-2003. The Bank has suffered a loss of Rs.3,68.91 lakh during the year 2002-2003 and the accumulated loss on 31st March, 2003 was Rs.13,95.54 lakh.
(6) Rs.	(7) Rs.	(8) Rs.	(9)
each share	2003-2004	and credited for Government during the year	ne
value of		Amount of divider declared / interest received	ed .

⁽C) Does not include debentures of Rs.1,16,41,755.

⁽D) The figures are provisional as details of investment in Co-operative Societies are awaited (September, 2004).

^(*) Incorporated on the basis of its appearance in Government Accounts 2003-2004 under Major Head 4404-Capital outlay on Dairy Development.

STATEMENT NO. 15 STATEMENT SHOWING THE CAPITAL AND OTHER EXPENDITURE (OTHER THAN ON REVENUE ACCOUNT) TO END OF 2003-2004 AND THE PRINCIPAL SOURCES FROM WHICH THE FUNDS WERE PROVIDED FOR THAT EXPENDITURE

	On 1st April,	During the	On 31st	
	2003	year 2003-	March,	
		2004	2004	
(1)	(2)	(3)	(4)	
	(I	n crores of rupees))	
CAPITAL AND OTHER EXPENDITURE-				
Capital Expenditure-				
Public Works	4,17.87	37.61	4,55.48	
Other General Services	30.03	30.76	60.79	
Social Services-				
Education, Sports, Art and Culture	3,41.59	79.05	4,20.64	
Health and Family Welfare	3,84.74	44.30	4,29.04	
Water Supply, Sanitation, Housing and Urban				
Development	27,19.51	3,29.96	30,49.47	
Information and Broadcasting	0.45	0.68	1.13	
Welfare of Scheduled Castes, Scheduled Tribes				
and other Backward Classes	8.84	4.70	13.54	
Social Welfare and Nutrition	(-) 45.47	27.73	(-)17.74	
Other Social Services	7.18		7.18	
Total- Social Services	34,16.84	# 4,86.42	39,03.26	
Economic Services-				
Agriculture and Allied Activities	8,20.64	2,63.84	10,84.48	
Rural Development	1,94.63	56.09	2,50.72	
Special Areas Programmes	6,81.48	46.69	7,28.17	
Irrigation and Flood Control	6,73.51	98.48	7,71.99	
Energy	42,29.62	5,52.10	47,81.72	
Industry and Minerals	3,36.92	34.07	3,70.99	
Transport	17,84.30	2,43.56	20,27.86	
Communication	0.02	-	0.02	
General Economic Services	4,25.68	30.86	4,56.54	
Total- Economic Services	91,46.80	13,25.69	1,04,72.49	
Total-Capital Expenditure	1,30,11.54	# 18,80.48	1,48,92.02	50 30
Loans and Advances-				
Social Services	54.42	(-)0.67	53.75	-
Economic Services -				-
Agriculture and Allied Activities	43.31	(-) 0.04	43.27	
Rural Development	0.05	-	0.05	

Minus balance is due to more receipts than expenditure.

[#] Differs from previous Finance Accounts by Rs.0.01 crore due to correction.

STATEME	NT NO. 15 (Co.	ncld.)			
	On 1st		During the	On 31st	
	April, 2003	y	ear 2003-04	March, 2004	
(1)	(2)		(3)	(4)	
		(In crores of ru	pees)	
CAPITAL AND OTHER EXPENDITURE-		10.7		n 310 94	
(Concld.)					
Loans and Advances-(Concld.)	*				
Economic Services –(Concld.)					
Special Areas Programmes	1.43			1.43	
Energy	1,34.29		9-1	1,34.29	
Industry and Minerals	3,10.69		33.29	3,43.98	
Transport	2,02.11		25.04	2,27.15	
General Economic Services	2.91		5.88	8.79	
Total- Economic Services	6,94.79		64.17	7,58.96	
Loans to Government Servants	24.17		0.25	24.42	
Total-Loans and Advances	7,73.38		63.75	8,37.13	
Total-Capital and other					
Expenditure	1,37,84.92	#	19,44.23	1,57,29.15	(Y)
PRINCIPAL SOURCES OF FUNDS-					
Debt-					
Internal Debt of the State Government	37,82.27		10,23.40	48,05.67	
Loans and Advances from the Central					
Government	46,00.11		(-)5,01.95	40,98.16	
Small Savings, Provident Funds, etc.	25,98.50	**	2,71.94	28,70.41	
Total-Debt	1,09,80.88	**	7,93.39	1,17,74.27	
Other Receipts-					
Contingency Fund	0.09		(-)0.11	(-)0.02	
Reserve Funds	6,32.10		1,37.78	7,69.88	
Net Balances under Deposits, Advances etc.	2,64.28		(-)51.09	2,13.19	
Remittances	15,92.72		5,85.84	21,78.56	
Total-Other Receipts	24,89.19		6,72.42	31,61.61	
Total-Debt and other Receipts	1,34,70.07	**	14,65.81	1,49,35.88	
Deduct Cash Balances	57.88		(-) 20.92	36.96	
Deduct Investments	48.25			48.25	
Net provision of Funds	1,33,63.94	**	14,86.73	1,48,50.67	(X
Add Revenue Surplus 2003-2004			4,57.50		
Total Provision of Funds for					
2003-2004			19,44.23		

⁽X) and (Y) There is a difference of Rs.8,78.48 crore between the net provision of funds (X) and the net Capital and other expenditure (Y) on 31st March, 2004 which represents net cumulative revenue surplus to the end of the year 2003-2004.

^{**} Differs from previous Finance Accounts by Rs.0.01 crore due to correction.

SECTION-B-DEBT, CONTINGENCY

	SEX	CITON-B-DEBI	STATEMENT
	DETAILED STATEMENT O	OF RECEIPTS, D	
		CONTINGI	ENCY FUND AND
	Head of account		Opening balance
	(1)		(2)
			Rs.
	PART I-CONSOLIDATED FUND-		
	Receipt Heads (Revenue Account)		
	Expenditure Heads (Revenue Account)		
	Expenditure Heads (Capital Account)) -
	E-Public Debt (A)-		
6003-	Internal Debt of the State Government	Cr.	37,82,26,91,093
6004-	Loans and Advances from the Central Government	Cr.	46,00,11,20,339
	Total-E-Public Debt	Cr.	83,82,38,11,432
	F-Loans and Advances (B)-		
6202-	Loans for Education, Sports, Art and Culture	Dr.	7,18,83,358
6210-	Loans for Medical and Public Health	Dr.	2,62,21,428
6211-	Loans for Family Welfare	Dr.	8,728
6216-	Loans for Housing	Dr.	8,03,25,313
	Loans for Urban Development	Dr.	22,95,37,208
6225-	Loans for Welfare of Scheduled Castes, Scheduled Tri	ibes and	
	Other Backward Classes	Dr.	12,65,547
6235-	Loans for Social Security and Welfare	Dr.	8,27,79,081
6245-	Loans for Relief on Account of Natural Calamities	Dr.	5,08,52,123
6250-	Loans for other Social Services	Dr.	13,16,830
6401-	Loans for Crop Husbandry	Dr.	19,78,59,919
6402-	Loans for Soil and Water Conservation	Dr.	5,14,357
6403-	Loans for Animal Husbandry	Dr.	62,75,488
6404-	Loans for Dairy Development	Dr.	30,08,016
6406-	Loans for Forestry and Wild Life	Dr.	1,63,937
6425-	Loans for Co-operation	Dr.	9,86,36,938
6435-	Loans for Other Agricultural Programmes	Dr.	12,66,57,500
	Loans for other Rural Development Programmes	Dr.	5,41,317
6575-	Loans for other Special Areas Programmes	Dr.	1,43,14,065
6801-	Loans for Power Projects	Dr.	1,34,29,05,965

⁽A) For detailed account please see Statement No. 17&17-A

⁽B) For detailed account please see Statement No. 18

⁽C) Please see explanatory note 2 below Statement No. 8

FUND AND PUBLIC ACCOUNT NO. 16

NO. 16		
AND BALANCES UNDER HEADS	OF ACCOUNT RELATING T	O DEBT,
PUBLIC ACCOUNT		
Receipts	Disbursements	Closing balance
(3)	(4)	(5)
Rs.	Rs.	Rs.
82,11,66,66,942		
	77,54,16,60,784	
	18,80,47,82,179	
93,15,75,42,777	82,92,34,93,137 Cr.	48,05,67,40,733
7,18,48,62,631	12,20,44,21,845 Cr.	40,98,15,61,125
1,00,34,24,05,408	95,12,79,14,982 Cr.	89,03,83,01,858
21,57,620	5,33,600 Dr.	7,02,59,338 (C)
3,98,031	1,74,800 Dr.	2,59,98,197 (C)
-	- Dr.	8,728
15,71,093	21,804 Dr.	7,87,76,024 (C)
	- Dr.	22,95,37,208 (C)
987	- Dr.	12,64,560 (C)
32,47,031	- Dr.	7,95,32,050 (C)
*	- Dr.	5,08,52,123 (C)
**	- Dr.	13,16,830 (C)
4,04,216	24,000 Dr.	19,74,79,703 (C)
*	- Dr.	5,14,357
83,828	41,000 Dr.	62,32,660 (C)
=	- Dr.	30,08,016
-	- Dr.	1,63,937
-	- Dr.	9,86,36,938 (C)
	- Dr.	12,66,57,500
-	- Dr.	5,41,317 (C)
	- Dr.	1,43,14,065 (C)
-	- Dr.	1,34,29,05,965 (C)

		STATEMENT
Head of account		Opening balance
(1)		(2)
		Rs.
PART I-CONSOLIDATED FUND-(Concld.)		
F-Loans and Advances-(Concld.)		
6851- Loans for Village and Small Industries	Dr.	37,09,50,435
6853- Loans for Non-Ferrous Mining and Metallurgical Industries	Dr.	1,98,16,481
6855- Loans for Fertilizer Industries	Dr.	(-)3,347
6858- Loans for Engineering Industries	Dr.	33,83,525
6860- Loans for Consumer Industries	Dr.	10,04,10,823
6885- Loans for other Industries and Minerals	Dr.	2,61,23,01,069
7055- Loans for Road Transport	Dr.	2,02,05,54,187
7075- Loans for other Transport Services	Dr.	4,98,967
7452- Loans for Tourism	Dr.	2,90,37,857
7475- Loans for other General Economic Services	Dr.	30,200
7610- Loans to Government Servants etc.	Dr.	24,16,93,524
Total-F-Loans and Advances	Dr.	7,73,37,40,839
Total-Part I-Consolidated Fund		
PART II-CONTINGENCY FUND-		
8000- Contingency Fund	Cr.	8,84,928
Total-Part II-Contingency Fund	Cr.	8,84,928 8,84,928
PART III-PUBLIC ACCOUNT-	_	
I-Small Savings, Provident Funds, etc. (A)-		
8009- State Provident Funds	Cr.	24,16,30,33,776
8011- Insurance and Pension Funds	Cr.	1,82,19,09,784
Total-I-Small Savings, Provident Funds etc.	Cr.	25,98,49,43,560
J-Reserve Funds-	Stores (Sec.	
(a) Reserve Funds Bearing Interest-		
8115- Depreciation / Renewal Reserve Funds	Cr	(-) 1,95,860
Total-8115	Cr.	(-) 1,95,860
8121- General and other Reserve Funds-	4-	
122- Calamity Relief Fund	Cr.	38,59,68,734
Total-8121		38,59,68,734
Total-(a)-Reserve Funds bearing Interest		38,57,72,874

⁽A) For detailed account please see Statement No. 17

⁽C) Please see explanatory note 2 below Statement No. 8

⁽D) Minus balance is under investigation (September, 2004)

⁽E) Figures are under reconciliation with State Government (September, 2004)

Receipts	Disbursements		Closing balance
(3)	(4)		(5)
Rs.	Rs.		Rs.
1,19,340	1,30,000	Dr.	37,09,61,095 (C)
·	-	Dr.	1,98,16,481 (C)
39,000	-	Dr.	(-)42,347 (D)
-	-	Dr.	33,83,525
	-	Dr.	10,04,10,823 (C)
59,00,000	33,88,64,500	Dr.	2,94,52,65,569
÷	25,04,60,000	Dr.	2,27,10,14,187
-		Dr.	4,98,967
66,62,900	5,26,28,794	Dr.	7,50,03,751
-	1,28,00,000	Dr.	1,28,30,200
2,48,19,351	2,72,77,225	Dr.	24,41,51,398
4,54,03,397	68,29,55,723	Dr.	8,37,12,93,165
1,82,50,44,75,747	1,92,15,73,13,668		
1,32,63,053	1,43,43,537	Cr	(-)1,95,556 (B)
1,32,63,053	1,43,43,537	Cr _	(-)1,95,556
6,82,03,18,975	4,21,68,89,629	Cr.	26,76,64,63,122
29,59,21,252	17,99,55,625	Cr.	1,93,78,75,411
7,11,62,40,227	4,39,68,45,254	Cr.	28,70,43,38,533
	8=	Cr.	(-) 1,95,860 (D)
	S .	Cr.	(-) 1,95,860 (D)
58,03,70,500	15,36,29,826	Cr.	81,27,09,408 (E)
58,03,70,500	15,36,29,826		81,27,09,408 (E) 81,25,13,548
58,03,70,500	15,36,29,826		81,25,13,548

⁽B) Rs.41,95,556 (details given in Appendix-I of Appropriation Accounts of 2003-2004) withdrawn from the Contingency Fund have not been recouped to the fund to end of the year 2003-2004. Matter is under correspondence with the State Government (September, 2004).

			STATEMENT
Head of account			Opening balance
(1)			(2)
			Rs.
PART III-PUBLIC ACCOUNT-(Contd.)			
J-Reserve Funds-(Contd.)			
(b) Reserve Funds not bearing interest -			
8222- Sinking Fund		Cr	(-) 2,45,09,358
	Total- 8222	Cr.	(-) 2,45,09,358
8223- Famine Relief Fund-			
101- Famine Relief Fund		Cr	8,66,95,717
	Total-8223	Cr.	8,66,95,717
8225- Roads and Bridges Fund-			
02- State Roads and Bridges Fund-			
101- State Roads and Bridges Fund		Cr.	(-) 1,79,627
_	Total-8225	Cr.	(-) 1,79,627
8226- Depreciation/Renewal Reserve Funds-		-	-
101- Depreciation Reserve Funds of Government Con	nmercial		
Departments / Undertakings		Cr.	4,46,08,42,961
102- Depreciation Reserve Funds of Government Nor	-Commercial		
Departments		Cr.	72,87,95,000
	Total-8226	_	5,18,96,37,961
8229- Development and Welfare Funds-		_	
103- Development Funds for Agricultural Purposes		Cr.	39,45,48,853
109- Co-operative Development Funds		Cr.	2,50,000
200- Other Development and Welfare Fund			-
200 2	Total-8229	Cr.	39,47,98,853
8235- General and other Reserve Funds-		_	
105- General Insurance Fund-Janta Insurance		Cr.	51,85,662
111- Calamity Relief Fund		Cr.	28,35,17,170
112- Calamity Relief Fund-Investment Account		Dr.	10,86,07,092
200- Other Funds		Cr.	2,000
200 one i mas	Total-8235	Cr. –	28,87,04,832
	10.01 0233	Dr.	10,86,07,092
Gross Balance		Cr.	28,87,04,832
Investment		Dr.	10,86,07,092
mvestment		DI.	10,00,07,072

Receipts	Disbursements	Closing balance
(3)	(4)	(5)
Rs.	Rs.	Rs.
-	- Cr.	(-) 2,45,09,358 *
	- Cr	(-) 2,45,09,358
459	- Cr.	8,66,96,176
459	- Cr.	8,66,96,176
-	- Cr.	(-) 1,79,627 *
	- Cr.	(-) 1,79,627
65,08,00,000	- Cr.	5,11,16,42,961
<u>-</u>	- Cr.	72.87.95.000

5,90,80,153 Cr.

7,88,75,077 Cr.

13,79,55,230 Cr.

- Cr.

- Cr.

- Cr.

- Dr.

- Cr.

- Cr.

5,84,04,37,961

40,49,74,085 2,50,000

6,87,99,783

47,40,23,868

1,89,49,818

28,35,17,170

10,86,07,092

20,73,90,138

50,98,57,126

10,86,07,092

50,98,57,126

10,86,07,092 (A)

65,08,00,000

6,95,05,385

14,76,74,860

21,71,80,245

1,37,64,156

20,73,88,138

22,11,52,294

⁻ Dr. 22,11,52,294 13,79,55,230 Cr. - Dr.

^{*} Minus balance is under investigation (September, 2004)

⁽A) Please see foot note (E) at page 212

		STATEMENT
Head of account		Opening balance
(1)		(2)
		Rs.
PART III-PUBLIC ACCOUNT-(Contd.)		
J-Reserve Funds-(Concld.)		
Total-(b) -Reserve Funds not bearing into	erest	
Gross Bal	ance Cr.	5,93,51,48,378
Investr	ment Dr.	10,86,07,092
Total-J-Reserve Fu	nds-	
Gross Bal	ance Cr.	6,32,09,21,252
Investr	ment Dr.	10,86,07,092
K-Deposits and Advances-		
(b) Deposits not bearing interest-		
8443- Civil Deposits-		
101- Revenue Deposits	Cr.	2,44,95,44,433
103- Security Deposits	Cr.	2,39,53,474
104- Civil Court's Deposits	Cr.	6,22,40,125
105- Criminal Court's Deposits	Cr.	30,61,044
106- Personal Deposits	Cr.	12,32,79,420
108- Public Works Deposits	Cr.	2,47,73,24,297
109- Forest Deposits	Cr.	(-) 2,95,93,167
111- Other Departmental Deposits	Cr.	28,90,88,444
112- Deposits for Purchases etc. in India	Cr.	2,52,858
115- Deposits received by Government Commercial Undertaking	ngs Cr.	34,89,849
116- Deposits under various Central and State Acts-		
Deposits under Contract Labour (Regulation and Abolitio	n	
Act 1970)	Cr.	1,000
121- Deposits in connection with Elections	Cr.	1,07,31,410
123- Deposits of Educational Institutions	Cr.	1,81,75,140
800- Other Deposits	Cr.	2,67,02,179*
Total-	8443 Cr.	5,45,82,50,506*

⁽A) Please see explanatory note 2 below Statement No. 8

 ⁽B) Minus balance is under investigation (September, 2004)
 * Differs from previous Finance Accounts by Re.1/- due to rounding.

Receipts	Disbursements		Closing balance
(3)	(4)		(5)
Rs.	Rs.		Rs.
1,08,91,32,998	13,79,55,230	Cr. Dr	6,88,63,26,146 10,86,07,092
1,66,95,03,498	29,15,85,056	Cr. Dr	7,69,88,39,694 10,86,07,092
1,01,66,38,767	2,70,17,67,932	Cr.	76,44,15,268 (A)
1,18,18,490	34,77,460	Cr.	3,22,94,504 (A)
7,00,23,193	2,54,39,473	Cr.	10,68,23,845 (A)
12,22,720	750	Cr.	42,83,014
1,07,22,962	2,29,42,658	Cr.	11,10,59,724
2,73,25,33,240	2,39,84,98,402	Cr.	2,81,13,59,135 (A)
15,94,232	7,09,963	Cr.	(-) 2,87,08,898 (B)
21,53,02,289	1,62,09,047	Cr.	48,81,81,686
1,04,840	29,74,760	Cr.	(-)26,17,062 (B)
7-		Cr.	34,89,849
2-		Cr.	1,000
210		Cr.	1,07,31,620
	19,66,307	Cr.	1,62,08,833 (A)
16,57,38,227	7,21,48,287	Cr.	12,02,92,119
4,22,56,99,170	5,24,61,35,039	Cr.	4,43,78,14,637

	STATEMENT
	Opening balance
	(2)
	Rs.
Cr.	73,97,354
Cr.	4,62,61,860
Cr.	79,04,031
Cr.	20,49,268
Cr.	27,48,277
Cr.	15,25,00,000
Cr.	60,00,000
Cr.	19,29,32,671
	57,93,74,866
	99,71,68,327
-	
Cr.	20,91,50,166
	6,66,45,68,999*
Dr.	3,68,75,482
Dr.	2,63,43,537
550 Dr.	6,32,19,019
ces Dr.	6,32,19,019
ces Cr.	6,60,13,49,980*
_	
Dr.	27,14,84,628
Dr.	24,81,33,634
	Cr.

⁽B) Figures are under reconciliation (September, 2004)

^{*} Differs from previous Finance accounts by Re.1 due to rounding.

Receipts	Disbursements	Closing balance
(3)	(4)	(5)
Rs.	Rs.	Rs.
6,53,25,779	12,38,35,586 Cr.	(-)5,11,12,453 (A)
86,59,96,164	89,10,74,266 Cr.	2,11,83,758
-	- Cr.	79,04,031
(-	- Cr.	20,49,268
-	- Cr.	27,48,277
12,83,00,000	11,87,51,018 Cr.	16,20,48,982
	- Cr.	60,00,000
1,20,50,82,725	1,13,06,95,450 Cr.	26,73,19,946 (B)
1,19,14,488	66,33,62,010 Cr.	(-)7,20,72,656 (A)
2,27,66,19,156	2,92,77,18,330 Cr.	34,60,69,153
4,37,37,000	10,04,11,471 Cr.	15,24,75,695
4,37,37,000	10,04,11,471 Cr.	15,24,75,695
6,54,60,55,326	8,27,42,64,840 Cr.	4,93,63,59,485
1,65,71,69,360	1,64,68,44,715 Dr.	2,65,50,837
-	15,61,667 Dr.	2,79,05,204
1,65,71,69,360	1,64,84,06,382 Dr.	5,44,56,041
1,65,71,69,360	1,64,84,06,382 Dr.	
8,20,32,24,686	9,92,26,71,222 Cr.	4,88,19,03,444
19,15,41,124	10,30,77,151 Dr.	18,30,20,655
21,34,59,859	19,82,97,053 Dr.	23,29,70,828 (C) (D)

⁽C) Out of recoveries of Rs. 5,02,33,758 for the period from January, 1977 to March, 1977 on account of General Provident Fund, State Life Insurance and advances booked under this head in the accounts for 1976-1977 due to destruction of records and awaiting adjustments under the final heads of account, an amount of Rs.2,08,57,041 has so far been adjusted in the accounts (September, 2004)

⁽D) Rs.22,25,52,322 (Cr.) and (-) Rs.8,62,070 (Dr.) were booked under the head in 1976-77 accounts for want of minor head-wise details for the period from April, 1976 to December, 1976. Of these Rs. (Dr.) 26,36,432 and Rs.(Cr.)2,09,63,196 have so far been adjusted in the accounts. The remaining amounts are still to be adjusted in final heads of accounts (September, 2004)

		STATEMENT
Head of account		Opening balance
(1)		(2)
		Rs.
PART III-PUBLIC ACCOUNT-(Contd.)		
L-Suspense and Miscellaneous (Concld.)		
(b) Suspense-(Concld.)		
8658- Suspense Account-(Concld.)		
107- Cash Settlement Suspense Account	Dr.	6,69,04,809
111- Departmental Adjusting Account	Dr.	45,23,42,508
112- Tax deducted at source (TDS) Suspense	Cr.	41,04,07,809
113- Provident Fund Suspense	Dr.	2,33,72,132
120- Additional Dearness Allowance Deposit Suspense Account	Dr.	1,52,56,038
123- All India Service Officer's Group Insurance Scheme	Cr.	32,62,708
Total-8658	Dr.	66,38,23,232
Total-(b)-Suspense	Dr.	66,38,23,232
(c) Other Accounts-		
8670- Cheques and Bills-		
103- Departmental Cheques	Dr.	3,29,98,61,937
Total-8670	Dr.	3,29,98,61,937
8671- Departmental Balances-		
101- Civil	Dr.	(-)64,31,887
Total-8671		
8672- Permanent Cash Imprest-	_	No.
101- Civil	Dr.	12,19,404
Total-8672		
8673- Cash Balance Investment Account-	-	
101- Cash Balance Investment Account	Dr.	37,38,58,811
Total-8673	Dr.	37,38,58,811
Total-(c)-Other Accounts		
Total-L-Suspense and Miscellaneous		4,33,23,31,497

	Receipts	Disbursements		Closing balance
	(3)	(4)		(5)
	Rs.	Rs.		Rs.
	ž.		Dr.	6,69,04,809
	-		Dr.	45,23,42,508
	26,63,88,044	21,66,29,418	Cr.	46,01,66,435
	-	~	Dr.	2,33,72,132
	-		Dr.	1,52,56,038
	65,251	3,52,212	Cr.	29,75,747
	67,14,54,278	51,83,55,834	Dr.	51,07,24,788
	67,14,54,278	51,83,55,834	Dr.	51,07,24,788
	2,71,59,75,114	1,67,82,57,003	Dr	2,26,21,43,826
	2,71,59,75,114	1,67,82,57,003	Dr _	2,26,21,43,826
	19,90,80,417	18,13,96,438	Dr.	(-)2,41,15,866 (B)
	19,90,80,417	18,13,96,438	Dr.	(-)2,41,15,866
	-		Dr.	12,19,404
		*	Dr.	12,19,404
		/ .	Dr.	37,38,58,811 (C)
	-	// .	Dr.	37,38,58,811
	2,91,50,55,531	1,85,96,53,441	_	2,61,31,06,175
3	3,58,65,09,809	2,37,80,09,275	_	3,12,38,30,963

⁽B) Minus balance is under investigation (September, 2004)
(C) Details of investments are awaited from the State Government (September, 2004)

		STATEMENT
Head of account		Opening balance
(1)		(2)
V		Rs.
PART III-PUBLIC ACCOUNT-(Concld.)		
M-Remittances-		
(a) Money orders, Remittances and Adjustments between	ı the	
officers rendering Accounts to the same Accountant C	General,	
etc. and other Remittances-		
8782- Cash Remittances and Adjustments between the Officers	rendering	
Accounts to the same Accountant General / Accounts Of	ficer-	
101- Cash Remittances between Treasuries and Currency Ches	sts Cr.	3,56,52,33,848
102- Public Works Remittances	Cr.	12,59,18,09,363
103- Forest Remittances	Cr.	48,75,20,446
104- Remittances of Government Commercial Undertakings	Dr.	10,04,52,205
108- Other Departmental Remittances	Cr.	8,29,543
110- Miscellaneous Remittances	Dr.	55,61,65,716
	Гotal-8782 Сr.	15,98,87,75,279
Total-(a)-Money orders, Remittances and Ad	justments	
between the officers rendering Accounts to	the same	
Accountant General, etc. and other Re-	mittances- Cr.	15,98,87,75,279
(b) Inter-Government Adjustment Accounts-	-	
8786- Adjusting Account between Central and State Governme	nts Dr.	5,46,42,884
8793- Inter-State Suspense Account	Dr.	68,83,322
Total-(b)-Inter-Government Adjustmen	t Account Dr.	6,15,26,206
Total-M-Re	emittances Cr.	15,92,72,49,073
Total-Part III-Publi	c Account	
Total-Part I, Part II and Part III- Receipts/Disb	ursements	
N-Cash Balance-		
8999-Cash Balance (A)		
Gr	and Total	
(A) Abstract of Opening and Closing Cash Balances:-		
	ing Balance	Closing Balance
	19,13,87,752	22,96,78,527
	37,51,99,193	13,16,41,112(B)
(iii)Remittances in Transit	1,22,25,475	83,33,831(C)

Receipts	Disbursements	Closing balance
(3)	(4)	(5)
Rs.	Rs.	Rs.

70 22 700
,78,32,700
,01,77,719
,06,51,135 (D)
,19,77,394
,44,32,965
,07,40,949
,15,10,246
,15,10,246
,46,42,884
,12,26,247
,58,69,131
,56,41,115
,

⁽B) There was a difference of Rs.83,484 as on 31st March, 2004 between the figures reflected in the accounts (Rs.13,16,41,112) and those intimated by Finance Department (Rs.13,17,24,596). The difference is under reconciliation (September, 2004).

⁽C) Please see foot note (B) at page 48 of Statement No. 7

⁽D) Analysis and settlement of balances brought forward from the period prior to March, 1977 has been rendered difficult due to destruction of records in fire; the matter is still under investigation (September, 2004)

^{*} Differs with the previous Finance Accounts by Re.1/- due to rounding.

STATEMENT DETAILED STATEMENT OF DEBT AND OTHER

Description of Debt		Balance on
		Ist April, 2003
(1)		(2)
		Rs.
E-PUBLIC DEBT-		
6003- Internal Debt of the State Government-		
101- Market Loans bearing interest (A)		16,39,66,80,363
103- Loans from Life Insurance Corporation of India		3,45,49,39,394
104- Loans from General Insurance Corporation of India		14,46,76,276
105- Loans from the National Bank for Agricultural and Ru	ral	
Development		3,88,32,53,397
107- Loans from the State Bank of India and other Banks		13,81,09,65,553
108- Loans from National Co-operative Development Corpo	oration	15,34,600
109- Loans from Other Institutions (A)		13,06,41,510
Total-6003-Internal Debt of the State	Government	37,82,26,91,093
6004- Loans and Advances from the Central Government	t-	
01- Non-Plan Loans-		
102- Share of Small Savings Collections		17,97,74,24,960
201- House Building Advances to All India Service Officer	S	54,48,863
800- Other Loans		5,06,63,300
	Total-01	18,03,35,37,123
02- Loans for State/Union Territory Plan Schemes-		
101- Block Loans		22,10,76,27,847
	Total-02	22,10,76,27,847
03- Loans for Central Plan Schemes-	-	
255- Police-		
Modernisation of Police Force		40,70,77,321
308- Area Development-		
Command Area Development Programme		1,03,91,600
312- Fisheries-		
Fish Farm Development		32,08,800
	Total-03	42,06,77,721
04- Loans for Centrally Sponsored Schemes-		4
283- Housing and Urban Development-		
Integrated Development of Small and Medium Towns		35,66,95,090

No. 17 INTEREST BEARING OBLIGATIONS OF GOVERNMENT

Additions during the year	Discharges during the year	Balance on
The second secon		31st March, 2004
(3)	(4)	(5)
Rs.	Rs.	Rs.
5,22,12,27,000	44,56,00,000	21,17,23,07,363
1,04,54,11,766	29,66,72,988	4,20,36,78,172
2,00,00,000	2,12,71,998	14,34,04,278
	34,92,23,700	3,53,40,29,697
(83,4\$,85,25,021)	81,80,43,77,443	15,46,51,13,131 (F
-	/ -	15,34,600 3,53,66,73,402
3,41,23,78,990	63,47,008	3,53,66,73,492
93,15,75,42,777	82,92,34,93,137	48,05,67,40,733
2,53,66,54,000	8,66,04,63,982	11,85,36,14,978
=	-	54,48,863
10,99,70,000	11,01,78,334	5,04,54,966
2,64,66,24,000	8,77,06,42,316	11,90,95,18,807
3,03,56,78,631	1,44,21,47,029	23,70,11,59,449
3,03,56,78,631	1,44,21,47,029	23,70,11,59,449
3,03,50,76,051	1,44,21,47,027	23,70,11,33,443
49,45,60,000	-	90,16,37,321
	4	1,03,91,600
		32,08,800
49,45,60,000		91,52,37,721
/		71,52,51,121
		35,66,95,090

⁽B) Figures are under reconciliation (September, 2004)

		STATEMENT
Description of Debt		Balance on
		Ist April, 2003
1)		(2)
		Rs.
E-PUBLIC DEBT-(Contd.)		
6004- Loans and Advances from the Central Government-	(Contd.)	
04- Loans for Centrally Sponsored Schemes-(Concld.)		
298- Co-operation-		
Consumer Co-operatives-		
Development of Urban Consumer Co-operatives		48,10,929
Co-operative Public Distribution System		52,90,767
305- Agriculture-		
Construction of Godown		73,14,500
Manures and Fertilizers		1,60,00,000
Dairy Development		12,13,334
Macro Management		-
307- Soil and Water Conservation-		
Soil Conservation Schemes-		
Soil Conservation Works in Water Sheds of River Valle	ey	
Projects-		
(i) Soil, Water and Tree Conservation in Himalayas		72,99,784
(ii) National Water Shed		84,11,579
(iii) Catchment of River Valley Projects, Pohru		8,51,69,974
(iv) Strengthening of State Land Use Board		15,22,668
(v) Catchment of River Valley Project (Thein Dam)		4,25,82,750
321- Village and Small Industries-		
Handloom Industries-		
Share Capital Assistance for Handloom Development C	ornoration-	
Intensive Handloom Development Schemes (Modernisa		
· · · · · · · · · · · · · · · · · · ·	tion of	1,43,23,354
looms)		
State Apex Societies and Handloom Development Corp	oration	1,32,51,986
District Industries Centre		72,81,570
337- Roads and Bridges-		70.00.500
Roads of Inter-State Importance	T-1-1-04	79,00,500 57,90,68,785
24 W 114 114	Total-04	37,90,08,783
06- Ways and Means Advances-		
800- Other Ways and Means Advances-		0 24 53 902
Advances for Flood Relief	T-4-1 06	9,24,53,802 9,24,53,802
07. Des 1004 05 I	Total-06	9,24,33,802
07- Pre-1984-85 Loans-		2 25 27 540
101- Rehabilitation of Displaced Persons, Repatriates, etc.		3,35,37,548
102- National Loan Scholarship Schemes		15,45,927

Additions during the year	Discharges during the year	Balance on
		31st March, 2004
(3)	(4)	(5)
Rs.	Rs.	Rs.
	Nac	48,10,929
	-	52,90,767
		32,70,707
-	-	73,14,500
-		1,60,00,000
-	-	12,13,334
80,00,000	-	80,00,000
		70 00 70
-	-	72,99,784
		84,11,579
		8,51,69,974 15,22,668
-	-	4,25,82,750
	-	4,23,62,730
-	-	1,43,23,354
-	-	1,32,51,986
		72,81,570
		79,00,500
.80,00,000		58,70,68,785
1,00,00,00,000	1,00,00,00,000	9,24,53,802
1,00,00,00,000	1,00,00,00,000	9,24,53,802
	2	3,35,37,548
_		15,45,927

	STATEMENT
Description of Debt	Balance on
	Ist April, 2003
(1)	(2)
	Rs.
E-PUBLIC DEBT-(Concld.)	
6004- Loans and Advances from the Central Government-(Concld.)	
07- Pre-1984-85 Loans-(Concld.)	
105- Small Savings Loans	14,06,82,750
107- Pre-1979-80 Consolidated Loans reconsolidated into 25 years and	
30 years loans-	
Other Consolidated Loans	1,20,65,04,000
109- Rehabilitation of Gold Smiths	20,42,838
800- Other Loans-	
(i) Consolidated Loans 1984-85 (A)	2,04,91,91,998
(ii) 15 years Consolidated Loans 1990 and 1991	1,33,42,50,000
Total-07	4,76,77,55,061
Total-6004	46,00,11,20,339
Total-E-Public Debt	83,82,38,11,432
I- SMALL SAVINGS, PROVIDENT FUNDS, ETC	
(b) Provident Funds-	
8009- State Provident Funds-	
01- Civil-	
101- General Provident Fund	23,73,82,30,296
102- Contributory Provident Fund	10,45,71,521
104- All India Services Provident Fund	32,02,31,959
Total-01	24,16,30,33,776
Total-8009	24,16,30,33,776
Total-(b)-Provident Funds	24,16,30,33,776

⁽A) Differs by Rs.2,60,30,194 (Rehabilitation of Gold Smiths: Rs.4,34,001; National Loan Scholorship Scheme: Rs.4,79,999; Small Savings Collections: Rs.94,08,307 and Other Consolidated Loans: Rs.1,57,07,887) from the figures intimated by the Pay and Accounts Offices of the Ministries / Departments concerned of the Government of India. The matter about reconciliation is under correspondence with the State Government as the loans were consolidated by the Government of India on the basis of figures supplied by the State Government(September, 2004).

N.T.	17	10	/ 1 N
No.	1/	(Con	td.)

Additions during the year D	ischarges during the year	Balance on
		31st March, 2004
(3)	(4)	(5)
Rs.	, Rs.	Rs.
. . €	2,35,26,000	11,71,56,750
_	13,02,15,500	1,07,62,88,500
	*	20,42,838
-	17,07,66,000	1,87,84,25,998
-	66,71,25,000	66,71,25,000
	99,16,32,500	3,77,61,22,561
7,18,48,62,631	12,20,44,21,845	40,98,15,61,125
1,00,34,24,05,408	95,12,79,14,982	89,03,83,01,858 (
6,81,14,24,538	4,21,63,59,256	26,33,32,95,578
86,69,133	5,00,373	11,27,40,281
2,25,304	30,000	32,04,27,263
6,82,03,18,975	4,21,68,89,629	26,76,64,63,122
6,82,03,18,975	4,21,68,89,629	26,76,64,63,122
6,82,03,18,975	4,21,68,89,629	26,76,64,63,122

⁽B) Figures are under reconciliation.(September, 2004)

	STATEMENT
Description of Debt	Balance on
	Ist April, 2003
(1)	(2)
	Rs.

I- SMALL SAVINGS, PROVIDENT FUNDS, ETC.-(Concld.)

(c) Other Accounts-

00.		•		** *
201	1	Insurance and	Dencion	hunde
OUL	-	misurance and	I CHSIOH	I unus-

105- State Government Insurance Fund		1,79,50,99,628
106- Other Insurance and Pension Funds-		
(i)Srinagar Municipal Pension Fund		3,54,21,532
(ii) Jammu Municipal Pension Fund		23,72,539
(iii) TAC/NAC Pension Fund		(-)2,09,69,037*
(iv) Other Insurance and Pension Funds		99,85,122
	Total -106	2,68,00,156*
	Total-8011	1,82,19,09,784*
		1 00 10 00 5011

Total-(c)-Other Accounts 1,82,19,09,784*
Total-I-Small Savings, Provident 25,98,49,43,560*
Grand Total 1,09,80,87,54,992*

⁽A) Minus balance is under investigation (September, 2004)

^{*} Differs from previous Finance Account by Re.1 due to correction.

Additions during the year	Discharges during the year	Balance on
		31st March, 2004
(3)	(4)	(5)
Rs.	Rs.	Rs.
23,90,64,761	8,66,69,897	1,94,74,94,492
18,71,613	3,35,49,482	37,43,663
27,688	2,15,20,454	(-)1,91,20,227 (A
50,60,316	2,72,07,846	(-)4,31,16,567 (A)
4,98,96,874	1,10,07,946	4,88,74,050
5,68,56,491	9,32,85,728	(-)96,19,081 (A
29,59,21,252	17,99,55,625	1,93,78,75,411 (B
29,59,21,252	17,99,55,625	1,93,78,75,411
7,11,62,40,227	4,39,68,45,254	28,70,43,38,533
		1 12 2 1 2 1 1 2 1 1

99,52,47,60,236

1,17,74,26,40,391

1,07,45,86,45,635

⁽B) Balances are under reconciliation (September, 2004)

	ANNEXUREE TO
Description of Debt	Balance on Ist April,
	2003
(1)	(2)
	Rs.
E- PUBLIC DEBT-	
6003- Internal Debt of the State Government-	
101- Market Loans Bearing Interest-	
12.30% J&K State Development Loans 2007	34,14,80,000
13.50% J&K State Development Loans 2007	50,00,00,000
11.50% J&K State Development Loans 2008	14,28,40,000
12.15% J&K State Development Loans 2008	59,99,70,000
11.50% J&K State Development Loans 2009	26,15,25,000
11.85% J&K State Development Loans 2009	50,44,00,000
12.25% J&K State Development Loans 2009	50,00,00,000
10.52% J&K State Development Loans 2010	38,64,58,875
11.50% J&K State Development Loans 2010	28,80,00,000
12.00% J&K State Development Loans 2010	50,00,00,000
8.50% J&K State Development Loans 2011	45,00,00,000
9.45% J&K State Development Loans 2011	38,71,00,000
10.35% J&K State Development Loans 2011	30,00,00,000
10.50% J&K State Development Loans 2011	1,50,00,00,000
11.50% J&K State Development Loans 2011	31,68,00,000
6.80% J&K State Development Loans 2012	30,36,60,000
7.80% J&K State Development Loans 2012	61,14,00,000
7.80% J&K State Development Loans 2012	45,54,44,000
8.00% J&K State Development Loans 2012	70,00,00,000
	41,92,26,488
8.00% J&K State Development Loans 2012	1,23,88,00,000
8.30% J&K State Development Loans 2012	28,82,25,000
11.50% J&K State Development Loans 2012	
6.60% J&K State Development Loans 2013	2,11,99,00,000
6.75% J&K State Development Loans 2013	87,00,00,000
13.50% J&K State Development Loans 2013 (A)	44,56,00,000
6.40% J&K State Development Loans 2013	-
6.40% J&K State Development Loans 2013	-
6.95% J&K State Development Loans 2013	· **
6.35% J&K State Development Loans 2013	#6
12.50% J&K State Development Loans 2014	56,68,00,000
5.85% J&K State Development Loans 2015	#
14.00% J&K State Development Loans 2015	1,39,90,51,000
Total-101-Market Loans Bearing Interest	16,39,66,80,363
103- Loans from the Life Insurance Corporation of India	3,45,49,39,394
104- Loans from the General Insurance Corporation Of India	14,46,76,276

Additions during the year	Discharges during the	Balance on 31st
	year	March, 2004
(3)	(4)	(5)
Rs.	Rs.	Rs.
_		34,14,80,000
-	-	50,00,00,000
-	-	14,28,40,000
	=	59,99,70,000
-	-	26,15,25,000
		50,44,00,000
-	-	50,00,00,000
-	-	38,64,58,875
*	-	28,80,00,000
-	-,	50,00,00,000
(**		45,00,00,000
-	÷	38,71,00,000
-	<u> </u>	30,00,00,000
-	-	1,50,00,00,000
-	+	31,68,00,000
-	-	30,36,60,000
1	-	61,14,00,000
	.	45,54,44,000
-		70,00,00,000
	-	41,92,26,488
~	-	1,23,88,00,000
		28,82,25,000
-	-	2,11,99,00,000
-	-	87,00,00,000
	44,56,00,000	-
1,15,66,00,000	÷	1,15,66,00,000
8,00,00,000	<u>≅</u>	8,00,00,000
6,00,00,000	-	6,00,00,000
3,74,98,27,000		3,74,98,27,000
5,71,70,27,000	-	56,68,00,000
17,48,00,000	-	17,48,00,000
17,40,00,000		1,39,90,51,000
5,22,12,27,000 (B)	44,56,00,000	21,17,23,07,363 (B
1,04,54,11,766	29,66,72,988	4,20,36,78,172
2,00,00,000	2,12,71,998	14,34,04,278

⁽B) Figures are at variance with the figures communicated by the Reserve Bank of India

	ANNEXUREE TO
Description of Debt	Balance on Ist April,
	2003
1)	(2)
	Rs.
E- PUBLIC DEBT-(Concld.)	
6003- Internal Debt of the State Government-(Concld.)	
105- Loans from National Bank For Agriculture & Rural	3,88,32,53,397
Development	
107- Loans from State Bank of India and other Banks (Ways &	13,81,09,65,553
means Advances from J&K Bank Limited)	
108- Loans from National Co-operatives	15,34,600
109- Loans from other institutions	
(i) Loans from Khadi & Village Industries Commission	2,58,550
(ii) Loans from Rural Electrification Corporation Limited	6,69,50,000
(iii) Loans from United India Insurance Company	2,00,00,000
(iv) Loans from Housing Development Finance Corporation	4,34,32,960
(v) Loans from National Small Savings Fund	+
(vi) Loans from Housing and Urban Development Corporation	_
Total-109-Loans from other institutions	13,06,41,510
Total-6003-Internal Debt of the State Government	37,82,26,91,093

STATEMENT No. 17 (Concld.)

Additions during the year	Discharges during the	Balance on 31st
	year	March, 2004
(3)	(4)	(5)
Rs.	Rs.	Rs.
*	34,92,23,700	3,53,40,29,697
83,45,85,25,021	81,80,43,77,443	15,46,51,13,131 (A
	-	15,34,600
	7-	2,58,550
87,34,100	-	7,56,84,100
*		2,00,00,000
(-)2,59,33,000 (B)	25,00,008	1,49,99,952
3,38,49,64,890	<u> </u>	3,38,49,64,890
4,46,13,000	38,47,000	4,07,66,000
3,41,23,78,990	63,47,008	3,53,66,73,492
93,15,75,42,777	82,92,34,93,137	48,05,67,40,733

⁽A) Figures are under reconciliation (September, 2004)

⁽B) Minus figures are due to rectification of previous misclassification.

STATEMENT
DETAILED STATEMENT OF LOANS

DE	TAILED STATE	MENT OF LOANS
Head of account	Balance as	Advanced during
	on Ist April	the year
(1)	(2)	(3)
	Rs.	Rs.
F - LOANS AND ADVANCES-		
Loans for Social Services-		
(a) Education, Sports, Art and Culture-		
6202- Loans for Education, Sports, Art and Culture-		
01- General Education-		
203- University and Higher Education	14,52,447	1,99,500
600- General	2,40,69,592	
Total-01	2,55,22,039	1,99,500
02- Technical Education-		
800- Other Loans	4,27,56,116	
Total-02	4,27,56,116	-
03- Sports and Youth Services-		
800- Other Loans	36,05,203	3,34,100
Total-03	36,05,203	3,34,100
Total-6202	7,18,83,358	5,33,600
Total-(a)-Education, Sports, Art and Culture	7,18,83,358	5,33,600
(b) Health and Family Welfare-	7,10,05,550	3,33,000
6210- Loans for Medical and Public Health-		
01- Urban Health Services-		
800- Other Loans	37,93,753	66,400
Total-01	37,93,753	66,400
03- Medical Education, Training and Research-	51,75,155	00,400
105- Allopathy	1,27,47,272	120
200- Other Systems	4,63,948	
Total-03	1,32,11,220	
04- Public Health-	1,52,11,220	
800- Other Loans	92,506	
Total-04	92,506	
80- General-	92,300	
800- Other Loans	91,23,949	1,08,400
Total-80	91,23,949	1,08,400
Total-6210		
10tai-6210_	2,62,21,428	1,74,800

NO. 18 AND ADVANCES MADE BY THE GOVERNMENT

Interest received and credited to revenue	Balance on	Repaid during the	Total
	31st March, 2004	year (5)	(4)
(7) Rs.	(6) Rs.	(5) Rs.	(4) Rs.
TO.	R5.	KS.	RS.
	11,27,221	5,24,726	16,51,947
	2,35,84,421	4,85,171	2,40,69,592
	2,47,11,642	10,09,897	2,57,21,539
	4,27,50,516	5,600	4,27,56,116
	4,27,50,516	5,600	4,27,56,116
	27,97,180	11,42,123	39,39,303
	27,97,180	11,42,123	39,39,303
6,44,143	7,02,59,338	21,57,620	7,24,16,958
6,44,143	7,02,59,338	21,57,620	7,24,16,958
	37,40,156	1,19,997	38,60,153
	37,40,156	1,19,997	38,60,153
	1,27,01,497	45,775	1,27,47,272
	4,62,948	1,000	4,63,948
	1,31,64,445	46,775	1,32,11,220
	91,306	1,200	92,506
	91,306	1,200	92,506
	90,02,290	2,30,059	92,32,349
	90,02,290	2,30,059	92,32,349
	2,59,98,197	3,98,031	2,63,96,228

		STATEMENT
Head of account	Balance on	Advanced during
	1st April, 2003	the year
	201	(2)
(1)	(2)	(3)
F - LOANS AND ADVANCES-(Contd.)	Rs.	Rs.
Loans for Social Services-(Contd.)		
(b) Health and Family Welfare-(Concid.)		
6211- Loans for Family Welfare-		
800- Other Loans	8,728	-
Total-6211	8,728	-
Total-(b)-Health and Family Welfare	2,62,30,156	1,74,800
(c) Water Supply, Sanitation, Housing and Urban		
Development-		
6216- Loans for Housing-		
02- Urban Housing-		
201- Loans to Housing Boards	55,96,486	-
800- Other Loans	2,32,67,705	
Total-02	2,88,64,191	-
03- Rural Housing-		
201- Loans to Housing Boards	3,07,00,000	
800- Other Loans	2,07,59,622	21,804
Total-03	5,14,59,622	21,804
80- General-		
201- Loans to Housing Boards	1,500	
Total-80	1,500	
Total-6216	8,03,25,313	21,804
6217- Loans for Urban Development-		
01- State Capital Development-		
191- Loans to Local Bodies, Corporations, etc Loans to Municipalities	5 17 44 (02	
Loans to Municiparities Loans to Development Authority, Srinagar	5,17,44,623	
800- Other Loans	1,91,78,000	
Total-01	4,13,72,340	
Total-01	11,22,94,963	

NIA	10	10-	
NU	. 18	(Cor	ma. I

Interest received	Balance on	Repaid during the	Total
and credited to revenue	31st March, 2004	year	
(7	(6)	(5)	(4)
Rs	Rs.	Rs.	Rs.
	8,728		8,728
	8,728		8,728
	2,60,06,925	3,98,031	2,64,04,956
	52,04,553	3,91,933	55,96,486
	2,28,11,656	4,56,049	2,32,67,705
	2,80,16,209	8,47,982	2,88,64,191
	3,07,00,000		3,07,00,000
	2,00,58,315	7,23,111	2,07,81,426
	5,07,58,315	7,23,111	5,14,81,426
	1,500	-	1,500
	1,500	-	1,500
58,63	7,87,76,024	15,71,093	8,03,47,117
	5,17,44,623		5,17,44,623
	1,91,78,000	-	1,91,78,000
	4,13,72,340		4,13,72,340
	11,22,94,963		11,22,94,963

		STATEMENT
Head of account	Balance on	Advanced during
	1st April, 2003	the year
(1)	(2)	(3)
	Rs.	Rs.
F - LOANS AND ADVANCES-(Contd.)		
Loans for Social Services-(Contd.)		
(c) Water Supply, Sanitation, Housing and Urban		
Development-(Concld.)		
6217- Loans for Urban Development-(Concld.)		
03- Integrated Development of Small and Medium Towns-		
191- Loans to Local Bodies, Corporations etc.	3,58,70,634	
Total-03	3,58,70,634	-
60- Other Urban Development Schemes-		
800- Other Loans	8,13,71,611	·
Total-60	8,13,71,611	-
Total-6217	22,95,37,208	-
Total-(c)- Water Supply, Sanitation Housing and	30,98,62,521	21,804
Urban Development_		
(e) Welfare of Scheduled Castes, Scheduled Tribes		
and other Backward Classes -		
6225- Loans for Welfare of Scheduled Castes, Scheduled		
Tribes and other Backward Classes-		
01- Welfare of Scheduled Castes-		
800- Other Loans	8,19,640	-
02- Welfare of Scheduled Tribes -		
800- Other Loans	4,03,742	-
03- Welfare of Backward Classes-		
800- Other Loans	42,165	
Total-6225	12,65,547	
Total-(e)-Welfare of Scheduled Castes, Scheduled	12,65,547	-
Tribes and other Backward Classes		

	7 11	
NO. 18 (ontd.)	١

Interest received	Balance on	Repaid during the	Total
and credited to revenue	31st March, 2004	year	
(7)	(6)	(5)	(4)
Rs.	Rs.	Rs.	Rs.
	3,58,70,634	-	3,58,70,634
	3,58,70,634		3,58,70,634
	8,13,71,611		8,13,71,611
	8,13,71,611		8,13,71,611
	22,95,37,208		22,95,37,208
	30,83,13,232	15,71,093	30,98,84,325

8,19,640	¥	8,19,640
4,03,742	987	4,02,755
42,165	-	42,165
12,65,547	987	12,64,560
12,65,547	987	12,64,560

Head of account	Balance on	Advanced during
		_
	1st April, 2003	the year
(1)	(2)	(3)
	Rs.	Rs.
F - LOANS AND ADVANCES-(Contd.)		
Loans for Social Services-(Concld.)		
(g) Social Welfare and Nutrition-		
6235 Loans for Social Security and Welfare-		
01- Rehabilitation-		
112- Relief and Rehabilitation of Persons affected by		
Indo-Pak Conflict, 1971-		
(i) Loans to Persons in Border Areas Affected by	48,20,331	-
Raids and Military Operations		
(ii) Loans to Chamb and Jourian Refugees	3,95,15,255	-
202- Other Rehabilitation Schemes	62,36,463	-
Total-01	5,05,72,049	
60- Other Social Security and Welfare Programmes-		
200- Other Programmes-		
Loans to Gold Smiths	38,16,248	
800- Other Loans-		
(i) Other Social Security and Welfare Programmes	1,87,17,537	-
(ii) Distress Loans	96,73,247	
Total-60	3,22,07,032	-
Total-6235	8,27,79,081	-
6245- Loans for Relief on account of Natural Calamities-		
03- Fire and other Calamities -		
800- Other Loans -		
(i) Loans to sufferers from Fire and other Calamities	4,48,24,114	2
(ii) Natural Calamities	60,28,009	2
Total-6245	5,08,52,123	
Total-(g)-Social Welfare and Nutrition	13,36,31,204	
(h) Others-	10,00,01,204	
6250- Loans for other Social Services-		
800- Other Loans-		
Employment	13,16,830	100
Total-6250	13,16,830	
Total-(h)-Others	13,16,830	
Total-Loans for Social Services	54,41,89,616	7,30,204

		2 -	212
NO.	18	(Con	td)

Interest receive	Balance on	Repaid during the	Total
and credited t revenu	31st March, 2004	year	
(7	(6)	(5)	(4)
Rs	Rs.	Rs.	Rs.
		8	
	48,20,331	31	48,20,331
	3,95,15,255	_	3,95,15,255
	62,36,041	422	62,36,463
	5,05,71,627	422	5,05,72,049
	38,16,248	-	38,16,248
	1 54 70 029	22.46.600	1 07 17 527
	1,54,70,928 96,73,247	32,46,609	1,87,17,537 96,73,247
	2,89,60,423	32,46,609	3,22,07,032
27,34	7,95,32,050	32,47,031	8,27,79,081
	1,75,52,000	32,11,031	0,27,79,001
	4,48,24,114	-	4,48,24,114
	60,28,009		60,28,009
	5,08,52,123		5,08,52,123

			STATEMENT
Head of account		Balance on	Advanced during
		1st April, 2003	the year
11)		(2)	(2)
(1)		(2) Rs.	(3) Rs.
F - LOANS AND ADVANCES-(Contd	.)	RS.	103.
Loans for Economic Services -	.,		
(a) Loans for Agriculture and Allied Act	ivities -		
6401- Loans for Crop Husbandry-			
106- High Yielding Varieties Programmes		38,25,034	
111- Agricultural Education		7,09,71,138	-
113- Agricultural Engineering		2,91,82,164	-
119- Horticulture and Vegetable Crops		48,52,616	8
800- Other Loans-			
(i) Taccavi Advances		1,38,09,800	-
(ii) Other Agricultural Loans	_	7,52,19,167	24,000
	Total-6401_	19,78,59,919	24,000
6402- Loans for Soil and Water Conservation -			
102- Soil conservation	_	5,14,357	
	Total-6402_	5,14,357	
6403 Loans for Animal Husbandry-		72.22.722	
109- Extension and Training		43,50,447	-
800- Other Loans		19,25,041	41,000
	Total-6403_	62,75,488	41,000
6404- Loans for Dairy Development-		20.00.016	
102- Dairy Development Projects	T . 1 6404	30,08,016	
(100 T	Total-6404_	30,08,016	
6406- Loans for Forestry and Wild Life-			
104- Forestry-		1 (2 027	
Loans for Forest	T-+-1 6406	1,63,937	
6425 Leans for Co exerction	Total-6406_	1,63,937	
6425- Loans for Co-operation-			
107- Loans to Credit Co-operatives- (i) Loans to Co-operative Banks		44,95,251	12
(ii)Advances to Co-operative Banks for		77,86,200	
Procurement of local Grain		77,00,200	
(iii) Debentures of Land Development B	ank	65,52,000	
(iii) Decentures of Land Development B	ank	05,52,000	

MICO	10	10	(1)
763	. 18	(Con	

Interest received	Balance on	Repaid during the	Total
and credited to revenue	31st March, 2004	year	
4-	(6)	4	
(7	(6)	(5)	(4)
Rs	Rs.	Rs.	Rs.
	38,25,034	2	38,25,034
	7,09,71,138	-	7,09,71,138
	2,91,82,164	-	2,91,82,164
	48,52,616		48,52,616
	1,38,09,800		1,38,09,800
	7,48,38,951	4,04,216	7,52,43,167
	19,74,79,703	4,04,216	19,78,83,919
	5,14,357		5,14,357
	5,14,357		5,14,357
	12 50 117		12 50 117
	43,50,447 18,82,213	83,828	43,50,447
	62,32,660	83,828	19,66,041 63,16,488
	02,32,000	65,626	03,10,488
	30,08,016	2	30,08,016
	30,08,016		30,08,016
	1,63,937		1,63,937
	1,63,937		1,63,937
	44,95,251		44,95,251
	77,86,200		77,86,200
	77,00,200		77,00,200
	65,52,000		65,52,000

		STATEMENT
Head of account	Balance on	Advanced during
	1st April, 2003	the year
11	(2)	(3)
(1)	(2) Rs.	Rs.
F - LOANS AND ADVANCES-(Contd.)	RS.	10.
Loans for Economic Services -(Contd.)		
(a) Loans for Agriculture and Allied Activities -		
(Concld.)		
6425- Loans for Co-operation-(Concld.)		
108- Loans to other Co-operatives-		
(i) Loans to Consumer Co-operatives	23,86,716	
(ii)Other Loans	6,14,16,372	(-
(iii)Other Co-operatives	1,33,67,100	
190- Loans to Public Sector and other Undertakings-		
(i) Industrial Co-operatives	26,33,299	-
Total-6425	9,86,36,938	-
6435- Loans for other Agricultural Programmes-		
01- Marketing and Quality Control-		
190- Loans to Public Sector and other Undertakings	12,66,57,500	
(J&K HPMC Ltd.)		
Total-6435	12,66,57,500	
Total-(a)-Loans for Agriculture and Allied Activities	43,31,16,155	65,000
(b) Loans for Rural Development-		
6515- Loans for other Rural Development Programmes-		
101- Panchayati Raj	1,11,845	
102- Community Development	4,29,472	
Total-6515	5,41,317	
Total-(b)-Loans for Rural Development	5,41,317	
(c) Loans for Special Areas Programmes-		
6575- Loans for other Special Areas Programmes-		
02- Backward Areas-		
299- Development of Ladakh	1,36,25,891	9
60- Others-		
800- Other Loans	6,88,174	-
Total-6575	1,43,14,065	
Total-(c)-Loans for Special Areas Programmes	1,43,14,065	

Balance on

Interest received and credited to

revenue

(7) Rs.

Repaid during the

NO. 18 (Contd.)

Total

Datance on	repaid during the	Total
31st March, 2004	year	
(6)	(5)	(4)
Rs.	Rs.	Rs.
23,86,716		23,86,716
6,14,16,372	-	6,14,16,372
1,33,67,100	-	1,33,67,100
26,33,299		26,33,299
9,86,36,938	<u>.</u>	9,86,36,938
12,66,57,500	-	12,66,57,500
12,66,57,500		12,66,57,500
43,26,93,111	4,88,044	43,31,81,155
1,11,845		1,11,845
4,29,472		4,29,472
5,41,317		5,41,317
5,41,317		5,41,317
1,36,25,891	-	1,36,25,891
6,88,174		6,88,174
1,43,14,065		1,43,14,065
1,43,14,065	_	1,43,14,065

		STATEMENT
Head of account	Balance on	Advanced during
	1st April, 2003	the year
(1)	(2)	(3)
and the second s	Rs.	Rs.
F - LOANS AND ADVANCES-(Contd.)		
Loans for Economic Services -(Contd.)		
(e) Energy-		
6801- Loans for Power Projects-		
201- Hydel Generation-		
Bhagliar Power Project	1,34,29,05,965	
Total-6801_	1,34,29,05,965	
Total-(e)-Energy_	1,34,29,05,965	
(f) Loans for Industry and Minerals -		
6851- Loans for Village and Small Industries-		
102- Small Scale Industries-		
(i) Industrial Loans	4,22,17,740	-
(ii) Loans to Petty Traders, Artisans and Craftsmen	45,12,711	Ξ,
(iii) Other Miscellaneous Loans to Small Scale	3,62,35,551	-
Industries		
103- Handloom Industries	2,63,91,311	
105- Khadi and Village Industries	12,000	-
108- Power Loom Industries	23,54,000	-
200- Other Village Industries-		
(i) Other Village Industries	25,59,20,868	. /
(ii)Other Loans	33,06,254	1,30,000
Total-6851		1,30,000
6853- Loans for Non-Ferrous Mining and Metallurgical		
Industries-		
01- Mineral Exploration and Development-		
800- Other Loans-		
Loans to J&K Minerals	1,86,16,500	-
60- Other Mining and Metallurgical Industries-	- 3 3 2	
800- Other Loans-		
Metallurgical Industries	11,99,981	
Total-6853	1,98,16,481	

Interest received and credited to

revenue

(7) Rs.

NIA	10	10	. 1 V
NO.	18	(Con	ta.)

1	Balance on	Repaid during the	Total
	31st March, 2004	year	
	(6)	(5)	(4)
	Rs.	Rs.	Rs.
	1,34,29,05,965		1,34,29,05,965
	1,34,29,05,965		1,34,29,05,965
	1,34,29,05,965		1,34,29,05,965
)	4,22,17,740		4,22,17,740
	45,12,711	reaction 18	45,12,711
	3,62,35,551	-	3,62,35,551
	2,63,91,311		2,63,91,311
)	12,000	•	12,000
	23,54,000		23,54,000
,	25,59,20,868	÷	25,59,20,868
	33,16,914	1,19,340	34,36,254
,	37,09,61,095	1,19,340	37,10,80,435
)	1,86,16,500	-	1,86,16,500
	11,99,981	· <u>-</u>	11,99,981
	1,98,16,481		1,98,16,481

		STATEMENT
Head of account	Balance on	Advanced during
	1st April, 2003	the year
(1)	(2)	(3)
	Rs.	Rs.
F - LOANS AND ADVANCES-(Contd.)	10.	100
Loans for Economic Services -(Contd.)		
(f) Loans for Industry and Minerals -(Concld.)		
6855- Loans for Fertilizer Industries-		
101- Loans to Co-operative Fertilizer Factories	(-) 3,347	-
Total-6855	(-) 3,347	72
6858 Loans for Engineering Industries- 02- Other Industrial Machinery Industries-		
800- Other Loans	33,83,525	
Total-6858	33,83,525	-
6860 Loans for Consumer Industries- 60- Others-		
600- Others	10,04,10,823	-
Total-6860	10,04,10,823	-
6885- Loans for other Industries and Minerals- 01- Loans to Industrial Financial Institutions- 190- Loans to Public Sector and other Undertakings-		
Loans to Agro- Industries	7,94,71,000	
Ways and Means Advances (J&K Industries Ltd.) 02- Development of Backward Areas-	1,85,62,56,435 *	25,61,60,500
190- Loans to Public Sector and other Undertakings- Pilot Project (Rural Industrialisation)	47,81,000	
60- Others-	47,01,000	-
800- Other Loans	67,17,92,634	8,27,04,000
Total-6885	2,61,23,01,069	33,88,64,500
Total-(f)-Loans for Industry and Minerals	3,10,68,58,986	33,89,94,500
(g) Transport-	5,10,00,50,700	33,07,74,300
7055- Loans for Road Transport-		
190- Loans to Public Sector and other Undertakings	2,02,05,54,187	25,04,60,000
Total-7055	2,02,05,54,187	25,04,60,000

^{*} Differs with previous Finance Accounts due to correction.

NIO	10	(Cont	11
NU.	10	Con	u.

Interest received	Balance on	Repaid during the	O. 18 (Contd.) Total
and credited to	31st March, 2004	year	
revenue			
(7)	(6)	(5)	(4)
Rs.	Rs.	Rs.	Rs.
	(-)42,347 *	39,000	(-) 3 347
	(-)42,347	39,000	(-) 3,347 (-) 3,347
	33,83,525		33,83,525
	33,83,525	-	33,83,525
	10,04,10,823	-	10,04,10,823
	10,04,10,823		10,04,10,823
	7,94,71,000		7,94,71,000
	2,11,15,16,935	9,00,000	2,11,24,16,935
	47,81,000	-	47,81,000
	74,94,96,634	50,00,000	75,44,96,634
	2,94,52,65,569	59,00,000	2,95,11,65,569
	3,43,97,95,146	60,58,340	3,44,58,53,486
	2,27,10,14,187		2,27,10,14,187
	2,27,10,14,187		2,27,10,14,187

^{*} Minus balance is under investigation (September, 2004)

		STATEMENT
Head of account	Balance on 1st	Advanced during
	April, 2003	the year
(1)	(2)	(3)
	Rs.	Rs.
F - LOANS AND ADVANCES-(Concld.)		
Loans for Economic Services -(Concd.)		
(g) Transport-(Concld.)		
7075- Loans for other Transport Services-		
01- Roads and Bridges-		
800- Other Loans-		
District and other Roads	4,98,967	
Total-7075_	4,98,967	-
Total-(g)-Transport	2,02,10,53,154	25,04,60,000
(j) General Economic Services-		
7452- Loans for Tourism-		
60- Others-		
190- Loans to Public Sector and other Undertakings	2,06,57,857	5,26,28,794
800- Other Loans	83,80,000	-
Total-7452_	2,90,37,857	5,26,28,794
7475- Loans for other General Economic Services-		
102- Trading Institutions	30,200	1,28,00,000
Total-7475_	30,200	1,28,00,000
Total-(j)-General Economic Services	2,90,68,057	6,54,28,794
Total-Loans for Economic Services	6,94,78,57,699	65,49,48,294
7610- Loans to Government Servants etc		
201- House Building Advances	19,96,63,695	2,70,04,275
202- Advances for Purchase of Motor Conveyances	3,41,97,317	2,71,950
203- Advances for Purchase of Other Conveyances	25,55,923	i.e.
800- Other Advances-		
(i) Other Advances	52,76,589	1,000
Total-7610_	24,16,93,524	2,72,77,225
Grand Total_	7,73,37,40,839	68,29,55,723

NO. 18 (Concld.)

3	Total	Repaid during the	Balance on	Interest received and
		year	31st March, 2004	credited to revenue
	(4)	(5)	(6)	(7)
	Rs.	Rs.	Rs.	Rs.

	4,98,967	-	4,98,967	
	4,98,967	-	4,98,967	
	2,27,15,13,154		2,27,15,13,154	
	6,66,23,751	66,62,900	7,32,86,651	
	83,80,000		83,80,000	
	7,50,03,751	66,62,900	8,16,66,651	
	1,28,30,200		1,28,30,200	
	1,28,30,200	-	1,28,30,200	
	8,78,33,951	66,62,900	9,44,96,851	
	7,58,95,96,709	1,32,09,284	7,60,28,05,993	_
67,15,468	20,51,79,030	2,14,88,940	22,66,67,970	
34,89,134	3,13,82,898	30,86,369	3,44,69,267	
	23,14,231	2,41,692	25,55,923	
	52,75,239	2,350	52,77,589	
1,02,04,602	24,41,51,398	2,48,19,351	26,89,70,749	
1,09,34,727	8,37,12,93,165	4,54,03,397	8,41,66,96,562	3

STATEMENT

SIAI	TEMENT SHOWIN	GIH	E DETAILS OF
Name of the Reserve Fund or Deposit	Balar	nce on	
	Cash		Investment
(1)	(2)		(3)
	Rs.		Rs.
J- RESERVE FUNDS-			
(a) Reserve Funds Bearing Interest-			
8115- Depreciation/Renewal Reserve Funds	(-) 1,95,860		
8121- General and other Reserve Funds-			
122- Calamity Relief Fund	38,59,68,734		Y 2
Total -(a) Reserve Funds Bearing Interest	38,57,72,874		30
(b) Reserve Funds not Bearing Interest-			
8222- Sinking Funds	(-) 2,45,09,358		-
Total	(-) 2,45,09,358	2	-
8223- Famine Relief Fund-		8	
101- Famine Relief Fund	8,66,95,717		-
Total	8,66,95,717		-
8225- Roads and Bridges Fund-			
101- State Roads and Bridges Fund	(-) 1,79,627		-
Total	(-) 1,79,627		-
8226- Depreciation/Renewal Reserve Funds-		-	
101- Depreciation Reserve Funds of Government			
Commercial Departments / Undertakings	4,46,08,42,961		-
102- Depreciation Reserve Funds of Government			
Non-Commercial Departments	72,87,95,000		-
Total	518,96,37,961		_
8229- Development and Welfare Funds-		-	
103- Development Funds for Agricultural			
Purposes	39,45,48,853	#	
109- Co-operative Development Funds	2,50,000		-
200- Other Development and Welfare Fund	-		-
Total	39,47,98,853	#	_
8235- General and other Reserve Funds-			
105- General Insurance Fund (Janta Insurance)	51,85,662		-
111- Calamity Relief Fund	17,49,10,078		10,86,07,092
200- Other Funds	2,000		
Total	18,00,97,740		10,86,07,092
Total -(b) Reserve Funds not Bearing Interest	5,82,65,41,286		10,86,07,092
Total-J-Reserve Funds	6,21,23,14,160	_	10,86,07,092


[#] Differs from previous Finance Accounts by Re.1/- due to correction.

1st April 2003	Balanc	e on 31st March, 2004	4
Total	Cash	Investment	Total
(4)	(5)	(6)	(7)
Rs.	Rs.	Rs.	Rs.
(-) 1,95,860	(-) 1,95,860	¥	(-) 1,95,860 *
38,59,68,734	81,27,09,408	1 4 0	81,27,09,408
38,57,72,874	81,25,13,548		81,25,13,548
(-) 2,45,09,358	(-) 2,45,09,358	-	(-) 2,45,09,358
(-) 2,45,09,358	(-) 2,45,09,358	-	(-) 2,45,09,358
8,66,95,717	8,66,96,176		8,66,96,176
8,66,95,717	8,66,96,176		8,66,96,176
(-) 1,79,627	(-) 1,79,627	1	(-) 1,79,627
(-) 1,79,627	(-) 1,79,627	-	(-) 1,79,627 *
4,46,08,42,961	5,11,16,42,961		5,11,16,42,961
72,87,95,000	72,87,95,000	-	72,87,95,000
5,18,96,37,961	5,84,04,37,961	-	5,84,04,37,961
39,45,48,853 #	40,49,74,085		40,49,74,085
2,50,000	2,50,000		2,50,000
-	6,87,99,783	-	6,87,99,783
39,47,98,853 #	47,40,23,868		47,40,23,868
51,85,662	1,89,49,818	-	1,89,49,818
28,35,17,170	17,49,10,078	10,86,07,092	28,35,17,170
2,000	20,73,90,138		20,73,90,138
28,87,04,832	40,12,50,034	10,86,07,092	50,98,57,126
5,93,51,48,378	6,77,77,19,054	10,86,07,092	6,88,63,26,146
6,32,09,21,252	7,59,02,32,602	10,86,07,092	7,69,88,39,694

^{*} Minus balance is under investigation (September, 2004)

		STATEMENT	
Name of the Reserve Fund or Deposit	Balance on		
_	Cash	Investment	
(1)	(2)	(3)	
	Rs.	Rs.	
K- DEPOSITS AND ADVANCES-	-		
(b) Deposits not Bearing Interest-			
8443- Civil Deposits-			
800- Other Deposits	27	-	
Total	27	-	
8449- Other Deposits-			
103- Subventions from Central Road Fund	20,91,50,166	_	
Total	20,91,50,166		
Total-K-Deposits and Advances	20,91,50,193		
Grand Total	6,42,14,64,353	10,86,07,092	

2004 Tota
Tota
(7)
Rs.
22
27
27
15,24,75,695
15,24,75,695
15,24,75,722
7,85,13,15,416





APPEN
INVESTMENT OF GOVERNMENT IN STATUTORY CORPORATIONS,
CO-OPERATIVES ETC. AND DIVIDEND/INTEREST

				(Referred to in	
S. No.	Name of Concern	No. of Concerns	Investment	Dividend / Interest received during 2001-2002	
		To the end of 20	001-2002		
		(Amount in crores	of rupees)		
1.	Statutory Corporations	03	142.53	NIL	
2.	Government Companies	21	166.91 (A) (C)	19.33	
3.	Joint Stock Companies	02	0.34	NIL	
4.	Co-operative Institutions	08 Banks and various other Co-operative Institutions (B)	24.64 (D)	NIL	
	Total	26 Institutions, 08 Banks and various other Co-operative Institutions (B)	334.42 (A) (C) (D)	19.33	

⁽A) Also includes investment of Rs.10.00 lakh in National Projects Construction Corporation Limited.

⁽B) The number of various Co-operative Institutions in which amounts have been invested has not been intimated by the State Government (September, 2004).

DIX-I

GOVERNMENT COMPANIES, OTHER JOINT STOCK COMPANIES AND RECEIVED THEREON

Statement No. 2)

Statement No. 2)					
No. of Concerns	Invest- ment	Interest received during 2002-2003	No. of Concerns	Investment	Dividend / Interest received during 2003-2004
To the end of 2002	2-2003	×-	To the end of 2	2003-2004	
(Amount in crores	s of rupees)		(Amount in crore	es of rupees)	
03	142.53	NIL	03	142.53	NIL
21	180.20 (A) (C)	12.89	21	183.00(A)	15.47
02	0.34	NIL	02	0.34	NIL
08 Banks and various other Co-operative Institutions (B)	23.34 (D)	NIL	08 Banks and various other Co-operative Institutions (B)	24.06	NIL
26 Institutions, 08 Banks and various other Co-operative Institutions (B)	346.41 (A) (C) (D)	12.89	26 Institutions, 08 Banks and various other Co-operative Institutions (B)	349.93	15.47

⁽C) Please see remarks column against 'The Jammu and Kashmir State Industrial Development Corporation Limited' in Statement No. 14

⁽D) Please see remarks column against 'The Citizen's Co-operative Bank Limited, Jammu' in Statement No. 14

APPENDIX-II

IMPORTANT CASES OF DIFFERENCES BETWEEN THE LEDGER AND BROADSHEET FIGURES DUE TO NON-RECEIPT OF DETAILS/DOCUMENTS FROM DEPARTMENTS/TREASURY OFFICERS

Head of Account	(Referred to in S Departmental	Earliest	Amount of	Particulars
Head of Account	Officers / Treasury	year to	difference	ranticulais
	Officers responsible	which	difference	
	for reconciliation	difference		
	from whom details	relates		
	are awaited	relates		
	are awaited		Rs.	
(1)	(2)	(3)	(4)	(5)
F- LOANS AND ADVANC		(-)		
6202-Loans for Education,				
Sports, Art and				
Culture-				
01-General Education-				
203-University and Higher	General			Vouchers/
Education	Department	1975-76	8,36,820	Schedules are
	(Trainings)			awaited from
				Treasuries/
				Departments
600-General	-do-	1975-76	99,72,284	-do-
02-Technical Education	-do-	1974-75	49,32,414	-do-
03-Sports and Youth				
Services	-do-	1988-89	650	-do-
800-Other Loans	-do-	1975-76	36,05,203	-do-
6210-Loans for Medical				
and Public Health-				
03-Medical Education,				
Training and Research	-do-	1978-79	24,42,480	-do-
04-Public Health-				
800-Other Loans	-do-	1987-88	8,150	-do-
80-General-				
800-Other Loans	-do-	1987-88	16,93,525	-do-
6216-Loans for Housing-				
02-Urban Housing-				
201-Loans to Housing	Director Local			
Boards	Bodies	1987-88	24,46,486	-do-
800-Other Loans	-do-	1977-78	12,17,279	-do-
03-Rural Housing-				
120 C 720 C 120 C 120 C 120 C				

800-Other Loans

72,85,740

1968-69

-do-

	APPENDIX-	-II (Contd.)		7
Head of Account	Departmental	Earliest	Amount of	Particulars
	Officers / Treasury	year to	difference	
	Officers responsible	which		
	for reconciliation	difference		
	from whom details	relates		
	are awaited		62E.N	
	15000000		Rs.	10000
(1)	(2)	(3)	(4)	(5)
F-Loans and Advances- (Co				
6216-Loans for Housing-(Cor	neld.)			
80-General -				
201-Loans to Housing				Vouchers/
Boards				Schedules are
	D'			awaited from
	Director Local	1007.00		Treasuries/
000 01 1	Bodies	1987-88	1,500	Departments
800-Other Loans	-do-	1987-88	35,32,187	-do-
6217-Loans for Urban				
Development -				
01-State Capital				
Development-				
191-Loans to Local Bodies,		1052 54	1 27 02 101	
Corporations, etc.	-do-	1973-74	1,37,93,404	-do-
03-Integrated				
Development of Small				
and Medium Towns -				
191-Loans to Local Bodies,	1	1000 07	1 07 27 004	d.
Corporations, etc.	-do-	1966-67	1,07,27,994	-do-
60-Other Urban				
Development				
Schemes-	J.,	1077 79	4 30 06 500	da
800-Other Loans	-do-	1977-78	4,30,96,590	-do-
6225-Loans for Welfare of				
Scheduled Castes, Scheduled Tribes and				
Other Backward				
Classes -				
01-Welfare of Scheduled				
Castes -				
Casies -	Secretary to Govt.			
800-Other Loans	Social Welfare			
XIIII ()ther I cone				

	AFFENDIA	-II (Coma.)		
Head of Account	Departmental	Earliest	Amount of	Particulars
	Officers / Treasury	year to	difference	
	Officers responsible	which		
	for reconciliation	difference		
	from whom details	relates		
	are awaited			
			Rs.	
(1)	(2)	(3)	(4)	(5)
F-Loans and Advances- (Co	The second secon			
6235-Loans for Social				
Security and Welfare-				
01-Rehabilitation-				
202-Other Rehabilitation	Provincial			Vouchers/ schedules
Schemes	Rehabilitation	1966-67	4,61,988	are awaited from
	Commissioner			treasuries/
				departments
60-Other Social Security				
and Welfare				
Programmes-				
800-Other Loans-				
a) Other Social Welfare	Financial	1982-83	18,33,642	-do-
Programmes	Commissioner		,,-	
b) Distress Loans	-do-	1982-83	54,60,430	-do-
6245- Loans for Relief on			- 1,00,100	
account of Natural				
Calamities-				
Loans to Sufferers	-do-	1962-63	1,03,42,064	-do-
from Fire and Other	do	1702 03	1,05,12,001	40
Calamities				
Natural Calamities	-do-	1987-88	32,46,524	-do-
6401-Loans for Crop	-40-	1707-00	32,40,324	do
Husbandry-				
106-High Yielding	Director of			
Varieties Programmes	Agriculture	1967-68	1,42,433	-do-
111-Agricultural Education	General	1707-00	1,12,133	uo
111-Agricultural Eddeation	Department	1975-76	3,04,85,844	-do-
800-Other Loans-	Department	17/3-10	3,04,03,044	uo-
(i) Taccavi Advances	Financial	1967-68	47,70,487	-do-
(1) Taccavi Advances	Commissioner	1707-00	77,70,707	40-
(ii) Other Agricultural	Financial			
(ii) Other Agricultural	Commissioner	1982-83	29,792	-do-
Loans	Commissioner	1902-03	29,192	- u0-

	APPENDIX	-II (Contd.)		
Head of Account	Departmental Officers / Treasury Officers responsible for reconciliation from whom details are awaited	Earliest year to which difference relates	Amount of difference	Particulars
	(O)	(2)	Rs.	7.00
(1)	(2)	(3)	(4)	(5)
F-Loans and Advances- (Co 6403-Loans for Animal Husbandry-	ontd.)			
109-Extension and Training	General Department	1974-75	7,84,451	Vouchers/ schedules are awaited from treasuries/ departments
800-Other Loans 6425-Loans for Co- operation-	-do-	1992-93	1,84,777	-do-
107-Loans for Credit Co-operatives	Registrar Co-operative Societies	1982-83	14,03,041	-do-
108-Loans to Other Co-operatives- (i) Loans to Consumer				
Co-operative Societies	-do-	1982-83	6,38,686	-do-
(ii) Other Loans 6515-Loans for Other Rural	-do-	1972-73	2,24,064	-do-
Development Programmes-				
101-Panchayati Raj Institutions 102-Community	Director Accounts and Treasuries	1972-73	1,11,845	-do-
Development 6575-Loans for Other Special Areas	-do-	1972-73	4,17,993	-do-
Programmes- 02-Backward Areas- 299-Development of	Registrar	1976-77	21,28,384	-do-
Ladakh	Co-operative Societies, Leh			

	APPENDIA-	H (Conta.)		
Head of Account	Departmental Officers / Treasury Officers responsible for reconciliation from whom details are awaited	Earliest year to which difference relates	Amount of difference	Particulars
			Rs.	
(1)	(2)	(3)	(4)	(5)
F-Loans and Advances- (Co 6851-Loans for Village and Small Industries- 102-Small Scale Industries- (a) Industrial Loans		1967-68	1,20,56,353	Vouchers/ schedules are
				awaited from treasuries/ departments
(b) Loans to Petty	Financial	1988-89	2,47,581	-do-
Traders, Artisans and Craftsmen	Commissioner			• • •
(c) Other Miscellaneous	Director Industries	1051 55	60.07.122	
Loans	and Commerce	1974-75	60,97,122	-do-
103-Handloom Industries	-do-	1974-75	8,03,807	-do-
108- Power Loom Industries	-do-	1987-88	3,54,000	-do-
200- Other Village Industries-	-40-	1987-88	3,34,000	-40-
(i) Other Village Industries	-do-	1994-95	36,50,000	-do-
6860-Loans for Consumer Industries- 60-Others-				1
600-Other Loans 6885-Loans for Other Industries and	-do-	1987-88	10,15,000	-do-
Minerals- 01-Loans to Industrial Financial Institutions- 190-Loans to Public Sector and Other Undertakings	Director Industries and Commerce	1968-69	22,05,246	-do-

	APPENDIX-II (Contd.)							
Head of Account	Departmental Officers / Treasury Officers responsible for reconciliation from whom details are awaited	Earliest year to which difference relates	Amount of difference	Particulars				
(1)	(2)	(2)	Rs.	(5)				
(1)	(2)	(3)	(4)	(5)				
F-Loans and Advances- (Co 6885-Loans for Other Industries and Minerals-(Concld.) 02-Development of Backward Areas- 190-Loans to Public Sector and Other Undertakings-	ntd.)							
Pilot Project (Rural Industrialization)	Director Industries and Commerce	1975-76	4,38,080	Vouchers/ schedules are awaited from treasuries/ departments				
60-Others-			4					
800-Other Loans	-do-	1977-78	11,35,36,451	-do-				
7055-Loans for Road Transport- 190-Loans to Public Sector and Other Undertakings 7452-Loans for Tourism- 80-Others-	Transport Department	1982-83	3,00,80,400	-do-				
190-Loans to Public Sector and Other Undertakings	Tourism Department	1987-88	20,00,000	-do-				
7610-Loans to Government Servants, etc 201-House Building Advances (Non- Gazetted)	Various Departments/ Treasuries	1976-77	3,43,01,565	-do-				

	AFFENDIA.	-II (Conta.)		
Head of Account	Departmental Officers / Treasury Officers responsible for reconciliation from whom details are awaited	Earliest year to which difference relates	Amount of difference	Particulars
	are avvaried		Rs.	
(1)	(2)	(3)	(4)	(5)
F-Loans and Advances- (Co				
7610-Loans to Government				
Servants, etc				
(Concld.)				
203-Advances for				
Purchase of Other				
Conveyances-				
Cycle Advance/	Various			
Scooter Advance	Departments/			
(NG)	Treasuries	1966-67	50,05,918	Vouchers/
				schedules are
				awaited from
		*		treasuries/
				departments
Festival Advance	-do-	1968-69	11,52,292	-do-
I- SMALL SAVINGS,				
PROVIDENT FUNDS,				
ETC				
8011-Insurance and Pension				
Funds-				
105-State Insurance Fund	Finance			
	Department	1972-73	10,79,52,767	-do-
K- DEPOSITS AND				
ADVANCES-				
8443-Civil Deposits-	50 %			
101-Revenue Deposits	Various			
	Departments/	40.00		
	Treasuries/ Offices	1968-69	19,74,28,904	-do-
103-Security Deposits	-do-	1974-75	13,09,970	-do-
104-Civil Courts Deposits	-do-	1971-72	98,88,764	-do-
105-Criminal Courts	100	1000 04	2 71 100	1
Deposits	-do-	1993-94	3,71,100	-do-
106-Personal Deposits	-do-	1967-68	4,59,32,933	-do-
108-Public Works Deposits	-do-	1970-71	10,46,04,415	-do-

APPENDIX-II (Contd.)

	APPENDIX-			
Head of Account	Departmental	Earliest year	Amount of	Particulars
	Officers / Treasury	to which	difference	
	Officers responsible	difference		
	for reconciliation	relates		
	from whom details			
	are awaited			
	70000		Rs.	7-4
(1)	(2)	(3)	(4)	(5)
K- DEPOSITS AND				
ADVANCES-(Concld.)				
8443-Civil Deposits-		*		
(Concld.)				
109-Forest Deposits	Various	1969-70	3,85,45,245	Vouchers/
	Departments/			schedules are
	Treasuries/ Offices			awaited from
				treasuries/
				departments
111-Other Departmental		1000 00		-
Deposits	-do-	1999-00	6,41,874	-do-
121-Deposits in	2		9 72 222	1.00
Connection with	-do-	1987-88	6,40,327	-do-
Elections				
123-Deposits of				
Educational	-do-	1966-67	4,08,93,526	-do-
Institutions		1040 =0		
800-Other Deposits	-do-	1969-70	2,51,36,605	-do-
Kargil Relief Fund	-do-	1999-00	1,18,207	-do-
L-SUSPENSE AND				
MISCELLANEOUS-				
8658-Suspense Accounts-				
107-Cash Settlement				
Suspense Account	-do-	1981-82	4,339	-do-
M-REMITTANCES-				
8782- Cash Remittances				
and Adjustments				
between Officers				
rendering Accounts to				
the same Accounts				
Officer-			at 100000 contractor was not	
101- Cash Remittances	Various Treasury	1975-76	1,09,88,93,952	-do-
between Treasury and	Officers			
Currency Chests				

APPENDIX-II (Concld)

	APPENDIX-	II (Concid.)		
Head of Account	Departmental Officers / Treasury Officers responsible for reconciliation from whom details are awaited	Earliest year to which difference relates	Amount of difference	Particulars
			Rs.	
(1)	(2)	(3)	(4)	(5)
M-REMITTANCES-(Conc	eld.)			
8782- Cash Remittances				
and Adjustments				
between Officers				
rendering Accounts to				
the same Accounts				
Officer-(Concld.)				
102- Public Works				
Remittances-				22.0
(i) Remittances into	Various Treasury			Remittance
Treasuries	Officers	1970-71	54,37,47,332	schedules/ cheques awaited
(ii) P.W. Cheques	-do-	1970-71	22,89,19,517	-do-
103- Forest Remittances- (i) Remittances into				
Treasuries	-do-	1972-73	2,46,21,274	-do-
(ii) Forest Cheques	-do-	1973-74	12,71,15,946	-do-

APPENDIX-III STATEMENT SHOWING ILLUSTRATIVE CASES IN WHICH ACCEPTANCES OF BALANCES HAVE NOT BEEN RECEIVED*

(Referred to in explanatory Note No. 2 below Statement No.8)

Head o	f Account .	Number of acceptances awaited	Year from which acceptances awaited	Amount Outstanding against these items on 31st March, 2004
F-	LOANS AND ADVANCES-			(In lakhs of rupees)
	Loans for Housing-			
	Urban Housing-			
	Loans to Housing Boards	2	1981-82	55.47
	Other Loans	2	1981-82	2,28.12
	Rural Housing-			
	Loans to Housing Boards	2	1981-82	3,07.00
	Other Loans	44	1961-62	2,07.40
6217-	Loans for Urban Development-			
01-	State Capital Development-			
191-	Loans to Local Bodies, Corporations etc			
	Loans to Municipalities	18	1969-70	5,17.4
03-	Integrated Development of Small and			
	Medium Towns-			
191-	Loans to Local Bodies, Corporations, etc.	67	1969-70	3,58.7
6235-	Loans for Social Security and Welfare-			
01-	Rehabilitation-			
112-	Relief and Rehabilitation of Persons			
	affected by Indo-Pak Conflict,1971-			
(a)	Loans to Persons in Border Areas affected			
	by Raids and Military Operations	15	1965-66	48.20
(b)	Loans to Chamb and Jourian Refugees	13	1966-67	3,95.1
202-	Other Rehabilitation Schemes	18	1964-65	62.3
60-	Other Social Security and Welfare			
	Programmes-			
200-		15	1964-65	38.1
800-	Other Loans-			
(a)	Other Social Security and Welfare			
	Programmes	67	1964-65	1,87.13
(b)	Distress Loans	21	1965-66	96.73

^{*} Amounts shown are balances of Loans and Advances as on 31st March, 1999 for which acceptances are still awaited (September, 2004).

APPENDIX-III (Contd.)

Clin lakhs of rupees Clin lakhs of rupees	Head of Account		Number of acceptances awaited	Year from which acceptances awaited	Amount Outstanding against these items on 31st March, 2004
Calamities		4.			(In lakhs of rupees)
Calamities- 03- Fire and other Calamities- 800- Other Loans- (i) Loans to Sufferers from Fire and other Calamities		and the contract of the contract of the latter of the contract of the contract of the contract of the contract			
03- Fire and other Calamities-	6245-				
800- Other Loans- (i) Loans to Sufferers from Fire and other Calamities					
(i) Loans to Sufferers from Fire and other Calamities					
Calamities 14 1970-71 4,48.24 (ii) Natural Calamities 1 1987-88 60.28 6401- Loans for Crop Husbandry-					
(ii) Natural Calamities 1 1987-88 60.28 6401- Loans for Crop Husbandry- 106- High Yielding Varieties Programmes 14 1965-66 38.25 111- Agricultural Education 22 1964-65 7,09.71 113- Agricultural Engineering 1 1987-88 2,91.78 119- Horticulture and Vegetable Crops 16 1964-65 48.49 800- Other Loans- (i) Takavi Advances 11 1972-73 1,38.10 (ii) Other Agricultural Loans 47 1971-72 7,52.19 6402- Loans for Soil and Water Conservation- 31 1971-72 5.14 6402- Loans for Animal Husbandry- 109- Extension and Training 22 1964-65 43.47 800- Other Loans 2 1987-88 18.87 6404- Loans for Dairy Development 102- Extension and Training 2	(i)				
106- High Yielding Varieties Programmes 14 1965-66 38.25 111- Agricultural Education 22 1964-65 7,09.71 113- Agricultural Engineering 1 1987-88 2,91.78 119- Horticulture and Vegetable Crops 16 1964-65 48.49 800- Other Loans-					1000
106- High Yielding Varieties Programmes 14 1965-66 38.25 111- Agricultural Education 22 1964-65 7,09.71 113- Agricultural Engineering 1 1987-88 2,91.78 119- Horticulture and Vegetable Crops 16 1964-65 48.49 800- Other Loans- 48.49 800- Other Loans- 7,52.19 7,52.19 7,52.19 7,52.19			1	1987-88	60.28
111- Agricultural Education 22 1964-65 7,09.71 113- Agricultural Engineering 1 1987-88 2,91.78 119- Horticulture and Vegetable Crops 16 1964-65 48.49 800- Other Loans- (i) Takavi Advances 11 1972-73 1,38.10 (ii) Other Agricultural Loans 47 1971-72 7,52.19 6402- Loans for Soil and Water Conservation- 31 1971-72 5.14 6403- Loans for Soil and Water Conservation- 1971-72 5.14 6403- Loans for Animal Husbandry- 1971-72 5.14 800- Other Loans 2 1964-65 43.47 800- Other Loans 2 1987-88 18.87 6404- Loans for Dairy Development- 12 1973-74 30.08 6406- Loans for Forestry and Wild Life- 1 1980-81 1.64 6425- Loans for Co-ope		, ,			
113- Agricultural Engineering 1 1987-88 2,91.78 119- Horticulture and Vegetable Crops 16 1964-65 48.49 800- Other Loans-			14	1965-66	38.25
119- Horticulture and Vegetable Crops 16 1964-65 48.49	111-		22 .	1964-65	7,09.71
Note	113-		1	1987-88	2,91.78
(i) Takavi Advances 11 1972-73 1,38.10 (ii) Other Agricultural Loans 47 1971-72 7,52.19 6402- Loans for Soil and Water Conservation- 31 1971-72 5.14 6403- Loans for Animal Husbandry- 2 1964-65 43.47 800- Other Loans 2 1987-88 18.87 6404- Loans for Dairy Development- 12 1973-74 30.08 6406- Loans for Forestry and Wild Life- 10- Forestry- 12 1980-81 1.64 6425- Loans for Forest 2 1980-81 1.64 6425- Loans for Co-operatives- 2 1980-81 1.64 6425- Loans for Co-operatives- 3 1 1964-65 44.95 (i) Advances to J&K Co- operative Bank 16 1964-65 44.95 (ii) Debentures of Land Development Bank 13 1969-70 65.52 (ii) Consumer Co-operatives- 18 1964-65 23.87 (ii) Other Loans 17 1969-70 6,14.16 190- Loans to Public Sector and other Undertakings-	119-	Horticulture and Vegetable Crops	16	1964-65	48.49
(ii) Other Agricultural Loans 47 1971-72 7,52.19 6402- Loans for Soil and Water Conservation- 31 1971-72 5.14 6403- Loans for Animal Husbandry- 2 1964-65 43.47 800- Other Loans 2 1987-88 18.87 6404- Loans for Dairy Development- 2 1987-84 30.08 6406- Loans for Forestry and Wild Life- 12 1973-74 30.08 6406- Loans for Forestry and Wild Life- 2 1980-81 1.64 6425- Loans for Co-operation- 2 1980-81 1.64 6425- Loans for Co-operatives- 3 1964-65 44.95 (i) Advances to J&K Co- operative Bank 16 1964-65 44.95 (ii) Debentures of Land Development Bank 13 1969-70 65.52 108- Loans to other Co-operatives- 18 1964-65 23.87 (ii) Other Loans 17 1969-70 6,14.16 190- Loans to Public Sector and other Undertakings-	800-	Other Loans-			
102- Soil Conservation 31 1971-72 5.14	(i)	Takavi Advances	11	1972-73	1,38.10
102- Soil Conservation 31 1971-72 5.14 6403- Loans for Animal Husbandry- 109- Extension and Training 22 1964-65 43.47 800- Other Loans 2 1987-88 18.87 6404- Loans for Dairy Development- 102- Dairy Development Projects 12 1973-74 30.08 6406- Loans for Forestry and Wild Life- 104- Forestry- 105- Section	(ii)	Other Agricultural Loans	47	1971-72	7,52.19
109- Extension and Training 22 1964-65 43.47 800- Other Loans 2 1987-88 18.87 6404- Loans for Dairy Development- 102- Dairy Development Projects 12 1973-74 30.08 6406- Loans for Forestry and Wild Life- 104- Forestry- Loans for Forest 2 1980-81 1.64 6425- Loans for Co-operation- 107- Loans to Credit Co-operatives- (i) Advances to J&K Co- operative Bank 16 1964-65 44.95 (ii) Debentures of Land Development Bank 13 1969-70 65.52 108- Loans to other Co-operatives- (i) Consumer Co-operatives- (ii) Other Loans 17 1969-70 6,14.16 190- Loans to Public Sector and other Undertakings-	6402-	Loans for Soil and Water Conservation-			
109- Extension and Training 22 1964-65 43.47 800- Other Loans 2 1987-88 18.87 6404- Loans for Dairy Development-	102-	Soil Conservation	31	1971-72	5.14
109- Extension and Training 22 1964-65 43.47 800- Other Loans 2 1987-88 18.87 6404- Loans for Dairy Development-	6403-	Loans for Animal Husbandry-			
6404- Loans for Dairy Development- 102- Dairy Development Projects 6406- Loans for Forestry and Wild Life- 104- Forestry- Loans for Co-operation- 107- Loans to Credit Co-operatives- (i) Advances to J&K Co- operative Bank (ii) Debentures of Land Development Bank 108- Loans to other Co-operatives- (i) Consumer Co-operatives- (i) Consumer Co-operatives- (ii) Other Loans 109- Loans to Public Sector and other Undertakings- 12 1973-74 30.08 12 1973-74 30.08 18 1980-81 1.64 1.64 1.64 1.65 1.64 1.65 1.64 1.65 1.65 1.65 1.65 1.65 1.65 1.65 1.65	109-		22	1964-65	43.47
102- Dairy Development Projects 12 1973-74 30.08 6406- Loans for Forestry and Wild Life- 2 1980-81 1.64 104- Forestry- Loans for Forest 2 1980-81 1.64 6425- Loans for Co-operation- 107- Loans to Credit Co-operatives- 44.95 (i) Advances to J&K Co- operative Bank 16 1964-65 44.95 (ii) Debentures of Land Development Bank 13 1969-70 65.52 108- Loans to other Co-operatives- 18 1964-65 23.87 (ii) Other Loans 17 1969-70 6,14.16 190- Loans to Public Sector and other Undertakings- 17 1969-70 6,14.16	800-	Other Loans	2	1987-88	18.87
102- Dairy Development Projects 12 1973-74 30.08 6406- Loans for Forestry and Wild Life- 2 1980-81 1.64 104- Forestry- Loans for Forest 2 1980-81 1.64 6425- Loans for Co-operation- 2 1980-81 1.64 107- Loans to Credit Co-operatives- 3 16 1964-65 44.95 (i) Advances to J&K Co- operative Bank 13 1969-70 65.52 108- Loans to other Co-operatives- 3 18 1964-65 23.87 (ii) Other Loans 17 1969-70 6,14.16 190- Loans to Public Sector and other Undertakings- 17 1969-70 6,14.16	6404-	Loans for Dairy Development-			
6406- Loans for Forestry and Wild Life- 104- Forestry- Loans for Forest 2 1980-81 1.64 6425- Loans for Co-operation- 107- Loans to Credit Co-operatives- (i) Advances to J&K Co- operative Bank 16 1964-65 44.95 (ii) Debentures of Land Development Bank 13 1969-70 65.52 108- Loans to other Co-operatives- (i) Consumer Co-operatives 18 1964-65 23.87 (ii) Other Loans 17 1969-70 6,14.16 190- Loans to Public Sector and other Undertakings-	102-		12	1973-74	30.08
104- Forestry- Loans for Forest 2 1980-81 1.64 6425- Loans for Co-operation- 107- Loans to Credit Co-operatives- - - - (i) Advances to J&K Co- operative Bank 16 1964-65 44.95 (ii) Debentures of Land Development Bank 13 1969-70 65.52 108- Loans to other Co-operatives- 18 1964-65 23.87 (ii) Other Loans 17 1969-70 6,14.16 190- Loans to Public Sector and other Undertakings-	6406-				36
Loans for Forest 2 1980-81 1.64 6425- Loans for Co-operation- 107- Loans to Credit Co-operatives- (i) Advances to J&K Co- operative Bank 16 1964-65 44.95 (ii) Debentures of Land Development Bank 13 1969-70 65.52 108- Loans to other Co-operatives- (i) Consumer Co-operatives 18 1964-65 23.87 (ii) Other Loans 17 1969-70 6,14.16 190- Loans to Public Sector and other Undertakings-	104-	The state of the s			
107- Loans to Credit Co-operatives- (i) Advances to J&K Co- operative Bank (ii) Debentures of Land Development Bank 108- Loans to other Co-operatives- (i) Consumer Co-operatives 18 1964-65 23.87 (ii) Other Loans 17 1969-70 6,14.16 190- Loans to Public Sector and other Undertakings-		Loans for Forest	2	1980-81	1.64
107- Loans to Credit Co-operatives- (i) Advances to J&K Co- operative Bank (ii) Debentures of Land Development Bank 108- Loans to other Co-operatives- (i) Consumer Co-operatives 18 1964-65 23.87 (ii) Other Loans 17 1969-70 6,14.16 190- Loans to Public Sector and other Undertakings-	6425-	Loans for Co-operation-			
(i) Advances to J&K Co- operative Bank 16 1964-65 44.95 (ii) Debentures of Land Development Bank 13 1969-70 65.52 108- Loans to other Co-operatives- 18 1964-65 23.87 (ii) Other Loans 17 1969-70 6,14.16 190- Loans to Public Sector and other Undertakings- Undertakings- 16 1964-65 44.95					
 (ii) Debentures of Land Development Bank 108- Loans to other Co-operatives- (i) Consumer Co-operatives (ii) Other Loans 18 1964-65 1969-70 1969-70 6,14.16 190- Loans to Public Sector and other Undertakings- 			16	1964-65	44.95
108- Loans to other Co-operatives- (i) Consumer Co-operatives (ii) Other Loans 18 1964-65 23.87 (ii) Other Loans 17 1969-70 6,14.16 190- Loans to Public Sector and other Undertakings-		Company of the control of the contro			65.52
(i) Consumer Co-operatives 18 1964-65 23.87 (ii) Other Loans 17 1969-70 6,14.16 190- Loans to Public Sector and other Undertakings- Undertakings-					
(ii) Other Loans 17 1969-70 6,14.16 190- Loans to Public Sector and other Undertakings-		•	18	1964-65	23.87
190- Loans to Public Sector and other Undertakings-					
Undertakings-			•••	.,,,,	0,10

			9	1972-73	26.33

APPENDIX-III (Contd.) Head of Account Number of Year from Amount which acceptances Outstanding against these items on 31st awaited acceptances March, 2004 awaited (In lakhs of rupees) F-LOANS AND ADVANCES-(Contd.) 6435- Loans for other Agricultural Programmes-01- Marketing and Quality Control-190- Loans to Public Sector and other Undertakings (J&K HPMC Ltd.) 1998-99 12,66.57 1 6515- Loans for other Rural Development Programmes-101- Panchayati Raj Institutions 6 1972-73 1.12 102- Community Development 14 1972-73 4.29 6575- Loans for other Special Areas Programmes-02- Backward Areas-Development of Ladakh 32 1971-72 1,36.26 6801- Loans for Power Projects-1 201- Hydel Generation (Baghliar Project) 1999-2000 1,34,29.06 6851- Loans for Village and Small Industries-102-Small Scale Industries-Industrial Loans 25 1959-60 4,22.18 (a) Loans to Petty Traders, Artisans and (b) Craftsmen 19 1964-65 45.13 (c) Other Miscellaneous Loans 14 1976-77 3,62.36 23 2,63.91 103- Handloom Industries 1971-72 105- Khadi and Village Industries 1 1987-88 0.12 108- Power-loom Industries 1 23.54 1987-88 200- Other Village Industries-(a) Other Village Industries 24 1971-72 25,59.21 (b) Other Loans 54 1981-82 33.06 6853- Loans for Non-Ferrous Mining and Metallurgical Industries-01- Mineral Exploration and Development-800- Other Loans- Loans to J&K Minerals 11 1970-71 1.86.16 60- Other Mining and Metallurgical Industries-800- Other Loans 12 1970-71 12.00 6858- Loans for Engineering Industries-02- Other Industrial Machinery Industries-800- Other Loans 3 1978-79 33.84 APPENDIX-III (Concld.)

Head o	f Account	Number of acceptances awaited	Year from which acceptances awaited	Amount Outstanding against these items on 31st March, 2004
E	LOANS AND ADVANCES (Consid.)			(In lakhs of rupees)
6860-	LOANS AND ADVANCES-(Concld.) Loans for Consumer Industries-			
60-	Others-			
800-	Others	13	1973-74	10,04.11
6885-	Loans for other Industries and Minerals-	15	1973-74	10,04.11
01-	Loans to Industrial Financial Institutions-			
190-	Loans to Public Sector and other			
170-	Undertakings-			
	Ways and Means Advances (J&K			
	Industries Limited)	15	1965-66	1,65,62.56
	Loans for Agro Industries	1	1998-99	7,94.71
02-	Development of Backward Areas-			.,
190-	Loans to Public Sector and other			
	Undertakings-			
	Pilot Project			
	(Rural Industrialization)	11	1970-71	47.81
60-	Others-			•
800-	Other Loans	53	1960-61	72,98.73
7055-	Loans for Road Transport-			
190-	Loans to Public Sector and other			
	Undertakings	10	1976-77	2,02,05.54
7075-	Loans for other Transport Services-			*
01-	Roads and Bridges-			
800-	Other Loans-			
	District and other Roads	9	1973-74	4.99
7452-	Loans for Tourism-			
80-	Others-			
190-	Loans to Public Sector and other			155.794.735.7354A
	Undertakings	10	1975-76	2,06.58

2		APPENDIX -IV		
Statement of Co	ommitments- List (APPENDIX -IV of Incomplete Capital above.	Works Costin	g Rs.1.00 Crore
Statement of Co	ommitments- List o	of Incomplete Capital	Works Costin	g Rs.1.00 Crore
Statement of Co	ommitments- List o	of Incomplete Capital	Works Costin	
Statement of Co	ommitments- List o	of Incomplete Capital	Works Costin	
Statement of Co	ommitments- List o	of Incomplete Capital		
Statement of Co	ommitments- List o	of Incomplete Capital above.		
Statement of Co	ommitments- List o	of Incomplete Capital above.		e.

S. No.

APPENDIX

Statement of Commitments- List of Incomplete Capital Works Costing Rs.1.00 Crore Name of project/work Cost of work

(A)	Irrigation and Flood Control Department		
100	Kashmir Division-		
1	Improvement to out fall channel		00.00
2	Improvement to Flood Spell Channel	16	578.0
3	Improvement to River Jehlum-		150.0
	i- Khanabal to Padshahibagh		150.0
	ii- Padshahibagh to Chattabal		318.0
	iii- Chattabal to Buniyar		140.0
4	Flood protection works on various Nallas	26	667.0
5 -	Major and Medium Irrigation-		
	1 Marwal Lift Irrigation Scheme	12	241.0
	2 Lethpora Lift Irrigation Scheme		95.0
	3 NIV-Kerewa Storage Tank		74.0
	4 Tral Lift Irrigation Scheme		613.0
	5 Koil Lift Irrigation Scheme		230.0
	6 Rajpora Lift Irrigation Scheme		213.0
	7 Rafiabad Lift Irrigation Scheme		915.0
	8 Martand canal		625.0
	9 Zainagir canal		623.0
	10 Dadi canal		419.0
	11 Rafiabad Lift Scheme	1	309.0
	12 Lar Khul Shopian		586.0
	13 Lar Canal Ganderbal	(668.0
	14 Dab Canal Ganderbal		540.7
	15 Ahaji Canal Budgam		796.0
	16 May Khul Canal Kulgam	1	700.0
	17 Babul Canal Tangmarg	4	415.0
	18 Lar Canal Budgam		663.0
	19 Nandi Canal Kulgam		497.0
	20 Sunmun Khul Kulgam		458.0
	21 Veshow Nalla	la S	372.0
	22 Dredging of Tulmulla Nallah Khir Bhawani Distt Srinagar		142.
	23 Reconstruction of 53 No's defunt Tube Wells		650.
	24 Replacement of Worn out Pumps and installation		
	of Voltage Stabilizers	3	353.
	25 Nikowal Lift Irrigation Scheme		126.
	Jammu Division-		
6	Major and Medium Irrigation-		
	1 Dabbar Potha Lift Scheme		11.

Remarks	Expenditure	Revised	Target date	Date of	No and Date	Sanction Order
	upto 31st	costs	of	Commence-		
	March, 2004	(if any)	completion	ment		
Lakhs of Rupee	(In					
	2090.79	2435.00	2006-2007	1/4/1960	20-10-81	AA. 1489-93
	897.90	2190.00	2006-2007	1/4/1959	27-2-81	AA. 20137-43
	720.22	1,600,00	2006 2007	1/4/1050	20 10 01	- 14802.02
	729.33	1600.00	2006-2007	1/4/1959	20-10-81	AA. 14892-93
	636.90	730.69	2006-2007	1/4/1959	20-10-81	AA. 14892-93
	798.80	1981.00	2006-2007	1/4/1959	20-10-81	AA. 14892-93
	1828.12	4581.63	2006-2007	1/4/1959	20-10-81	AA. 14892-93
	2181.26	2516.01	2004-2005	1/4/1972	12/12/1973	Wip 9-50/73
	885.07	906.64	2004-2005	1/4/1972	9/10/1973	AA. Wip
Work Suspende	335.08	450.00	2000-2001	1/4/1973	9/1/1973	AA. Wip/I-III
Commence of Commence of State of Commence	2347.10	7033.00	2007-2008	1/4/1979	8/11/1973	AA. Wip/415
Work Suspende	1549.68	1565.00	2001-2002	1/4/1978	1/21/1986	AA. PW-42
	1310.35	3164.00	2006-2007	1/4/1979	7/3/1979	AA. PW-321
	2737.86	3560.23	2004-2005	1/4/1987	7/3/1979	AA. PW-322
	1105.57	2249.50	2007-2008	1/4/1984	-	-
	1330.74	1366.00	2004-2005	1/4/1984	25-06-01	CWC 20 (0)2001
	847.97	1186.00	2006-2007	1/4/1984	-	-
Expenditure no	0-8	1107.00	1998-1999	1985-86	-	-
intimated					-	-
	234.46	-	2008-2009	1/4/1997	4	-
	87.47	-	2007-2008	1/4/1997	=	-
	63.16	-	2007-2008	1/4/1997	-	-
	288.51	1179.00	2007-2008	1/4/1997	_	2
	234.17		2006-2007	1/4/1997	_	_
	149.82	508.85	2006-2007	1/4/1997	-	-
	164.91	766.00	2007-2008	1/4/1997	-	_
	246.93	660.92	2006-2007	1/4/1997	_	_
	219.72	647.08	2006-2007	1/4/1997	_	-
	189.20	314.43	2006-2007	1/4/2002	-	_
	50.00		2006-2007	1/4/2002		
	389.46	697.11	2004-2005	1998-1999	-	-
	221.83	436.20	2004-2005	1997-1998	-	42
	146.05	198.00	2003-04	1998-1999	~	
		-	-	-		
	149.50	110.00	1998-1999	1975-1976	-	

_		APPENDIX
S.	Name of project/work	Cost of
No.		work
(A)	Irrigation and Flood Control Department (Concld.)	
	Jammu Division-(Concld.)	
	Irrigation Kathua-	
	1 Sule Canal	115.00
	2 Mod. of Ranbir Canal	3181.00
	3 Mod. of Kathua Canal	862.00
	4 Mod of New Partap Canal	125.00
	5 Ambaran Lift Irrigation Scheme	1603.00
	6 Strengthening of Ranjan Lift Irrigation Scheme	434.56
	7 Flood Restoration of Ranjan Lift Irrigation Scheme	220.00
	8 Battery of 100 No's Tube Wells	1125.00
	9 Suel Canal	186.77
	10 Bardoh Lift Irrigation Scheme	162.10
	11 Chenab River Training Project	257.63
	12 Modification of Kathua Canal	862.00
	13 ANS Canal Project	447.00
	14 Modernisation of Paregwal Canal	218.00
	15 Construction of Batore Kaleema Canal	103.96
	16 Construction of Pouni Canal	158.59
(B)	Tube well Irrigation Division-	
	1 Battery of 100 No. Tubewells in Jammu Kathua District	1968.00
	2 Battery of 92 Tubewells Jammu/Kathua	1810.56
	3 Improvement/renovation of Duddar Canal	124.58
	4 Construction of Sohanjana LIS	105.00
	5 Construction of Thunba Nehati Gravity Canal	210.00
	6 Improvement/Stg/Equp for Rajal LIS including Augumentation Gravity	224.00
	7 River Devak	158.68
	8 River Tarnah	113.31
	9 River Ujh	603.48
	10 River Bhini and Naj	174.72
	11 River Ravi	289.95
	12 Construction of Aijpur Trewah LIS	255.00
(C)	Public Health Engineering Department	
	1 Water Supply Scheme, Ganderbal Tullamulla	158.47
	2 Water Supply Scheme, Wadwan	156.00
	3 Water Supply Scheme, Basantgarh	239.16
	4 Water Supply Scheme, Chanapora Zebgull	150.00
	5 Water Supply Scheme, Upgradation Magam Narabal	352.76
	6 Water Supply Scheme, Imputted to Chrarisharief	167.00
	7 Water Supply Scheme, Soiteng Boginder	121.00

Sanction	Order No and Date	17-07-2	Target date	Revised	Expenditure	Remarks
		Commence-	of	costs	upto 31st	
		ment	completion	(if any)	March, 2004	
		*				
		- 1979-1980	-	-	98.21	
	S#1	- 1981-1982	2006-2007	8440.00	5841.11	
	-	- 1982-1983	2004-2005	1568.00	1174.90	
	281	- 1981-1982	2005-2006	2168.00	1239.61	
	F ET		11th Plan	8282.00	55.52	
	-		2006-07	791.68	279.15	
	-	- 1997-1998	2002-2003	245.50	-	
		- 1981-1982	2003-2004	1810.56	1532.20	
	-	- 1998-1999	2004-2005		49.39	
	<# ()	- 2000-2001	2004-05	223.91	142.44	
		- 2000-2001	10th Plan		244.84	
	-	- 1982-1983	2004-2005	1562.00	600.40	
	(-	- 1982-1983	1986-1987	1776.34	515.10	
	-	- 2000-2001	2004-2005		100.31	
		- 2002-2003	2004-2005		67.92	
	-	- 2002-2003	2005-2006		88.50	
		- 1981-1982	1999-2000	-	1395.86	
	-	- 1998-1999	2004-2005	-	743.44	
	-	- 2003-2004	2004-2005	-	37.57	
	-	- 2003-2004	2004-2005		5.95	
	-	- 2003-2004	2004-2005	-	48.02	
	-		2006-2007	1750.00	25.00	
	-	- 2002-2003	10th Plan	-	70.86	
	-	- 2002-2003	10th Plan		56.36	
		- 2002-2003	10th Plan	,(S in)	245.54	
		- 2002-2003	10th Plan		69.93	
	-	- 2002-2003	10th Plan	-	111.54	
	-	- 2002-2003	10th Plan	-	14.00	
	_	- 1988-1989	2003-2004	180.00	159.99	
	-	- 1980-1981	2004-2005		143.57	
	-			-	224.85 *	
	_	- 1980-1981	2004-2005		135.88	
	-	- 1997-1998	2005.2006		124.63	
	-		-	-	150.22 *	
		- 1997-1998	2003-2004		97.38	

^{*} Information for 2003-2004 not received.

		APPENDIX
S.	Name of project/work	Cost of
No.		work
(C)	Public Health Engineering Department (Contd.)	
	8 Water Supply Scheme, Intake Verification Plant Shakwara	650.00
	9 Water Supply Scheme, Upgradation Shiva	119.00
	10 Water Supply Scheme, Sonawari Zone I & Zone II	650.00
	11 Water Supply Scheme, Aishmuju Radwani	105.00
	12 Water Supply Scheme, Narhama	129.00
	13 Water Supply Scheme, Shivpora Arwani	210.90
	14 Water Supply Scheme, Rampathri	185.00
	15 Water Supply Scheme, Arihal Sheeyapatri	150.00
	16 Water Supply Scheme, Marwal Wanpora	165.00
	17 Water Supply Scheme, Deval Tilla	155.00
	18 Water Supply Scheme, Letar	115.00
	19 Water Supply Scheme, Toot	149.93
	20 Water Supply Scheme, Chakiass Budhal	101.00
	21 Water Supply Scheme, Dar Drochan	124.30
	22 Nand (Stage-II)	129.00
	23 Ang Doda Town	420.00
	24 Ang of Bhaderwah Town	308.20
	25 Ang of Kishwai Town	398.00
	26 Udhampur Phase-II	1636.41
	27 Katra	576.00
	28 Gari Rehmbal	270.00
	29 Mand-II	148.15
	30 Minimum Need Programme	5938.10
	31 Other than Minimum Need Programme	5645.00
	32 Water Supply Scheme, Shoolipora Soibugh	170.00
	33 Water Supply Scheme, Erin Shokbaba	137.00
	34 Regional Water Supply Scheme, Pattan	646.30
	35 Water Supply Scheme, Zeethan Behranpora	101.67
	36 Water Supply Scheme, Laser Hudipora (A&B)	104.16
	37 Water Supply Scheme, Chandilora Harshura	225.00
	38 Water Supply Scheme, Singhpora Part-I & II	214.00
	39 Water Supply Scheme, Aishmuji Redwani	105.10

	7 /	~			1
-11	/ /	0	m		١ ١
-1 1			111	Lu	

-IV (Cor Sanction	Order No and	Date		Target date of	Revised	Expenditure	Remarks
			Commence-		costs	upto 31st	
			ment	completion	(if any)	March, 2004	
	-		1989-1990	2005-2006	680.00	437.07	
	(25)	-	1989-1990	2003-2004	-	110.97	
	+	+	1989-1990	2005-2006	738.49	587.70	
	-	-	-	_	_	47.61 *	•
	-	-	-	-	-	27.38 *	
	-	-	-	1-		103.44 *	
		_	1978-1979	2003-2004	-	177.34 *	
		-	1971-1972	2003-2004	-	144.90	
	-	-	-		-	5.00 *	
	-	-	1999-2000	2003-2004	_	151.04	
	-	-	1999-2000	2003-2004	-	147.29	
	N <u>a</u>	_	1999-2000	2003-2004	_	177.71	
	-	-	.,,, 2000	2005 200 .	_	18.41 *	
	-	-	2001-2002	2003-2004	-	111.92	
	_	-	2001 2002	2005 2001	_	111.72	
		_	1992-93		_	48.09 *	•
	-	-	1997-1998			223.80 *	
	_	-	1991	_		74.70 *	
	-	-	1997-1998	_	_	270.96 *	
	-	2	1993-94	_	72	151.30 *	
		-	1997-1998		1000 1000	182.50 *	
		_	1997-1998			104.50	
	10	100	1777-1770		18649.01		District
					16047.01	03.20	Development Boar of various District are autho-rised t identify th schemes at District Level.
	_				7553.00		
	-	-	1997-1998	2004-2005	,555.00	112.73	
	-	_		2001 2005		112.75	
	_		1997-1998	2005-2006		192.00	
	-		1227 1770	2000 2000			•
	-	-	1997-1998	2003-2004		92.78	
			1982-1983			220.78	
			1702-1703	2003-2004		220.78	
	(25)	-	1000 1001	2004-2005		96.32	

^{*} Information for 2003-2004 not received.

1000	<i>Y</i>	APPENDIX
S.	Name of project/work	Cost of
N		work
(C)	Public Health Engineering Department (Contd.)	
	40 Water Supply Scheme, Marhama	129.00
	41 Water Supply Scheme, Shivpora Arwani	210.92
	42 Water Supply Scheme, Pastoona Rajpora	90.00
	43 Water Supply Scheme, Kandi Natnoosa	102.10
	44 Water Supply Scheme, Waripora Shelal	154.30
	45 Water Supply Scheme, Lastiyal Kalaroos	126.64
	46 Water Supply Scheme, Panditpora Yaroo	161.00
	47 Water Supply Scheme, Mehjoor Nagar	560.00
	48 Water Supply Scheme, Kohimaran Devi Angan	200.00
	49 Water Supply Scheme, Goripora Krishbal 2&3 with FP	119.00
	50 Water Supply Scheme, Sheikhpora (Water bank)	154.37
	51 Water Supply Scheme, Soibugh	166.49
	52 Water Supply Scheme, Pakherpora	165.00
	53 Water Supply Scheme, Wanpora	109.58
	54 Water Supply Scheme, Gowran Nar, Kashwan Phase-I	260.00
	55 Water Supply Scheme, Naidkhai	124.25
	56 Water Supply Scheme, Brawan Ohlitra	143.40
	57 Water Supply Scheme, Jetty	166.00
	58 Water Supply Scheme, Malikpora Zone Reshi	305.00
	59 Water Supply Scheme, Palapora Badder Payeen	236.00
	60 Water Supply Scheme, Kralpora Zone Reshi P-I	357.00
	61 Water Supply Scheme, KhorhamaVarnoo	194.45
	62 Water Supply Scheme, Manigah	114.00
	63 Water Supply Scheme, Budgam	146.50
	64 Water Supply Scheme, Chrarisharief	397.00
	65 Water Supply Scheme, Baramulla	763.00
	66 Water Supply Scheme, Pattan	646.30
	67 Water Supply Scheme, Sopore	472.00
	68 Water Supply Scheme, Handwara	419.00
	69 Water Supply Scheme, Harran Sherpathri	213.41
	70 Water Supply Scheme, Bijbehara	589.00
	71 Water Supply Scheme, Anantnag	976.00
	72 Water Supply Scheme, Wadoora Nathipora	42.00
	73 Water Supply Scheme, Mirzapora Sedov	80.00
	74 Water Supply Scheme Purkhoo	142.00
	75 Water Supply Scheme Thanda Pani	124.88
	76 Water Supply Scheme Sangar	102.00
	77 Water Supply Scheme Gundi	168.50
	78 Water Supply Scheme Trendwali	170.00

Sanctio	on Order No and Date	Date of	-	Revised	Expenditure	Remarks
		Commence-	of	costs	upto 31st	
		ment	completion	(if any)	March, 2004	
		_	100		27.38	
		2001-2002	2006-2007		169.17	
		1995-1996	2000-2007	101-49	71.70	
		1999-2000	2003-2004	116.00	106.65	
		1999-2000	2003-2004	110.00	138.84	
		1999-2000	2002-2004	134.90	133.99	
		1999-2000	2002-2003	134.70	145.65	
		2001-2002	2005-2004	_	374.09	
		2000-2001	2003-2006	-	176.24	
		2001-2001	2004-2005		114.00	
		2001-2002	2004-2005	-	148.63	
		2001-2002	2004-2005	-	159.58	
		2001-2002	2003-2006	-	160.44	
		2000-2001	2004-2005	-	108.40	
		2001-2001	2004-2005	-	193.39	
		2001-2002	2003-2006		83.05	
		2001-2002	2004-2005		131.34	
	-	2001-2002	2004-2005	-	155.67	
		2002-2003	2005-2006	-	281.03	
		2001-2002	2005-2006	-	218.84	
		2001-2001	2003-2006		251.72	
		2001-2002	2004-2005	-	111.49	
		2001-2001	2004-2005	-	93.99	
		1995-1996	2004-2003	244.00	223.51	
		1997-1998	2003-2004	572.00	374.81	
		1997-1998	2004-2005	967.00	744.56	
	-	1997-1998	2004-2005	907.00	368.86	
		2000-2001	2004-2005	-	243.85	
		2000-2001	2003-2006	557.00	355.75	
		1997-1998	2004-2003	325.00	310.62	
		1998-1999	2003-2004	323.00	339.91	
		1995-1999	2004-2005	-	568.71	
		1990-1991	2004-2003	100.00	102.70	
		1974-1975	2003-2004	120.00	90.70	
		2001-2002	2004-2003	120.00	30.00	
		2001-2002	2003-2004		45.74	
				- 7	49.00	
	18V 18	1999-2000	2003-2004	-		
		2001-2002 4/1/2001	2003-2004 2003-2004	-	97.85 100.41	

		APPENDIX
S.	Name of project/work	Cost of
No.		work
(C)	Public Health Engineering Department (Contd.)	
	79 Water Supply Scheme Bhalwal	185.87
	80 Water Supply Scheme Gura Salathia	120.85
	81 Master Plan Phase-II	4400.00
	82 Steem Core Area Project	3059.08
	83 30 Other Towns	13444.49
	84 Village Stablizer	147.00
	85 Water Supply Scheme Hunder Chalad	204.00
	86 Kanthan Dharamatha	197.12
	87 Dadoa	158.40
	88 Kheral	117.70
	89 Babbar Brahmana	112.90
	90 Baller Berrian	103.13
	91 Rakh Badli	128.90
	92 Chaghnote	180.59
	93 Kund	133.30
	94 Baryalta	194.29
	95 Water Supply Scheme Upgradation Shiva	119.00
	96 Thilli Raon	231.45
	97 Parnote	279.30
	98 Kanna Chargal	299.50
	99 Ind	160.00
	100 Famrote	146.00
	101 Didwala	117.73
	102 Core Area	22185.00
	103 Water Supply scheme Achabal	389.02
	104 Water supply scheme Awantipora	303.00
	105 Water Supply Scheme kupwara	705.00
	106 Water Supply Scheme Sonawari Zone 1st & Zone II	650.00
	107 Water Supply Scheme Kulgam	457.00
	108 Water Supply Scheme Beerwah	415.00
	109 Water Supply Scheme Hajin	293.00
	110 Water Supply Scheme Shokhbaba	137.00
	111 Water Supply Scheme, Marhama	129.00
	112 Water Supply Scheme, upgradation Surusyar	141.00
	113 Water Supply Scheme, B.K.Pora	369.00
	114 Sukrala Mata	148.00

Sanction Order No	and Date	Date of Commence- ment	Target date of completion	Revised costs (if any)	Expenditure upto 31st March, 2004	Remarks
		DESCRIPTION (NAMES AND			Lasted appropriate 25 - 76	
•	-	2002-2003	2005-2006	-	24.20	
-	-	4/1/2001	2003-2004	(=)	120.85	
	*	1994-1995	2007	-	2048.81	
-	-	2002-2003	2006-2007	-	197.51	
-	-	-	2006-2007	14160.68	6744.54	
*	-	2000-2001	2006-2007	-	70.05	
±1.	-	2003-2004	2005-2006	200	8.32	
26	-	2003-2004	2005-2006	-	9.86	
-	-	2003-2004	2005-2006		14.98	
8	-	2003-2004	2005-2006		27.47	
-	-	2003-2004	2005-2006	-	27.58	
## W	3 -2 3	2003-2004	2005-2006	:-	12.00	
8	-	2003-2004	2005-2006		12.00	
	: :	2003-2004	2005-2006	-	27.00	
-	-	2003-2004	2005-2006	-	12.00	
2	-	2003-2004	2005-2006	-	13.00	
-	*	1989-1990	2003-2004		110.97	
5	#	2003-2004	2005-2006		12.00	
**	-	2003-2004	2005-2006	-	14.77	
		2003-2004	2005-2006	1-	11.66	
3		2003-2004	2005-2006		9.00	
2:	-	2003-2004	2005-2006	-	10.50	
-	-	2003-2004	2005-2006	-	12.03	
-	-	2003-2004	2005-2006	-	357.00	
	-	2003-2004	2005-2006		1.00	
	1.77	2003-2004	2005-2006	S=	21.99	
-	-	2003-2004	2005-2006	-	1.00	
#c	-	2003-2004	2005-2006	738.49	653.65	
-	-	2003-2004	2005-2006	-	47.00	
2	-	2003-2004	2005-2006	-	0.96	
-	**	2003-2004	2005-2006	::=:	0.95	
-	-	1996-1997	2004-2005	-	64.71	
-	-	1997-1998	2004-2005	1	100.47	
(5)	-	1997-1998	2004-2005		102.89	
-	-	1974-1975	2005-2006		320.86	
-	-	2003-2004	2005-2006	-	17.36	

		APPENDIX
S.	Name of project/work	Cost of
No.		work
(C)	Public Health Engineering Department (Concld.)	
	115 Ucha Pind	124.90
	116 Vijaypur	146.70
	117 Rakh Amb J&K	105.00
	118 Chowki chora	124.15
	119 Simbliwala	1117.65
	120 Migrant Camp Muthi Phase-I	286.00
	121 Migrant Camp Muthi Phase-II	126.51
	122 Dandani	108.69
	123 Gool	114.49
	124 Seripura	371.00
	125 Gari Gabber	133.00
(D)	Sewerage and Drainage	
	Ist UEED Srinagar-	
	1 Sewerage and Drainage Barzulla	122.50
	2 Sewerage and Drainage Nund Reshi Colony	150.00
	3 Sewerage and Drainage Ganderbal Phase I	80.00
	4 Sewerage and Drainage Pulwama Phase I	125.00
	5 Sewerage and Drainage Shopian Phase I	154.00
	6 Sewerage and Drainage Pampore	175.00
	7 Sewerage and Drainage Anantnag Phase I	130.00
	8 Sewerage and Drainage Baramulla Phase I	110.00
	9 Sewerage and Drainage Sopore Model Town	64.00
	10 Sewerage and Drainage Handwara Phase I	75.00
	11 Sewerage and Drainage Shopora and Indira Nagar	450.00
	12 Sewerage and Drainage Mehjoor Nagar	250.00
	13 Sewerage and Drainage Srinagar City Zone-I Phase-I	1425.44
	14 Sewerage and Drainage Srinagar City Zone-II Phase-I	1186.49
	15 Sewerage and Drainage Srinagar City Zone-III Phase-I	1206.40
	16 Sewerage and Drainage Improvement to Sore Spots	254.30
	17 Major Improvement to existing Schemes	400.00
	18 Sewerage and Drainage to existing Colonies	320.00
	19 Special Improvement to existing Nallah	1803.00
	20 Sewerage and Drainage Srinagar City Zone-I Phase-II	950.00
	21 Sewerage and Drainage Srinagar City Zone-II Phase-II	700.00
	22 Sewerage and Drainage Srinagar City Zone-III Phase-II	750.00
	23 Drainage and Sewerage Housing Colony Bijbehara	122.26

Sa	nction Order No and Date	Date of Commence-	Target date of	Revised costs	Expenditure upto 31st	Remarks
		ment	completion	(if any)	March, 2004	
		2003-2004	2005-2006		14.92	
		2003-2004	2005-2006		7.95	
		2003-2004	2005-2006	-	8.99	
		2003-2004	2005-2006	_	31.50	
		2003-2004	2005-2006	_	6.00	
	× •	2003-2004	2005-2006	_	24.60	
		2003-2004	2005-2006	_	29.05	
		2003-2004	2005-2006	_	13.00	
		2003-2004	2005-2006	-	11.17	
		2003-2004	2005-2006	-	24.87	
		2003-2004	2005-2006	-	7.91	
		1997-1998	2000-2001	_	82.44 *	
		1997-1998	1999-2000	_	116.75 *	
		1993-94	10th plan	260.00	122.36 *	
		1990-91	10th Plan	213.90	161.42 *	
		1994-95	10th Plan		95.78 *	
	-	1986-87	1998-1999	334.00	253.73 *	
		1990-91	1998-1999	1145.68	364.79 *	
		1991-92	1998-1999	290.50	189.25 *	
		1993-94	1998-1999	170.50	156.18 *	
		1994-95	1998-1999	405.43	133.70 *	
		A. F. S.	E-10. N. S.	-	16.00 *	
		-	_	-	1.42	
		1997-1998	10th Plan	-	602.76	
	* *	*	10th Plan	-	615.09	
		_	10th Plan		515.80	
				-	257.25	
		-	-	_	159.75	
		_		-	64.67	
		1998-1999	10th Plan	-	91.88	
		2002-2003	10th Plan	_	3.99	
		2002-2003		-	22.15	
		2002-2003		-	33.27	
		2002-2003	10 Plan	_	29.00	

^{*} Information for 2003-2004 not received.

		APPENDIX
S.	Name of project/work	Cost of
No.		work
(D)	Sewerage and Drainage (Contd.)	
	Ist UEED Srinagar- (Concld.)	
	24 Drainage and Sewerage K.P. Road	693.31
	25 Drainage and Sewerage Co-operative Colony Sidhra	320.00
	26 Drainage and Sewerage Old Town Bijbehara Ziyarat Shrief	15542.00
	UEED Jammu-	
	1 Sewerage and Drainage Arnia Nalla Phase I	126.00
	2 Sewerage and Drainage RS Pora Phase I	122.00
	3 Sewerage and Drainage Udhampur	170.00
	4 Sewerage and Drainage Katra Phase I	91.00
	5 Sewerage and Drainage Bhaderwah	58.60
	6 Sewerage Scheme Division A Jammu Phase I Talab Tiloo	2040.00
	7 Sewerage Scheme Division Gandi Nagar Jammu	4559.63
	8 Pilot Sewerage Scheme Division Braninumbal	554.70
	9 Pilot Sewerage Scheme Division Khoshalsar	0=
	10 Sewerage Scheme Core Area Zone I, II & III Priority Phase	6208.90
	11 Improvement to Landoi Choi Nallah	1125.00
	12 Sewerage and Drainage Trikuta Nagar Phase-I Part-I	264.77
	13 Special Improvement to existing Nallah	100.00
	14 Improvement To Rehari Nallah	121.00
	15 Improvement To Janipur Nallah Phase-I	60.40
	16 Improvement To Shaktinagar Nallah	89.86
	17 Improvement to Gurha Nallah falling into RR Lab	69.87
	18 Sewerage and Drainage Gandhi Nagar	70.92
	19 Clearance of Nallah in Jammu City	50.00
	State Sector Scheme-1	
	1 Augmentation / Improvement of Water Supply Jammu City Phase II Inc Population	30363.00
	2 Short term Schemes for augmentation of Water Supply to Core Area of Jammu City	1020.00
	3 Augmentation / Improvement of Water Supply to other Urban towns	6560.00
	4 Improvement to Krishna Nagar Nallah	59.00
	5 Improvement to Old City Drain	-
	6 Replacement of worn out pumping Machinery	400.00
	District Sector Schemes-	
	1 Completion of Ongoing RWS and MNP	7663.40
	2 Coverage of left out Mohras	1600.00
	3 Upgradation of existing schemes	2500.00

	100	1 4
-IV	(Conto	1

Sanction Order N	lo and Date	Date of Commence- ment	Target date of completion	Revised costs (if any)	Expenditure upto 31st March, 2004	Remarks
-	-	2003-2004	10th Plan	_	30.00	
	2	2003-2004	10th Plan	_	10.00	
	- 4	2002-2003	10th Plan	-	140.00	
7. 20	-	1994-1995	1998-1999	160.50	59.65	
	-	1992-1993	1998-1999	207.00	122.78	
	9	1990-1991	1998-1999	332.00	151.93	
	-	1991-1992	1998-1999	510.00	140.00	
U _ 0	-	1992-1993	1998-1999	192.00	88.89	
4	-	1984-1985	-	8933.00	1524.32	
-	-	1982-1983	-	5000.00	7.00	
-	-	1982-1983		2641.00	1786.95	
100	-	1997-1998	-	4320.00	649.00	
	-	1982-1983	-	36344.00	25.00	
2	~	-	-	-	72.14	
	-	-	-	-	65.52	
	-	-	100	-	49.53	
196	-	-	1 12	-	60.28	
(=)	-	-		393.30	278.84	
-	-	-	=	319.95	224.67	
	-	-		295.00	91.24	
-	-	-	(, . ,	351.00	306.35	
-	-	-	(<u>*</u>	300.00	108.43	
-	9	1993-1994	1991-2006	44460.00	4097.77	
	-	1995-1996	(Stage Ist)* 1997-1998	-	906.47	
N _a	Tu-	1992-1993	-	8550.82	3419.15	
15		-	10-	335.00	245.89	
	-	-	* -	355.00	216.62	
	-	-	72		148.46	
		1976	9th Plan	16003.00	15496.14	
:-		1992-1993	9th Plan (1997-2002)	3500.00	1505.68	
	_	1992-1993	-do-	9400.00	5717.21	

^{* 2006-2021(}Stage 2nd)

		APPENDIX
S.	Name of project/work	Cost of
No.		work
(D)	Sewerage and Drainage (Concld.)	
3. 2.	District Sector Schemes-(Concld)	
	4 Major input to existing Schemes	400.00
	5 Sewerage and Drainage Improvement to Sore Spots	254.00
	6 Sewerage and Drainage to Existing Colonies	320.00
	7 Improvement to Landhoi Choia its Tributaries Ph.Ist Part-II	140.00
	8 Sewerage and Drainage Shivpora and Indra Nagar	450.00
	9 Sewerage and Drainage Mahjore Nagar	250.00
	10 Improvement to Landhoi Choi Nallah Phase-II Part-II	1125.00
	11 Sewerage and Drainage Budgam	-
	12 Sewerage and Drainage Asharam Nallah Phase I	-
	13 Sewerage and Drainage Jaipota Nallah Akhnoor	-
	14 Sewerage and Drainage Digiana Town Phase I	-
	15 Sewerage and Drainage Doda Town	-
	16 Sewerage and Drainage Rajouri Town Phase I & II	_
	17 Sewerage and Drainage Poonch Town	-
	18 Sewerage and Drainage Kathua Town Phase II	-
(E)	Roads and Bridges Department-	
	Kashmir Division-	
	State Sector-	
	1 Improvement of Road Communication Sys-tem in Srinagar City	7250.00
	2 Special Treatment to Important Roads	1400.00
	3 Mughal Roads	2950.00
	4 Budshah Bridge (Phase I)	2550.00
	5 Nawa Kadal Bridge	200.00
	6 Bijbehara Bridge	200.00
	7 Daksum Sympthan Road	485.00
	8 Lahanwan Margen Road	665.00
	9 Supply, Febrication and Launching of Baily Bridges	2000.00
	10 Safa Kadal Bridge	420.00
	11 Upgradation / Strengthening of Major District Roads	12784.00
	12 Upgradation of Wagoora Wagila to Kachumuqam road including Manigam link road (7 Kms)	120.82
	13 Construction/ upgradation of Kanwalwan Bukhra road Hugam Pushkreeri road	199.47
	14 Reconstruction / upgradation of Srigufwara Pethnambal road including other links	321.68

Sanction Order No and Date		Date of Commence- ment	Target date of completion	Revised costs (if any)	Expenditure upto 31st March, 2004	Remarks
		ment	completion	(ii aliy)	March, 2004	
	_		2	-	112.00	
_	-	-	_	_	164.50	
		_	-	_	38.52	
_	-	-	_	273.51	107.74	
-	-	-	-	-	16.00	
	-	_	-	-	1.42	
	-	_	-	273.51	131.74	
	-	_	-	399.50	135.37	
	(*)	9 = 0	_	395.00	43.56	
-	-	-	-	350.00	91.15	
-	-		-	155.90	38.33	
	-	-	-	153.00	90.09	
8	-	-	-	105.67	63.05	
4	120	-	_	322.00	109.70	
	*	-	1.00	1262.27	196.03	
10552-53	07-10-93	1996-1997	9th Plan	16770.00	5036.30	
17969-71	19-12-95	-	1996-1997	2300.00	2324.87	
-		-	-	2950.00	960.63	
-		1994-1995	9th Plan	2550.00	460.43	
-		1987-1988	1997-1998	450.00	450.00	
		1992-1993	1997-1998	311.00	311.00	
		1991-1992	-	-	27.08	
-		1991-1992		-	69.00	
8583-89	7/5/1993	1992-1993	*	2500.00	1457.47	
		1992-1993	-	550.00	570.48	Work Complete
17962-65	09-11-95	1992-1993	9th Plan		3800.97	
HD/16085-91	10/9/2003	2003-2004	<u> </u>	•	0.00	Work in progre
		2003-2004	-	-	5.00	Work in progres
2.	2003-2004			-	2.00	Work in progre

		APPENDIX
S.	Name of project/work	Cost of
No.		work
(E)	Roads and Bridges Department- (Contd.)	
	Kashmir Division-(Contd.)	
	State Sector-(Contd.)	
	15 Renovation of 7 No. roads in Bijbehara constitutency	109.22
	16 Construction of 240 long PSC bridge at Tamina Chowkibal on Kahmil Nallah	600.00
	18 Construction of 130 Metre in 5 span in single Lane Plate girder with 4.25 Metre carriage way with width bridge at Kuteri Manwar Langate on Manwar Nallah	365.00
	17 Construction of 105 Meter in 5 spans bridge Lane light Motor Vehicle Bridge with 2.85 Metre carriage way at Nowgam Langate on Manvar Nallah	194.00
	19 Construction of Zadoola Bridge	135.23
	20 Construction of Mandole Bridge	199.16
	21 Construction of Cheerhama Bridge	144.47
	22 Construction of 3X40 Metres span steel girder over Lidder Nallah in Km 2nd of Anantnag Anchidoora Anantnag Malipora Road	320.00
	23 Construction of office Building Cum Meeting Hall for His Excellency the Governor J&K State at Raj Bhawan	495.00
	24 Construction of Residential complex for staff of H.E. Governor of J&K at Polostable	600.00
	25 Construction of flyover including approaches to Budshah bridge	1094.00
	26 Supply, Febrication and Lauching of Baily Bridges	2000.00
	27 Upgradation of Northern Fore Shore Road	700.00
	28 Four Lanning of Khanabal Pahalgam Road	16557.00
	29 Beautification of Anantnag Town	178.93
	30 Improvement of Jamia Masjid and Khanka-i- Mohalla shrine	125.00
	31 Beautification of Kulgam Bazar / Town	296.98
	32 Beautification of Shopian Town with macadmisation	150.00

-IV (Contd.)						
Sanction Order	No and Date	Commence-	Target date of completion	Revised costs (if any)	Expenditure upto 31st March, 2004	Remarks
	2003-2004	-		-	42.00	Work in progress
-	Feb.2001	-	-	595.00	220.00	
	May.2002	. *	-	-	102.00	
(Z)	Mar.2002	12	-	ω:	107.00	
					10.00	
-	-	72	-		10.00 10.00	
	-	33 4	222	-	5.00	
	a	1157	-	519.00	50.00	
-		2003-2004	-	-	0.00	
-		2003-2004	-	-	0.00	
-		203-2004	-	-	650.00	Work completed
8583-89	07-05-93	1992-93	_	2500.00	1457.47	
•		2003-2004	-	-	15.00	Work in Progress
•		2003-2004	-	-	70.00	Work in Progress
19683-89	04-03-03	2003-2004	¥	12	25.00	Work in Progress
:-		2003-2004	-	_	40.00	80% work
2567.7	08-05-03	2003-2004	-	-	30.00	completed Work in Progress
-	-	2003-2004	-	-	2.00	Work in Progress

		APPENDIX
S.	Name of project/work	Cost of
No.		work
(E)	Roads and Bridges Department- (Contd.)	
	Kashmir Division-(Contd.)	
	State Sector-(Contd.)	
	33 Construction of 4 No. Bailey Bridges at Yanner Sakura, Zawoora Shopian and Ghat Tokun	357.50
	34 Widening of road from Gurdwara Chathi Padshahi to Badamwari	552.64
	35 Construction of By-pass road from Laisoo to Towalgam Kulgam	579.81
	36 Construction of North South Corridoor	1567.55
	37 Development of Roads leading to Industrial Complex	1612.00
	38 Development of Roads leading to Tourist Resorts	2741.00
	39 Improvement of Roads in Cities and Towns	6400.00
	40 Sopore Bridge	666.00
	41 Okura Bridge	160.00
	42 Daksum Bridge	
	43 Hathishan Bridge	276.00
	44 Gushi Bridge	250.00
	45 Batagund Bridge	240.0
	46 Duel Carriage way from Batmalloo to Parimpora	200.0
	47 Construction of Roads from Habba Kadal to Western foreshare Road	300.00
	48 Construction of Paraller Road on Right side of River jehlum at Uri	800.0
	49 Construction of Foot Bridge over River Jehlum Lalmandi Srinagar	100.00
	50 Ashai Bagh Bridge	199.0
	51 Magam Beeru Budgam Road	894.00
	52 Sumbal Ganderbal Road	4910.8
	53 Sangrema Sopore Road	111.5
	54 Sopore Bandipora Road	1061.0
	55 Zangamyal Kunzar Road	327.6
	56 Pattan Baba Rishi Sahib Road	646.0
	57 A K V Road	686.5
	58 Dyalgam Hakura Bodusgam Road	164.6
	59 Bijbehara Shopian Road	761.6
	60 Awantipora Tral Road	287.0
	61 Khanabal Pahalgan Road	2181.92

Sanction Order	No and Date	Date of Commence-	Target date of	Revised costs	Expenditure upto 31st	Remarks
		ment	completion	(if any)	March, 2004	
7. 0 .	9	2003-2004			370.00	3 Bridges have been completed Ghat Tokun to be taken up yet
5406-12	07-06-03	2003-2004	7 4 1		0.00	Work in Progress
21646-49	22-03-03	2003-2004	: ₹1	-	0.00	Work in Progress
351-58	06-04-03	2003-2004	-	-	281.39	Work in Progress
17965-65	09-01-95	1992-1993	9th Plan	949.80	489.07	
17962-65	09-01-95	1996-1997	9th Plan	1734.20	1250.17	
		1994-1995	9th Plan	-	1079.13	
7275-76	7/24/1995	1995-1996	1996-1997	-	636.50	
-	-	1995-1996	9th Plan	202.00	181.58	
-	-	1995-1996	1995-96	27.41	15.00	
7272.74	7/24/1995	1995-1996	9th Plan	308.50	308.50	
-	-	1996-1997	1996-1997		250.00	
-	-	1996-1997	9th Plan	-	239.00	
-	-	1997-1998	9th Plan	-	74.00	
-	-	1997-1998	9th Plan	-	-	
4	-	1997-1998	9th Plan		115.85	
2	_	1997-1998	9th Plan	-	90.00	
	-	1997-1998	9th Plan	7.7	87.00	
12723.24	10-10-98	1998-1999	1999-2000		449.89	
-	-	1998-1999	1999-2000	-	165.73	
HD/13507	20-10-98	1998-1999	1999-2000	-	187.88	
HD 13619-21	20-10-98	1998-1999	1999-2000	-	175.72	
HD/13122.2	15-10-98	1998-1999	1999-2000	-	50.25	
HD 13128-3	_	1998-1999	1999-2000	-	91.66	
HD/14042-4	24-10-98	1998-1999	1999-2000	-	32.00	
HD/14030-3	24-10-98	1998-1999	1999-2000	-	15.38	
HD/1300-2	15-10-98	1998-1999	1999-2000	- 4	141.71	
HD/13715.17	22-10-98	1998-1999	1999-2000	-	20.65	
HD/13721-23	22-10-98	1998-1999	1999-2000	-	107.00	

		APPENDIX
S.	Name of project/work	Cost of
No.		work
	4	
(E)	Roads and Bridges Department-(Contd.)	
	Kashmir Division-(Contd.)	
	State Sector-(Contd.)	
	62 N.H. Way Diversion	457.55
	63 Srinagar Chrarisharief Road	713.00
	64 Construction of Bridge over River Jehlum at Baramulla	550.00
	65 Construction of Bridge over River Jehlum at Nallah Khmil	250.00
	66 Construction of Bridge at Buniyar	200.00
	67 Improvement of Dr.Ali Jan Road including additional works in Sarai	587.72
	68 Construction of Bridge near Narayan Bagh	100.00
	69 Handwara Zachaldar Nichema Road	442.60
	70 Handwara Magam Ramhall Shaloora	643.43
	71 Shopian Kulgam Road	553.12
	72 Qamar Sahib Narayen Bagh	338.51
	73 Bijbehara Hangenbal Road	298.13
	74 Qaimoh Lidder Shopian	521.96
	75 Construction of Malkha Graveyard	127.00
	76 Construction of Subway near Womens College, Srinagar	150.00
	77 Construction of Alternative Road from Jahangir Chowk to Batmalloo	393.00
	78 Construction of Engineering Complex	837.00
	79 Construction of Assembly Complex	2455.00
	80 Construction of CM's Official Residence	1300.00
	81 Construction of Nowpora Bridge	182.37
	82 Widening Srinagar / Baramulla from Batmalloo to Qamarwari	1127.00
	83 Improvement of Srinagar Harwan Road	247.00
	84 Construction of Dual Carriage Hazratbal crossing to Zakura	344.70
	85 Construction of Dual Carriage from Nageen Club to Hazratbal	312.18
	86 Saidkadal to Ashaibagh	369.85
	87 Rainawari Hospital to Saidakadal	331.97
	88 Kohnakhan to Rainawari	362.72
	89 Dalgate to Kohnakhan	353.84
	90 Habbak Crossing to Zakura	218.48
	and the second of the second o	79.00
	91 Construction of Gate at Makhdoom Sahib, Srinagar	127.05
	92 Fencing around Malkha Graiveyard	2132.62
	93 Upgradation of Sumbal Bandipora Road	
	94 Improvement of Road Communication System in Srinagar City	11625.00
	95 Construction of Subway near Womens Collag, Srinagar	150.00

-IV	(Contd.)	١
-----	----------	---

	Sanction Order	r No and Date	Date of Commence- ment	Target date of completion	Revised costs (if any)	Expenditure upto 31st March, 2004	Remarks
_				Compression	()		16
	HD/13730-32	22-10-98	1998-1999	1999-2000	-	69.12	
	HD/14265-67	27-10-98	1998-1999	1999-2000	-	20.00	
		-	1998-1999	9th Plan	550.00	15.00	
	-	-	1998-1999	9th Plan	250.00	15.00	
	-	-	1998-1999	9th Plan	200.00	15.00	
	-	-	2003-2004	-		297.55	Work in progress
			1998-1999	9th Plan	100.00	25.00	
	14997.99	03-11-98	1998-1999	9th Plan	-	58.05	
	HD/14023-25		1998-1999	9th Plan	-	37.43	
		-	-	-	-	52.16	
	-		=	-		82.29	
			-	-	-	67.00	
	-	12	1998-1999	-	-	78.35	
	8003-6	19-08-02	2000-2001	2002-2003	292.44	158.33	Work in progress
	-	-	2002-2003	2003-2004	-	-	
	CJ/2212	22-01-2002	2000-2001	2002-2003	387.00	164.95	Work suspended
			1007 1007	2002 2002		502.22	Work in progress
	-	-	1996-1997	2002-2003	-	582.33	Work in progress
	-	-	1996-1997	2004-2005		767.73	Two blocks
	-	-	2001-2002	2004-2005	_	148.00	Work in progress
	-	-	2000-2001	2001-2002	N2	182.32	Bridge completed
	_	_	2000-2001	2003-2004	-	496.40	Work in progress
		-	2000-2001	2003-2004		224.50	Work in progress
		=	2000-2001	2003-2004		289.00	Work in progress
			2000-2001	2003-2004		226.40	Work in progress
			2000-2001	2003-2004	369.85	35.00	Work in progress
		-	2000-2001	2003-2004	331.97	1.00	Work in progress
		-		2003-2004			Work in progress
		-	2000-2001		362.72	10.00	
	-	-	2000-2001	2003-2004	353.84	50.00	Work in progress
	*	-	2000-2001	2003-2004	218.48	70.60	Work in progress
		-	2000-2001	-	173.00	78.69	Work in progress
	•	-	2000-2001	-	292.44	116.44	Work in progress
	-	-	2000-2001	-	-	1034.00	Work in progress
	14	-	2001-2002	San Strand Strand Strand	16770.52	6169.11	Work in progress
		-	2002-2003	2003-2004			

		APPENDIX
S.	Name of project/work	Cost of
No.		work
(E)	Roads and Bridges Department-(Contd.)	
	Kashmir Division-(Con(d.)	
	State Sector-(Contd.)	
	96 Construction Dual Carriage from Said Kadal to Ashai Bagh	369.86
	97 Construction Dual Carriage from Rainawari Hospital to Said Kadal	331.97
	98 Construction Dual Carriage from Kohnakhan to Rainawari	362.72
	99 Construction Dual Carriage from Dalgate to Kohnakhan	353.84
	100 Construction Dual Carriage from Habbak Crossing to Zakura	218.48
	101 Construction of Gate at Makdoom Sahib Srinagar	79.00
	102 Fencing around Malkha Graveyard	127.05
	103 Upgradation of Sumbal Bandipora Road	2132.62
	104 Construction of 90 Meter Long PSC Bridge with pile foundation in 3 spans at Alikadal on river jehlum (Main Bridge)	457.00
	105 Construction of 90 Meter Long PSC Bridge with pile foundation in 3 spans at Alikadal on river Jehlum Approaches / AOG	234.13
	 106 Construction of 4 Meter wide foot Bridge in five Spans with overall length of 141 Meters at Lal Mandi, Srinagar on Jehlum 107 Construction of Hari Ganiwan Bridge 108 Construction of Chatturant Bridge 	313.00
	108 Construction of Chatturgul Bridge109 Construction of 104 Meters Long PSC girder Bridge at Chudara on Doodh Ganga Nalla	250.00
	110 Restroation of (1X180') (1X150") span Kunzer bridge on Tangmarg Road	150.00
	111 Construction of 120 Meters Long Steel girder Bridge at Dand Kadal Langage on Manar Nallah (Main Bridge)	312.29
	112 Construction of Foot Bridge at Goripora Barsoo	103.00
	113 Construction of 240 long PSC Bridge at Tregam Narimpora on Kahmil Nallah	290.00
	114 Construction of 240 long PSC at Manzgam Panzgam on Kahmil Nallah	560.00
	Jammu Division-	
	1 Bomyal Nomain Road via Deva Mai Jammu	141.84
	2 Extension of Jagti Drabi Bomyal Road to Dera Baba Jammu	111.8
	3 Construction of Purmandal Sagoun Road to Mansar Jammu	113.70
	4 Upgradation of Road from Disty. No I Gorkhal Narsingpora Jammu	240.0
	5 Improvement / Upgradation of Kaluchak Purmandal Road Jammu	123.60
	6 Road to Peer Baba Chattha including Const. of Landio-choi 4-lane Bridge	338.7
	7 Kulian Kalsa Kortana Khurd Road (L-14.50 Kms)	130.0
	8 Construction of Road Development in Akhnoor Consti-tuency (11 No. Roads)	124.1
	9 Upgradation of Madana Chadgel to Tootan-di-Khui Road	156.10
	10 Upgradation of Kunjwani Sai road Kotli Mian Fateh Dableohar Road	170.55
	and the bound of the second of	

Sanction Order No and Date		Date of Commence-	Target date of	Revised costs	Expenditure upto 31st	Remarks
		ment	completion	(if any)	March, 2004	
-	-	2000-2001	2003-2004		35.00	Work in Progres
-	-	2000-2001	2003-2004	-	0.00	Work in Progres
	-	2000-2001	2003-2004	-	23.00	Work in Progres
3		2000-2001	2003-2004	-	50.00	
41	1848	2000-2001	2003-2004	-	0.00	Work in Progres
12301-02	23-11-2002	2000-2001	-	173.00	40.00	Work in Progres
.#.	-	2000-2001	-	292.44	116.44	Work in Progres
¥.	-	2000-2001	-	-	1034.00	Work in Progres
-	4	Sep. 2001	-	-	387.41	
-	-	Sep. 2001			83.24	
5	-	Aug.1998	-	317.00	303.60	
		2003-2004			30.00	
-	-	2003-2004	-21		25.00	
_	-	2002-2003		319.00	27.00	
_	-		-		9.55	
	-	Dec.1999	÷	312.00	290.00	
-	-			-	-	
-	*	Feb.2001	-	397.00	200.00	
-	+:	Feb.2001	*	467.00	190.00	
-		1997-1998	9th Plan	136.00	19.20	
-		1997-1998	9th Plan	100.00	23.00	
-	-	1997-1998	2001-2002	140.00	39.26	
	-	1997-1998	9th Plan	278.00	108.64	
-	-	1997-1998	2002-2003	123.60	31.78	
-	-	1997-1998	2000-2001	-	284.05	
-	-	1998-1999	2000-2001	130.07	130.07	
-	-	1997-1998	2000-2001	-	108.13	
-	-	1997-1998	2000-2001	-	162.21	
-	-	1998-1999	2000-2001	170.55	84.95	

		APPENDIX
S.	Name of project/work	Cost of
No.		work
(E)	Roads and Bridges Department-(Contd.)	
0 .00	Jammu Division- (contd.)	
	11 Upgradation of Galwadey Kana Chak Road	108.38
	12 Construction of 3 No. Flyovers at Bikram Chowk Warehouse and Hotel Asia crossing	300.00
	13 Construction of 140 Span Bridge over Mera Mendran (Jammu	110.00
	14 Construction of 4 lane Motorable Bridge over Landio- Choi on Railway Station Nanak Nagar Road	110.00
	15 Improvement/Development of Jammu City Roads	1400.00
	16 Construction of Bagga Gulab Garh Road	200.00
	17 Extension of Panchari Lander Road to Batni (Ramban)	110.00
	18 Sangaldhan Chachwa Road	90.00
	19 Construction of Ladda Road (Udhampur)	100.00
	20 Construction of Triglian Basantgarh Road	215.10
	21 Construction of Sungli Dewel Road via Balwant Kote	85.02
	22 Construction of Road Thathrakote to Zega	120.00
	23 Link Road from Dhera Baba Band Shrine and Baradari to Reasi Town (15.0 Kms)	163.00
	24 Construction of Chowki Kulwanta Road	165.15
	25 Upgradation of Mantalai Dudu Road (1 Km to 9 Kms to 18 Kms)	87.00
	26 Dhamkund (Sangaldan) Kanthan road	188.96
	27 Thuroo Budhan Road	80.20
	28 Upgradation by way of laying 50MM Thick Bitumen with 2 Mtr.Thick Premix Seal Coat at Arnah Mahore Road	300.00
	29 Construction of Bani Duggar Road	125.00
	30 Widening / Upgradation of Basholi Dhar Mahanpur Road	275.65
	31 Construction of Mondli Guddu Phalal Balatha Road	128.91
	32 Upgradation of Mohanpur Basohli Road (Alternative Road to Basholi)	348.39
	33 Construction of Additional Dixing on Old Samba Kathua Road	150.00
	34 Construction of Mecheedi Barnata Lhoai Road	130.00
	35 Buddu (Phinter) Billawar Sukrala Devi Ji Road (Length 16.80 Kms)	187.79
	36 Upgradation of Magloor Bakhta Road	119.52
	37 Chandal to Polka (Bani) Road	143.04
	38 Construction of Sowrah to Gambir Mogla Road (Rajouri)	100.00
	39 Extension of Dharal Kandi Road Rajouri	100.00
	40 Upgradation of Kotranka Khawas Road (Rajouri)	151.25
	41 Construction of Circular Road from Sukhtawi Abdullah Bridge (Rajouri)	65.00

-IV (Contd.) Sanction Order No and Date Date of Target date Expenditure Revised Remarks Commenceupto 31st of costs ment completion (if any) March, 2004 2002-2003 108.38 1997-1998 35.59 1997-1998 9th Plan 300.00 5.00 1997-1998 9th Plan 10.00 1998-1999 2000-2001 59.50 9th Plan 1/4/1987 3015.00 2369.00 1998-1999 2002-2003 350.00 18.60 1997-1998 2002-2003 188.86 37.50 1997-1998 2002-2003 138.00 20.74 1997-1998 10th Plan 12.15 200.13 1997-1998 2002-2003 125.42 2002-2003 873.72 1997-1998 11.51 1997-1998 2002-2003 0.10 1997-1998 2002-2003 155.70 127.49 2002-2003 1998-1999 158.15 51.74 * 2002-2003 1998-1999 120.66 91.04 1998-1999 10th Plan 194.82 89.90 162.44 1998-1999 10th Plan 100.11 1998-1999 10th Plan 152.10 11.00 1997-1998 10th Plan 182.00 105.00 1997-1998 2000-2001 275.65 216.03 1997-1998 2002-2003 20.35 1997-1998 10th Plan 348.39 184.62 1997-1998 2002-2003 150.00 18.32 * 1997-1998 2002-2003 282.00 41.73 1997-1998 2002-2003 168.81 120.75 2000-2001 119.52 110.08 1998-1999 2002-2003 143.04 84.00 1999-2000

1997-1998

1997-1998

1997-1998

1997-1998

10th Plan

10th Plan

10th Plan

2001-2002

126.68

209.60

110.00

30.00

30.17

6.50

103.74 *

^{*} Information for 2003-2004 not received.

		APPENDIX
S.	Name of project/work	Cost of
No.		work
(E)	Roads and Bridges Department-(Contd.)	
	Jammu Division-(Contd.)	
	42 Construction of Potha Garen Road via Sangpur Naren (Rajouri)	100.00
	43 Construction of Mandi Phagla Road	240.00
	44 Construction of Motorable Bridge over Suran Nallah Surankote Poonch	200.00
	45 Construction of 500 Meter Pass Route along Motorable Bridge over Petar Nallah	960.79
	46 Construction of Sher-i-Kashmir Bridge over Poonih Nallah	810.00
	47 Improvement / upgradation of Bhaderwah Chamba Road	335.00
	48 Construction of Karole Kundi Kashitigarh road (KH 01-53)	300.00
	49 Widening / upgradation of Thatri Kilotran Road	157.95
	50 Upgradation and Extension of Sarthal Devi Road Bhadate	105.84
	51 Upgradatioon of Bhaderwah Jai road	103.94
	52 Upgradation of Doda Bharat Road	192.22
	53 Pul doda to Bhaderwah Road including Chobian Link Road (Length 35 Kms.)	416.50
	54 Improvement / Upgradation of Bhaderwah Chamba Road	335.00
	55 Construction of Ans Bridge	174.57
	56 Construction of Rud Bridge	118.45
	57 Extension of Bagga Gulabgarh Road	80.48
	58 Construction of 44Mtr. Span Bridge at Dudu	39.24
	59 Upgradation of Kanthan Arnas Road	109.85
	60 Roads in Bhomag Area	73.50
	61 Improvement / Upgradation of Doda Bhaderwah Road	417.00
	62 Doda Dessa Kaprin Road	178.80
	63 Kishtwar Margantop Road (Inhsan Sector)	350.00
	64 Kishtwar Margantop Road (Patimahal Ikhala Sector)	118.77
	65 Road from Nachilana to Mahu Mangat	165.36
	66 Udhampur Ramnagar Road	160.00
	67 Upgradation of existing Roads	514.00
	68 Arnas Mahore Dharmari Road	512.00
	69 Arterial Expressway Corridor Jammu	2258.00
	70 Construction of 2 nd 4-Lane Bridge Jammu	2417.00
	71 Aik Nallah Bridge R.S. Pura Arnia Road	404.00
	72 Improvement of Important Roads	416.00
	73 Construction of 3 rd Bridge over River Tawi U/S of existing Roads	1445.00

Sanc	tion Order No and	Date	Date of Commence-	Target date of	Revised costs	Expenditure upto 31st	Remarks
			ment	completion	(if any)	March, 2004	
							-
	2	-	1997-1998	10th Plan	115.90	40.20	
		×	1997-1998	10th Plan	990.30	113.60	
	-	-	1997-1998	10th Plan	388.00	112.95	
	-	-	1997-1998	10th Plan		696.52	
	ž	-	-	-	-	715.28 *	
	×	-	1991-1992	10th Plan	338.00	337.08 *	
	=	-	1997-1998	10th Plan	134.20	3.49	
	÷		1997-1998	2002-2003		84.47 *	
	-	-	1997-1998	2001-2002		83.01 *	
	21	-	1997-1998	2002-2003	103.94	44.99 *	
	2		1998-1999	2000-2001	280.21	199.74	
	-	-	1998-1999	2000-2001	416.50	134.20 *	
	-	_	1/4/1990	9th Plan	_	55.92	
	-	21	1/4/1985	Mar.1998	424.26	364.50	
	-	-	1/4/1985	Feb.1998	325.10	259.46	
	*	20	1/4/1989	9th Plan	270.00	128.92 *	
	-	-	1/4/1989	Oct.1997	145.85	109.01	
	2	~	1/4/1990	1997-1998	119.00	120.35	
	-	**	1/4/1990	1997-1998	154.30	143.43	
	-	-	1/4/1990	9th Plan	777.00	371.04	
		*	1/4/1971	9th Plan	550.07	147.00	
	-		1/4/1977	9th Plan	456.00	134.30	
	-	-	1/4/1977	9th Plan	290.00	227.32	
	-		1/4/1990	9th Plan	260.72	40.65	
	-	-	1/4/1990	1997-1998	259.00	238.57	
	-	-	1/4/1991	1997-1998	-	761.08	
	-	-	1/3/1994	9th Plan	524.00	371.04 *	
	-	-	1/4/1994	9th Plan	3690.00	3528.20	
		_		Jun-99	1990.60	1929.71	
	-	-	11/7/1992	9th Plan	512.57	398.12	
	-	-	-	1997-1998	-	431.22 *	
	-	-		Nov-99	865.00	880.32	

^{*} Information for 2003-2004 not received.

		APPENDIX
S.	Name of project/work	Cost of
No.		work
(E)	Roads and Bridges Department-(Contd.)	
	Jammu Division-(Contd.)	
	74 Fly over Bridge approach at Railway Crossing Bari Brahmna Jammu	247.64
	75 Construction of Jodhpur Malla Road	713.40
	76 Ghat Baboor Dhara Road	978.00
	77 Bhella Lal Draman Road	562.00
	78 Construction of Athoti Gullab Garh Macheal Road	180.00
	79 Extension of Road from Bhella to Town via Shangroo	256.00
	80 Basti Sarthal Devi Ji road Phase II Road KH 01 63 (Doda District)	118.25
	81 Construction of Sarole Bagh link Road including its extension upto Jai Road	133.90
	and Construction of Foot Bridge at Sarole Bagh over Neeru Nallah	
	82 Thathri Kilotran Road Km 18-36	1008.79
	83 Construction of Road Gujar Kakar Wagen Puchal Link Road	136.02
	84 Mughal Maidan Harna Darbeel Link Road	110.33
	85 Dangloo Neota to Manwa Dispensary	142.20
	86 Construction of Manthla Link Road Phase I (Road to Dhamunda)	109.62
	87 Chaknar Link Road	129.81
	88 Banihal Changloo Road	121.14
	89 Maitra Balout Road	153.26
	90 Daiwas Swami Road	116.73
	91 Improvement / Upgradation of Jodhpur Mallah Km 1-5 Phase-I	111.54
	92 Improvement / Upgradation of Bheli Lal Deraman Km 1-4 Phase-I	115.97
	93 Upgradation of Doda Deoli Road and its extension to Village Koti Km 1 to 8 RD 275 Phase I	172.77
	94 Link Road from Village Chirhar to Bunjwar	117.45
	95 Upgradation of Doda Deesa Road Km 1 to 23 (CRF)	296.71
	96 Upgradation of Patnitop to Sanasar Road	302.00
	97 Katli to Dhera	500.00
	98 Upgradation of Kathua Palli Parole Road	100.90
	99 Construction of Bheeni to Ghat Via Jathana	545.00
	100 Construction of Machedi Barnat Lohai Road	282.00
	101 Construction of Road from Saira to Jeunan Mata Ji	161.93
	102 Construction of Motorable Bridge at Bani	133.26
	103 Improvement / Upgradation of Sanji Morh to Khour Punnu Road	107.58
	104 Construction of Manu Hatli Road Phase I upto Village Dabachi	112.85

San	(Contd.)	and Date	Date of	Target date	Revised	Expenditure	Remarks
			Commence-	of	costs	upto 31st	
				completion		March, 2004	
		÷	_			151.54 *	
	-	-	_	-		30.57	
	-	-		-	-	40.99	
	-	*		-	-	15.00	
	-	-	-	_	_	10.48	
	#1	-		-	-	15.50	
	*	-		-	-	22.28	
	-	-		-	-	15.97	
	-	-	Œ	-	16 m	42.25	
	-	-		-	-	73.16	
	-	-		-	-	58.96	
	-	-	78	-		90.91	
	:=:	-		•		65.20	
		-				53.95	
	-	-		-		43.21	
	-					148.00	
		-		-	77	100.24	
	_	_	_	_	Jan 2	54.07	
	_			_		30.09	
		_	-			36.72	
						7	
			_	_	-	39.51	
	=	-	-	-		182.00	
	-	_	_			188.00	
	-	-		-		14.42	
	_	_	2	-	_	82.13	
	-	-		_		5.41	
	-	-	_	_		41.73	
	_	-	_			106.82	
		-		-		98.53	
	(<u>2</u>)	1	_	-	_	47.05	
	See				- 5	30.97	

^{*} Information for 2003-2004 not received.

		APPENDIX
S.	Name of project/work	Cost of
No.		work
(E)	Roads and Bridges Department-(Contd.)	
	Jammu Division-(Contd.)	
	105 Improvement/Upgradation of Lakhanpur Thein Road Km 1 to 21	203.88
	106 Construction of Bani Doggar Road from Km 1-6 in Bani Block	238.20
	107 Construction of 230 Mtr Motorable Bridge over Nallah Bheeni at Ladnoo near Billawar	791.81
	108 Upgradation of Chenani Sudhmahadev Road	126.00
	109 Construction of Salal Dubi Galf Road	142.54
	110 Extension of Bagga Gulabgarh Road	270.00
	111 Amas Mahore Dharmari Road / Plassoo Bridge	280.00
	112 Construction of Chowki Kulwant Road	158.15
	113 Construction of Mata Dheearan Chaountra Mata Thial Road (Phase-I)	114.68
	114 Construction of Mata Dheearan Chaountra Mata Thial Road (Phase-II) Km 9-13	126.75
	115 Ramnagar Dudu Road Phase II Km 16-65	741.32
	116 Construction of Batpur Sudra Babey Road	151.35
	117 Upgradation of Kainth Gali Bhomag Road	130.33
	118 Improvement / Upgradation of Pouni Jerdi via Kund Kanyari link Road Km 0-5	105.54
	119 Improvement/Upgradation of Arnas Thakar Kota link Road Km 0-4	155.33
	120 Upgradation of Dharmari Thuru Road	158.47
	121 Improvement / Upgradation of Arnas Mahore Road Km 1-15	186.65
	122 Construction of Road from Bhaga to Sirla via Krain to Kotli Karuwa	115.70
	123 Construction of Tatapani Gungi Uparan Gool link Road	176.50
	124 Construction of Narloo Tull Bana Road Phase I Km 1-9 upto Village Baggansal	273.58
	125 Construction of Road from Sungri Bhani to Bawali	260.00
	126 Construction of Mata Thial Road via Chountra from Thial Side	188.00
	127 Construction of Motorable Road from Gran to Tote Km 1-8 Phase I	279.18
	128 Improvement / Upgradation of Painthal Jhallar Tirthi Road	119.25
	129 Construction / Upgradation of Chopra Shop Chak Rakhwala Road Village Padanu Km 3 RB 0 Village Krimchi Deviah Km 10 RB 100	159.06
	130 Construction of Gatyal Morh to Bhannu San Brahmana	124.64
	131 Construction of Chak Rakhwala to Sunari via Bakal Road Village Chak Rakhwal Km 1 RB 0 Village Sunan Km 5 RB 250	106.80
	132 Construction of Bikhangala Mand to Seentha Karan Road Village Mund Km 1 Village Seen Thakeran Km 6	127.6
	133 Rehabilitation of 79.20 Metre Span Motorable Suspension by Steel Girder Motorable Bridge Jaganu Jophnu Link Road over River Tawi	100.00

Sanction	Order No	and Date	Commence-	Target date of completion	Revised costs (if any)	Expenditure upto 31st March, 2004	Remarks
	75	· ·		3=	-	110.00	
	-	-	-	漂	-	105.00	
	3 <u>4</u>	A.	-	-	-	85.00	
	-	-	-	-	-	1.50	
			_	-	-	20.46	
		-		: =	-	128.92	
	-	12	-	100	-	271.04	
		-	-		-	110.32	
	-	-	-	_	-	62.75	
	121	-		-	-	64.32	
	-	, f	-			251.42	
	1.21	-	-	4	-	80.86	
	: -	-	-		-	106.50	
	-	-	-	-	-	65.00	
	-	-			_	92.49	
	-	-	-	-	-	108.09	
	-	-	-	-	_	94.83	
	-	-	100	-	-	38.27	
	4		-	4	-	86.59	
	-	-	-	-	-	67.37	
		-		-		70.20	
			-	-		68.71	
	-	-	*	É		109.74	
	-	-	-	-1		48.80	
	-	-	•	-		66.63	
			_			40.90	
	-	-	-	5-		32.59	
						41.56	
	-	-	-	-		41.56	
						70.00	

		APPENDIX
S.	Name of project/work	Cost of
No.		work
(27)		
(E)	Roads and Bridges Department-(Contd.) Jammu Division-(Contd.)	
	134 Improvement / Upgradation of Udhampur Gordi Road from Km 17-38	594.40
	135 Link Road from Shahdra Sharief to Meet Saroph Bridge	110.53
	136 Link Road from Khui Bheri to Tichka	110.40
	137 Construction of Barth Work and Walling link Road from Gulati to Snjote	163.63
	138 Improvement / Upgradation of Shahdra Sharief to Saroh Bridge via Kopra	110.63
	139 Improvement / Upgradation of Banimbeedi Gula Panglar Road	127.20
	140 Improvement / Upgradation of Triyath Hanchuma link Road	106.38
	141 Matka Kanthal link Road	113.77
	142 Construction of link Road from Gagrote to Daryala Chiralla	120.62
	143 Construction of Dassai Kandi Road to madhoon Bridge to Village Pron	179.77
	144 Construction / Upgradation of Sakhi Maidan Shindara Road	748.40
	145 Construction of 2X30 Metre Span Motorable Bridge single lane over Nallah	142.20
	Mandhar at Ari	
	146 Construction of link Road Chandimarh to Duggarian	100.96
	147 Improvement / Development of Road from Bikram Chowk to Dr. Ambedkar	343.60
	Chowk via M.A.M. College / Construction of Rhabilitation Complex of Shop	
	Keepers at Bikram Chowk Jammu	
	148 Widening/ Improvement of Road from Bikram Chowk to Satwari via Hotel	543.44
	Asia/ Bikram Chowk to Wair House	
	149 Improvement of Roads in Ghandinagar Phase-I	557.07
	150 Construction of 4 lane Motorable Bridge over Landai Chol on Railway Station	127.60
	Nanak Nagar Road	
	151 Construction of Barnval Nerman Road via Deva Mar Jammu	141.84
	152 Extension of Jagti Drabi Barmyal Road to Dera Baba	111.84
	153 Improvement / Upgradatrion of Widening of Jammu Srinagar Mansar Road	875.00
	154 Widening of Lane Dennis Gate to DC Office via Gujjar Nagar	1348.00
	155 Construction of 3rd Bridge over River Tawi at Jammu	1445.00
	156 Mallah to Pukhrani Road	202.43
	157 Improvement / Development of BC Road from St. Peter Chowk to Shakuntla	204.96
	Chowk / Upgradation of Slip Road from Tawi Bridge to Rasharnghar Fly Over	
	Junction	
	158 Construction of Road from Bathindi to Rati Satran Phase I	784.30
	159 Construction of Road from Bari Brahmani to Daderr Road Bari Khad	101.13
	160 Construction of Sumu Goran to Babeeti to Dabbi Road	156.34
	161 Construction of Sarna link Road from Km 1-7	114.24

-IV	Co	ntd.
Sanc	tion	Orc

Sanction	n Order 1	No and Date	Commence-	Target date of	Revised	Expenditure upto 31st	Remarks
		1	ment	completion	(if any)	March, 2004	
						120.50	
	77/0	-		-	-	130.59	
		-	-	-	-	15.51	
	-	-	-	-	-	0.10	
	-	-	-	-	-	36.81	
	-	-	-	-	-	31.11	
	-	0.00	-	•	-	55.76	
	-	•	-	-	-	71.90	
	-			-	-	56.78	
	-	:-		-	-	39.36	
	-	-		-	-	89.30	
	-	-	-	-	-	78.47	
	= :	-		-	-	102.33	
	-	-	-	-	-	46.06	
	-		-	-	-	317.32	
						4.19	
	-	-	€	4	9	320.67	
	-	-	-	-	-	302.63	
	-	_	-	-	_	94.43	
	-	-	-	-	-	19.20	
	_	_	-	_	-	40.70	
	-				-	282.50	
	-	14	-	-		673.00	
	: <u>*</u>	22		_	-	880.32	
	-	_				1.58	
		20				116.60	
	NEW 1					110.00	
	988	PSA.	127	Filtre	1620	7.06	
	-	-	-	-	-	3.10	
	-	-	-	3 = 3	100 02		Work completes
	-	-	-	3.5	188.83	159.51	Work complete
						95.47	Work complete

		APPENDIX
S.	Name of project/work	Cost of
No.		work
(E)	Roads and Bridges Department-(Contd.)	
	Jammu Division-(Contd.)	
	162 Strenghtening of Kultian Khais Korotana Khurd link Road by way of laying of a lyar of BUSG	130.07
	163 Kunjwani Sar Road	170.55
	164 Construction of Loota di Khai Chadgal to Madana Road by way of Upgradation	
	165 Construction of Nandani Tara Road	101.87
	166 Construction of Grattal to Kathar Road	269.98
	167 Extension of Nai Basti Chakrall via Panjore Road	110.17
	168 Improvement / Upgreadation of Sidhra Surrinsar Mansar Road	347.60
	169 Construction of 170 Meter Span Motorable Bridge over Sardhan Nallah on	360.40
	Surnnsar mansar Road	
	170 Construction of Road from Bhanger to Khara	120.34
	171 Construction of Road Mallah to Pukhrani Phase I	124.29
	172 Construction of Road from Jad to Pahjgram,	162.8
	173 Construction of Road from Charda Gran to Targbwal via Patyeri Gurah Talab	100.0
	174 Mawa Brahmana Road	389.3
	175 Re-construction of Sarore Arnia Road Village Shibu Chak	143.4
	176 Improvement / Upgradation of RS Pura to Chakori Road	111.0
	177 Improvement of Road from Hotel Asia to M. S. Chowk Satwari Km IRD 860 Metre to Km 111 RD 256 Metre on left side by way of an additional lane and	108.0
	one Service Road	
	178 Approach Road to Railway Station at Udhampur including Land Compensation	544.0
	179 Approach Road to Railway Station at Katra	825.9
	180 Construction of Approach Road to Sangar Railway Station Jammu	229.1
	181 Construction of Flyover/under passage to connect Trikuta Nagar with Channi	120.7
	182 Construction of Billawar Machedi Road	186.6
	183 Two Lanning road from Channi Himmat	143.0
	184 Improvement / upgradation of R.S.Pura Bazar Area	276.0
	185 Akhnoor to Dhana Danu via Samaha	625.0
	186 Rajwal to Chimiaok	207.0 160.8
	187 Palwan to Sungal via Nai Basti	312.0
	188 Chowki Choura to Ghar Major 189 Construction of Mehar Neeru road	305.0
	190 Widening / Improvement of Sunjwan / Bathindi road	105.0
	191 Construction of Road from Bund to Khandial via Lalyeel	127.0
	192 Upgradation of Road from Pargal to Bhalwal	100.4
	193 Dhannu to Gorda	187.4
	194 Improvement by way of earth work and widening of Youther Gulla Road	222.6

136.96 130.07 Work com - 176.29 171.41 Work com - 176.29 171.41 Work com - 162.21 Work com - 78.57 Work in P - 78.57 Work in P - 78.57 Work com - 78.57 Work com - 78.57 Work com - 78.57 Work com - 78.59 Work com - 78.59 Work com - 78.59 Work com - 78.59 Work com - 88.246 Work com - 89th Plan	marks	Rei	enditure pto 31st h, 2004	Revised costs (if any)	Target date of completion	ce-	Date of Commence- ment	No and Date	-IV (Contd.) Sanction Order N
	mpleted	Work co	130.07	136.96	-	-	-	-	-
	mpleted	Work co	171.41	176.29	2 <u>4</u> 0	_	11	-	·
	mpleted	Work co	162 21	_	4		¥	2	-
					100		-	940	-
						_	_		-
						3	-		157
				-	-	-	-	-	1.5
61.53 9th Plan 69.48 9th Plan 46.00 9th Plan 164.74 10th Plan - 58.22 Work com - 10th Plan - 42.71 - 10th Plan - 42.71 - 10th Plan - 72.70 Work com - 2003-2004 Not intimated - 420.00 - 2003-2004 Not intimated - 118.87 - 2003-2004 Not intimated - 70.00 - 2003-2004 Not intimated - 30.00 - 2003-2004 Not intimated - 12.00 - 2003-2004 Not intimated - 45.00 - 2003-2004 Not intimated - 45.00 - 2003-2004 Not intimated - 8.00 - 2003-2004 Not intimated - 5.00 - 2003-2004 Not intimated - 5.00 - 2003-2004 Not intimated - 7.00 - 2003-2004 Not intimated - 20.00	mpieted	work co	182.46	380	201	-	-	-	13 .
- 9th Plan - 69.48 - 9th Plan - 46.00 - 9th Plan - 164.74 - 10th Plan - 58.22 Work com - 10th Plan - 58.22 Work com - 10th Plan - 42.71 - 10th Plan - 72.70 Work com - 2003-2004 Not intimated - 420.00 - 2003-2004 Not intimated - 118.87 - 2003-2004 Not intimated - 70.00 - 2003-2004 Not intimated - 30.00 - 2003-2004 Not intimated - 12.00 - 2003-2004 Not intimated - 45.00 - 2003-2004 Not intimated - 8.00 - 2003-2004 Not intimated - 8.00 - 2003-2004 Not intimated - 5.00 - 2003-2004 Not intimated - 5.00 - 2003-2004 Not intimated - 5.00 - 2003-2004 Not intimated - 7.00 - 2003-2004 Not intimated - 60.00 - 2003-2004 Not intimated - 20.00			59.26	-	-	-		-	
- 9th Plan - 46.00 9th Plan - 164.74 10th Plan - 58.22 Work com - 10th Plan - 58.22 Work com - 10th Plan - 42.71 - 10th Plan - 72.70 Work com - 2003-2004 Not intimated - 118.87 - 2003-2004 Not intimated - 70.00 - 2003-2004 Not intimated - 30.00 - 2003-2004 Not intimated - 12.00 - 2003-2004 Not intimated - 45.00 - 2003-2004 Not intimated - 8.00 - 2003-2004 Not intimated - 8.00 - 2003-2004 Not intimated - 5.00 - 2003-2004 Not intimated - 20.00			61.53	-	-	-	=	_	74
- 9th Plan - 164.74 - 10th Plan - 58.22 Work com - 10th Plan - 42.71 - 10th Plan - 72.70 Work com - 10th Plan - 72.70 Work com - 10th Plan - 72.70 Work com - 2003-2004 Not intimated - 118.87 - 2003-2004 Not intimated - 70.00 - 2003-2004 Not intimated - 30.00 - 2003-2004 Not intimated - 12.00 - 2003-2004 Not intimated - 45.00 - 2003-2004 Not intimated - 8.00 - 2003-2004 Not intimated - 8.00 - 2003-2004 Not intimated - 5.00 - 2003-2004 Not intimated - 7.00 - 2003-2004 Not intimated - 7.00 - 2003-2004 Not intimated - 7.00 - 2003-2004 Not intimated - 60.00 - 2003-2004 Not intimated - 20.00			69.48	3 4	9th Plan	-	-	-	:*
10th Plan - 58.22 Work com - 10th Plan - 42.71 - 10th Plan - 72.70 Work com - 10th Plan - 72.70 Work com - 10th Plan - 72.70 Work com - 2003-2004 Not intimated - 118.87 - 2003-2004 Not intimated - 70.00 - 2003-2004 Not intimated - 30.00 - 2003-2004 Not intimated - 12.00 - 2003-2004 Not intimated - 45.00 - 2003-2004 Not intimated - 8.00 - 2003-2004 Not intimated - 35.00 - 2003-2004 Not intimated - 5.00 - 2003-2004 Not intimated - 7.00 - 2003-2004 Not intimated - 20.00 - 2003-2004 Not intimated - 11.00			46.00	=	9th Plan	*	-	-	-
- 10th Plan - 42.71 - 10th Plan - 72.70 Work com - 2003-2004 Not intimated - 420.00 - 2003-2004 Not intimated - 118.87 - 2003-2004 Not intimated - 70.00 - 2003-2004 Not intimated - 30.00 - 2003-2004 Not intimated - 12.00 - 2003-2004 Not intimated - 45.00 - 2003-2004 Not intimated - 80.00 - 2003-2004 Not intimated - 35.00 - 2003-2004 Not intimated - 5.00 - 2003-2004 Not intimated - 7.00 - 2003-2004 Not intimated - 60.00 - 2003-2004 Not intimated - 60.00 - 2003-2004 Not intimated - 20.00 - 2003-2004 Not intimated - 11.00			164.74	_	9th Plan	-	-	-	
10th Plan - 72.70 Work com - 2003-2004 Not intimated - 420.00 - 2003-2004 Not intimated - 118.87 - 2003-2004 Not intimated - 70.00 - 2003-2004 Not intimated - 30.00 - 2003-2004 Not intimated - 12.00 - 2003-2004 Not intimated - 45.00 - 2003-2004 Not intimated - 8.00 - 2003-2004 Not intimated - 35.00 - 2003-2004 Not intimated - 5.00 - 2003-2004 Not intimated - 7.00 - 2003-2004 Not intimated - 60.00 - 2003-2004 Not intimated - 20.00 - 2003-2004 Not intimated - 20.00 - 2003-2004 Not intimated - 2.00 - 2003-2004 Not intimated - 2.00 - 2003-2004 Not intimated - 2.00 - 2003-2004 Not intimated - 11.00	mpleted	Work co	58.22	-	10th Plan		-	-	70 7 8
- 2003-2004 Not intimated - 420.00 - 2003-2004 Not intimated - 118.87 - 2003-2004 Not intimated - 70.00 - 2003-2004 Not intimated - 30.00 - 2003-2004 Not intimated - 12.00 - 2003-2004 Not intimated - 45.00 - 2003-2004 Not intimated - 8.00 - 2003-2004 Not intimated - 35.00 - 2003-2004 Not intimated - 5.00 - 2003-2004 Not intimated - 7.00 - 2003-2004 Not intimated - 60.00 - 2003-2004 Not intimated - 20.00 - 2003-2004 Not intimated - 11.00			42.71	-	10th Plan	-	-	<u>.</u>	-
- 2003-2004 Not intimated - 118.87 - 2003-2004 Not intimated - 70.00 - 2003-2004 Not intimated - 30.00 - 2003-2004 Not intimated - 12.00 - 2003-2004 Not intimated - 45.00 - 2003-2004 Not intimated - 8.00 - 2003-2004 Not intimated - 35.00 - 2003-2004 Not intimated - 5.00 - 2003-2004 Not intimated - 7.00 - 2003-2004 Not intimated - 60.00 - 2003-2004 Not intimated - 20.00 - 2003-2004 Not intimated - 20.00 - 2003-2004 Not intimated - 20.00 - 2003-2004 Not intimated - 2.00 - 2003-2004 Not intimated - 11.00	mpleted	Work co	72.70	-	10th Plan	9	8	*	
- 2003-2004 Not intimated - 118.87 - 2003-2004 Not intimated - 70.00 - 2003-2004 Not intimated - 30.00 - 2003-2004 Not intimated - 12.00 - 2003-2004 Not intimated - 45.00 - 2003-2004 Not intimated - 8.00 - 2003-2004 Not intimated - 35.00 - 2003-2004 Not intimated - 5.00 - 2003-2004 Not intimated - 7.00 - 2003-2004 Not intimated - 60.00 - 2003-2004 Not intimated - 20.00 - 2003-2004 Not intimated - 11.00			420.00		Not intimated	04.1	2003-2004		
- 2003-2004 Not intimated - 70.00 - 2003-2004 Not intimated - 30.00 - 2003-2004 Not intimated - 12.00 - 2003-2004 Not intimated - 45.00 - 2003-2004 Not intimated - 8.00 - 2003-2004 Not intimated - 35.00 - 2003-2004 Not intimated - 5.00 - 2003-2004 Not intimated - 7.00 - 2003-2004 Not intimated - 60.00 - 2003-2004 Not intimated - 20.00 - 2003-2004 Not intimated - 20.00 - 2003-2004 Not intimated - 20.00 - 2003-2004 Not intimated - 11.00				-					
- 2003-2004 Not intimated - 30.00 - 2003-2004 Not intimated - 12.00 - 2003-2004 Not intimated - 45.00 - 2003-2004 Not intimated - 8.00 - 2003-2004 Not intimated - 35.00 - 2003-2004 Not intimated - 5.00 - 2003-2004 Not intimated - 7.00 - 2003-2004 Not intimated - 60.00 - 2003-2004 Not intimated - 20.00 - 2003-2004 Not intimated - 20.00 - 2003-2004 Not intimated - 11.00									
- 2003-2004 Not intimated - 12.00 - 2003-2004 Not intimated - 45.00 - 2003-2004 Not intimated - 8.00 - 2003-2004 Not intimated - 35.00 - 2003-2004 Not intimated - 5.00 - 2003-2004 Not intimated - 7.00 - 2003-2004 Not intimated - 60.00 - 2003-2004 Not intimated - 20.00 - 2003-2004 Not intimated - 20.00 - 2003-2004 Not intimated - 11.00				-				-	
- 2003-2004 Not intimated - 45.00 - 2003-2004 Not intimated - 8.00 - 2003-2004 Not intimated - 35.00 - 2003-2004 Not intimated - 5.00 - 2003-2004 Not intimated - 7.00 - 2003-2004 Not intimated - 60.00 - 2003-2004 Not intimated - 20.00 - 2003-2004 Not intimated - 2.00 - 2003-2004 Not intimated - 11.00				-				-	2
- 2003-2004 Not intimated - 35.00 - 2003-2004 Not intimated - 5.00 - 2003-2004 Not intimated - 7.00 - 2003-2004 Not intimated - 60.00 - 2003-2004 Not intimated - 20.00 - 2003-2004 Not intimated - 2.00 - 2003-2004 Not intimated - 11.00				-				+	
- 2003-2004 Not intimated - 5.00 - 2003-2004 Not intimated - 7.00 - 2003-2004 Not intimated - 60.00 - 2003-2004 Not intimated - 20.00 - 2003-2004 Not intimated - 2.00 - 2003-2004 Not intimated - 11.00			8.00	-	Not intimated	004 1	2003-2004		
- 2003-2004 Not intimated - 7.00 - 2003-2004 Not intimated - 60.00 - 2003-2004 Not intimated - 20.00 - 2003-2004 Not intimated - 2.00 - 2003-2004 Not intimated - 11.00			35.00	-	Not intimated	004 1	2003-2004	**	
- 2003-2004 Not intimated - 60.00 - 2003-2004 Not intimated - 20.00 - 2003-2004 Not intimated - 2.00 - 2003-2004 Not intimated - 11.00			5.00	-				4	-
- 2003-2004 Not intimated - 20.00 - 2003-2004 Not intimated - 2.00 - 2003-2004 Not intimated - 11.00				-					-
- 2003-2004 Not intimated - 2.00 - 2003-2004 Not intimated - 11.00				-				-	-
- 2003-2004 Not intimated - 11.00				-				(- /2)	-
- 2003-2004 Not intimated - 6.00				_				120	2
- 2003-2004 Not intimated - 4.00				-					
- 2003-2004 Not intimated - 4.00 - 2003-2004 Not intimated - 6.00				-					-

		APPENDIX
S.	Name of project/work	Cost of
No.		work
(E)	Roads and Bridges Department-(Concld.)	
	Jammu Division-(Concld.)	
	195 Construction of Road from Heera Chak Mukhyal to Jaswan Village	152.45
	196 Upgradation of Jiwan Nagar Marolian road	466.35
	197 Construction of foot suspension Jhulla Bridge at Jogwan to Dhakhar road on Manawar Tawi	250.00
	198 Construction of Kilther Amuwala road via Tikri (Length 4 Kms)	261.00
	199 Construction of E/W of road from Machedi Sadotra Km 2nd to 4th	557.22
	200 Construction of Link Road form Chalog to Pany along (Length 0.75)	198.20
	201 Construction of Road from Lakri to Kanoo	252.25
	202 Construction of Road from Kotla to Swankh	123.40
	203 Construction of Road from Sananghat to Barighat	314.25
	204 Road from Gool to Dheeda	168.00
	205 Construction of Road from Bhumika temple to Paroh Nagar	261.00
	206 Upgradation of Mogla Tredu road	105.00
	207 Construction of Dharamshar to Badano road	160.50
	208 Construction of road from Solki to Panhar via Andh and Pali	210.40
	209 Construction of Deeng to Mangrote road	167.07
	210 Construction of road from Bindi to Jamola	228.65
	211 Havagon neel road upto 4 Kms	689.00
	212 Road from Kahara to Challer Chanyas Donadi morh	331.00
	213 Gowari to Chanti via Bharath road Dessa	307.00
	214 Chunga Sumai Via Jhalolan	335.50
(F)	Power Development Department-	
	1 Kashmir Division-	
	2 Scheme Baramulla-Ist	400.73
	3 Scheme Baramulla-IInd -	250.62
	4 Scheme for Warwan Budgam II	447.81
	5 Scheme for Kulgam / Dooru	427.08
	6 Scheme for District Anantnag	472.33
	7 Scheme for Sumbal	215.00
	8 Power Supply System Gulmarg Cable Car Project	500.10
	9 Stablization of 220KV Transline Tuthor Pampore Construction of 2 Mug Special Tower at LOC No 8 and 12	511.00
	10 Commissioning of Power Supply Gulmarg Cable Car Project	734.00
	11 Constructionnof 33KV Kralpora Tangdar Line	266.00
	12 Scheme for District Srinagar Ist	498.32
	13 Scheme for District Srinagar II	428.05
	14 Scheme for Budgam Ist	487.00
	15 Evacuation of power supply from Lassipora and Awantipora Grid Station	160.00

Sanction Order N	lo and Date	Date of Commence-	Target date of	Revised costs	Expenditure upto 31st	Remarks
		ment	completion	(if any)	March, 2004	
						9
-	-	2003-2004	Not intimated	-	5.00	
+	-	2003-2004	Not intimated	-	9.00	
-	-	2003-2004	Not intimated		10.00	
-		2003-2004	Not intimated	-	2.00	
-	-	2003-2004	Not intimated	-	3.00	
-	_	2003-2004	Not intimated	-	1.00	
·	::=	2003-2004	Not intimated	-	4.00	
-	-	2003-2004	Not intimated	-		
-	27	2003-2004	Not intimated	_		
-	-	2003-2004	Not intimated	-	2.00	
-	-	2003-2004	Not intimated	-	3.04	
	-	2003-2004	Not intimated	_	4.00	
2 = 5		2003-2004	Not intimated		6.00	
-	-	2003-2004	Not intimated	-	2.00	
-	-	2003-2004	Not intimated	-	4.00	
-	-	2003-2004	Not intimated	-		
-	2.00	2003-2004	Not intimated	-	5.00	
-		2003-2004	Not intimated	-	3.00	
-	-	2003-2004	Not intimated	2	2.00	
	-	2003-2004	Not intimated		2.00	
				-		
				-		
70317	Mar-97	Mar-97	2004-2005	-	229.04	
70326	Jan-98	Jan-98	2004-2005	-	83.26	
70343		Mar,99	2004-2005	447.81	164.83	
070369		Sep.2000	2004-2005	-	257.19	
070373		Sep.2000	2004-2005	-	280.07	
1070370		Mar,99	0 2 1	-	178.70	
n=.	-	1998-1999				
•	-	1997-1998	-	-		
-		4/3/1988	2004-2005	835.00	809.67	
-	-	13-6-98	2004-2005	439.00	409.20	
70324	-	Jan-98	2004-2005	-	381.68	
70338	+	Mar-98	2004-2005	-	219.35	
70325	-	Jan-98	2004-2005	-	246.85	
:=:	-	2001-2002	2004-2005	290.00	160.00	

S. No.	Name of project/work	Cost of
No.		
And Tells		work
(E)	P. David David Could	
(F)	Power Development Department- (contd.) Kashmir Division-(contd.)	
	16 Construction of Receiving Station at Pahalgam	162.44
	17 APDRP - Schemes for	102.44
	18 Srinagar City	1214.20
	19 Baramulla Town	107.70
	20 Sangrama	107.73
	21 Pattan Grid Station 40-50 MVA	236.35
	22 Wanpoh Grid Station 70-120 MVA	380.00
	23 Rawalpora Grid Station 70-120 MVA	265.40
	24 Bemina Grid Station 91.28-187.82 MVA	493.63
	25 Cheshamshahi Grid Station 50-110 MVA	345.22
	26 Habbak Grid Station 98-120 MVA	472.52
	27 Aloosa	132.8
	28 Rafiabad	163.58
	29 Zainagir	122.4:
	30 Nadihal	117.72
	31 Zainakote Sangam	122.3
	32 PSI Scheme for Budgam	908.30
	33 Scheme Baramulla-IIIrd	421.8
	34 SI Scheme for Budgam	468.0
	35 SI Scheme for Bandipora	367.9
	36 Sarafra	215.20
	37 SI Scheme for Urban Arears	
	38 Srinagar City	1472.4
	39 District Srinagar	363.9
	40 Kulgam	1222.0
	41 District Srinagar	363.9
	42 Rural Areas of Srinagar District	499.5
	43 Rural Areas of Srinagar District	324.7
	44 40 MVA/132/33KVG / Station Kulgam (Anantnag) with 132 KV Lines	1147.2
	45 50 AVA/132/33/KVG/Station Mattan (Anantang) with 32 KV Lines	1497.4
	46 50 AVA/132/33/KVG/Station Sheeri (Baramulla) with KV Lilo Tap Line	1365.1
	47 Scheme Kapwara-Ist	488.0

Sanction Order No and Date		Date of Commence- ment	Target date of completion	Revised costs (if any)	Expenditure upto 31st March, 2004	Remarks
		ů				
	-		-	-	45.97	
] ·		2001-2002	2004-05	496.00	438.45	Line Stand Commissioned in 2002-2003
PDD-242	16-08-2000	1992-93	2003-04	1115.00	1100.58	Line Stand Commissioned in April,2003
(70304)		Jan-97	2004-05	-	141.19	
G.O No: 18 PDD	23-01-2004	-	2005-06	-	50.00	
	-	Jan-95	2 years	·	-	
-		Sep-91	Mar-94	-		
-	-	Jun-93	Mar-97	-	-	
-	-	Mar-95	Mar-04	-	87.27	
-		Mar-97	Mar-99	-	185.67	
070283/OA	-	Dec-95	**	-	124.90	Scheme Closed
070284/OA		Dec-95			164.15	Scheme Closed
070285/OA	2	Dec-95	-	-	232.64	Scheme Closed
070286/OA	-	Dec-95	•	-	113.20	Scheme Closed
070287/OA	*	Dec-95	-	-		
070288/OA	-	Dec-95			119.64	Scheme Closed
070294/OA	-	Mar-96	-		86.06	Scheme Closed
070321/SI	-	1999-2000	2004-2005	-	146.42	
	-		-	-	-	
070289/OA	-	-	-	108.51	90.00	
070196/OA	-	Jul-94	-	-	105.46	Scheme Closed
070257/OA	·**	Feb-95	-	-	79.57	Scheme Closed
070291/OA	-	Dec-95	-	-	83.93	Scheme Closed
070292/OA	-	Jan-96	-		94.47	Scheme Closed
070292/OA	-	Feb-95	-	-	77.83	
070197/SI	-	-	20	-	248.65	
070312/Camp OB		Mar-97 Mar-97	-	-	136.72 234.26	Scheme Closed
070267/OP	-	war-9/	-	-	234.20	

		APPENDIX
S.	Name of project/work	Cost of
No.		work
(F)	Power Development Department-(Contd.)	
	Jammu Division-(Contd.)	
	25 Changran Keerian Gandyal	241.05
	26 Billawar	241.05
	27 Construction of 33KV transmission line Galhar Gulabgarh Paddar	241.00
	28 R.E Scheme Dachhan	288.70
	29 Construction of 2.5MVA/1.6MVA 33/11 KVA receiving Station Ded Peth,	242.22
	Assan and Augmentation of Receiving Station Kishtwar	
	30 Construction of 3.15 MVA, 33/11 KV Receiving Station Johnu and 3.15 MVA,	286.50
	33/11 Receiving Station Sangaldan	
	31 Construction of 3.15MVA, 33/11 KVA receiving Station Panthal and	124.30
	Augmentation of Receiving Station Katra	
	32 Construction of 3.15MVA, 33/11 KVA Receiving Station at Patnitop, Bhalla,	424.05
	Premngoo and Ganika	
	33 Construction of 1.6MVA, 33/11 KVA Receiving Station Paddar-Gulha and 3.15	221.12
	MVA, 33/11KVA Receiving Station at Mandal Kishtwar	
	34 O.A Ramban	152.74
	35 O.A. Banihal	150.28
	36 PIE Assar	249.47
	37 O.A. Dachan	288.70
	38 O.A Nowshera	146.89
	39 Comp Poonch	249.93
	40 PIE Billawar	311.81
	41 Composite Kathua	249.37
	42 O.P R.S.Pura	130.04
	43 O.P. Bishnah	168.04
	44 PIE Samba	147.79
	45 PIE Vijaypur	248.99
	46 PIE Purmandal	125.36
	47 SPA PE Vijaypur	235.66
	48 SPA PE Marh	114.61
	49 O.A Dansal-iv	152.90
	50 SPA DA Barnoti	223.68
	51 SPA EA Ghagwal	157.70
	52 Billawar	214.05
	53 Taraf Panjwal	184.41
	54 Lassana Mamkote	134.49
	55 Panthal	124.30
	56 Assan Dedpath	242.32
	57 Ganika Bhalla Patnitop Prem Nagar	425.05

-IV (Contd.)
-------------	---

Remarks	Expenditure	Revised	Target date	Date of	No and Date	Sanction Order N
	upto 31st	costs	of	Commence-		
	March, 2004	(if any)	completion	ment		
						13-13
			4 7 4		₹ <u>₽</u> 7	-
	161.74	-	-	Mar-95	-	070276/SI
	185.65	-	-	Mar-97	*	070319/SI
	162.88	-	-	Jul-98	-	120
	90.60	-	S # 3	2000-2001	180	*
	192.00	-	-	Jul-97	-	(*)
	135.54	-		Jul-97	.51	æ.
	121.55			Jul-97	(#)	-
	278.02	-	9	Sep-98	i.e.	-
	162.88	-	S	Jul-00		*
Scheme closed	137.31	-5	-	Mar-95	×=	070274
Scheme closed	133.95	-	-	Mar-96	(4)	070293
	127.92	¥ 9	2004-2005	Nov-98	78	070346
	111.09	=	2004-2005	Nov-98	-	070347
Scheme Closed	92.98	~		Feb-95		070256
	152.66		2004-2005	Mar-00		070351
	350.19		2004-2005	Sep-99	-	070375
	234.26	2	2004-2005	Oct-97	74°	070353
Scheme Closed	68.99	-	S-	Mar-97	10 1 111	070315
Scheme Closed	93.51	-	i.	Mar-98	-	070327
	99.21	2)	2004-2005	Feb-99	-	070358
	235.51	- :	2004-2005	Feb-99	· ·	070359
	106.13	-	2004-2005	Feb-99	120	070360
	213.44	-	2004-2005	Mar-99	-	070372
	89.81	-	2004-2005	Feb-99	-	070355
	121.62	-	2004-2005	Mar-98	120	070322
*	53.36 *	-	2004-2005	15/1/2001	5.E	070422
*	_ >	-	2004-2005	15/1/2001	~	070423
*	_ *	-		Mar-97		070319
	143.81		2004-2005	Aug-98	-	070342
	137.56		2004-2005	Mar-99	12	070368
Scheme Closed	124.74	-	-	Mar-97		070320
Scheme Closed	222.00	2	_	Mar-97		070318
	274.70	120	2004-2005	Mar-98	120	070332

^{*} Information for 2003-2004 not received

		APPENDIX
S.	Name of project/work	Cost of work
No.		
(F)	Power Development Department-(Concld.)	
	Jammu Division-(Concld.)	
	58 Gulpur Haveli	153.93
	59 Ghulabgarh Paddar	221.12
	60 Tehsil Akhnoor	453.83
	61 Tehsil Hiranagar	343.91
	62 Nanan	133.92
	63 Jib Thathap & Majori	370.54
	64 Chaderkote Banihal	167.03
	65 Katra Town	167.84
	66 Baispur Satrian	378.15
	67 APDRP (Distt Jammu)	1740.7
	68 Camp Jammu (Sarore)	453.83
	69 Camp Jammu	1001.37
	70 Machadi	241.05
	71 S.I. Malahar Jagir	156.4
	72 Hatle Mahanpur	198.28
	73 Panchari	222.56
	74 Manjakote Rajouri	167.09
	75 Katra	167.84
	76 Composite Smail Pew (1) 5.00 MVA	1001.37
	77 Composite Hiranagar 66/11 KV	343.90
	78 Baispur Satrian	378.15
	79 Industrial Growth Centre Samba	226.00
	80 Widening of Airport	201.00
	81 Composite Doda	246.30

Sanction Order No and Date		Date of Commence- ment	Target date of completion	Revised costs (if any)	Expenditure upto 31st March, 2004	Remark
1			(In La	akhs of Ru	pees)	
070224					146.00	
070334	· -	Oct-98			- 146.03	
070356	7	Jan-98		(A)	- 208.36 *	
070381	-	Jan-00			- 175.89	
070380	-	Jan-00		6	- 162.45	
070382	-	Mar-00	2004-2005		- 68.49	
070391	-	Mar-00	2004-2005		*	
		Mar-00	2004-2005		- 139.17	
	-		2004-2005		- 34.17	
-	2002	2002-03	2004-2005		- 69.98	
-	-	2003-2004	2004-2005		- 219.09	
-	2000	2000-01	2004-2005		- 247.21	
	1999	1999-2000	2004-2005		- 712.31	
	-	1997-98	-	6	190.20	Scheme
-	2002	2002 2003	2004 2005		- 50.00	Closed
•	2002	2002-2003	2004-2005		- 50.00	C-1
	-	2-			180.88	Scheme Closed
	1995	1995-1996	_	3	124.43	Scheme
		1775 1770			-	Closed
070404	-	Nov-01	Nov-02	2	*	
070413	-	Dec-01	Dec-02		- *	
070367	-	1999	Mar-04	370.4	4 670.05	
070380	_	Oct-00	Mar-04	162.4	4 215.73	

NI

Awaited

Awaited

1997

NI

Mar-04

Mar-04

Mar-04

39.98

132.35

112.51

198.83

Not intimated

Awaited

Awaited

Awaited

^{*} Information for 2003-2004 not received.

· ·	
	4

*				
•				
				1
				1
-				
r				
				1
				1
				3
				1
				į.

