#### **GOVERNMENT OF RAJASTHAN**

# APPROPRIATION ACCOUNTS

2011-2012

#### **GOVERNMENT OF RAJASTHAN**

### **APPROPRIATION ACCOUNTS**

2011-2012

#### TABLE OF CONTENTS

		Pages
Introd	luctory to Appropriation Accounts	1
Sumn	nary of Appropriation Accounts	2-15
	ficate of the Comptroller and Auditor	16.17
	ral of India	16-17
Appr	ropriation Accounts:	
	President, Vice-President/ Governor, Administrator of Union Territories	18
	Interest Payments	19-25
	Public Service Commission	26
	Public Debt	27
001.	State Legislatures	28-29
002.	Council of Ministers	30
003.	Secretariat	31-34
004.	District Administration	35-36
005.	Administrative Services	37-38
006.	Administration of Justice	39-42
007.	Elections	43-44
008.	Revenue	45-46
009.	Forest	47-52
010.	Miscellaneous General Services	53
011.	Miscellaneous Social Services	54-56
012.	Other Taxes	57-60
013.	Excise	61-62
014.	Sales Tax	63-64
015.	Pensions and Other Retirement Benefits	65-67
016.	Police	68-71
017.	Jails	72-73
018.	Public Relation	74
019.	Public Works	75-87
020.	Housing	88-90
021.	Roads and Bridges	91-96
022.	Area Development	97-100

		Pages
023.	Labour and Employment	101-103
024.	Education, Art and Culture	104-117
025.	Treasury and Accounts Administration	118-119
026.	Medical and Public Health and Sanitation	120-131
027.	Drinking Water Scheme	132-145
028.	Special Programmes for Rural Development	146-148
029.	Urban Plan and Regional Development	149-157
030.	Tribal Area Development	158-189
031.	Rehabilitation and Relief	190
032	Civil Supplies	191
033.	Social Security and Welfare	192-211
034.	Relief from Natural Calamities	212-219
035.	Miscellaneous Community and Economic Services	220-223
036.	Co-operation Co-operation	224-225
037.	Agriculture	226-234
038.	Minor Irrigation and Soil Conservation	235-237
039.	Animal Husbandry and Medical	238-240
040.	State Enterprises	241
041.	Community Development	242-247
042.	Industries	248-250
043.	Minerals	251-253
044.	Stationery and Printing	254
045.	Loans to Government Servants	255
046.	Irrigation	256-276
047.	Tourism	277-278
048.	Power	279
049.	Compensation and Assignments to Local Bodies and Panchayati Raj Institutions	280
050.	Rural Employment	281-282
051.	Special Component Plan for Welfare of Scheduled Castes	
		283-313
	Appendix:	314-315

#### INTRODUCTORY TO APPROPRIATION ACCOUNTS

This compilation containing the Appropriation Accounts of the Government of Rajasthan for the year 2011-12 presents the accounts of sums expended in the year ended 31 March 2012 compared with the sums specified in the Schedules appended to the Appropriation Acts passed under Articles 204 and 205 of the Constitution of India.

In these Accounts :-

- 'O' stands for original grant or appropriation,
- `S' stands for supplementary grant or appropriation,
- `R' stands for re-appropriation, withdrawals or surrenders sanctioned by a competent authority.

Charged appropriations and expenditure are shown in italics.

Number and name of grant or appropriation			nt of grant/ opriation	Expend-
8	THE STATE OF THE S	Revenue	Capital	Revenue
			(₹in thousand)	
	President, Vice-President/ Governor, Administrator of			
	Union Territories Charged	6,37,35		5,73,25
	Interest Payments	00.10.47.66		<b>7</b> 0.01.01.04
	Charged	80,12,47,66	••	78,91,81,94
	Public Service Commission			
	Charged	27,41,73	••	26, 78, 68
	Public Debt Charged		34,90,46,93	
001.	State Legislatures			
001.	State Legislatures Voted	37,95,64		35,32,89
	Charged	24,16		23,10
	Council of Ministers	0.21.00		0.07.15
	Voted	9,31,99	••	9,07,15
003.	Secretariat			
	Voted Charged	5,07,18,16	6,00,00,02	1,50,34,43
	Chargea	2	••	••
004.	District Administration Voted	3,05,41,40		2 70 62 22
	Charged	3,03,41,40 19,79		2,70,62,22 19,51
00.5	-			
005.	Administrative Services Voted	1,08,67,14		1,00,22,78
	Charged	81		78
006.	Administration of Justice			
000.	Voted	3,98,43,45	••	3,63,63,99
	Charged	51,56,12	••	48,29,66
007.	Elections			
	Voted	37,81,93		36,68,84
	Charged	2	••	

re	S	Saving		Excess	
Capital	Revenue	Capital	Revenue	Capita	
	(₹in i	thousand)			
	64,10				
	2.,2.0			·	
	1,20,65,72				
	63,05				
34,90,41,74		5,19			
••	2,62,75 1,06		••		
••	1,00			•	
	24,84				
	3,56,83,73	6,00,00,02			
	2				
••	34,79,18				
	28		••		
	8,44,36				
••	3		••		
	34,79,46				
	3,26,46		••		
	1,13,09				
••	2		••		

Number and name of Amount of grant/ grant or appropriation appropriation		Expend-		
8* <b>*</b>	ant of appropriation	Revenue	Capital	Revenue
			(₹in thousand)	
008.	Revenue			
	Voted	5,75,70,04		4,38,39,05
	Charged	96	••	38
009.	Forest			
	Voted	5,65,54,41	82,13,16	4,30,84,36
	Charged	21,00	••	16,55
010.	Miscellaneous General			
	Services			
	Voted	1,58,54,50	••	1,58,02,97
011.	Miscellaneous Social			
	Services			
	Voted	52,16,76	5,47,95	49,35,39
	Charged	3		
012.	Other Taxes			
	Voted	1,60,69,81		1,49,21,70
	Charged	2,32		12,86
013.	Excise			
	Voted	1,21,84,12	2	86,21,09
	Charged	68		68
014.	Sales Tax			
	Voted	4,89,54,63		4,76,28,39
	Charged	26		24
015.	Pensions and Other			
	Retirement Benefits			
	Voted	61,54,27,00		59,30,03,18
	Charged	1,20,04	••	••
016.	Police			
	Voted	23,77,70,11	97,71,60	23,11,66,86
	Charged	20,02	••	14,17
017.	Jails			_
	Voted	83,93,27	••	78,68,75
	Charged	5,77		5,48

iture	Sa	ving	Exc	eess
Capital	Revenue	Capital	Revenue	Capital
	(₹in th	ousand)		
	1,37,30,99			
	58			
61,90,61	1,34,70,05	20,22,55	••	••
	4,45			
	51 52°			
	51,53`		••	••
3,18,24	2,81,37	2,29,71		
3,10,24	3	2,29,71	••	••
	3	••		
	11,48,11			
			10,54 (₹10,53,850)	
	35,63,03	2		••
	••			
	13,26,24			
	2			
	2,24,23,82			
	1,20,04	••		••
97,71,60	66,03,25			
	5,85			
••	5,24,52	••		••
••	29	••	••	••

Number and name of grant or appropriation			Amount of grant/ appropriation		
8	and of approximation	Revenue	Capital	Revenue	
			(₹in thousand)		
018.	Public Relation				
0101	Voted	49,44,76	••	49,20,24	
	Charged	15		••	
019.	Public Works				
	Voted	3,34,35,18	3,04,28,53	3,01,84,64	
	Charged	5,00		2,55	
020.	Housing				
	Voted	40,61,00	14,92,55	39,71,97	
	Charged	1			
021.	Roads and Bridges				
	Voted	12,49,08,14	12,47,10,39	12,38,91,10	
	Charged	32,24	••	16,21	
022.	Area Development				
	Voted	13,15,25	2,29,65,31	12,61,32	
	Charged	53	7	50	
023.	Labour and Employment	1 (1 55 00	5.00.50	1 60 60 10	
	Voted	1,64,57,99	5,82,52	1,60,68,18	
	Charged	9,74	••	9,72	
024.	Education, Art and Culture				
	Voted	1,09,83,69,60	89,35,29	1,04,69,57,66	
	Charged	2,65		2,59	
	-	,		7	
025.	Treasury and Accounts Administration				
	Voted	1,20,03,55		1,17,02,48	
	Charged	68	••	57	
	char gea			σ,	
026.	Medical and Public Health and Sanitation				
	Voted	31,77,79,36	62,16,80	29,84,60,76	
	Charged	90,01	02,10,00	58,11	
		70,01	••	00,11	

iture	S	Saving		Excess	
Capital	Revenue	Capital	Revenue	Capital	
	(₹in t	housand)			
	24,52				
	15			••	
1,94,48,05	32,50,54	1,09,80,48		••	
	2,45				
4,18,36	89,03	10,74,19			
••	1	••			
10,87,97,97	10,17,04	1,59,12,42			
	16,03				
1,77,37,22	53,93	52,28,09			
	3	7			
3,25,49	3,89,81	2,57,03			
••	2				
80,85,56	5,14,11,94 6	8,49,73			
	· ·			••	
	3,01,07				
	11			••	
35,75,45	1,93,18,60 <i>31,90</i>	26,41,35			
••	31,90	••	••	••	

Number and name of grant or appropriation			nt of grant/ opriation	Expend
9-1	and or appropriation	Revenue	Capital	Revenue
			(₹in thousand)	
027.	Drinking Water Scheme			
	Voted	17,88,75,28	14,73,74,66	17,54,90,22
	Charged	5,00		4,60
028.	Special Programmes for			
	Rural Development			
	Voted	76,04,32	1,43,28,85	65,32,01
	Charged	1		
029.	Urban Plan and Regional			
	Development			
	Voted	15,73,98,81	9,87,34,48	14,71,15,88
	Charged	3,35	1	3,28
030.	Tribal Area			
	Development			
	Voted	23,05,47,00	10,87,27,69	21,10,98,79
	Charged	3,07	••	2,99
031.	Rehabilitation and			
	Relief	••		
032.	Civil Supplies			
	Voted	3,90,02,09	1,02,95	3,86,71,76
	Charged	1	••	••
033.	Social Security and			
	Welfare			
	Voted	20,60,25,51	74,18,32	19,69,65,68
	Charged	7,71	••	7,43
034.	Relief from Natural			
	Calamities			
	Voted	15,73,22,66	3	10,29,37,14
	Charged	77	••	76

iture	S	Saving		ess
Capital	Revenue	Capital	Revenue	Capital
	(₹in ı	thousand)		
8,80,56,60	33,85,06	5,93,18,06		
	40			••
1,43,24,11	10,72,31	4,74		
	1	.,		
( 22 70 9(	1 02 02 02	2.54.54.62		
6,32,79,86 	1,02,82,93 7	3,54,54,62 1		
6,91,84,10	1,94,48,21	3,95,43,59		
	8		••	
64,23	3,30,33	38,72		
	1			
52,35,62	90,59,83	21,82,70		
	28			
- 62	5,43,85,52	65		
••	1	••	••	••

Number and name of grant or appropriation			t of grant/ opriation	Expend
5	int of uppropriation	Revenue	Capital	Revenue
			(₹in thousand)	
035.	Miscellaneous Community and Economic Services			
	Voted	65,41,56	52,43,73	37,16,73
036.	Co-operation			
	Voted	1,16,77,46	56,96,50	1,15,28,55
	Charged	1,06		1,06
037.	Agriculture			
	Voted	14,57,62,63	1,38,36,12	13,68,84,16
	Charged	21,76		3,48
038.	Minor Irrigation and			
	Soil Conservation			
	Voted	94,39,57	24,60,99	82,61,38
	Charged	1,63		1,61
039.	Animal Husbandry			
	and Medical			
	Voted	3,43,46,05	1,94,25	3,35,11,33
	Charged	5,42	••	5,40
040.	State Enterprises			
	Voted	1,29,91	15,80,00	1,23,38
	Charged	1	••	••
041.	Community Development			
	Voted	23,99,94,69	85,40	23,73,30,39
	Charged	1	••	••
042.	Industries			
	Voted	1,05,59,59	37,92,26	97,48,24
	Charged	4,80		4,80
043.	Minerals		20.04	
	Voted	1,49,44,60	80,01	91,24,31
	Charged	1,00	••	85

iture	Sa	Saving		ess
Capital	Revenue	Capital	Revenue	Capital
	(₹in th	nousand)		
35,22,03	28,24,83	17,21,70		
46,81,91	1,48,91	10,14,59	···	
			* *( only₹57)	
1,03,94,69	88,78,47 18,28	34,41,43		
	10,20	••		
16,66,70	11,78,19	7,94,29		
	2			
1 96 02	0 24 72	7.22		
1,86,92	8,34,72 2	7,33		
15,80,00	6,53			
	1			
81,87	26,64,30	3,53		
	1			
37,35,31	8,11,35	56,95		
				••
3,65	58,20,29 <i>15</i>	76,36		••
••	10	••	••	••

Number and name of grant or appropriation			Amount of grant/ appropriation		
8		Revenue	Capital	Revenue	
			(₹in thousand)		
044.	Stationery and Printing				
	Voted	26,05,67	1,47,01	24,42,97	
	Charged	1			
045.	Loans to Government				
	Servants		_		
	Voted	••	9	••	
046.	Irrigation				
	Voted	14,41,87,60	7,51,51,98	13,87,02,57	
	Charged	18,65	51	15,31	
047.	Tourism				
	Voted	20,70,80	29,84,27	20,19,65	
	Charged	1			
048.	Power				
	Voted	30,04,48,97	30,41,18,64	30,04,48,88	
049.	Compensation and				
	Assignments to				
	Local Bodies and				
	Panchayati Raj				
	Institutions				
	Voted	2,95,28,38		2,73,03,75	
050.	Rural Employment				
	Voted	2,59,97,46	17,04,01	1,83,82,52	
051.	Special Component				
	Plan for Welfare of				
	Scheduled Castes	40.07.40.74		1-02 (1-6	
	Voted	19,05,49,71	12,51,52,51	17,02,61,76	
	Charged	2		••	
	VOTED	4,97,33,09,51	1,19,27,78,89	4,63,34,84,44	
TOTA	AL <i>CHARGED</i>	81,02,14,05	34,90,47,52	79,74,99,10	
GRA	ND TOTAL	5,78,35,23,56	1,54,18,26,41	5,43,09,83,54	

ture	S	Saving		xcess
Capital	Revenue	Capital	Revenue	Capital
	(₹in	thousand)		
1,42,49	1,62,70	4,52		
	1			
		9		
••	••	,		••
5,80,25,63	54,85,03	1,71,26,35		
3	3,34	48		
20,55,96	51,15	9,28,31		
••	1	••	••	••
30,41,19,89	9			1,25 ( <b>₹ 1,24,980</b> )
	22,24,63			
16,16,42	76,14,94	87,59		
8,49,71,83 	2,02,87,95	4,01,80,68		
89,15,97,75	33,98,25,07	30,11,82,39	••	1,25
34,90,41,77	1,27,25,49	5,75	10,54	
1,24,06,39,52	35,25,50,56	30,11,88,14	10,54	1,25

#### **SUMMARY OF APPROPRIATION ACCOUNTS 2011-12 - (Contd.)**

The excess over the following One voted grant requires regularisation:-

Serial	Number and name of the	Exce	ess
Number	grant	Revenue	Capital
		₹	₹
1.	48. Power		1,24,980

The excess over the following Two charged appropriation also requires regularisation :-

Serial	Number and name of the	Exces	ss
Number	appropriation	Revenue	Capital
		₹	₹
1.	12. Other Taxes	10,53,850	
2.	36. Co-operation	57	

#### SUMMARY OF APPROPRIATION ACCOUNTS 2011-12- (Concld.)

As the grants and appropriations are for gross amounts required for expenditure, the expenditure figures shown against them do not include recoveries adjusted in accounts in reduction of expenditure. The net expenditure figures are shown in Finance Accounts.

The reconciliation between the total expenditure according to the Appropriation Accounts for 2011-12 and that shown in the Finance Accounts for that year is indicated below:-

			VOTED	
	-	Revenue 1	Capital 2	Total 3
	-		(₹in thousand)	
	Total expenditure according to Appropriation Accounts	4,63,34,84,44	89,15,97,75	5,52,50,82,19
Deduct:	Total of recoveries	6,56,52,47	6,87,62,75	13,44,15,22
	Net total expenditure as shown in Statement No. 10 of the Finance Accounts	4,56,78,31,97	82,28,35,00	5,39,06,66,97
			CHARGED	
	-	Revenue 4	Capital 5	Total 6
	-		(₹in thousand)	
	Total expenditure according to Appropriation Accounts	79,74,99,10	34,90,41,77	1,14,65,40,87
Deduct:	Total of recoveries			
	Net total expenditure as shown in Statement No. 10 of the Finance Accounts	79,74,99,10	34,90,41,77	1,14,65,40,87

The details of the recoveries referred to above are given in Appendix at page 314-315.

# CERTIFICATE OF THE COMPTROLLER AND AUDITOR GENERAL OF INDIA

This Compilation containing the Appropriation Accounts of the Government of Rajasthan for the year ending 31<sup>st</sup> March 2012 presents the accounts of the sums expended in the year compared with the sums specified in the schedules appended to the Appropriation Acts passed under Articles 204 and 205 of the Constitution of India. The Finance Accounts of the Government for the year showing the financial position along with the accounts of the receipts and disbursements of the Government for the year are presented in a separate compilation.

The Appropriation Accounts have been prepared under my supervision in accordance with the requirements of the Comptroller and Auditor General's (Duties, Powers and Conditions of Service) Act, 1971 and have been compiled from the vouchers, challans and initial and subsidiary accounts rendered by the treasuries, offices and departments responsible for the keeping of such accounts functioning under the control of the Government of Rajasthan and the statements received from the Reserve Bank of India.

The treasuries, offices and or departments functioning under the control of the Government of Rajasthan are primarily responsible for preparation and correctness of the initial and subsidiary accounts as well as ensuring the regularity of transactions in accordance with the applicable laws, standards, rules and regulations relating to such accounts and transactions. I am responsible for preparation and submission of Annual Accounts to the State Legislature. My responsibility for the preparation of accounts is discharged through the office of the Principal Accountant General (A&E). The audit of these accounts is independently conducted through the office of the Principal Accountant General (General and Social Sector Audit) in accordance with the requirements of Articles 149 and 151 of the Constitution of India and the Comptroller and Auditor General's (Duties, Powers and Conditions of Service) Act, 1971, for expressing an opinion on these Accounts based on the results of such audit. These offices are independent organizations with distinct cadres, separate reporting lines and management structure.

17

The audit was conducted in accordance with the Auditing Standards generally

accepted in India. These Standards require that we plan and perform the audit to obtain reasonable assurance that the accounts are free from material misstatement. An audit

includes examination, on a test basis, of evidence relevant to the amounts and

disclosures in the financial statements.

On the basis of the information and explanations that my officers required and have

obtained and according to the best of my information as a result of test audit of the

accounts and on consideration of explanations given, I certify that, to the best of my

knowledge and belief, the Appropriation Accounts read with observations in this

compilation give a true and fair view of the accounts of the sums expended in the year

ended 31st March 2012 compared with the sums specified in the schedules appended to

the Appropriation Act passed by the State Legislature under Articles 204 and 205 of the

Constitution of India.

Points of interest arising from study of these accounts as well as test audit conducted

during the year or earlier years are contained in my Reports on the Government of

Rajasthan being presented separately for the year ended 31<sup>st</sup> March 2012.

(VINOD RAI)

**Comptroller and Auditor General of India** 

Date:

Place: New Delhi

## PRESIDENT, VICE-PRESIDENT/GOVERNOR, ADMINISTRATOR OF UNION TERRITORIES (ALL CHARGED)

Major head: Revenue - 2012. President, Vice-President/Governor, Administrator of Union Territories

		Total appropriation	Actual expenditure (₹in thousand)	Excess + Saving -
Revenue				
Original	6,37,35	( )7 )F	5 72 25	C4 10
Supplementary		6,37,35	5,73,25	- 64,10
Amount surrendered during the year (31 March 2012)				62,47

#### **INTEREST PAYMENTS (ALL CHARGED)**

Major head: Revenue - 2049. Interest Payments

		Total appropriation	Actual expenditure (₹in thousand)	Excess + Saving -
Revenue				
Original	80,12,47,63	80,12,47,66	78,91,81,94	- 1,20,65,72
Supplementary	3	, , ,	, , ,	, , ,
Amount surrendered during the year (31 March 2012)				1,39,49,00

#### Notes and comments:

#### Revenue

- 1. In view of final saving of ₹ 1,20,65.72 lakh, the surrender of ₹ 1,39,49.00 lakh was excessive.
- 2. Saving occurred mainly under the following heads:-.

	Head		Total appropriation	Actual expenditure (₹in lakh)	Excess + Saving -
2049.	Interests Payments				
01.	Interest on Internal Debt				
101.	Interest on Market Loans				
(04)	Interest on Current Loans	- Rajasthan			
	Government Stock, 2021-	2025			
[99]	New Loan				
	0	1,27,50.00			
	R	- 1,27,50.00			

A lump sum provision of  $\gtrless$  1,27,50.00 lakh was made under the head in anticipation of payment of interest on various new bonds expected to be raised by the State Government during the year was highly excessive. It should have been restricted and in case of any additional requirement noticed during the year, the same can be met by obtaining supplementary grant. As against the provision, only  $\gtrless$  21,62.49 lakh was utilised by re-appropriating for payment of interest on new development bonds and  $\gtrless$  75,13.21 lakh was re-appropriated to other heads and  $\gtrless$  52,36.79 lakh was surrendered on 31 March 2012.

- 01. Interest on Internal Debt
- 123. Interest on Special Securities issued to National Small Savings Fund of the Central Government by State Government
- (01) Interest on loan from National Small Saving Fund

Provision of ₹ 6,23.30 lakh was surrendered on 31 March 2012 due to less receipt of National Small Saving Fund loan from the Government of India during 2010-11 resulted in less actual payment of interest made during the year.

	Head		Total appropriation	Actual expenditure ( <i>₹in lakh</i> )	Excess + Saving -
2049.	Interests Payments				
01.	Interest on Internal Debt				
200.	Interest on Other Internal	Debts			
(02)	Interest on loans received	from			
	Local Bodies				
[08]	Rural Infrastructure Deve	lopment Fund			
	from National Bank for A	griculture and			
	Rural Development (NAE	BARD)			
	0	2,45,37.35			
	-	_, ,	2,26,86.19	2, 26, 86.19	
	R	- 18,51.16	, -,	, -,	

Provision of ₹ 18,51.16 lakh was surrendered on 31 March 2012 due to payment of interest made on actual balance of loan as the requirement of loan was lesser than the original estimation.

- 01. Interest on Internal Debt
- 200. Interest on Other Internal Debts
- (04) Interest on Special Bonds for arrears of Undertakings of Government of India in favour of Rajasthan State Electricity Board

Provision of ₹ 2,06.75 lakh was surrendered on 31 March 2012 due to payment of interest made on actual balance of loan.

- 03. Interest on Small Savings, Provident Funds etc.
- 104. Interest on State Provident Funds
- (01) Interest on General Provident Funds
- [08] Interest on General Provident Fund of employees of Rajasthan State Road Transport Corporation

- 03. Interest on Small Savings, Provident Funds etc.
- 104. Interest on State Provident Funds
- (01) Interest on General Provident Funds
- [13] Interest on General Provident Fund of Municipalities/ Municipal Councils

Provision of  $\ge$  1,97.40 lakh under the above two heads was surrendered on 31 March 2012 due to payment of interest made on actual balance of provident fund of these institutions. The estimation of interest could not be ascertained as the balance of funds in the P. D Accounts of these institutions frequently changed during the year.

2049. Interests Payments 03. Interest on Small Savings, Provident Funds etc. 104. Interest on State Provident Funds (02) Interest on Contributory Provident Funds [02] Interest on Contributory Fund of Municipalities, Municipal Councils  O 17,88.50  R -1,87.67  03. Interest on Small Savings, Provident Funds etc. 104. Interest on State Provident Funds (02) Interest on Contributory Provident Funds [04] Interest on Contributory Funds of Aided Educational Institutions  O 57,30.06  R -15,38.59  03. Interest on Small Savings, Provident Funds etc.	s + g -
<ul> <li>O3. Interest on Small Savings, Provident Funds etc.</li> <li>104. Interest on State Provident Funds</li> <li>(02) Interest on Contributory Provident Funds</li> <li>[02] Interest on Contributory Fund of Municipalities, Municipal Councils</li> <li>O 17,88.50</li> <li>R -1,87.67</li> <li>O3. Interest on Small Savings, Provident Funds etc.</li> <li>104. Interest on State Provident Funds</li> <li>(02) Interest on Contributory Provident Funds</li> <li>[04] Interest on Contributory Funds of Aided Educational Institutions</li> <li>O 57,30.06</li> <li>R -15,38.59</li> <li>O3. Interest on Small Savings, Provident Funds etc.</li> </ul>	
104. Interest on State Provident Funds (02) Interest on Contributory Provident Funds [02] Interest on Contributory Fund of Municipalities, Municipal Councils  O 17,88.50  R -1,87.67  03. Interest on Small Savings, Provident Funds etc. 104. Interest on State Provident Funds (02) Interest on Contributory Provident Funds [04] Interest on Contributory Funds of Aided Educational Institutions  O 57,30.06  R -15,38.59  03. Interest on Small Savings, Provident Funds etc.	
<ul> <li>(02) Interest on Contributory Provident Funds</li> <li>[02] Interest on Contributory Fund of Municipalities, Municipal Councils  O 17,88.50  R -1,87.67  03. Interest on Small Savings, Provident Funds etc.</li> <li>104. Interest on Contributory Provident Funds  [04] Interest on Contributory Funds of Aided Educational Institutions  O 57,30.06  R -15,38.59  03. Interest on Small Savings, Provident Funds etc.</li> </ul>	
Funds [02] Interest on Contributory Fund of Municipalities, Municipal Councils  O 17,88.50  R -1,87.67  03. Interest on Small Savings, Provident Funds etc.  104. Interest on Contributory Provident Funds [04] Interest on Contributory Funds of Aided Educational Institutions  O 57,30.06  R -15,38.59  03. Interest on Small Savings, Provident Funds etc.	
[02] Interest on Contributory Fund of Municipalities, Municipal Councils  O 17,88.50  R -1,87.67  03. Interest on Small Savings, Provident Funds etc.  104. Interest on State Provident Funds (02) Interest on Contributory Provident Funds [04] Interest on Contributory Funds of Aided Educational Institutions  O 57,30.06  R -15,38.59  03. Interest on Small Savings, Provident Funds etc.	
Municipalities, Municipal Councils  O 17,88.50  R -1,87.67  03. Interest on Small Savings, Provident Funds etc.  104. Interest on Contributory Provident Funds  [04] Interest on Contributory Funds of Aided Educational Institutions  O 57,30.06  R -15,38.59  03. Interest on Small Savings, Provident Funds etc.	
R - 1,87.67  03. Interest on Small Savings, Provident Funds etc.  104. Interest on Contributory Provident Funds  (02) Interest on Contributory Funds of Aided Educational Institutions  O 57,30.06  R - 15,38.59  03. Interest on Small Savings, Provident Funds etc.	
R - 1,87.67  03. Interest on Small Savings, Provident Funds etc.  104. Interest on Contributory Provident Funds  (02) Interest on Contributory Funds of Aided Educational Institutions  O 57,30.06  R - 15,38.59  03. Interest on Small Savings, Provident Funds etc.	
R - 1,87.67  03. Interest on Small Savings, Provident Funds etc.  104. Interest on State Provident Funds (02) Interest on Contributory Provident Funds [04] Interest on Contributory Funds of Aided Educational Institutions  O 57,30.06  R - 15,38.59  03. Interest on Small Savings, Provident Funds etc.	1
Funds etc.  104. Interest on State Provident Funds (02) Interest on Contributory Provident Funds  [04] Interest on Contributory Funds of Aided Educational Institutions  O 57,30.06  R -15,38.59  03. Interest on Small Savings, Provident Funds etc.	
Funds etc.  104. Interest on State Provident Funds (02) Interest on Contributory Provident Funds  [04] Interest on Contributory Funds of Aided Educational Institutions  O 57,30.06  R -15,38.59  03. Interest on Small Savings, Provident Funds etc.	
(02) Interest on Contributory Provident Funds [04] Interest on Contributory Funds of Aided Educational Institutions  O 57,30.06  R - 15,38.59  03. Interest on Small Savings, Provident Funds etc.	
Funds [04] Interest on Contributory Funds of Aided Educational Institutions  O 57,30.06  R - 15,38.59  03. Interest on Small Savings, Provident Funds etc.	
[04] Interest on Contributory Funds of Aided Educational Institutions  O 57,30.06  R -15,38.59  03. Interest on Small Savings, Provident Funds etc.	
Aided Educational Institutions  O	
O 57,30.06   41,91.47 41,91.45 - 0.02   03. Interest on Small Savings, Provident Funds etc.	
03. Interest on Small Savings, Provident Funds etc.	
03. Interest on Small Savings, Provident Funds etc.	_
03. Interest on Small Savings, Provident Funds etc.	2
Funds etc.	
104. Interest on State Provident Funds	
(02) Interest on Contributory Provident Funds	
[09] Interest on Contributory Provident	
Fund of employees of Non-Aided	
Educational Institutions	
O 9,62.12	
8,47.45 8,87.44 + 39.99	9
R - 1,14.67	

Provision of  $\ge$  18,40.93 lakh under the above three heads was surrendered on 31 March 2012 due to payment of interest made on actual balance of contributory provident fund of these institutions. The estimation of interest could not be ascertained as the balance of funds in the P. D Accounts of these institutions frequently changed during the year.

Reasons for the final excess of  $\ge$  39.99 lakh under head "03-104 (02) [09]" have not been intimated (August 2012).

- 03. Interest on Small Savings, Provident Funds etc.
- 108. Interest on Insurance and Pension Fund
- (03) Interest on gratuity funds of Municipalities/ Municipal Councils

	Head		Total appropriation	Actual expenditure (₹in lakh)	Excess + Saving -
2049.	Interests Payments				
03.	Interest on Small Savings, Pr	ovident			
100	Funds etc.				
	Interest on Insurance and Per				
(12)	Interest on pension funds of of Rajasthan State Road Tran				
	Corporation Corporation	sport			
	0	10,40.00			
			1,43.84	1,43.84	
	R	- 8,96.16			
03.	Interest on Small Savings, Pr Funds etc.	ovident			
108	Interest on Insurance and Per	sion Fund			
(17)	Interest on pension fund of en				
( )	of Krishi Upaj Mandi Samiti	1 - 3			
	0	6,51.00			
			5,80.42	5,80.41	- 0.01
	R	- 70.58			

Provision of ₹ 11,44.97 lakh under the above three heads was surrendered on 31 March 2012 due to payment of interest made on actual balance of funds of the institutions. The estimation of interest could not be ascertained as the balance of funds in the P. D Accounts of these institutions frequently changed during the year.

04. Interest on Loans and Advances from

Central Government

101. Interest on Loans for State/ Union Territory Plan Schemes

Provision of ₹ 7,00.98 lakh was surrendered on 31 March 2012 due to less receipt of loan under External Aided Projects during 2010-11 resulted in less interest paid during the year.

- 60. Interest on Other Obligations
- 101. Interest on Deposits
- (04) Interest on deposits of State Industrial and Mineral Development Corporation Limited

- 60. Interest on Other Obligations
- 101. Interest on Deposits
- (17) Interest on deposits of Rajasthan Housing Board

Provision of ₹ 5,10.31 lakh under the above two heads was surrendered on 31 March 2012 due to payment of interest made on actual balance of funds of the institutions. The estimation of interest could not be ascertained as the balance of funds in the P. D Accounts of these institutions frequently changed during the year.

3. Saving mentioned in note (2) above was offset by excess expenditure which occurred mainly under the following heads:-

	Head		Total appropriation	Actual expenditure (₹in lakh)	Excess + Saving -
2049.	Interests Payments				
01.	Interest on Internal Debt				
101.	Interest on Market Loans				
(04)	Interest on Current Loans- Ra	ijasthan			
	Government Stock, 2021-202	5			
[03]	8.65% Rajasthan State Stock,	2021			
	S	0.01	21,62.50	21.62.50	
	R	21,62.49	21,02.00	21,02.00	••

Provision of ₹ 21,62.49 lakh were provided through re-appropriation on 31 March 2012 due to payment of interest on loan taken during the year.

- 01. Interest on Internal Debt
- 305. Management of Debt
- (01) Expenses relating to issue of new loans and sale of securities of Cash Balance Investment Accounts

Additional funds of ₹ 2,16.88 lakh were provided through re-appropriation on 31 March 2012 due to (i) direct debit to the State account by commitment charges on loans received from the World Bank under back to back external aided projects at current rate of dollar as on due date by the Finance Ministry, Government of India and (ii) premium charged by the Reserve Bank of India on re-investment of unutilised amount lying under Resources Development Fund.

- 03. Interest on Small Savings, Provident Funds etc.
- 108. Interest on Insurance and Pension Fund
- (01) Interest on State Government's Life Insurance Fund

- 03. Interest on Small Savings, Provident Funds etc.
- 108. Interest on Insurance and Pension Fund
- (08) Rajasthan State Road Development and Construction Corporation

Additional funds of ₹ 1,84.30 lakh under the above two heads were provided through re-appropriation on 31 March 2012 as the actual receipts were more than the estimation resulted in more payment of interest made.

Reasons for the final excess of  $\stackrel{?}{\underset{?}{?}}$  51.16 lakh under head "03-108 (01)" have not been intimated (August 2012).

	Head		Total appropriation	Actual expenditure ( <i>₹in lakh</i> )	Excess + Saving -
2049.	Interests Payments				
03.	Interest on Small Saving	gs, Provident			
	Funds etc.				
108.	Interest on Insurance an	d Pension Fund			
(15)	Interest on funds relatin	g to General			
	Insurance Scheme				
	0	10,00.00	0.01.10	11 20 45	1 20 26
	D	0 01	9,91.19	11,29.45	+ 1,38.26
	R	- 8.81			

Reasons for the final excess of ₹ 1,38.26 lakh have not been intimated (August 2012).

- 03. Interest on Small Savings, Provident Funds etc.
- 108. Interest on Insurance and Pension Fund
- (23) Interest relating to State Government Employees Personal Accident Insurance Scheme

Additional funds of  $\mathbf{7}$  1,00.32 lakh were provided through re-appropriation on 31 March 2012 as the actual receipts were more than the estimation which resulted in more payment of interest.

Reasons for the final saving of ₹ 14.15 lakh have not been intimated (August 2012).

- 03. Interest on Small Savings, Provident Funds etc.
- 117. Interest on Defined Contribution Pension Scheme
- (01) For Government Employees

Additional funds of ₹ 15,24.19 lakh were provided through re-appropriation on 31 March 2012 as the actual receipts were more than the estimation which resulted in more payment of interest.

Reasons for the final excess of ₹ 4.90 lakh have not been intimated (August 2012).

- 05. Interest on Reserve Funds
- 105. Interest on General and other Reserve Funds
- (01) Interest on deposits of State Disaster Response Fund

Additional funds of ₹ 24,59.89 lakh were provided through re-appropriation on 31 March 2012 for payment of interest on unutilised amount in State Disaster Response Fund, which was not invested by the State Government.

As per the guidelines of XIII Finance Commission, the State Government has to be paid six monthly interests on unutilised amount, if lying under State Disaster Response Fund and not invested in government securities during the year.

	Head		Total appropriation	Actual expenditure (₹in lakh)	Excess + Saving -
2049.	Interests Payments				
60.	Interest on Other Obligations				
101.	Interest on Deposits				
(16)	Interest on deposits of Krishi	Upaj			
	Mandi Samitis				
	0	9,98.01			
		, l	14,71.56	14,71.55	- 0.01
	R	4,73.55	ŕ	·	

Additional funds of  $\ge$  4,73.55 lakh were provided through re-appropriation on 31 March 2012 as the actual receipts were more than the estimation which resulted in more payment of interest.

4. In the following head, in view of final excess, reduction in provision through re-appropriation on 31 March 2012 was unnecessary:-

	Head		Total appropriation	Actual expenditure (₹in lakh)	Excess + Saving -
2049.	Interests Payments				
03.	Interest on Small Savings	, Provident			
	Funds etc.				
104.	Interest on State Providen	t Funds			
(01)	Interest on General Provide	dent Funds			
[01]	Interest on General Provi	ident Funds			
	0	11,28,41.06			
	R	- 11,18.45	11,17,22.61	11,31,88.36	+ 14,65.75

Provision of ₹ 11,18.45 lakh was re-appropriated to other heads on 31 March 2012 due to less assessment of interest on General Provident Fund. However, there was final excess of ₹ 14,65.75 lakh under the head, reasons for which have not been intimated (August 2012).

#### PUBLIC SERVICE COMMISSION (ALL CHARGED)

Major head: Revenue - 2051. Public Service Commission

		Total appropriation	Actual expenditure ( <i>₹in thousand</i> )	Excess + Saving -
Revenue				
Original	11,82,59			
Supplementary	15,59,14	27,41,73	26, 78, 68	- 63,05
Amount surrendered during				24.62
11	13,39,14			34,62

#### Notes and comments:

#### Revenue

- 1. In view of final saving of ₹ 63.05 lakh, provision of ₹ 8,14.14 lakh obtained in March 2012 through second supplementary appropriation, out of total supplementary appropriation of ₹ 15,59.14 lakh, was excessive.
- 2. Out of final saving of ₹ 63.05 lakh, a sum of ₹ 28.43 lakh remained unsurrendered.
- 3. Saving occurred mainly under the following head:-

	Head		Total appropriation	Actual expenditure (₹in lakh)	Excess + Saving -
2051.	Public Service Commission				
102.	State Public Service Commis	sion			
(01)	Rajasthan Public Service Con	nmission			
	0	11,82.59			
	S	15,59.14	27,07.11	26, 78.68	- 28.43
	R	- 34.62			

Out of total supplementary appropriation of  $\ref{total}$  15,59.14 lakh, provision of  $\ref{total}$  8,14.14 lakh obtained in March 2012 through second supplementary appropriation was excessive in view of anticipated saving and final saving under the head.

An anticipated saving of ₹ 34.62 lakh was attributed mainly to posts remaining vacant and non-payment of arrears of pay fixation.

Final saving of ₹ 28.43 lakh was due to deposit of unspent amount regarding examination by the District Collectors.

#### PUBLIC DEBT (ALL CHARGED)

Major heads: Capital - 6003. Internal Debt of the State Government and 6004. Loans and Advances from the Central

Government **Total** Actual Excess + appropriation expenditure Saving -(₹in thousand) Capital Original 34, 74, 35, 75 34,90,46,93 34,90,41,74 - 5,19 Supplementary 16,11,18 Amount surrendered during the year (31 March 2012) 5,16

#### **GRANT No. 001 - STATE LEGISLATURES**

Major head: Revenue - 2011. Parliament/State/Union Territory Legislatures

		Total grant or appropriation	Actual expenditure (₹in thousand)	Excess + Saving -
Revenue				
Voted				
Original	37,95,64	37,95,64	35,32,89	- 2,62,75
Supplementary		, ,	, ,	, ,
Amount surrendered during the year (31 March 2012)				2,53,08
Charged				
Original	23,51	24,16	23,10	- 1,06
Supplementary	65	,		-,
Amount surrendered during the year (31 March 2012)				1,06
Notes and comments:				

#### Revenue

#### Voted

- 1. Out of final saving of ₹ 2,62.75 lakh, a sum of ₹ 9.67 lakh remained unsurrendered.
- 2. Saving occurred mainly under the following heads:-

	Head		Total grant	Actual expenditure ( <i>₹in lakh</i> )	Excess + Saving -
2011.	Parliament/State/Union Terr Legislatures	itory			
02.	State/ Union Territory Legis	latures			
101.	Legislative Assembly				
(01)	Legislature				
	O	16,32.53			
			15,15.13	15,08.10	- 7.03
	R	- 1,17.40			

An anticipated saving of ₹ 1,17.40 lakh was attributed mainly to (i) less expenditure incurred on pay and allowances of hon'ble members of Legislature due to appointment of 14 hon'ble members as Parliamentary Secretary and (ii) non-organising of the meetings of committees and non-availing the free travel facilities by the hon'ble members due to commencement of budget session in the month of February.

Reasons for the final saving of ₹ 7.03 lakh have not been intimated (August 2012).

- 02. State/ Union Territory Legislatures
- 101. Legislative Assembly
- (04) Free travelling facilities to ex-members

0	1,50.00			
		92.64	92.64	
R	- 57.36			

An anticipated saving of ₹ 57.36 lakh was attributed to non/ less travel performed by the Hon'ble ex-members during 2011-12.

#### GRANT No. 001 - (Concld.)

	Head		Total grant	Actual expenditure (₹in lakh)	Excess + Saving -
02.	Parliament/State/Union Terr Legislatures State/ Union Territory Legis Legislative Secretariat	•			
	O R	19,58.61	18,95.58	18,92.95	- 2.63

An anticipated saving of ₹ 63.03 lakh was attributed mainly to posts remaining vacant.

# GRANT No. 002 – COUNCIL OF MINISTERS (ALL VOTED)

Major head: Revenue - 2013. Council of Ministers

		Total grant	Actual expenditure (₹in thousand)	Excess + Saving -
Revenue				
Original	8,41,99	9,31,99	9,07,15	- 24,84
Supplementary	90,00	7,51,77	<i>y</i> ,07,13	21,01
Amount surrendered during the year (31 March 2012)				32,91

#### Notes and comments:

#### Revenue

- 1. In view of final saving of ₹ 24.84 lakh, provision of ₹ 90.00 lakh obtained in March 2012 through second supplementary grant for running and maintenance of office vehicles was excessive.
- 2. In the context of final saving of  $\stackrel{?}{_{\sim}}$  24.84 lakh, the surrender of  $\stackrel{?}{_{\sim}}$  32.91 lakh was excessive resulting in excess expenditure under heads "2013-104 and 108" respectively.

#### **GRANT No. 003 - SECRETARIAT**

Major heads: Revenue - 2052. Secretariat-General Services,

2251. Secretariat-Social Services and 3451. Secretariat-Economic Services

Capital – 5475. Capital Outlay on Other General

**Economic Services** 

	Economic Services			
		Total grant or appropriation	Actual expenditure (₹in thousand)	Excess + Saving -
Revenue				
Voted				
Original	5,06,83,71			
Supplementary	34,45	5,07,18,16	1,50,34,43	- 3,56,83,73
Amount surrendered during the year (31 March 2012)				3,56,64,15
Charged				
Original	2	2		- 2
Supplementary		2		- 2
Amount surrendered during the year (31 March 2012)				2
Capital				
Voted				
Original	6,00,00,02	6,00,00,02		- 6,00,00,02
Supplementary		0,00,00,02	••	- 0,00,00,02
Amount surrendered during the year (31 March 2012)				6,00,00,02

## **Notes and comments:**Revenue

#### Voted

1. Saving occurred mainly under the following heads:-

	Head		Total grant	Actual expenditure ( <i>₹in lakh</i> )	Excess + Saving -
2052. 090.	Secretariat-General Services Secretariat				
(01)	Cabinet and General Service	es			
[01]	Through the Department of	Personnel			
	0	18,48.80	16 01 65	16.01.45	0.20
	R	- 1,57.15	16,91.65	16,91.45	- 0.20

#### GRANT No. 003 - (Contd.)

	Head		Total grant	Actual expenditure ( <i>₹in lakh</i> )	Excess + Saving -
090.	Secretariat-General Services Secretariat Finance Department				
	0	15,17.20	14,29.50	14,28.02	- 1.48
	R	- 87.70	,		
	Secretariat Home Department				
	0	4,75.15	3,74.33	3,74.18	- 0.15
	R	- 1,00.82	5,7 1.55		
	Secretariat Revenue Department				
	0	5,21.80	4,29.59	4,29.53	- 0.06
	R	- 92.21	4,27.37		
090. (07)	Secretariat Law Department				
	0	6,62.81	5.50.62	5,58.55	- 0.07
	R	- 1,04.19	5,58.62		
090. (13)	Secretariat Judicial Department				
	0	1,35.30	64.01	64.77	- 0.04
	R	- 70.49	64.81		

An anticipated saving of  $\ge$  6,12.56 lakh under the above six heads was attributed mainly to posts remaining vacant and less expenditure on pay and allowances.

- 090. Secretariat
- (02) Department of Personnel
- [01] Department of Personnel

An anticipated saving of  $\ref{7}$ ,10.31 lakh was attributed mainly to posts remaining vacant, non-purchase of new furniture and less expenditure on water, power, telephone and photostate.

Reasons for the final saving of ₹ 11.89 lakh have not been intimated (August 2012).

- 3451. Secretariat- Economic Services
- 090. Secretariat
- (01) State Level Planning Machinery
- [01] State Level Planning Machinery

An anticipated saving of  $\stackrel{?}{\stackrel{?}{\sim}} 65.00$  lakh was attributed mainly to posts remaining vacant and non-payment of arrears of increased dearness allowance.

	Head		Total grant	Actual expenditure ( <i>₹in lakh</i> )	Excess + Saving -
3451.	Secretariat- Economic Ser	vices			
090.	Secretariat				
(01)	State Level Planning Mac	hinery			
[04]	State Planning Board				
	O	1,63.01			
			60.28	59.84	- 0.44
	R	- 1,02.73			

An anticipated saving of ₹ 1,02.73 lakh was due to non-organising of training tours and conferences.

- 090. Secretariat
- (13) Schemes recommended by State Planning Board
- [01] Through the Planning Department

Provision of  $\ge 24,24.99$  lakh was estimated for schemes recommended by State Planning Board. However, due to non-receipt of appropriate proposals by State Planning Board for recommendation, there was an anticipated saving of  $\ge 24,24.99$  lakh under the head.

- 102. District Planning Organisation
- (03) Expenditure for District Poverty Alleviation Project Phase-II under World Bank Assistance

An anticipated saving of ₹ 42,35.15 lakh was attributed mainly to (i) delay in agreement between World Bank, Government of India and State Government in respect of *Rajasthan Gramin Aajeevika Pariyojana* and (ii) late receipt of sanction for proposed sanctioned posts.

- 800. Other expenditure
- (01) Through the Planning Department
- [01] State level new schemes



Provision of  $\ge 3,00,00.00$  lakh was estimated for new projects for which form and structure of projects were not designed while finalising the budget, but the entire provision was surrendered on 31 March 2012 as the separate provision was obtained through supplementary grant after finalising the project.

### GRANT No. 003 - (Concld.)

2. Saving mentioned in note (1) above was offset by excess expenditure which occurred mainly under the following heads:-

	Head		Total grant	Actual expenditure ( <i>₹in lakh</i> )	Excess + Saving -
2052.	Secretariat-General Services				
090.	Secretariat				
(01)	Cabinet and General Services				
[02]	Through the General Administ	ration			
	Department				
	O	1,20.01			
		,	3,84.82	3,82.16	- 2.66
	R	2,64.81	•	•	

Additional funds of  $\stackrel{?}{\stackrel{?}{?}}$  2,64.81 lakh were provided through re-appropriation on 31 March 2012 mainly to meet expenditure on celebration of the Independence Day/ Republic Day, 2012 festival at Government level and lighting at main Government buildings during Pravasi Bhartiya Diwas celebration.

- 3451. Secretariat-Economic Services
- 797. Transfer to/ from Reserve Funds and Deposit Accounts
- (01) Through the Planning Department
- [02] Transfer to 8229-200 (08) R.I.P.D.F.

Additional funds of ₹ 24,99.99 lakh were provided through re-appropriation on 31 March 2012 due to transfer of fund to R.I.P.D.F.

### Capital

### Voted

1. Saving occurred mainly under the following head:-

	Head		Total grant	Actual expenditure ( <i>₹in lakh</i> )	Excess + Saving -
5475.	Capital Outlay on Other C	eneral			
	Economic Services				
800.	Other expenditure				
(12)	Schemes recommended by	State			
	Planning Board				
[01]	Planning Department				
	0	6,00,00.01			
	R	- 6,00,00.01	••	••	••

Provision of ₹ 6,00,00.01 lakh was estimated for new projects for which form and structure of projects were not designed while finalising the budget, but the entire provision was surrendered on 31 March 2012 as the separate provision was obtained through supplementary grant after finalising the project.

#### GRANT No. 004 - DISTRICT ADMINISTRATION

Major head: Revenue - 2053. District Administration

		Total grant or appropriation	Actual expenditure ( <i>₹in thousand</i> )	Excess + Saving -
Revenue				
Voted				
Original	3,05,41,40	3,05,41,40	2,70,62,22	- 34,79,18
Supplementary		, , ,	, , ,	, ,
Amount surrendered during the year (31 March 2012)				34,53,52
Charged				
Original	3	<i>19,7</i> 9	19,51	- 28
Supplementary	19,76	,	,	
Amount surrendered during the year (31 March 2012)				28

#### Notes and comments:

#### Revenue

#### Voted

- 1. Out of final saving of ₹ 34,79.18 lakh, a sum of ₹ 25.66 lakh remained unsurrendered.
- 2. Saving occurred mainly under the following heads:-

	Head		Total grant	Actual expenditure ( <i>₹in lakh</i> )	Excess + Saving -
093.	District Administration District Establishments Collectorate Offices				
	O	72,84.48	64,03.24	63,81.04	- 22.20
	R	- 8,81.24			

An anticipated saving of ₹ 8,81.24 lakh was attributed mainly to 320 posts remaining vacant under various cadres, out of 2087 sanctioned posts.

Final saving of  $\ge$  22.20 lakh was due to non-receipt of complete report on expenditure till last day of financial year from some subordinate offices.

### 093. District Establishments

(02) Magistrate

An anticipated saving of  $\ge$  1,80.39 lakh was attributed mainly to 69 posts remaining vacant under various cadres, out of 208 sanctioned posts.

Final saving of ₹ 6.66 lakh was due to non-receipt of complete report on expenditure till last day of financial year from some subordinate offices.

### GRANT No. 004 - (Concld.)

Head		Total grant	Actual expenditure (₹in lakh)	Excess + Saving -
 District Administration Other Establishments Sub Divisional Establishmen	nts			
O R	47,61.31	39,16.36	39,12.02	- 4.34

An anticipated saving of ₹ 8,44.95 lakh was attributed mainly to 498 posts remaining vacant under various cadres, out of 1729 sanctioned posts.

Final saving of ₹ 4.34 lakh was due to non-receipt of complete report on expenditure till last day of financial year from some subordinate offices.

### 094. Other Establishments

### (02) Tehsil Offices

An anticipated saving of ₹ 13,89.75 lakh was attributed mainly to 1152 posts remaining vacant under various cadres, out of 7875 sanctioned posts.

Reasons for the final excess of ₹ 8.57 lakh have not been intimated (August 2012).

#### 101. Commissioners

An anticipated saving of  $\stackrel{?}{\underset{?}{?}}$  1,07.31 lakh was attributed mainly to 27 posts remaining vacant under various cadres, out of 198 sanctioned posts.

#### GRANT No. 005 - ADMINISTRATIVE SERVICES

Major heads: Revenue - 2052. Secretariat-General Services and 2070. Other Administrative Services

		Total grant or appropriation	Actual expenditure ( <i>₹in thousand</i> )	Excess + Saving -
Revenue				
Voted				
Original	97,11,97	1,08,67,14	1,00,22,78	- 8,44,36
Supplementary	11,55,17	, , ,		, ,
Amount surrendered during the year (31 March 2012)				8,37,04
Charged				
Original	4	81	<i>7</i> 8	- 3
Supplementary	77			
Amount surrendered during the year (31 March 2012)				3

#### Notes and comments:

#### Revenue

#### Voted

- 1. In view of final saving of ₹ 8,44.36 lakh, provision of ₹ 11,55.16 lakh obtained in March 2012 through second supplementary grant, out of total supplementary grant of ₹ 11,55.17 lakh, was highly excessive.
- 2. Out of final saving of ₹ 8,44.36 lakh, a sum of ₹ 7.32 lakh remained unsurrendered.
- 3. Saving occurred mainly under the following heads :-

Head		Total grant	Actual expenditure (₹in lakh)	Excess + Saving -
 Secretariat - General Services Other Offices Rajasthan Civil Services App Tribunal				
O R	2,78.82	1,98.47	1,97.57	- 0.90
An anticipated saving of ₹ 80	.35 lakh was due to	posts remaining vacar	ıt.	
<ul> <li>070. Other Administrative Services</li> <li>114. Purchase and Maintenance of Transport</li> <li>(01) State Garrage and Automobile Department</li> </ul>				
O S R	23,00.89 6,45.00 - 2,39.66	27,06.23	27,06.22	- 0.01

Provision of  $\stackrel{?}{\stackrel{?}{\stackrel{?}{?}}}$  6,45.00 lakh was obtained in March 2012 through second supplementary grant for purchases of new vehicles, running and maintenance of office vehicles was excessive in view of anticipated saving of  $\stackrel{?}{\stackrel{?}{\stackrel{?}{?}}}$  2,39.66 lakh under the head.

Reasons for the anticipated saving of ₹ 2,39.66 lakh have not been intimated (August 2012).

### GRANT No. 005 - (Concld.)

	Head		Total grant	Actual expenditure (₹in lakh)	Excess + Saving -
	Other Administrative Service Purchase and Maintenance o Transport	-			
(02)	Collection of Vehicles				
	0	23,37.97			
	S	98.00	21,57.41	21,57.96	+ 0.55
	R	- 2,78.56			

Provision of  $\stackrel{?}{\stackrel{?}{?}}$  98.00 lakh was obtained in March 2012 through second supplementary grant to meet expenditure on (i) payment of increased dearness allowance and arrear of bonus and (ii) running and maintenance of office vehicles was unnecessary in view of the anticipated saving of  $\stackrel{?}{\stackrel{?}{?}}$  2,78.56 lakh under the head.

Reasons for the anticipated saving of ₹ 2,78.56 lakh have not been intimated (August 2012).

115. Guest Houses, Government

Hostels etc.

(03) Circuit House

Reasons for the anticipated saving of ₹ 2,10.45 lakh have not been intimated (August 2012).

115. Guest Houses, Government

Hostels etc.

(06) Chanakyapuri Guest House, New Delhi

Reasons for the anticipated saving of ₹ 55.64 lakh have not been intimated (August 2012).

4. Saving mentioned in note (3) above was offset by excess expenditure, which occurred mainly under the following head:-

	Head		Total grant	Actual expenditure (₹in lakh)	Excess + Saving -
2070.	Other Administrative Services				
115.	Guest Houses, Government				
	Hostels etc.				
(01)	Expenses on State Guests				
	0	1,50.00			
			2,39.61	2,39.40	- 0.21
	R	89.61			

Reasons for providing additional funds of ₹ 89.61 lakh through re-appropriation on 31 March 2012 have not been intimated (August 2012).

### GRANT No. 006 - ADMINISTRATION OF JUSTICE

Major head: Revenue - 2014. Administration of Justice

		Total grant or appropriation	Actual expenditure ( <i>₹in thousand</i> )	Excess + Saving -
Revenue				
Voted				
Original	3,62,39,38	3,98,43,45	3,63,63,99	- 34,79,46
Supplementary	36,04,07	-,,,	. , .	- 1,12,11
Amount surrendered during the year (31 March 2012)				33,33,80
Charged				
Original	49,90,68	51,56,12	48,29,66	- 3,26,46
Supplementary	1,65,44	, ,	, ,	, ,
Amount surrendered during the year (31 March 2012)				3,25,65

### Notes and comments:

### Revenue

#### Voted

- 1. In view of final saving of ₹ 34,79.46 lakh, provision of ₹ 36,04.07 lakh obtained in March 2012 through second supplementary grant to meet expenditure on payment of dearness allowance at increased rate, bonus, arrear and implementation of recommendations of XIII Finance Commission was excessive.
- 2. Out of final saving of ₹ 34,79.46 lakh, a sum of ₹ 1,45.66 lakh remained unsurrendered.
- 3. Saving occurred mainly under the following heads :-

	Head		Total grant	Actual expenditure ( <i>₹in lakh</i> )	Excess + Saving -
2014. 105. (01)	Administration of Justice Civil and Session Courts District and Additional District Courts	ict Judges			
	O S R	88,72.65 13,80.00 - 2,47.30	1,00,05.35	99,59.45	- 45.90
105. (02)	Civil and Session Courts Civil and Additional Civil Ju Chief Judicial Magistrates' C	•			
	O S R	57,85.28 9,00.00 - 1,80.44	65,04.84	64,73.90	- 30.94
105. (03)	Civil and Session Courts Muncif and Judicial Magistr	ates Courts			
	O S R	95,70.48 44.40 - 4,64.24	91,50.64	91,04.87	- 45.77

Second supplementary grant of ₹ 23,24.40 lakh under the above three heads was obtained in March 2012 to meet expenditure on payment of arrears, bonus and dearness allowance at increased rate was excessive in view of the anticipated saving and final saving under the above heads.

An anticipated saving of ₹ 8,91.98 lakh under the above three heads was attributed to some posts remaining vacant and non-payment of pay fixation of employees as recommended by Shetty Commission.

Reasons for the final saving of ₹ 1,22.61 lakh under the above three heads have not been intimated (August 2012).

	Head		Total grant	Actual expenditure (₹in lakh)	Excess + Saving -
2014.	Administration of Justice				
105.	Civil and Session Courts				
(09)	Special Courts for Scheduled G	Castes			
	and Scheduled Tribes (Atrocity	y			
	Eradication)				
	O	7,78.64	7,12.14	7,11.33	- 0.81
	R	- 66.50	·	·	

An anticipated saving of ₹ 66.50 lakh was attributed to some posts remaining vacant and non-payment of pay fixation of employees as recommended by the Shetty Commission.

- 105. Civil and Session Courts
- (13) Establishment of new courts under the recommendations of XI Finance

Commission

- (17) Village Court

An anticipated saving of ₹ 11,19.80 lakh under the above two heads was attributed to some posts remaining vacant and non-payment of pay fixation of employees as recommended by the Shetty Commission.

Reasons for the final saving of ₹ 4.63 lakh under head "105 (13)" have not been intimated (August 2012).

- 105. Civil and Session Courts
- (18) Various schemes under the recommendations of XIII Finance Commission
- [01] Morning-Evening Courts

O	0.02		
S	2,10.77	 	
R	- 2,10.79		

Provision of ₹ 2,10.77 lakh was obtained in March 2012 through second supplementary grant for implementation of recommendations of XIII Finance Commission but due to policy matter, the scheme of Morning-Evening Court could not be materialised which resulted in entire provision of ₹ 2,10.79 lakh was surrendered on 31 March 2012.

	Head		Total grant	Actual expenditure <i>(₹in lakh)</i>	Excess + Saving -
2014.	Administration of Justice				
105.	Civil and Session Courts				
(18)	Various schemes under				
	recommendations of XIII F	inance			
	Commission				
[02]	Lok Adalat				
	0	0.01			
	S	1,85.98	14.85	14.42	- 0.43
	R	- 1,71.14			

Provision of ₹ 1,85.98 lakh was obtained in March 2012 through second supplementary grant for implementation of recommendations of XIII Finance Commission but due to late receipt of sanction for expenditure and 172 posts remaining vacant against the 230 sanctioned posts, the entire provision could not be fully utilised resulting in an anticipated saving of ₹ 1,71.14 lakh under the head.

- 105. Civil and Session Courts
- (18) Various schemes under recommendations of XIII Finance Commission
- [03] Legal Assistance

O 0.01 S 3,30.08 R 9.22 9.08 - 0.14

Provision of  $\stackrel{?}{\stackrel{?}{?}}$  3,30.08 lakh was obtained in March 2012 through second supplementary grant for implementation of recommendations of XIII Finance Commission but due to late receipt of sanction for expenditure and non-receipt of sanction for honorarium to advocates at proposed increased rate during the year for their Legal Assistance, the entire provision could not be fully utilised resulting in an anticipated saving of  $\stackrel{?}{\stackrel{?}{?}}$  3,20.87 lakh under the head.

- 105. Civil and Session Courts
- (18) Various schemes under recommendations of XIII Finance Commission
- [07] District Alternative Dispute Redressal Centre (ADR)-Training to Mediators

O 0.01 S 4,58.00 R -4.11.49 46.52 46.23 -0.29

Provision of  $\stackrel{?}{\stackrel{?}{?}}$  4,58.00 lakh was obtained in March 2012 through second supplementary grant for implementation of recommendations of XIII Finance Commission but due to late receipt of sanction for expenditure and less number of trainers M.C.P.C. for mediation training available by the Supreme Court, New Delhi, the entire provision could not be fully utilised resulting in an anticipated saving of  $\stackrel{?}{\stackrel{?}{?}}$  4,11.49 lakh under the head.

- 114. Legal Advisers and Counsels
- (02) Through the Home Department
- [01] Prosecution Staff



An anticipated saving of ₹ 1,82.46 lakh was attributed to posts remaining vacant.

Reasons for the final saving of ₹ 13.03 lakh have not been intimated (August 2012).

### GRANT No. 006 - (Concld.)

4. Saving mentioned in note (3) above was offset by excess expenditure, which occurred mainly under the following head:-

	Head		Total grant	Actual expenditure (₹in lakh)	Excess + Saving -
2014.	Administration of Justice				
105.	Civil and Session Courts				
(18)	Various schemes under				
	recommendations of XIII Fina	nce			
	Commission				
[06]	Court Managers				
	O	0.03	1,29.37	1,28.59	- 0.78
	R	1,29.34			

Additional funds of ₹ 1,29.34 lakh were provided through re-appropriation on 31 March 2012 for implementation of recommendations of XIII Finance Commission.

### Charged

- 1. Supplementary appropriation of ₹ 1,65.44 lakh obtained in March 2012 mainly for implementation of recommendations of XIII Finance Commission was unnecessary as the actual expenditure was even less than the original budget estimates.
- 2. Saving occurred mainly under the following head:-

	Head		Total appropriation	Actual expenditure (₹in lakh)	Excess + Saving -
102.	Administration of Justice High Courts High Court Administration				
	0	49,90.61	46,39.20	46,38.43	- 0.77
	R	- 3,51.41	13,331.20	12,23,10	0,,,

An anticipated saving of  $\mathbf{7}$  3,51.41 lakh was attributed mainly to posts of Hon'ble Judges remaining vacant.

#### **GRANT No. 007 - ELECTIONS**

Major heads: Revenue - 2015. Elections and

2515. Other Rural Development

**Programmes** 

		Total grant or appropriation	Actual expenditure ( <i>₹in thousand</i> )	Excess + Saving -
Revenue				
Voted				
Original	33,84,95	37,81,93	36,68,84	- 1,13,09
Supplementary	3,96,98	, ,	, ,	, ,
Amount surrendered during the year (31 March 2012)				94,13
Charged				
Original	2	2		- 2
Supplementary				
Amount surrendered during the year (31 March 2012)				2

#### Notes and comments:

#### Revenue

#### Voted

- 1. In view of final saving of ₹ 1,13.09 lakh, a sum of ₹ 3,96.98 lakh obtained in March 2012 through second supplementary grant mainly to meet expenditure on payment of increased honorarium to block level officers by the Election Commission and payment of outstanding liabilities of voter photo identity card was excessive.
- 2. Out of final saving of ₹ 1,13.09 lakh, a sum of ₹ 18.96 lakh remained unsurrendered.
- 3. Saving occurred mainly under the following head:-

Head		Total grant	Actual expenditure (₹in lakh)	Excess + Saving -
Elections Electoral Officers				
0	14,49.30	12,63.70	12,70.30	+ 6.60
R	- 1,85.60			

An anticipated saving of ₹ 1,85.60 lakh was attributed mainly to 59 posts remaining vacant against the 486 sanctioned posts.

Reasons for the final excess of ₹ 6.60 lakh have not been intimated (August 2012).

## GRANT No. 007 - (Concld.)

4. Saving mentioned in note (3) above was offset by excess expenditure, which occurred mainly under the following head:-

	Head		Total grant	Actual expenditure (₹in lakh)	Excess + Saving -
800. (01)	Other Rural Development Progr Other expenditure Expenditure on Panchayat Electi General Election				
	O R	50.00 57.61	1,07.61	86.05	- 21.56

Reasons for providing additional funds of  $\stackrel{?}{\stackrel{\checkmark}}$  57.61 lakh through re-appropriation on 31 March 2012 have not been intimated (August 2012).

Final saving of ₹ 21.56 lakh was due to deposit of unspent amount of previous year.

### **GRANT No. 008 - REVENUE**

Major heads: Revenue - 2029. Land Revenue and

2052. Secretariat-General Services

		Total grant or appropriation	Actual expenditure ( <i>₹in thousand</i> )	Excess + Saving -
Revenue				
Voted				
Original	5,75,70,04	5,75,70,04	4,38,39,05	- 1,37,30,99
Supplementary		, , ,	, , ,	, , ,
Amount surrendered during the year (31 March 2012)				1,35,44,87
Charged				
Original	3	96	38	- 58
Supplementary	93			
Amount surrendered during the year (31 March 2012)				58

### Notes and comments:

#### Revenue

### Voted

- 1. Out of final saving of ₹ 1,37,30.99 lakh, a sum of ₹ 1,86.12 lakh remained unsurrendered.
- 2. Saving occurred mainly under the following heads :-

	Head		Total grant	Actual expenditure (₹in lakh)	Excess + Saving -
	Land Revenue Survey and Settlement District Staff	Operations			
	O R	56,97.58	50,57.38	50,54.91	- 2.47
102	An anticipated saving o	f ₹ 6,40.20 lakh was	attributed mainly to so	me posts remaining v	acant.
(02)	Land Records District expenditure				
	O	3,99,31.43	3,49,99.35	3,48,33.44	- 1,65.91
	R	- 49,32.08			

An anticipated saving of ₹ 49,32.08 lakh was attributed mainly to 2973 posts remaining vacant against 14631 sanctioned posts under various cadres.

Final saving of ₹ 1,65.91 lakh was due to non-receipt of complete report on expenditure till last day of financial year from some subordinate offices.

### GRANT No. 008 - (Concld.)

	Head		Total grant	Actual expenditure ( <i>₹in lakh</i> )	Excess + Saving -
2029.	Land Revenue				
103.	Land Records				
(04)	Land Record Improvement	nt Scheme			
	(through the agency of La	and Settlement			
	Commissioner)				
[02]	Modernisation of Land So	ettlement			
	Department (50:50)				
	0	70,06.90			
	·	. 5,55.70	1,44.00	1,44.00	
	R	- 68,62.90	,	,	

An anticipated saving of ₹ 68,62.90 lakh was attributed to non-starting of the survey work under *National Land Records Modernisation Programme* in the absence of policy decision and necessary sanctions at State level.

- 103. Land Records
- (07) Computerisation of Land Record under Pilot Project

An anticipated saving of ₹ 12,72.37 lakh was attributed mainly to (i) non-utilisation of entire provision by the Public Works Department in four district offices (Bhilwara, Barmer, Jodhpur and Tonk) under *National Land Records Modernisation Programme* and (ii) no expenditure incurred by the Stamp and Registration Department for computerisation of Sub-Registrar Offices in Bhilwara, Barmer, Jodhpur and Tonk districts.

Reasons for the final saving of ₹ 24.03 lakh have not been intimated (August 2012).

- 2052. Secretariat-General Services
- 099. Board of Revenue
- (02) Revenue Appellate Officer

An anticipated saving of ₹ 63.94 lakh was attributed mainly to 38 posts remaining vacant against 132 sanctioned posts of officers/ officials of various cadres posted in 14 Revenue Appellate Tribunal Offices/ Courts established under 14 Districts.

3. Saving mentioned in note (2) above was offset by excess expenditure, which occurred mainly under the following head:-

	Head		Total grant	Actual expenditure (₹in lakh)	Excess + Saving -
099.	Secretariat- General Services Board of Revenue Board and their establishment				
	O R	15,51.85 2,30.27	17,82.12	17,92.82	+ 10.70

Additional funds of ₹ 2,30.27 lakh were provided through re-appropriation on 31 March 2012 to meet expenditure on direct appointment of Patwar Competitive examination organised by Revenue Board.

Final excess of ₹ 10.70 lakh was due to non-receipt of information of expenditure for purchase of generator sets from Public Works Department, Ajmer

### **GRANT No. 009 - FOREST**

Major heads: Revenue - 2406. Forestry and Wild Life

Capital - 4406. Capital Outlay on Forestry and

Wild Life

		Total grant or appropriation	Actual expenditure (₹in thousand)	Excess + Saving -
Revenue				
Voted				
Original	5,65,54,32	5,65,54,41	4,30,84,36	- 1,34,70,05
Supplementary	9	3,03,34,41	4,50,04,50	1,54,70,05
Amount surrendered during the year (31 March 2012)				1,33,22,02
Charged				
Original	10,00			
Supplementary	11,00	21,00	16,55	- 4,45
Amount surrendered during the year (31 March 2012)				3,77
Capital				
Voted				
Original	59,81,47	82,13,16	61,90,61	- 20,22,55
Supplementary	22,31,69	02,10,10	01,70,01	20,22,00
Amount surrendered during the year (31 March 2012)				20,13,37

### Notes and comments:

### Revenue

#### Voted

- 1. Out of final saving of ₹ 1,34,70.05 lakh, a sum of ₹ 1,48.03 lakh remained unsurrendered.
- 2. Saving occurred mainly under the following heads:-

	Head		Total grant	Actual expenditure ( <i>₹in lakh</i> )	Excess + Saving -
01.	Forestry and Wild Life Forestry Direction and Administration General Direction				
(01)	O R	17,72.69	16,99.22	16,90.55	- 8.67

Total saving of ₹ 82.14 lakh ( ₹ 73.47 lakh and ₹ 8.67 lakh) was attributed mainly to posts remaining vacant.

	Head		Total grant	Actual expenditure ( <i>₹in lakh</i> )	Excess + Saving -
2406.	Forestry and Wild Life				
01.	Forestry				
001.	Direction and Administration	on			
(02)	Subordinate and trained sta	ff			
	0	3,01,54.55			
		, ,	2,84,68.92	2,84,19.93	- 48.99
	R	- 16,85.63			

An anticipated saving of ₹ 16,85.63 lakh was attributed mainly to (i) posts remaining vacant, (ii) retirement of work charge employees in department and non-payment of arrear amount and (iii) non-hiring of vehicles by the subordinate offices because of purchase of new vehicles.

Final saving of ₹ 48.99 lakh was due to posts remaining vacant, retirement of work charge employees and non-payment of arrears.

- 01. Forestry
- 101. Forest Conservation, Development and Regeneration
- (10) Conservation of Bio-diversity (Forest Conservation and Ecological Tourism)

Provision of ₹ 3,12.90 lakh was estimated for (i) bio-diversity conservation, (ii) distribution of Kailash Sankhala/ Amrita Devi awards, other district and state level awards and (iii) maintenance of website. However, there was an anticipated saving of ₹ 79.31 lakh under the head.

Reasons for the anticipated saving of ₹ 79.31 lakh have not been intimated (August 2012).

- 01. Forestry
- 101. Forest Conservation, Development and Regeneration
- (12) Fuel and Charcoal Trade Scheme

Reasons for the anticipated saving of ₹ 1,07.31 lakh have not been intimated (August 2012).

- 01. Forestry
- 101. Forest Conservation, Development and Regeneration
- (17) Conservation of forestry under the recommendations of XIII Finance Commission

Reasons for the anticipated saving of ₹ 54.97 lakh have not been intimated (August 2012).

	Head		Total grant	Actual expenditure ( <i>₹in lakh</i> )	Excess + Saving -
2406.	Forestry and Wild Life				
01.	Forestry				
102.	Social and Farm Forestry				
(25)	External assistance received for				
	Rajasthan Forestry and Bio-diversi	ty			
	Project Phase-II				
	O 10,07	7.74			
	S	0.02	4,50.75	4,50.75	

Reasons for the anticipated saving of ₹ 5,57.01 lakh have not been intimated (August 2012).

- 5,57.01

- 02. Environmental Forestry and Wild Life
- 110. Wild Life Preservation

R

(01) Tiger Project, Ranthambhore

Provision of ₹ 1,05,63.00 lakh was estimated for the development, maintenance, improvement and protection of habitat and relocation of the families in sanctuary areas.

An anticipated saving of  $\ge$  84,52.78 lakh was attributed to non-receipt of funds from the Government of India for relocation of the families in sanctuary areas.

Reasons for the final saving of ₹ 5.12 lakh have not been intimated (August 2012).

- 02. Environmental Forestry and Wild Life
- 110. Wild Life Preservation
- (02) Tiger Project, Sariska

Provision of  $\stackrel{?}{\underset{?}{?}}$  32,90.00 lakh was estimated for the development, maintenance, improvement and protection of habitat and relocation of the families in sanctuary areas.

An anticipated saving of  $\stackrel{?}{\stackrel{?}{\sim}}$  16,80.50 lakh was due to non-receipt of funds from the Government of India for relocation of the families in sanctuary areas.

- 02. Environmental Forestry and Wild Life
- 110. Wild Life Preservation
- (03) Maintenance of Forest Areas

An anticipated saving of ₹ 5,46.65 lakh was attributed mainly to (i) 108 sanctioned posts remaining vacant in subordinate offices, (ii) retirement of work charge employees in department and non-payment of arrear amount and (iii) less receipt of funds from the Government of India.

Final saving of ₹ 26.38 lakh was due to posts remaining vacant.

- 02. Environmental Forestry and Wild Life
- 110. Wild Life Preservation
- (04) Development of Ghana Bird Sanctuary

An anticipated saving of ₹ 88.89 lakh was attributed to less receipt of funds from the Government of India.

	Head		Total grant	Actual expenditure ( <i>₹in lakh</i> )	Excess + Saving -
2406.	Forestry and Wild Life				
02.	Environmental Forestry and V	Vild Life			
110.	Wild Life Preservation				
(05)	Development of National Des	ert Park			
	0	90.00			
			30.08	30.06	- 0.02
	R	- 59.92			

Provision of  $\ref{thm}$  90.00 lakh was estimated to develop and maintain the National Desert Park. However, due to less receipt of funds from the Government of India, there was an anticipated saving of  $\ref{thm}$  59.92 lakh under the head.

- 02. Environmental Forestry and Wild Life
- 112. Public Gardens
- (01) Through the Public Works Department

O	14,07.73			
S	0.01	13,22.65	13,25.18	+ 2.53
R	- 85.09			

Reasons for the anticipated saving of ₹ 85.09 lakh have not been intimated (August 2012).

3. Saving mentioned in note (2) above was offset by excess expenditure, which occurred mainly under the following head: -

	Head		Total grant	Actual expenditure ( <i>₹in lakh</i> )	Excess + Saving -
2406.	Forestry and Wild Life				
	Forestry				
196.	Assistance to Zila Parishads	/ District			
	level Panchayats				
(01)	Subordinate and trained staff	f			
[01]	Establishment				
	0	15,00.00	17.00.00	16 42 92	<i>57</i> 10
	R	2,00.00	17,00.00	16,42.82	- 57.18

Additional funds of ₹ 2,00.00 lakh were provided through re-appropriation on 31 March 2012 for payment of pay and allowances on revised pay scales recommended by Sixth Pay Commission and payment of arrears to forest personnel's working in Panchayat Samitis and Zila Parishads.

Final saving of ₹ 57.18 lakh was due to non-transfer of funds in the Personal Deposit Account of Zila Parishads Bundi, Sawai-madhopur and Sirohi.

### Capital

#### Voted

- 1. In view of final saving of ₹ 20,22.55 lakh, provision of ₹ 22,31.69 lakh obtained in March 2012 through second supplementary grant was excessive.
- 2. Persistent savings were noticed during the years 2007-08, 2008-09, 2009-10, 2010-11 and 2011-12 to the extent of ₹ 1,03.37 lakh, ₹ 35,16.69 lakh, ₹ 59,29.99 lakh, ₹ 49,43.55 lakh and ₹ 20,22.55 lakh respectively ranging from 4.02 *percent* to 68.01 *percent* of the total budget under the Grant. The reasons for the persistent savings over these years were stated to be the less receipt of funds from the Government of India and reduction in annual plan outlay.

3. Saving occurred mainly under the following heads:-

	Head		Total grant	Actual expenditure (₹in lakh)	Excess + Saving -
4406.	Capital Outlay on Forestry as	nd			
	Wild Life				
01.	Forestry				
070.	Communication and Building	5			
(02)	Through the Principal Chief				
	Conservator of Forest, Fores	t			
	Department				
	O	10,25.00	3,04.91	3,04.90	- 0.01
	R	- 7,20.09	•	•	

Provision of  $\ge$  10,25.00 lakh was estimated for construction of office building at Jaipur and maintenance of Van Bhawan. However, there was an anticipated saving of  $\ge$  7,20.09 lakh under the head, reasons for which have not been intimated (August 2012).

- 01. Forestry
- 102. Social and Farm Forestry
- (08) Conservation and development of Sambhar moisture land

Provision of ₹ 1,32.03 lakh was estimated to reduce silting of lake and to increase life span of wetland. However, due to less receipt of funds from the Government of India, an anticipated saving of ₹ 69.77 lakh was surrendered on 31 March 2012.

- 02. Environmental Forestry and Wild Life
- 110. Wild Life
- (04) Development of Kevla Dev National Park

0	22,89.21			
S	2,33.92	13,35.21	13,35.21	
R	- 11.87.92			

Provision of ₹ 22,89.21 lakh was estimated for construction of Goverdhan Drain for water supply to Kevla Dev National Park. Further, a sum of ₹ 2,33.92 lakh obtained in March 2012 through second supplementary grant for water supply to Kevla Dev National Park was unnecessary keeping in view of anticipated saving under the head.

Reasons for the anticipated saving of ₹ 11,87.92 lakh have not been intimated (August 2012).

- 02. Environmental Forestry and Wild Life
- 110. Wild Life
- (05) Water Harvesting Project financed by NABARD

Provision of  $\ref{10,16.51}$  lakh was estimated for construction of water harvesting structures to supply the water in sanctuary areas of Kevla Dev, Sariska and Sawai Man Singh. However, due to less execution of works by Water Resources Department, a provision of  $\ref{1,01.64}$  lakh was surrendered on 31 March 2012.

Reasons for the final saving of ₹ 8.01 lakh have not been intimated (August 2012).

	Head		Total grant	Actual expenditure (₹in lakh)	Excess + Saving -
4406.	Capital Outlay on Forestry and				
	Wild Life				
02.	Environmental Forestry and W	ild Life			
110.	Wild Life				
(06)	Tiger Project, Ranthambhore				
	0	50.00			
	R	- 50.00		••	••

Entire provision of  $\ge$  50.00 lakh was surrendered on 31 March 2012 due to non-receipt of funds from the Government of India.

4. Saving mentioned in note (3) above was offset by excess expenditure, which occurred mainly under the following head: -

	Head		Total grant	Actual expenditure ( <i>₹in lakh</i> )	Excess + Saving -
4406.	Capital Outlay on Forestry an	d			
	Wild Life				
01.	Forestry				
101.	Forest Conservation, Develop	ment and			
	Regeneration				
(10)	Conservation of forestry unde	r			
	recommendations of XIII Fina	ance			
	Commission				
	0	3,40.76			
		,	4,55.17	4,54.31	- 0.86
	R	1,14.41	•	•	

Additional funds of ₹ 1,14.41 lakh were provided through re-appropriation on 31 March 2012 due to more conservation of forestry under the recommendations of XIII Finance Commission.

## GRANT No. 010 - MISCELLANEOUS GENERAL SERVICES

Major head: Revenue - 2075. Miscellaneous General Services

·		Total grant	Actual expenditure ( <i>₹in thousand</i> )	Excess + Saving -
Revenue				
Voted				
Original	47,06,61	1,58,54,50	1,58,02,97	- 51,53
Supplementary	1,11,47,89	1,50,51,50	1,00,02,97	51,55
Amount surrendered during the year (31 March 2012)				51,56

### Note and comment:

### Revenue

### Voted

1. In view of final saving of ₹ 51.53 lakh, provision of ₹ 1,11,47.89 lakh obtained in March 2012 through second supplementary grant was excessive to that extent.

### GRANT No. 011 - MISCELLANEOUS SOCIAL SERVICES

Major heads: Revenue - 2250. Other Social Services,

3425. Other Scientific Research and

3435. Ecology and Environment

Capital - 4250. Capital Outlay on Other Social Services and

5425. Capital Outlay on Other Scientific and

**Environmental Research** 

		Environmentai	kesearcn	
		Total grant or appropriation	Actual expenditure ( <i>₹in thousand)</i>	Excess + Saving -
Revenue				
Voted				
Original	47,24,82	50.16.76	40.25.20	2.01.27
Supplementary	47,24,82 4,91,94	52,16,76	49,35,39	- 2,81,37
Amount surrendered during the year (31 March 2012)				2,53,08
Charged				
Original	3	3		- <i>3</i>
Supplementary		J		- 3
Amount surrendered during the year (31 March 2012)				3
Capital				
Voted				
Original	5,47,95	5 47 05	2 10 24	2 20 71
Supplementary		5,47,95	3,18,24	- 2,29,71
Amount surrendered during the year (31 March 2012)				2,30,95

#### Notes and comments:

#### Revenue

#### Voted

- 1. In view of final saving of ₹ 2,81.37 lakh, provision ₹ 4,91.86 lakh obtained in March 2012 through second supplementary grant, out of total supplementary grant of ₹ 4,91.94 lakh, for release the grant to establish the Science Club in compliance to declaration in budget speech was excessive.
- 2. Out of final saving of ₹ 2,81.37 lakh, a sum of ₹ 28.29 lakh remained unsurrendered.

3. Saving occurred mainly under the following heads:-

	Head		Total grant	Actual expenditure (₹in lakh)	Excess + Saving -
2250.	Other Social Services				
102.	Administration of Religious a	and			
	Charitable Endowment Acts				
(01)	Devasthan and Dharmpura				
	0	10,53.73			
		,	9,69.94	9,65.78	- 4.16
	R	- 83.79			

Reasons for the anticipated saving of  $\ge$  83.79 lakh and final saving of  $\ge$  4.16 lakh have not been intimated (August 2012).

- 3435. Ecology and Environment
  - 03. Environmental Research and Ecological

Regernation

102. Environmental Planning and

Co-ordination

(02) C. E. P. T.

Entire provision of  $\stackrel{?}{_{\sim}}$  1,00.02 lakh was surrendered (  $\stackrel{?}{_{\sim}}$  9.50 lakh) and re-appropriated to other heads (  $\stackrel{?}{_{\sim}}$  90.52 lakh) on 31 March 2012 due to non-receipt of funds from the Government of India which resulted in non-release of State share.

03. Environmental Research and Ecological

Regeneration

102. Environmental Planning and

Co-ordination

(03) National Lake Conservation Scheme

O	12,22.00			
S	0.02	6,18.87	6,00.00	- 18.87
R	- 6.03.15			

An anticipated saving of  $\stackrel{?}{\stackrel{?}{\sim}} 6,03.15$  lakh was attributed to less receipt of funds from the Government of India which resulted in less release of State share.

Reasons for the final saving of ₹ 18.87 lakh have not been intimated (August 2012).

03. Environmental Research and Ecological

Regeneration

102. Environmental Planning and

Co-ordination

(04) National River Conservation Scheme

0	10,00.00			
S	0.02	8,57.14	8,57.14	
R	- 1,42.88			

An anticipated saving of ₹ 1,42.88 lakh was attributed to less receipt of funds from the Government of India which resulted in less release of State share.

### GRANT No. 011 - (Concld.)

4. Saving mentioned in note (3) above was offset by excess expenditure, which occurred mainly under the following head: -

	Head		Total grant	Actual expenditure ( <i>₹in lakh</i> )	Excess + Saving -
01. 800.	Other Scientific Research Survey of India Other expenditure Science and Technology				
	O S R	10,84.47 4,91.86 6,83.81	22,60.14	22,54.72	- 5.42

Reasons for the final saving of ₹ 5.42 lakh have not been intimated (August 2012).

### Capital

#### Voted

1. Saving occurred mainly under the following head :-

	Head		Total grant	Actual expenditure ( <i>₹in lakh</i> )	Excess + Saving -
4250.	Capital Outlay on Other Soc	ial Services			
800.	Other expenditure				
(01)	Facilities to Pilgrims				
[01]	Through the Religious Town	<u>l</u>			
	Development Committee				
	0	5,00.00			
		,,,,,,,,,,,,,,,,,,,,,,,,,,,,,,,,,,,,,,,	2,97.79	2,99.03	+ 1.24
	R	- 2,02.21	·	•	

Reasons for the anticipated saving of ₹ 2,02.21 lakh have not been intimated (August 2012).

#### **GRANT No. 012 - OTHER TAXES**

Major heads: Revenue - 2030. Stamps and Registration,

2041. Taxes on Vehicles,

2045. Other Taxes and Duties on

Commodities and Services and

3055. Road Transport

		Total grant or appropriation	Actual expenditure (₹in thousand)	Excess + Saving -
Revenue				
Voted				
Original	1,49,63,60	1 60 60 91	1,49,21,70	11 40 11
Supplementary	11,06,21	1,60,69,81	1,49,21,70	- 11,48,11
Amount surrendered during the year (31 March 2012)				4,71,02
Charged				
Original	4		10.04	. 10 74
Supplementary	2,28	2,32	12,86 (exces	+ 10,54 ss ₹10,53,850)
Amount surrendered during				

## Notes and comments:

#### Revenue

the year

#### Voted

- 1. Supplementary grant of ₹ 11,06.21 lakh obtained in August 2011 (₹ 0.08 lakh) and March 2012 (₹ 11,06.13 lakh) was unnecessary as the actual expenditure was even less than the original budget estimates.
- 2. Out of final saving of ₹ 11,48.11 lakh, a sum of ₹ 6,77.09 lakh remained unsurrendered.
- 3. Saving occurred mainly under the following heads:-

	Head		Total grant	Actual expenditure ( <i>₹in lakh</i> )	Excess + Saving -
02.	Stamps and Registration Stamps- Non Judicial Cost of Stamps				
	O R	11,00.00	9,17.92	9,17.92	

Provision of ₹ 1,82.08 lakh was re-appropriated to other heads on 31 March 2012 due to less receipt of bills for payment of printing of stamps from Central Press, Nasik than estimated.

02. Stamps- Non Judicial

102. Expenses on Sale of Stamps

	1			
O	5,00.00			
S	9,00.00	13,00.00	12,93.36	- 6.64
R	- 1,00.00			

Supplementary grant of  $\gtrless$  9,00.00 lakh was obtained in March 2012 for payment of commission on purchase of Non-Judicial Stamps to vendors. However, due to less purchase of Non-Judicial Stamps by the vendors, the anticipated saving of  $\gtrless$  1,00.00 lakh was re-appropriated to other heads on 31 March 2012.

Reasons for the final saving of ₹ 6.64 lakh have not been intimated (August 2012).

	Head		Total grant	Actual expenditure ( <i>₹in lakh</i> )	Excess + Saving -
2030.	Stamps and Registration				
03.	Registration				
001.	Direction and Administration				
(02)	District Organisation				
	О	15,35.61	14,72.69	14,72.16	- 0.53
	R	- 62.92	,	,	

An anticipated saving of ₹ 62.92 lakh was attributed mainly to posts remaining vacant and non-payment of increased dearness allowance.

- 2041. Taxes on Vehicles
- 102. Inspection of Motor Vehicles
- (01) Add- Share of expenditure transferred from 101- Collection Charges

Reasons for entire provision of ₹ 7,88.68 lakh remaining unutilised have not been intimated (August 2012).

2045. Other Taxes and Duties on

Commodities and Services

- 103. Collection Charges- Electricity Duty
- (02) Divisional Staff

An anticipated saving of  $\stackrel{?}{\underset{?}{?}}$  1,03.95 lakh was attributed mainly to posts of Electric Inspectors, Assistants/ Junior Electric Inspectors and other staff, remaining vacant

- 103. Collection Charges- Electricity Duty
- (03) Proportionate Expenditure of joint establishment transferred from Major Head 2040-Sales Tax

Provision of ₹ 1,25.36 lakh was re-appropriated to other heads on 31 March 2012 due to less expenditure on joint establishment which resulted in less adjustment of proportionate expenditure.

- 3055 Road Transport
- 800. Other expenditure
- (05) Reimbursement of difference amount of

VAT on Diesel

Provision of  $\ref{thmodel}$  6,50.00 lakh was re-appropriated to other heads on 31 March 2012 due to less reimbursement claims of difference amount of VAT on Diesel received from Rajasthan State Road Transport Corporation.

	Head		Total grant	Actual expenditure ( <i>₹in lakh</i> )	Excess + Saving -
3055	Road Transport				
800.	Other expenditure				
(08)	Road Safety Fund				
[01]	Through the Transport Depart	ment			
	S	50.08			
	R	- 50.08	••		••

Provision of ₹ 50.08 lakh was obtained in March 2012 through second supplementary grant for Road Safety Fund but due to non-utilisation of amount, the entire provision was surrendered on 31 March 2012.

4. Saving mentioned in note (3) above was offset by excess expenditure which occurred mainly under the following heads: -

	Head		Total grant	Actual expenditure ( <i>₹in lakh</i> )	Excess + Saving -
01.	Stamps and Registration Stamps- Judicial Cost of Stamps				
	0	1,00.00	2,50.21	2,50.21	
R	R	1,50.21	2,30.21	2,30.21	••

Additional funds of ₹ 1,50.21 lakh were provided through re-appropriation on 31 March 2012 due to payment of pending bills of stamps printed from Central Press, Nasik

- 03. Registration
- 001. Direction and Administration
- (01) Superintendence

Additional funds of ₹ 1,74.41 lakh were provided through re-appropriation on 31 March 2012 for payment of incentives on collection of more revenue against target fixed for 2010-11.

- 2041. Taxes on Vehicles
- 101. Collection Charges
- (01) Regional Transport Officer

Reasons for the final excess of ₹ 1,21.26 lakh have not been intimated (August 2012).

- 3055 Road Transport
- 800. Other expenditure
- (01) Grants-in-aid for the reimbursement of amount of free/ concessional travels in buses of RSRTC

O	25,00.00			
S	1,56.05	31,00.00	31,00.00	
R	4,43.95			

Supplementary grant of  $\gtrless$  1,56.05 lakh was obtained in March 2012 for reimbursement of amount of free/ concessional travels in buses of RSRTC. Further, funds were increased by  $\gtrless$  4,43.95 lakh through re-appropriation on 31 March 2012 due to release of more grants.

## GRANT No. 012 - (Concld.)

	Head		Total grant	Actual expenditure ( <i>₹in lakh</i> )	Excess + Saving -
3055	Road Transport				
800.	Other expenditure				
(06)	Assistance to Rajasthan State	Road			
	Transport Corporation for				
	establishment of Depot				
	0	0.01			
			2,00.00	2,00.00	
	R	1,99.99			

Additional funds of ₹ 1,99.99 lakh were provided through re-appropriation on 31 March 2012 for Assistance to Rajasthan State Road Transport Corporation for establishment of Depot.

### Charged

1. The expenditure exceeded the appropriation by ₹ 10,53,850 which requires regularisation. The excess occurred under the head "2041-001 (01) Commissioner, Transport (Provision:₹ 0.44 lakh; Expenditure: ₹ 10.98 lakh).

### **GRANT No. 013 - EXCISE**

Major heads: Revenue - 2039. State Excise

Capital - 5465. Investment in General Financial and

**Trading Institutions** 

		Total grant or appropriation	Actual expenditure (₹in thousand)	Excess + Saving -
Revenue				
Voted				
Original	1,21,84,12			
Supplementary		1,21,84,12	86,21,09	- 35,63,03
Amount surrendered during the year (31 March 2012)				35,57,03
Charged				
Original	1			
Supplementary	67	68	68	
Amount surrendered during the year				
Capital				
Voted				
Original	2	2		- 2
Supplementary		2	••	2
Amount surrendered during the year (31 March 2012)				2
Note and comment:				

#### Note and commen

#### Revenue

### Voted

1. Saving occurred mainly under the following heads :-

	Head		Total grant	Actual expenditure (₹in lakh)	Excess + Saving -
	State Excise Direction and Administration Head Office				
	O R	12,30.73 - 4,34.04	7,96.69	7,96.10	- 0.59
001. (02)	Direction and Administration Preventive Force				
	0	56,74.60	47,03.77	47,00.91	- 2.86
	R	- 9,70.83	,	•	

Reasons for the anticipated saving of  $\ge$  14,04.87 lakh under the above two heads have not been intimated (August 2012).

# GRANT No. 013 - (Concld.)

	Head		Total grant	Actual expenditure (₹in lakh)	Excess + Saving -
800.	State Excise Other expenditure Navjeevan Yojana				
	0	25,00.00	3,29.82	3,29.84	+ 0.02
	R	- 21,70.18			

Reasons for the anticipated saving of ₹ 21,70.18 lakh have not been intimated (August 2012).

#### **GRANT No. 014 - SALES TAX**

Major head: Revenue - 2040. Taxes on Sales, Trade etc.

		Total grant or appropriation	Actual expenditure (₹in thousand)	Excess + Saving -
Revenue				
Voted				
Original	2,35,01,57	4,89,54,63	4,76,28,39	- 13,26,24
Supplementary	2,54,53,06	1,22,2 1,22	.,,,	,,
Amount surrendered during the year (31 March 2012)				13,14,95
Charged				
Original	2	26	24	- 2
Supplementary	24			_
Amount surrendered during the year (31 March 2012)				1

#### Notes and comments:

#### Revenue

#### Voted

- 1. In view of final saving of ₹ 13,26.24 lakh, provision of ₹ 2,54,53.06 lakh obtained in March 2012 through second supplementary grant for payment of subsidy under Rajasthan Investment Promotion Policy was excessive.
- 2. Out of final saving of ₹ 13,26.24 lakh, a sum of ₹ 11.29 lakh remained unsurrendered.
- 3. Persistent savings were noticed during the years 2007-08, 2008-09, 2009-10, 2010-11 and 2011-12 to the extent of ₹ 18,38.07 lakh, ₹ 47,07.53 lakh, ₹ 13,94.89 lakh, ₹ 9,45.77 lakh and ₹ 13,26.24 lakh respectively ranging from 2.71 *percent* to 20.17 *percent* of the total budget under the Grant. One of the reason for the persistent savings over these years were stated to be due to posts remaining vacant.
- 4. Saving occurred mainly under the following heads:-

	Head		Total grant	Actual expenditure (₹in lakh)	Excess + Saving -
001.	Taxes on Sales, Trade etc. Direction and Administration Head Office	l .			
	0	23,57.64	21,35.23	21,32.03	- 3.20
	R	- 2,22.41	21,33.23	21,32.03	- 3.20

An anticipated saving of ₹ 2,22.41 lakh was attributed mainly to (i) no expenditure was incurred on procurement of hardware because of non-completion of procurement e-tender process, (ii) posts in internal investigating forces remaining vacant and (iii) non-drawl of arrears of increased dearness allowance and other arrears.

001. Direction and Administration

(02) Divisional Staff

0	15,17.32			
	,	13,01.67	13,00.87	- 0.80
R	- 2,15.65		·	

An anticipated saving of ₹ 2,15.65 lakh was attributed mainly to non-drawl of arrears of increased dearness allowance and other arrears.

### GRANT No. 014 - (Concld.)

	Head		Total grant	Actual expenditure ( <i>₹in lakh</i> )	Excess + Saving -
101.	Taxes on Sales, Trade etc. Collection Charges Other District Executive Sta	ff			
	O S R	91,38.85 0.01 - 7,98.69	83,40.17	83,34.97	- 5.20

An anticipated saving of ₹ 7,98.69 lakh was attributed mainly to posts remaining vacant.

Reasons for the final saving of ₹ 5.20 lakh have not been intimated (August 2012).

- 101. Collection Charges
- (04) Expenditure on collection of tax on contract basis

An anticipated saving of  $\ge$  5,46.70 lakh was attributed to withdrawal of all contracts from 1 January 2011 resulted in less expenditure on deduction of tax on contract and non-submission of claims by the contractors as per rules.

- 800. Other expenditure
- (02) Rajasthan Investment Promotion Policy
- [01] Wages/ Employment Grant

Provision of  $\stackrel{?}{\underset{?}{?}}$  85,28.60 lakh was obtained in March 2012 through second supplementary grant for release of more grants for wages/ employment grant under Rajasthan Investment Promotion Policy-2003. However, funds were diverted to Interest Grant which resulted in there was an anticipated saving of  $\stackrel{?}{\underset{?}{?}}$  43,69.03 lakh under the head.

5. Saving mentioned in note (4) above was offset by excess expenditure, which occurred mainly under the following head: -

	Head		Total grant	Actual expenditure ( <i>₹in lakh</i> )	Excess + Saving -	
2040.	Taxes on Sales, Trade etc.					
800.	O. Other expenditure					
(02)	Rajasthan Investment Pron	notion Policy				
[02]	Interest Grant					
	0	64,99.98				
	S	1,67,72.98	2,81,31.34	2,81,31.34		
	R	48,58.38				

Additional funds of  $\ge$  48,58.38 lakh were provided through re-appropriation on 31 March 2012 due to increase in interest grant.

#### GRANT No. 015 - PENSIONS AND OTHER RETIREMENT BENEFITS

Major head: Revenue - 2071. Pensions and Other Retirement Benefits

		Total grant or appropriation	Actual expenditure (₹in thousand)	Excess + Saving -
Revenue				
Voted				
Original	61,54,26,99	61,54,27,00	59,30,03,18	- 2,24,23,82
Supplementary	1	,, ,	,,,	_,_ :, ;,
Amount surrendered during the year (31 March 2012)				2,20,40,15
Charged				
Original	1,20,04	1,20,04		- 1,20,04
Supplementary		1,20,04	••	- 1,20,04
Amount surrendered during the year (31 March 2012)				1,20,04
37 / 7				

#### Notes and comments:

#### Revenue

#### Voted

- 1. Out of final saving of ₹ 2,24,23.82 lakh, a sum of ₹ 3,83.67 lakh remained unsurrendered.
- 2. Saving occurred mainly under the following heads :-

	Head		Total grant	Actual expenditure ( <i>₹in lakh</i> )	Excess + Saving -
2071.	Pensions and Other Retire	ment Benefits			
01.	Civil				
101.	Superannuation and Retire	ement			
	Allowances				
(01)	Pensions to State employe	es			
	0	36,00,00.00			
			32,94,24.00	32,81,57.57	- 12,66.43
	R	- 3,05,76.00			

Provision of  $\ge 3,05,76.00$  lakh was surrendered ( $\ge 1,98,26.07$  lakh) and re-appropriated to other heads ( $\ge 1,07,49.93$  lakh) on 31 March 2012 keeping in view of trend of monthly expenditure upto February 2012.

Final saving of ₹ 12,66.43 lakh due to non-submission of final expenditure report in time by Treasury Offices and incomplete classification in expenditure statement.

01. Civil

105. Family Pensions

Provision of ₹ 13,32.00 lakh was surrendered on 31 March 2012 keeping in view of trend of monthly expenditure upto February 2012.

Final excess of ₹ 97.92 lakh was due to non-submission of final expenditure report in time by Treasury Offices.

	Head		Total grant	Actual expenditure ( <i>₹in lakh</i> )	Excess + Saving -
110.	<ul> <li>2071 Pensions and Other Retirement Benefits</li> <li>01. Civil</li> <li>110. Pensions of Employees of Local Bodies</li> <li>(01) Pension to employees of Zila</li> <li>Parishads and Panchayat Samitis</li> </ul>				
	O R	60,00.00	51,73.00	50,18.34	- 1,54.66

Provision of ₹ 8,27.00 lakh was surrendered on 31 March 2012 keeping in view of trend of monthly expenditure upto February 2012.

Final saving of ₹ 1,54.66 lakh non-submission of final expenditure report in time by Treasury Offices.

3. Saving mentioned in note (2) above was offset by excess expenditure, which occurred mainly under the following head: -

	Head		Total grant	Actual expenditure ( <i>₹in lakh</i> )	Excess + Saving -
01.	<ul><li>1071. Pensions and Other Retirement Benefits</li><li>101. Civil</li><li>102. Commuted value of Pensions</li></ul>				
	O	4,77,00.00	4,91,07.00	4,92,02.56	+ 95.56
	R	14,07.00			

Additional funds of ₹ 14,07.00 lakh were provided through re-appropriation on 31 March 2012 keeping in view of increased trend of monthly expenditure upto February 2012.

Final excess of  $\stackrel{?}{\sim}$  95.56 lakh was due to increased payment of commuted value of pension after revision of pay scales of College Lecturers and Technical Education and non-reporting of the final expenditure in time by Treasuries.

- 01. Civil
- 104. Gratuities
- (01) Gratuity to State employees

Additional funds of ₹ 53,51.00 lakh were provided through re-appropriation on 31 March 2012 keeping in view of increased trend of monthly expenditure upto February 2012.

Final excess of  $\ge$  3,25.78 lakh was due to increased payment of commuted value of pension after revision of pay scales of College Lecturers and Technical Education and non-reporting of the final expenditure in time by Treasuries.

- 01. Civil
- 104. Gratuities
- (02) Subsistence grants to employees on account of death while on duty

Additional funds of ₹ 3,30.00 lakh were provided through re-appropriation on 31 March 2012 keeping in view the trend of expenditure upto the month of February 2012.

Final excess of ₹ 46.44 lakh was due to non-receipt/ late receipt of information of expenditure from departments.

## GRANT No. 015 - (Concld.)

	Head		Total grant	Actual expenditure ( <i>₹in lakh</i> )	Excess + Saving -
01.	Pensions and Other Retirem Civil Leave Encashment Benefits				
	O	3,85,00.00	4,20,44.00	4,25,35.83	+ 4,91.83
	R	35,44.00			

Additional funds of  $\stackrel{?}{\underset{?}{?}}$  35,44.00 lakh were provided through re-appropriation on 31 March 2012 keeping in view the increased trend of monthly expenditure upto the month February 2012 and payment of increased dearness relief.

Final excess of ₹ 4,91.83 lakh was due to non-receipt of information of expenditure in time from departments and late receipt of transfer entry from Command Area Offices.

### Charged

1. Saving occurred mainly under the following head:-

	Head		Total appropriation	Actual expenditure ( <i>₹in lakh</i> )	Excess + Saving -
01.	<ul> <li>2071. Pensions and Other Retirement Benefits</li> <li>01. Civil</li> <li>106. Pensionery charges in respect of High Court Judges</li> </ul>				
	O R	1,20.00 - 1,20.00			

Entire provision of  $\ge$  1,20.00 lakh was surrendered on 31 March 2012 due to non-retirement of High Court Judges during 2011-12.

### **GRANT No. 016 - POLICE**

Major heads: Revenue - 2055. Police and

2070. Other Administrative Services

Capital - 4055. Capital Outlay on Police

		Total grant or appropriation	Actual expenditure ( <i>₹in thousand</i> )	Excess + Saving -
Revenue				
Voted				
Original	22,13,82,35	23,77,70,11	23,11,66,86	- 66,03,25
Supplementary	1,63,87,76	25,77,70,11	23,11,00,00	00,02,22
Amount surrendered during the year (31 March 2012)				62,73,96
Charged				
Original	20,02	20.02	14.17	5.05
Supplementary		20,02	14,17	- 5,85
Amount surrendered during the year (31 March 2012)				5,85
Capital				
Voted				
Original	68,40,93	97,71,60	97,71,60	
Supplementary	29,30,67	37,71,00	7,,,1,00	••
Amount surrendered during the year				

#### Notes and comments:

#### Revenue

### Voted

- 1. In view of final saving of ₹ 66,03.25 lakh, provision of ₹ 1,63,87.75 lakh obtained in March 2012 through second supplementary grant, out of total supplementary grant of ₹ 1,63,87.76 lakh, was excessive.
- 2. Out of final saving of ₹ 66,03.25 lakh, a sum of ₹ 3,29.29 lakh remained unsurrendered.
- 3. Saving occurred mainly under the following heads:-

	Head		Total grant	Actual expenditure (₹in lakh)	Excess + Saving -
001.	Police Direction and Administration Superintendence				
	O R	19,22.56	18,40.35	18,40.31	- 0.04

An anticipated saving of  $\stackrel{?}{\stackrel{?}{\sim}}$  82.21 lakh was attributed mainly to non-payment of outstanding instalment of dearness allowance during the year.

	Head		Total grant	Actual expenditure ( <i>₹in lakh</i> )	Excess + Saving -
101.	Police Criminal Investigation and Anti Corruption Bureau	Vigilance			
	O S R	25,63.72 3,27.00 - 2,94.06	25,96.66	25,95.90	- 0.76

Provision of  $\ge 3,27.00$  lakh was obtained in March 2012 through second supplementary grant in anticipation of filling of the vacant posts. However, due to non-filling of the vacant posts during the year, there was an anticipated saving of  $\ge 2,94.06$  lakh under the head.

- 104. Special Police
- (01) Sepoy Unit

O	3,60,58.00			
S	14,00.00	3,66,46.31	3,66,45.63	- 0.68
R	- 8,11.69			

Provision of ₹ 14,00.00 lakh obtained in March 2012 through second supplementary grant for payment of increased dearness allowance and bonus was excessive in view of anticipated saving under the head.

Reasons for the anticipated saving of ₹ 8,11.69 lakh have not been intimated (August 2012).

- 109. District Police
- (01) General Police
- [01] General Police (Direction)

O	11,76,59.52			
S	34,28.80	11,88,30.19	11,85,35.50	- 2,94.69
R	- 22,58.13			

Provision of ₹ 34,28.80 lakh obtained in March 2012 through second supplementary grant was excessive in view of anticipated saving and final saving under the head.

An anticipated saving of ₹ 22,58.13 lakh was attributed to non-payment of outstanding instalment of dearness allowance during the year and non-supply of vehicles by the suppliers.

Reasons for the final saving of ₹ 2,94.69 lakh have not been intimated (August 2012).

- 109. District Police
- (10) Police Commissioner System
- [01] General Police

O	2,36,67.01			
S	42,51.49	2,75,18.03	2,75,17.87	- 0.16
R	- 4.00.47			

An anticipated saving of  $\stackrel{?}{\stackrel{?}{\sim}} 4,00.47$  lakh was attributed mainly to (i) non-payment of outstanding instalment of dearness allowance during the year, (ii) less receipt of roadways/ railway warrants and (iii) non-supply of vehicles by the suppliers.

- 109. District Police
- (10) Police Commissioner System
- [02] Traffic Police

0	27,54.00			
S	5,25.00	31,74.38	31,74.37	- 0.01
R	- 1,04.62			

An anticipated saving of ₹ 1,04.62 lakh was attributed mainly to posts of temporary cooks remaining vacant and less deputation of volunteers of home guards

	Head		Total grant	Actual expenditure (₹in lakh)	Excess + Saving -
114.	Police Wireless and Computers Wireless (Special Police)				
	0	37,77.00	36,86.63	36,83.42	- 3.21
	R	- 90.37	20,00.05	20,02.12	3.21

An anticipated saving of ₹ 90.37 lakh was attributed mainly to non-payment of outstanding instalment of dearness allowance during the year.

- 115. Modernisation of Police Force
- (02) Modernisation of Criminal Branch

0	0.01			
S	3,44.09	1,42.85	1,42.85	
R	- 2,01.25			

Provision of ₹ 3,44.09 lakh obtained in March 2012 through second supplementary grant in anticipation of funds received from the Government of India was excessive in view of the anticipated saving under the head.

Provision of ₹ 2,01.25 lakh was surrendered on 31 March 2012 due to non-supply of material by contractors in time.

- 115. Modernisation of Police Force
- (04) Modernisation of General Police

Provision of ₹ 45,85.45 lakh obtained in March 2012 through second supplementary grant in anticipation of funds received from the Government of India for modernisation of Police Force was excessive in view of the anticipated saving under the head.

An anticipated saving of ₹ 19,49.01 lakh was attributed mainly to non-supply of material by contractors in time.

- 115. Modernisation of Police Force
- (05) Modernisation of General Police (Wireless)

Provision of ₹ 1,72.80 lakh obtained in March 2012 through second supplementary grant in anticipation of funds received from the Government of India was excessive in view of the anticipated saving under the head.

An anticipated saving of ₹ 1,63.73 lakh was surrendered on 31 March 2012 due to non-supply of material by contractors in time.

- 2070. Other Administrative Services
- 107. Home Guards
- (01) Urban Home Defence

An anticipated saving of ₹ 2,08.31 lakh was attributed mainly to (i) posts remaining vacant, (ii) delay in process of recruitment of volunteers due to vacant posts, (iii) delay in police verification work relating to character of recruited volunteers and (iv) non-completion of training targets allotted to subordinate offices.

## GRANT No. 016 - (Concld.)

4. Saving mentioned in note (3) above was offset by excess expenditure, which occurred mainly under the following heads:-

	Head		Total grant	Actual expenditure ( <i>₹in lakh</i> )	Excess + Saving -
003.	Police Education and Training Police Training School				
	O R	15,88.34 91.52	16,79.86	16,79.87	+ 0.01

Reasons for providing additional funds of  $\stackrel{?}{\stackrel{\checkmark}}$  91.52 lakh through re-appropriation on 31 March 2012 have not been intimated (August 2012).

- 109. District Police
- (06) Traffic Police

Reasons for providing additional funds of  $\ge$  1,59.75 lakh through re-appropriation on 31 March 2012 have not been intimated (August 2012).

- 2070. Other Administrative Services
- 107. Home Guards
- (02) Border Home Defence

Additional funds of ₹ 76.40 lakh were provided through re-appropriation on 31 March 2012 mainly for advance salary payment for deployment of border home guards in Punjab and Uttar Pradesh Assembly elections 2012.

Reasons for the final saving of ₹ 17.34 lakh have not been intimated (August 2012).

### **GRANT No. 017 - JAILS**

Major head: Revenue - 2056. Jails

		Total grant or appropriation	Actual expenditure ( <i>₹in thousand</i> )	Excess + Saving -
Revenue				
Voted				
Original	75,70,85	83,93,27	78,68,75	- 5,24,52
Supplementary	8,22,42	, ,	, ,	, ,
Amount surrendered during the year (31 March 2012)				5,18,98
Charged				
Original	2	5,77	5,48	- 29
Supplementary	5,75	·	•	
Amount surrendered during the year (31 March 2012)				29

### Notes and comments:

#### Revenue

#### Voted

- 1. In view of final saving of ₹ 5,24.52 lakh, provision of ₹ 6,92.43 lakh obtained in March 2012 through second supplementary grant, out of total supplementary grant of ₹ 8,22.42 lakh, was excessive.
- 2. Saving occurred mainly under the following heads:-

Head		Total grant	Actual expenditure (₹in lakh)	Excess + Saving -
Jails Jails Central Jail				
O S R	37,08.98 3,88.00 - 2,16.48	38,80.50	38,78.01	- 2.49

An anticipated saving of ₹ 2,16.48 lakh was attributed mainly to (i) non-implementation of budget declaration by the hon'ble Chief Minister to establish the baggage scanner and close circuit televisions in central jails as the purchasing of same was under process, (ii) non-recruitment of watchmen and (iii) non-submission of bills of border home guards in time.

101. Jails
(02) District Jail

O 17,52.24
S 2,00.00
R - 79.25

18,72.99 18,72.24 - 0.75

Provision of  $\ge 2,00.00$  lakh obtained in March 2012 through second supplementary grant to meet more expenditure on payment of increased dearness allowance, bonus and increase in number of prisoners was excessive in view of anticipated saving under the head.

An anticipated saving of  $\stackrel{?}{\phantom{}}$  79.25 lakh was attributed to non-recruitment of watchmen and non-submission of bills of border home guards in time.

## GRANT No. 017 - (Concld.)

Head		Total grant	Actual expenditure (₹in lakh)	Excess + Saving -
Jails Jails Lock-ups				
O S R	13,74.90 70.00 - 1,05.19	13,39.71	13,37.40	- 2.31

Provision of ₹ 70.00 lakh obtained in March 2012 through second supplementary grant to meet more expenditure on increase in number of prisoners was unnecessary in view of anticipated saving under the head.

An anticipated saving of  $\mathbb{T}$  1,05.19 lakh was attributed to non-recruitment of watchmen and non-submission of bills of border home guards in time.

- 800. Other expenditure
- (04) Jail training under recommendations of XIII Finance Commission

Entire provision of  $\stackrel{?}{\stackrel{?}{\stackrel{?}{?}}}$  1,00.80 lakh was surrendered ( $\stackrel{?}{\stackrel{?}{\stackrel{?}{?}}}$  12.59 lakh) and re-appropriated to other heads ( $\stackrel{?}{\stackrel{?}{\stackrel{?}{?}}}$  88.21 lakh) on 31 March 2012 due to non-implementation of work plan proposed under the recommendations of XIII Finance Commission for training to jail personnel's.

# **GRANT No. 018 - PUBLIC RELATION**

# Major head: Revenue - 2220. Information and Publicity

		Total grant or appropriation	Actual expenditure (₹in thousand)	Excess + Saving -
Revenue				
Voted				
Original	33,61,63	49,44,76	49,20,24	- 24,52
Supplementary	15,83,13	.,,,,.	.,,==,= .	2.,62
Amount surrendered during the year (31 March 2012)				23,53
Charged				
Original	1	15		- 15
Supplementary	14	13		- 13
Amount surrendered during the year (31 March 2012)				15

## **GRANT No. 019 - PUBLIC WORKS**

Major heads: Revenue - 2059. Public Works	
Capital - 4055. Capital Outlay on Po	olice,
4059. Capital Outlay on Pu	
	Other Administrative Services,
4202. Capital Outlay on Ed	
Culture,	ducution, sports, fire und
4210. Capital Outlay on M	Iedical and Public Health.
4211. Capital Outlay on Fa	
4220. Capital Outlay on In	,
	Velfare of Scheduled Castes,
	nd Other Backward Classes,
4235. Capital Outlay on So	
4250. Capital Outlay on Or	
4403. Capital Outlay on A	,
4405. Capital Outlay on Fi	
4515. Capital Outlay on O	
Programmes,	ther Kurar Development
4700. Capital Outlay on M	Jaion Invigation
4853. Capital Outlay on No	
Metallurgical Industr	
5475. Capital Outlay on Of Services	ther General Economic
Total grant or	Actual Excess +

		Total grant or appropriation	Actual expenditure (₹in thousand)	Excess + Saving -
Revenue				
Voted				
Original	3,34,35,17	3,34,35,18	3,01,84,64	- 32,50,54
Supplementary	1	3,31,33,10	3,01,01,01	32,30,31
Amount surrendered during the year (31 March 2012)				30,36,57
Charged				
Original	5,00	5,00	2,55	- 2,45
Supplementary		2,00	_,	_,
Amount surrendered during the year (31 March 2012)				2,45
Capital				
Voted				
Original	2,52,38,63	3,04,28,53	1,94,48,05	- 1,09,80,48
Supplementary	51,89,90	, , ,	, , ,	, , ,
Amount surrendered during the year (31 March 2012)				1,04,96,85

## Notes and comments:

## Revenue

## Voted

1. Out of final saving of ₹ 32,50.54 lakh, a sum of ₹ 2,13.97 lakh remained unsurrendered.

2. Saving occurred mainly under the following heads :-

	Head		Total grant	Actual expenditure ( <i>₹in lakh</i> )	Excess + Saving -
2059.	Public Works				
80.	General				
001.	Direction and Administration				
(01)	Direction				
[01]	Headquarter and Division				
	0	25,35.45	23,70.39	23,80.32	+ 9.93
	R	- 1,65.06	,,	_=,= <b>,= 3.6                                   </b>	. , , , ,

An anticipated saving of ₹ 1,65.06 lakh was attributed mainly to less expenditure on pay and allowances.

Reasons for the final excess of ₹ 9.93 lakh have not been intimated (August 2012).

- 80. General
- 001. Direction and Administration
- (01) Direction
- [03] Execution

An anticipated saving of  $\ge 23,61.41$  lakh was attributed mainly to less expenditure on pay and allowances.

Reasons for the final saving of ₹ 2,30.70 lakh have not been intimated (August 2012).

- 80. General
- 004. Planning and Research
- (01) Research

An anticipated saving of ₹ 1,56.30 lakh was attributed mainly to less expenditure on pay and allowances.

- 80. General
- 052. Machinery and Equipment
- (01) Maintenance of Machinery
- [02] Restoration and freight expenses

Reasons for the anticipated saving of ₹ 1,28.58 lakh and final saving of ₹ 12.57 lakh have not been intimated (August 2012).

- 80. General
- 053. Maintenance and Repairs
- (01) Through Public Works Department for other departments
- [01] Special and General Repairs

O	45,84.30			
S	0.01	42,84.74	42,54.63	- 30.11
R	- 2,99.57			

Reasons for the anticipated saving of  $\ge 2,99.57$  lakh and final saving of  $\ge 30.11$  lakh have not been intimated (August 2012).

	Head		Total grant	Actual expenditure (₹in lakh)	Excess + Saving -
	Public Works General Suspense Stock Charges				
	O R	7,00.00	31.63	31.63	
799. (03)	General Suspense Miscellaneous Public Works Charges	Advances			
	O R	7,00.00	87.50	87.50	

Reasons for the anticipated saving of  $\ge$  12,80.87 lakh under the above two heads have not been intimated (August 2012).

3. Saving mentioned in note (2) above was offset by excess expenditure which occurred mainly under the following heads:-

	Head		Total grant	Actual expenditure ( <i>₹in lakh</i> )	Excess + Saving -
2059.	Public Works				
80.	General				
001.	Direction and Administration				
(01)	Direction				
[02]	Superintendent				
	0	35,22.03	37,66.70	37,66.63	- 0.07
	R	2,44.67	,	.,	

Reasons for providing additional funds of  $\stackrel{?}{\stackrel{?}{?}}$  2,44.67 lakh through re-appropriation on 31 March 2012 have not been intimated (August 2012).

- 80. General
- 053. Maintenance and Repairs
- (04) Registrar, Revenue Board

Additional funds of  $\stackrel{?}{\phantom{}}$  7,67.48 lakh were provided through re-appropriation on 31 March 2012 for maintenance and repairs of office buildings of Revenue Officers in compliance to declaration made in budget speech.

	Head		Total grant	Actual expenditure ( <i>₹in lakh</i> )	Excess + Saving -
2059.	Public Works				
80.	General				
053.	Maintenance and Repairs				
(06)	Inspector General, Jail Depa	artment			
	0	75.00			
			2,75.31	2,74.36	- 0.95
	R	2,00.31	•	·	

Additional funds of ₹ 2,00.31 lakh were provided through re-appropriation on 31 March 2012 due to receipt of more funds for special maintenance works at Jails.

- 80. General
- 053. Maintenance and Repairs
- (12) Director General of Police Department

Additional funds of  $\stackrel{?}{\phantom{}}$  70.41 lakh were provided through re-appropriation on 31 March 2012 due to accelerated progress of maintenance and repair works.

Reasons for the final excess of ₹ 36.48 lakh have not been intimated (August 2012).

- 80. General
- 053. Maintenance and Repairs
- (21) Department of Personnel, Secretariat

Additional funds of ₹ 1,01.08 lakh were provided through re-appropriation on 31 March 2012 due to accelerated progress of maintenance and repair works.

- **5.** Suspense The Minor head "Suspense" temporarily accommodates receipts and disbursements which are in the nature of interim transactions, however, further payment or adjustments of values are necessary before the transactions can be completed and finally accounted for. Accordingly, the amounts under "Suspense" are carried forward from year to year.
  - In Public Works accounts, the "Suspense" head has three sub-divisions viz.- (i) Stock, (ii) Miscellaneous Public Works Advance and (iii) Workshop Suspense as explained below:-
- (i) Stock Under this head the value of materials, which are required not for any particular works, but for general use in the division, are accounted for. The value of materials issued for use on specific works or sold or transferred to other divisions is cleared from the accounts by transfer under this sub-division. A detailed head purchase, is also now operated to record the value of the materials received, but not paid for within the Month. The sub-division "Stock" will, therefore, show a balance indicating the book value (as distinct from market value) of the materials held in stock and unadjusted charges connected with manufacture, if any, and Charged to this sub-division thereby reducing the value of the materials received but still to be paid for or adjusted.
- (ii) Miscellaneous Public Works Advances Under this head, the value of stores sold on credit, expenditure incurred on deposit works in excess of deposits received, value of cash lost or stores still to be written off, sums recoverable from Government Servants, etc. are accounted for. The balance represents the amounts which is recoverable.

(iii) **Workshop Suspense** - Charges for jobs executed or other operations in the workshop of the Public Works Department are booked under this sub-head pending recovery or adjustment of the charges.

The break-up of "Suspense" transactions in this grant in 2011-12 is given below together with the opening and closing balances, under the different sub-heads of 'Suspense':-

Sub-division of the Minor head "Suspense"	Opening balance Debit (+) Credit (-)	Debits during the year	Credits during the year	Closing balance Debit (+) Credit (-)
		(₹in la	kh)	
Stock	(+) 4,71.87	31.63	40.38	(+) 4,63.12
Miscellaneous Public Works Advances	(+) 2,36.07	87.50	34.05	(+) 2,89.52
Total	(+) 7,07.94	1,19.13	74.43	(+) 7,52.64

### Capital

### Voted

- 1. Supplementary grant of ₹ 51,89.90 lakh obtained in August 2011 (₹ 0.15 lakh) and March 2012 (₹ 51,89.75 lakh) was unnecessary as the actual expenditure was even less than the original budget estimates.
- 2. Out of final saving of ₹ 1,09,80.48 lakh, a sum of ₹ 4,83.63 lakh remained unsurrendered.
- 3. Persistent savings were noticed during the years 2007-08, 2008-09, 2009-10, 2010-11 and 2011-12 to the extent of ₹ 13,72.11 lakh, ₹ 17,15.33 lakh, ₹ 47,82.45 lakh, ₹ 22,32.95 lakh and ₹ 1,09,80.48 lakh respectively ranging from 8.41 *percent* to 40.16 *percent* of the total budget of the Grant. The savings were stated to be mainly due to slow progress/ less execution of works than originally estimated.
- 4. Saving occurred mainly under the following heads: -

	Head		Total grant	Actual expenditure ( <i>₹in lakh</i> )	Excess + Saving -
4059.	Capital Outlay on Public We	orks			
80.	General				
001.	001. Direction and Administration				
(01)	Percentage Charges (Genera	ıl Area)			
[93]	Percentage Charges for Roa	ds and			
	Bridges (3054)				
	O	3,10.09			
	S	7.32	1,11.81	1,08.72	- 3.09
	R	- 2,05.60	,	,	

An anticipated saving of  $\stackrel{?}{\phantom{}}$  2,05.60 lakh was attributed to actual calculation of percentage charges on works outlay.

- 80. General
- 051. Construction
- (01) General Building (Land Revenue)
- [01] Through Chief Engineer, Public Works Department

An anticipated saving of ₹ 6,03.60 lakh was attributed to slow progress of works.

	Head		Total grant	Actual expenditure ( <i>₹in lakh</i> )	Excess + Saving -
80. 051. (01)	Capital Outlay on Public Wor General Construction General Building (Land Reve Through the Revenue Board				
	0	3,00.00	2,02.18	2,01.94	- 0.24
	R	- 97.82			
Collect	An anticipated saving of ₹ ors for construction of Patwar				the District
051.	General Construction General Building (Administra Justice)	tion of			
	0	35,46.35	31,09.26	31,09.94	+ 0.68
	R	- 4,37.09	31,09.20	31,07.74	1 0.00
	An anticipated saving of ₹ 4,3	37.09 lakh was attr	buted to slow progre	ss of works.	
051. (04)	General Construction General Building (Jails) Construction of buildings und recommendations of XIII Fine Commission				
	O S	5,32.74 3,52.11			
	R	- 8,84.85	••		••
provision	Provision of $\ge$ 3,52.11 lal ction of buildings under reconn of $\ge$ 8,84.85 lakh was sued (August 2012).	mmendations of X	III Finance Commis	sion was unnecessary	as the entire
051. (05)	General Construction General Building (Police Administrative Building) Home Guard and Civil Defen Department	ce			
	0	1,94.70	12.04	12.94	
	R	- 1,81.86	12.84	12.84	••
051. (05)	General Construction General Building (Police Administrative Building) Building to be constructed for Guard under recommendation XIII Finance Commission				
	O	4,42.48	30.64	30.63	- 0.01
	R	- 4,11.84	50.01	50.05	0.01

	Head		Total grant	Actual expenditure ( <i>₹in lakh</i> )	Excess + Saving -
80. 051. (05)	Capital Outlay on Public Wor General Construction General Building (Police Administrative Building) Building to be constructed for Department under recommen of XIII Finance Commission	Police			
	O R	5,84.43	73.33	73.32	- 0.01
works.	An anticipated saving of ₹ 11	,	the above three head	ls was attributed to s	slow progress of
051.	General Construction General Building (State Excis	e)			
	O S R	7,07.96 8,84.96 15,38.36	54.56	54.56	
	Provision of ₹ 8,84.96 lal ction of buildings was unnecesexecution of works.				
051.	General Construction General Building (Construction Raj Bhawan)	on in			
	O R	2,92.38	1,89.14	1,95.54	+ 6.40
051.	General Construction Construction work of Personr (Secretariat) Department O R	3,07.96 - 1,29.74	1,78.22	1,78.22	
80. 051. (40)					
	O R	2,04.42 - 70.58	1,33.84	1,33.84	

	Head		Total grant	Actual expenditure ( <i>₹in lakh</i> )	Excess + Saving -
4059.	Capital Outlay on Public V	Vorks			
80.	General				
051.	Construction				
(42)	General Building (Director	, Treasury			
	and Accounts Department)				
	0	2,98.23			
		, l	1,97.72	1,97.73	+ 0.01
	R	- 1,00.51			

An anticipated saving of ₹ 4,04.07 lakh under the above four heads was attributed to slow progress of works.

- 80. General
- 051. Construction
- (48) Construction of Judicial Building under recommendations of XIII Finance Commission
- [01] District Alternative Dispute Redressal Centre

O 0.01 S 10,90.23 R - 6,37.84 4,52.40 1,52.08 - 3,00.32

Provision of  $\ge$  10,90.23 lakh was obtained in March 2012 through second supplementary grant for construction of buildings under recommendations of XIII Finance Commission. However, due to late receipt of sanction for construction, there was an anticipated saving of  $\ge$  6,37.84 lakh and final saving of  $\ge$  3,00.32 lakh under the head.

- 80. General
- 052. Machinery and Equipment
- (01) Percentage Charges (General Area)
- [92] Percentage Charges for Tools and Plants (2059)

An anticipated saving of ₹ 1,37.05 lakh was attributed to slow progress of works.

4070. Capital Outlay on Other Administrative

Services

- 003. Training
- (01) Harish Chandra Mathur Rajasthan Institute of Public Administration, Jaipur
- [90] Construction Works

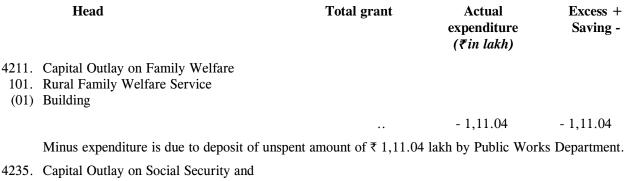


An anticipated saving of ₹ 58.40 lakh was attributed to slow progress of works.

	Head		Total grant	Actual expenditure (₹in lakh)	Excess + Saving -
01. 203. (01)	Capital Outlay on Education, Art and Culture General Education University and Higher Educa Building Construction Works	-			
	O S R	5.28 6,58.44 - 2,31.08	4,32.64	4,32.66	+ 0.02
	An anticipated saving of ₹ 2,	31.08 lakh	was attributed to slow progres	ss of works.	
104. (01)	Technical Education Polytechnics Building Construction Works				
	0	23,27.43			
	R	- 7,62.02	15,65.41	15,65.36	- 0.05
	An anticipated saving of ₹ 7,		was attributed to slow progres	ss of works.	
104. (01)	Technical Education Polytechnics Building Percentage charges for estable expenditure (2059)	ishment			
	0	1,86.19			
	R	- 60.96	1,25.23	1,25.23	••
		'	as attributed to slow progress	of works.	
01. 110. (05)	Capital Outlay on Medical and Public Health Urban Health Services Hospital and Dispensaries Allopathy (Director, Medical Health Services) Construction Works	d			
	0	10,76.59			
	R	- 1,91.01	8,85.58	8,85.58	••
104. (01)	Rural Health Services (Director, Medical and Healt Services) Community Health Centres Building Construction Works	h			
	0	2,25.96	AC 11	AC 11	
	R	- 1,79.85	46.11	46.11	

	Head		Total grant	Actual expenditure ( <i>₹in lakh</i> )	Excess + Saving -
02. 104. (02)	Capital Outlay on Medical at Public Health Rural Health Services (Director, Medical and Health Services) Community Health Centres Works under XIII Finance Construction Works	th			
105. (01)	R Medical Education, Training Research Allopathy Medical College, Jaipur Construction Works	- 8,49.05   and			
	0	19,07.95	15 20 46	15 20 46	
	R	- 3,79.49	15,28.46	15,28.46	••
105. (02)	Medical Education, Training Research Allopathy Medical College, Bikaner Construction Works	and			
	0	2,00.92	24.13	24.13	
	R	- 1,76.79	24.13	24.13	••
105. (03)	Medical Education, Training Research Allopathy Medical College, Udaipur Construction Works O	and 4,30.97			
	R		2,38.16	2,38.16	
105. (04)	Medical Education, Training Research Allopathy Medical College, Ajmer Construction Works	- 1,92.81   and			
	0	9,24.24	5,07.14	5,07.14	
	R	- 4,17.10	2,0	-,	••
105. (06)	Medical Education, Training Research Allopathy Medical College, Kota Construction Works				
	0	6,34.27	1,62.87	1,62.87	
	R	- 4,71.40	1,02.07	1,02.07	••

An anticipated saving of  $\ge$  28,57.50 lakh under the above eight heads was attributed to slow progress of works.



- 4235. Capital Outlay on Social Security and
  - Welfare
  - 02. Social Welfare
- 102. Child Welfare
- (01) Building
- [90] Construction Works

Provision of ₹ 4,42.49 lakh was estimated to construct child welfare building. However, due to less execution of works, a sum of ₹ 4,25.15 lakh was surrendered on 31 March 2012.

5. Saving mentioned in note (4) above was offset by excess expenditure which occurred mainly under the following heads :-

	Head		Total grant	Actual expenditure ( <i>₹in lakh</i> )	Excess + Saving -
4059.	Capital Outlay on Public Wo	rks			
80.	General				
051.	Construction				
(02)	General Building (Other				
	Administrative Services-Gene	eral			
	Administrative Building)				
[01]	Through the Chief Engineer,	Public			
	Works Department				
	0	3,60.30			
			4,94.76	4,88.35	- 6.41
	R	1,34.46			

Additional funds of ₹ 1,34.46 lakh were provided through re-appropriation on 31 March 2012 due to accelerated progress of works.

Reasons for the final saving of ₹ 6.41 lakh have not been intimated (August 2012).

- 80. General
- 051. Construction
- (06) General Building (Construction of Building under Police Modernisation Scheme)

0 0.01 80.00 80.00 79.99 R

Additional funds of ₹ 79.99 lakh were provided through re-appropriation on 31 March 2012 due to transfer of amount in the Personal Deposit Account of RSRDCC Limited.

	Head		Total grant	Actual expenditure (₹in lakh)	Excess + Saving -
4059.	Capital Outlay on Public Wo	rks			
80.	General				
051.	Construction				
(31)	General Building (Social Jus	tice and			
	Empowerment Department)				
	0	2,35.22	3,23.16	3,23.17	+ 0.01
	R	87.94	3,23.10	3,23.17	1 0.01

Additional funds of ₹ 87.94 lakh were provided through re-appropriation on 31 March 2012 due to accelerated progress of works.

- 80. General
- 051. Construction
- (48) Construction of Judicial Buildings under recommendations of XIII Finance Commission
- [02] Rajasthan Judicial Academy

Additional funds of ₹ 2,99.99 lakh were provided through re-appropriation on 31 March 2012 due to transfer of funds in the Personal Deposit Account of RSRDCC Limited for construction of Rajasthan Judicial Academy under the recommendations of XIII Finance Commission.

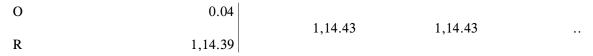
4210. Capital Outlay on Medical and

Public Health

- 03. Medical Education, Training and Research
- 105. Allopathy
- (05) Medical College, Jodhpur
- [90] Construction works

Additional funds of ₹ 1,13.63 lakh were provided through re-appropriation on 31 March 2012 due to accelerated progress of works.

- 4250. Capital Outlay on Other Social Services
- 203. Employment
- (08) Vocational Training Improvement Project (under World Bank assistance)
- [90] Construction works



Additional funds of  $\ge$  1,14.39 lakh were provided through re-appropriation on 31 March 2012 due to accelerated progress of works.

	Head		Total grant	Actual expenditure ( <i>₹in lakh</i> )	Excess + Saving -
5475.	Capital Outlay on Other Ger	neral			
800.	Economic Services Other expenditure				
(14)	India Strengthening Statistic	al Project			
[90]	Construction works				
	0	0.02	1 02 76	1 07 40	+ 4.64
	R	1,02.74	1,02.76	1,07.40	+ 4.04

Additional funds of ₹ 1,02.74 lakh were provided through re-appropriation on 31 March 2012 due to receipt of funds from the Government of India for *India Strengthening Statistical Project*.

Reasons for the final excess of ₹ 4.64 lakh have not been intimated (August 2012).

6. In view of final excess/ saving under the following heads, the reduction / augmentation of provision was excessive/ unnecessary:-

	Head		Total grant	Actual expenditure ( <i>₹in lakh</i> )	Excess + Saving -
4059.	Capital Outlay on Public W	orks			
80.	General				
001.	Direction and Administration	on			
(01)	Percentage Charges (Gener	al Area)			
[91]	Percentage Charges for esta expenditure (2059)	ablishment			
	O	8,26.90			
	S	3,21.40	2,98.16	4,68.02	+ 1,69.86
	R	- 8,50.14	·	·	

An anticipated saving of ₹ 8,50.14 lakh was attributed to slow progress of works.

Reasons for the final excess of ₹ 1,69.86 lakh have not been intimated (August 2012).

- 80. General
- 051. Construction
- (05) General Building (Police

Administrative Building)

[01] Through the Chief Engineer,

**Public Works Department** 

O	11,19.50			
S	18,27.39	31,41.90	29,61.84	- 1,80.06
R	1,95.01			

- 80. General
- 051. Construction
- (29) General Building (Construction of Transport building)
- [01] Construction of Building and driving track

Additional funds of  $\stackrel{?}{\underset{?}{?}}$  2,17.53 lakh under the above two heads were provided through re-appropriation on 31 March 2012 due to accelerated progress of works.

Reasons for the final saving of  $\stackrel{?}{\phantom{}_{\sim}} 2,32.46$  lakh under the above two heads have not been intimated (August 2012).

### **GRANT No. 020 - HOUSING**

Major heads: Revenue - 2216. Housing

Capital - 4216. Capital Outlay on Housing

		Total grant or appropriation	Actual expenditure (₹in thousand)	Excess + Saving -
Revenue				
Voted				
Original	39,31,32	40,61,00	20.71.07	- 89,03
Supplementary	1,29,68	40,01,00	39,71,97	- 69,03
Amount surrendered during the year (31 March 2012)				1,84,74
Charged				
Original	1	1		- 1
Supplementary		1		- <i>1</i>
Amount surrendered during the year (31 March 2012)				1
Capital				
Voted				
Original	6,79,05	14.02.55	4 10 26	10.74.10
Supplementary	8,13,50	14,92,55	4,18,36	- 10,74,19
Amount surrendered during the year (31 March 2012)				8,24,63

### Notes and comments:

#### Revenue

### Voted

- 1. In view of final saving of ₹ 89.03 lakh, provision of ₹ 1,29.67 lakh obtained in March 2012 through second supplementary grant, out of total supplementary grant of ₹ 1,29.68 lakh, to meet increased expenditure on maintenance of residential buildings was excessive.
- 2. In the context of final saving of ₹ 89.03 lakh, the surrender of ₹ 1,84.74 lakh was excessive which resulted in excess expenditure incurred under head "2216-05-053 (01) [11] Proportionate expenditure relating to Major Head 2059 Establishment (₹ 1,20.16 lakh)".
- 3. Saving occurred mainly under the following heads :-

	Head		Total grant	Actual expenditure ( <i>₹in lakh</i> )	Excess + Saving -
2216.	Housing				
05.	General Pool Accommodation	1			
053.	Maintenance and Repairs				
(01)	Public Works Department				
	(General Expenditure)				
[01]	Work charged establishment				
	0	12,69.65			
	S	0.01	11,08.50	10,81.69	- 26.81
	R	- 1,61.16	,	,	

Reasons for the anticipated saving of  $\ge$  1,61.16 lakh and final saving of  $\ge$  26.81 lakh have not been intimated (August 2012).

	Head		Total grant	Actual expenditure (₹in lakh)	Excess + Saving -
2216.	Housing				
05.	General Pool Accommodation				
800.	Other expenditure				
(01)	Works				
[05]	For Type V & VI and other				
	accommodations				
	О	1,00.00	39.58	39.58	
	R	- 60.42			

An anticipated saving of ₹ 60.42 lakh was attributed to less execution of minor works.

4. In the following head, in view of final excess, reduction in provision through re-appropriation on 31 March 2012 was excessive:-

	Head		Total grant	Actual expenditure (₹in lakh)	Excess + Saving -
2216.	Housing				
05.	General Pool Accommodation				
053.	Maintenance and Repairs				
(01)	Public Works Department				
	(General Expenditure)				
[11]	Proportionate expenditure rela	iting to			
	Major Head 2059 - Establishn	nent			
	O	5,63.79			
			3,18.95	4,39.11	+ 1,20.16
	R	- 2,44.84			

An anticipated saving of  $\ge 2,44.84$  lakh was due to less adjustment of prorata charges than originally estimated. However, actual adjustment of prorata charges was more than the estimation resulted in there was final excess of  $\ge 1,20.16$  lakh under the head.

5. Saving mentioned in note (3 & 4) above was offset by excess expenditure which occurred mainly under the following head:-

	Head		Total grant	Actual expenditure ( <i>₹in lakh</i> )	Excess + Saving -
2216.	Housing				
05.	General Pool Accommodation				
053.	Maintenance and Repairs				
(01)	Public Works Department (Ge	neral			
	expenditure)				
[07]	For Type V & VI or equivaler	nt and			
	other accommodations				
	0	3,20.00			
			4,41.11	4,41.94	+ 0.83
	R	1,21.11			

Additional funds of ₹ 1,21.11 lakh were provided through re-appropriation on 31 March 2012 due to more execution of minor works.

## GRANT No. 020 - (Concld.)

### Capital

#### Voted

- 1. Supplementary grant of ₹ 8,13.50 lakh obtained in August 2011 (₹ 6,19.82 lakh) and March 2012 (₹ 1,93.68 lakh) for construction of residential buildings for Tehsildars and Sub-divisional Officers under Revenue Department and construction of rain water harvesting system in residential buildings was unnecessary as the actual expenditure was even less than the original budget estimates.
- 2. Saving occurred mainly under the following heads: -

	Head	Total grant	Actual expenditure (₹in lakh)	Excess + Saving -
4216.	Capital Outlay on Housing			
01.	Government Residential Buildings			
106.	General Pool Accommodation			
(01)	General Residential Buildings			
[04]	Through the Rajasthan State Road			
	Development and Construction			
	Corporation Limited			
			- 2.44.08	- 2.44.08

*Minus* expenditure of ₹ 2,44.08 lakh was due to receipt on account of auction sale of 13 residential flats of Sahayog Apartment Sector-6 Vidhyadhar Nagar, Jaipur.

- 01. Government Residential Buildings
- 700. Other Housing
- (01) General Residential Buildings (Judicial Housing)
- [90] Construction works (through the Chief Engineer, Public Works Department)

An anticipated saving of ₹ 1,55.32 lakh was attributed to less execution of works.

- 01. Government Residential Buildings
- 700. Other Housing
- (03) General Residential Buildings (Through the Revenue Department)
- [90] Construction works

Supplementary grant of  $\ref{thmodel}$  5,48.51 lakh obtained in August 2011 for construction of residential buildings for Tehsildars and Sub-divisional Officers under Revenue Department was highly excessive in view of anticipated saving under the head. An anticipated saving of  $\ref{thmodel}$  5,42.96 lakh was due to less execution of works.

#### GRANT No. 021 - ROADS AND BRIDGES

Major heads: Revenue - 3054. Roads and Bridges

Capital - 4851. Capital Outlay on Village and Small

Industries,

4853. Capital Outlay on Non-Ferrous Mining and

**Metallurgical Industries and** 

5054. Capital Outlay on Roads and Bridges

		Total grant or appropriation	Actual expenditure ( <i>₹in thousand</i> )	Excess + Saving -
Revenue				
Voted				
Original	12,49,06,04			
Supplementary	2,10	12,49,08,14	12,38,91,10	- 10,17,04
Amount surrendered during the year (31 March 2012)				28,69,86
Charged				
Original	1	22.24	1 < 0.1	16.00
Supplementary	32,23	32,24	16,21	- 16,03
Amount surrendered during the year (31 March 2012)				15,03
Capital				
Voted				
Original	6,71,31,49	12,47,10,39	10,87,97,97	- 1,59,12,42
Supplementary	5,75,78,90	12,47,10,39	10,67,97,97	- 1,39,12,42
Amount surrendered during the year (31 March 2012)				1,57,46,12

#### Notes and comments:

#### Revenue

### Voted

- 1. In view of final saving of ₹ 10,17.04 lakh, the surrender of ₹ 28,69.86 lakh was excessive which resulted in excess expenditure incurred under head "3054-80-001 (01) [01] Establishment".
- 2. **Subvention from Central Road Fund** A part of the revenue realised from excise and import duties on motor spirit is credited to the 'Central Road Fund' which is constituted by Government of India. From that Fund, 80 *percent* of the proceeds are given out as subventions to the States for expenditure on schemes of road development approved by Government of India. The amount received as subvention is credited to the accounts as grants received from Government of India and is, transferred to the deposit head "Subventions from Central Road Fund" under the Public Account against provision for such transfer made in this grant.

Expenditure booked under this grant every year is met to the extent decided by Government by transfer of amount from the deposit head towards reduction of expenditure under this grant. The subvention of ₹ 1,96,92.00 lakh was received during the year. ₹ 1,18,34.78 lakh were spent during the year on approved schemes

The balance against the deposit head on 31 March 2012 was ₹ 82,93.87 lakh.

An account of the transactions relating to the deposit head during 2011-12 appears in Statement No. 18 of Finance Accounts 2011-12 under Major Head "8449".

### Capital

#### Voted

- 1. In view of final saving of ₹ 1,59,12.42 lakh, provision of ₹ 4,00,41.40 lakh obtained in March 2012 through second supplementary grant, out of total supplementary grant of ₹ 5,75,78.90 lakh, was excessive.
- 2. Out of final saving of ₹ 1,59,12.42 lakh, a sum of ₹ 1,66.30 lakh remained unsurrendered.
- 3. Saving occurred mainly under the following heads:-

	Head		Total grant	Actual expenditure ( <i>₹in lakh</i> )	Excess + Saving -
4853.	Capital Outlay on Non-Ferrand Metallurgical Industries	ous Mining			
01.	Mineral Exploration and Dev	velopment			
004.	Research and Development	•			
	Approach Roads				
[90]	Construction works				
	O	1,92.02	76.34	76.34	
	R	- 1,15.68			

An anticipated saving of ₹ 1,15.68 lakh was due to non-execution of construction works for Kelwa Umathi, Jhajhar Roads in district Rajsamand by Public Works Department.

- 5054. Capital Outlay on Roads and Bridges
  - 02. Strategic and Border Roads
- 337. Road Works
- (03) Through Border Road Development Board

Provision of  $\stackrel{?}{\underset{?}{?}}$  30,01.44 lakh was re-appropriated to other heads on 31 March 2012 as per the trend of previous years expenditure because the expenditure was incurred directly on roads by the Border Road Development Board at international border areas for which the sanction was issued by the Government of India with the result there was final saving of  $\stackrel{?}{\underset{?}{?}}$  1,85.60 lakh under the head.

- 03. State Highways
- 337. Road Works
- (05) Roads financed by Central Road Fund

O	20,81.31			
S	1,07,58.43	1,18,34.77	1,18,34.78	+ 0.01
R	- 10,04.97			

An anticipated saving of ₹ 10,04.97 lakh was attributed to less receipt of funds from the Government of India.

- 03. State Highways
- 337. Road Works
- (07) Roads financed by State Road Development Fund
- [90] Construction works

Provision of ₹ 1,05,96.80 lakh was obtained in March 2012 through second supplementary grant for construction of roads under State Road Development Fund. However, entire provision of ₹ 1,05,96.80 lakh was re-appropriated to other heads on 31 March 2012, reasons for which have not been intimated (August 2012).

	Head		Total grant	Actual expenditure ( <i>₹in lakh</i> )	Excess + Saving -
04. 800. (02)	Capital Outlay on Roads and District and Other Roads Other expenditure Other Road Construction P Externally Aided Project	-			
	O	62,24.72			
	R	- 62,24.72			
800.	District and Other Roads Other expenditure Roads of Economic Imports	ance			
	0	10,61.94	7.24.16	7.24.16	
	R	- 3,37.78	7,24.16	7,24.16	••
800. (11)	District and Other Roads Other expenditure Roads of R.I.D.F. financed NABARD Road Renovation Project (7	-			
[05]	O	3,02.75			
	R	- 1,63.01	1,39.74	1,39.75	+ 0.01
800. (11)	District and Other Roads Other expenditure Roads of R.I.D.F. financed NABARD Road Renovation Project (O	-			
	0	6,86.92			
	R	- 5,02.52	1,84.40	1,84.38	- 0.02
800. (11)	District and Other Roads Other expenditure Roads of R.I.D.F. financed NABARD Road Renovation Project (F	-			
	O	14,42.96	5.51.60	5.51.60	
	R	- 8,91.36	5,51.60	5,51.60	••
800. (11)	District and Other Roads Other expenditure Roads of R.I.D.F. financed NABARD Road Renovation Project (Shashtdasham)	by			
	O S R	1,90,67.48 37,12.62 - 18,34.25	2,09,45.85	2,09,45.85	

An anticipated saving of  $\stackrel{?}{\sim}$  99,53.64 lakh under the above six heads was attributed to less receipt of funds from the Government of India and reduction in plan ceiling.

	Head		Total grant	Actual expenditure ( <i>₹in lakh</i> )	Excess + Saving -
04. 800.	Capital Outlay on Roads and District and Other Roads Other expenditure Roads financed by State Roa Development Fund	-			
	O	7,01.10	5,68.61	5,68.62	+ 0.01
	R	- 1,32.49	2,00.01	2,00.02	. 0.01
800.	District and Other Roads Other expenditure Grants on the recommendati XIII Finance Commission	ons of			
	0	11,67.14	88.51	88.51	
	R	- 10,78.63			
001. (01)	General Direction and Administration Percentage Charges Percentage Charges for estal expenditure (2059)				
	O S R	29,72.05 24,60.21 - 8,69.34	45,62.92	45,65.47	+ 2.55

An anticipated saving of ₹ 20,80.46 lakh under the above three heads was attributed to less receipt of funds from the Government of India and reduction in plan ceiling

4. Saving mentioned in note (3) above was offset by excess expenditure, which occurred mainly under the following heads:-

	Head		Total grant	Actual expenditure ( <i>₹in lakh</i> )	Excess + Saving -
03. 337.	Capital Outlay on Road State Highways Road Works Works	s and Bridges			
	O S R	15,40.42 1,75,37.50 26,51.28	2,17,29.20	2,17,29.16	- 0.04
	State Highways Road Works Payment of Land Acqui	sition			
	O	58.92	3,62.40	3,62.42	+ 0.02
	R	3,03.48	3,02.40	3,02.42	1 0.02

	Head		Total grant	Actual expenditure ( <i>₹in lakh</i> )	Excess + Saving -
03. 337.	Capital Outlay on Roads ar State Highways Road Works Provision for renewal and modernisation of roads	d Bridges			
	0	9,77.34	26,08.03	26,08.02	- 0.01
	R	16,30.69			
337.	State Highways Road Works Roads financed by State Ro Fund	ad Development			
	0	1,40,22.00			
	R	2,85.88	1,43,07.88	1,43,07.89	+ 0.01
337.	State Highways Road Works Construction of Roads under Finance Commission	er XIII			
	0	11,67.15	20.40.10	20.40.11	. 0.01
	R	8,72.95	20,40.10	20,40.11	+ 0.01
on 31 M	Additional funds of ₹ 57,4 March 2012 for accelerated 1		e above five heads w	ere provided through	re-appropriation

- 04. District and Other Roads
- 800. Other expenditure
- (02) Other Road Construction Programme
- [01] Rural Roads

- 04. District and Other Roads
- 800. Other expenditure
- (11) Roads of R.I.D.F. financed by **NABARD**
- [13] Missing Link Project (Saptdasham)

O	20,26.12			
S	1,03,69.46	1,62,07.85	1,62,07.87	+ 0.02
R	38,12.27			

Additional funds of ₹ 39,88.01 lakh under the above two head were provided through re-appropriation on 31 March 2012 due to receipt of more funds from the Government of India.

	Head		Total grant	Actual expenditure ( <i>₹in lakh</i> )	Excess + Saving -
04. 800.	Capital Outlay on Roads an District and Other Roads Other expenditure Construction of Air Strips	d Bridges			
	O S R	2,75.22 21,43.88 2,67.67	26,86.77	26,85.77	- 1.00

Additional funds of ₹ 2,67.67 lakh were provided through re-appropriation on 31 March 2012 for accelerated progress of works for air strips.

- 05. Roads
- 337. Road Works
- (01) Construction of Inter State Roads

Additional funds of ₹ 1,59.75 lakh were provided through re-appropriation on 31 March 2012 for accelerated progress of works for construction of Inter State Roads.

- 80. General
- 001. Direction and Administration
- (01) Percentage Charges
- [93] Percentage Charges for Roads and Bridges (3054)

Additional funds of ₹ 5,96.58 lakh were provided through re-appropriation on 31 March 2012 for adjustment of percentage charges as per works outlay.

- 80. General
- 800. Other expenditure
- (01) Machinery and Equipments
- [92] Percentage charges for Tools and Plants

Additional funds of ₹ 3,97.73 lakh were provided through re-appropriation on 31 March 2012 for adjustment of percentage charges as per works outlay.

### GRANT No. 022 - AREA DEVELOPMENT

Major heads: Revenue - 2575. Other Special Area Programmes and 2705. Command Area Development Capital - 4575. Capital Outlay on Other Special

Areas Programmes and

4705. Capital Outlay on Command Area

Development

		Total grant or appropriation	Actual expenditure ( <i>₹in thousand</i> )	Excess + Saving -
Revenue				
Voted				
Original	13,15,24	12.15.25	12 (1 22	52.02
Supplementary	1	13,15,25	12,61,32	- 53,93
Amount surrendered during the year (31 March 2012)				53,88
Charged				
Original	4	53	50	- <i>3</i>
Supplementary	49	55	30	- 3
Amount surrendered during the year (31 March 2012)				3
Capital				
Voted				
Original	2,29,65,31	2,29,65,31	1,77,37,22	- 52,28,09
Supplementary		2,25,00,01	1,,,,,,,,	02,20,03
Amount surrendered during the year (31 March 2012)				52,26,72
Charged				
Original	7	7		- 7
Supplementary		,		,
Amount surrendered during the year (31 March 2012)				7

### Notes and comments:

### Capital

## Voted

1. Persistent savings were noticed during the years 2007-08, 2008-09, 2009-10, 2010-11 and 2011-12 to the extent of ₹ 36,09.25 lakh, ₹ 32,29.94 lakh, ₹ 70,73.52 lakh, ₹ 22,69.65 lakh and ₹ 52,28.09 lakh respectively ranging from 9.34 *percent* to 27.66 *percent* of the total budget under the Grant. One of the reason for the persistent savings over these years was reduction in plan ceiling.

2. Saving occurred mainly under the following heads :-

	Head		Total grant	Actual expenditure ( <i>₹in lakh</i> )	Excess + Saving -
4705.	Capital Outlay on Command A	Area			
	Development				
101.	Development of Indira Gandhi Area	Nahar			
(05)	Land Development works thro	_			
	Engineer, Command Area De I.G.N.P.	velopment			
[03]	Land Development Work-Stag	e_II			
լսոյ	Land Development Work-Stag	,0-11			
	0	1,50.00			
			69.39	69.39	
	R	- 80.61			

Provision of  $\ge$  1,50.00 lakh was estimated to provide irrigation facilities at cultivator's field by construction of lined water courses. However, there was an anticipated saving of  $\ge$  80.61 lakh under the head, reasons for which have not been intimated (August 2012).

- 102. Development of Chambal Area
- (01) Through the Area Development Commissioner
- [01] Land Development

Provision of  $\stackrel{?}{\underset{?}{?}}$  18,49.73 lakh was estimated for improvement of land and water management by construction of field channels, re-alignment of field boundaries and land shaping/ levelling. However, due to non-conducting of on farm development works during the year, there was an anticipated saving of  $\stackrel{?}{\underset{?}{?}}$  8,19.27 lakh under the head.

- 103. Development of Bhakra and Gang
- (03) Amarsingh Jassana Distributory
- [02] Amarsingh Jassana Project

Provision of ₹ 29,31.18 lakh was estimated to provide irrigation facilities at the cultivators field by construction of lined watercourses in 13750 hectares area. However, there was an anticipated saving of ₹ 14,90.72 lakh under the head, reasons for which have not been intimated (August 2012).

- 105. Sidhmukh Nohar Project
- (04) Through the Chief Engineer, Area Development (Indira Gandhi Nahar Project, Bikaner)

Provision of  $\stackrel{?}{\stackrel{?}{?}}$  40,42.42 lakh was estimated mainly to provide irrigation facilities at the cultivators field by construction of lined watercourses in 17550 hectares area. However, there was an anticipated saving of  $\stackrel{?}{\stackrel{?}{?}}$  32,16.95 lakh under the head, reasons for which have not been intimated (August 2012).

	Head		Total grant	Actual expenditure ( <i>₹in lakh</i> )	Excess + Saving -
4705.	Capital Outlay on Command	Area			
	Development				
106.	Development of Bisalpur Are	a			
(01)	Through the Development				
	Commissioner cum Area Dev	elopment			
	Commissioner				
[02]	Land Development Works				
	0	15,27.05			
		-,	10,66.00	10,65.68	- 0.32
	R	- 4,61.05			3,62

Provision of  $\ge$  15,27.05 lakh was estimated for construction of Pucca water courses in 14000 hectares area. However, due to revision in target for construction of Pucca water courses from 14000 hectares to 10000 hectares area, there was an anticipated saving of  $\ge$  4,61.05 lakh under the head.

- 107. Gang Nahar Project
- (01) Through the Chief Engineer, Command Area Development (Indira Gandhi Nahar Project, Bikaner)
- [01] Land Development Works (from Gang Nahar Project area)

Provision of  $\ge 35,62.76$  lakh was estimated mainly for irrigation facilities at the cultivators field by construction of lined watercourses in 16200 hectares area. However, there was an anticipated saving of  $\ge 22,58.69$  lakh under the head, reasons for which have not been intimated (August 2012).

3. Saving mentioned in note (2) above was offset by excess expenditure which occurred mainly under the following heads:-

	Head		Total grant	Actual expenditure ( <i>₹in lakh</i> )	Excess + Saving -
01. 101. (01)	Capital Outlay on Other Special Areas Programmes Dangs District Development of Dang Areas Work Execution For Zila Parishads (Rural Development Cell)	al			
	O R	1,21.21 5,61.60	6,82.81	6,82.81	
	Backward Areas Development of Mewat Area Work Execution For Zila Parishads (Rural Development Cell)				
	0	5,08.90	10,52.95	10,52.95	
	R	5,44.05			

### GRANT No. 022 - (Concld.)

	Head		Total grant	Actual expenditure ( <i>₹in lakh</i> )	Excess + Saving -
4575.	Capital Outlay on Other Speci	al			
	Areas Programmes				
02.	Backward Areas				
103.	Magra Area Development				
(01)	Work Execution				
[01]	For Zila Parishads				
	(Rural Development Cell)				
	0	3,51.00	7,02.00	7,02.00	
	R	3,51.00			

Additional funds of  $\stackrel{?}{\stackrel{?}{\sim}}$  14,56.65 lakh under the above three heads were provided through re-appropriation on 31 March 2012 for development works under these areas in compliance to announcement made in the budget speech.

- 06. Border Area Development (Central Assistance)
- 800. Other expenditure
- (01) For Zila Parishads (Rural Development Cell)

O 63,29.13 79,69.12 79,69.12 .

Additional funds of ₹ 16,39.99 lakh were provided through re-appropriation on 31 March 2012 due to receipt of more funds from the Government of India.

### 4. Mandi Development Fund-

The *Mandi* Development Fund was established in 1965-66 for ensuring speedy development of *Mandis* commanded or benefited by the Chambal Irrigation Project.

The fund, which is a non-interest bearing reserve, is fed by annual contribution from revenue of an amount equal to 50 *percent* of the estimated sale proceeds of land in the *Mandis*.

No contribution was made to the fund during 2011-12. No expenditure was incurred during the year on development of *Mandis*. The balance at the credit of the fund on 31 March 2012 was ₹ 3.10 lakh, which appears in Statement No. 19 of the Finance Accounts 2011-12.

### **GRANT No. 023 - LABOUR AND EMPLOYMENT**

Major heads: Revenue - 2230. Labour and Employment and

3475. Other General Economic Services

Capital - 4250. Capital Outlay on Other Social Services

		Total grant or appropriation	Actual expenditure (₹in thousand)	Excess + Saving -
Revenue				
Voted				
Original	1,19,16,92 45,41,07	1,64,57,99	1,60,68,18	- 3,89,81
Supplementary	45,41,07	1,04,37,39	1,00,08,18	- 3,09,01
Amount surrendered during the year (31 March 2012)				3,22,71
Charged				
Original	3	9,74	9,72	- 2
Supplementary	9,71	2,7.	>,,-	_
Amount surrendered during the year (31 March 2012)				1
Capital				
Voted				
Original	1,56,04 4,26,48	5,82,52	3,25,49	- 2,57,03
Supplementary	4,26,48	3,02,32	3,23,17	2,57,05
Amount surrendered during the year (31 March 2012)				2,57,03

### Notes and comments:

#### Revenue

### Voted

- 1. In view of final saving of ₹ 3,89.81 lakh, provision of ₹ 35,41.06 lakh obtained in March 2012 through second supplementary grant, out of total supplementary grant of ₹ 45,41.07 lakh, was excessive.
- 2. Out of final saving of ₹ 3,89.81 lakh, a sum of ₹ 67.10 lakh remained unsurrendered.
- 3. Saving occurred mainly under the following heads :-

	Head		Total grant	Actual expenditure ( <i>₹in lakh</i> )	Excess + Saving -
01. 101.	Labour and Employment Labour Industrial Relations Divisional and District Office				
	O R	8,31.94	7,70.50	7,70.18	- 0.32

An anticipated saving of ₹ 61.44 lakh was attributed mainly to posts remaining vacant.

	Head		Total grant	Actual expenditure ( <i>₹in lakh</i> )	Excess + Saving -
2230.	Labour and Employment				
01.	Labour				
102.	Working Conditions and Safet	У			
(01)	Inspector of Workers				
	0	6,99.14	6,50.45	6,50.45	
	R	- 48.69	0,50.15	0,50.15	••

An anticipated saving of ₹ 48.69 lakh was attributed mainly to posts remaining vacant.

- 03. Training
- 003. Training of Craftsmen and Supervisors
- (01) Crafts Training Scheme

An anticipated saving of ₹ 3,51.02 lakh was attributed mainly to posts remaining vacant.

Reasons for the final saving of ₹ 6.24 lakh have not been intimated (August 2012).

- 03. Training
- 101. Industrial Training Institutes
- (03) Vocational Training Improvement Project (under World Bank assistance)

Reasons for the anticipated saving of ₹ 47.44 lakh have not been intimated (August 2012).

4. Saving mentioned in note (3) above was offset by excess expenditure which occurred mainly under the following head:-

	Head		Total grant	Actual expenditure (₹in lakh)	Excess + Saving -
2230.	Labour and Employment				
02.	Employment Service				
800.	Other expenditure				
(07)	Akshat Kaushal Yojana				
[01]	Kaushal Training Voucher				
	0	65.43	2,26.42	2,26.42	
	R	1,60.99	_,	_,3 <b>_</b>	••

Provision of  $\stackrel{?}{\underset{?}{?}}$  65.43 lakh was estimated for training expenditure on eligible unemployed persons. Further, additional funds of  $\stackrel{?}{\underset{?}{?}}$  1,60.99 lakh were provided through re-appropriation on 31 March 2012 for Rajasthan Knowledge Corporation Limited for payment of pending bills.

### GRANT No. 023 - (Concld.)

5. In the following head, in view of final saving, augmentation of provision through re-appropriation on 31 March 2012 was excessive:-

	Head			Actual expenditure (₹in lakh)	Excess + Saving -
3475.	Other General Economic Serv	vices			
108.	8. Urban Oriented Employment				
	Programmes				
(01)	Swarn Jayanti Shahari Rozga	r Yojana			
[10]	Development Work				
	0	15,71.60			
	S	35,25.39	51,78.20	51,20.93	- 57.27
	R	81.21			

A provision of  $\stackrel{?}{\underset{?}{?}}$  15,71.60 lakh was estimated to provide self-employment opportunities, development of various basic and physical amenities and social activities to uplift the urban population living below the poverty line. Further, additional funds of  $\stackrel{?}{\underset{?}{?}}$  81.21 lakh were provided through re-appropriation on 31 March 2012 in anticipation of receipt of more funds from the Government of India.

However, there was final saving of ₹ 57.27 lakh remained under the head, reasons for which have not been intimated (August 2012).

## Capital

#### Voted

- 1. In view of final saving of ₹ 2,57.03 lakh, provision of ₹ 4,26.48 lakh obtained in March 2012 through second supplementary grant to utilise the unspent amount received under Vocational Training Improvement Project was excessive.
- 2. Saving occurred mainly under the following heads :-

	Head		Total grant	Actual expenditure ( <i>₹in lakh</i> )	Excess + Saving -
	Capital Outlay on Other Social	al Services			
203.	Employment				
(04)	Training				
[01]	Tools and Plants				
	O	1,42.00	66.36	66.36	
	R	- 75.64			

An anticipated saving of ₹ 75.64 lakh was due to late receipt of sanction for purchase of machinery and equipments.

- 203. Employment
- (07) Vocational Training Improvement Project (under World Bank assistance)
- [01] Tools and Plants

O	0.04			
S	4,26.48	2,59.13	2,59.13	
R	- 1,67.39			

Provision of ₹ 4,26.48 lakh was obtained in March 2012 through second supplementary grant to utilise the unspent amount received under Vocational Training Improvement Project.

An anticipated saving of ₹ 1,67.39 lakh was due to non-purchase of computers and peripherals for 114 ITI's and SPIU because of non-fulfil the terms and conditions of World Bank by the suppliers.

## **GRANT No. 024 - EDUCATION, ART AND CULTURE**

Major heads: Revenue - 2070. Other Administrative Services,

2202. General Education,2203. Technical Education,

2204. Sports and Youth Services and

2205. Art and Culture

Capital - 4202. Capital Outlay on Education, Sports,

**Art and Culture and** 

6202. Loans Education, Sports, Art and Culture

		Total grant or appropriation	Actual expenditure (₹in thousand)	Excess + Saving -
Revenue				
Voted				
Original	1,03,28,22,88	1,09,83,69,60	1,04,69,57,66	- 5,14,11,94
Supplementary	6,55,46,72	1,00,00,00,00	1,01,00,01,00	3,11,11,51
Amount surrendered during the year (31 March 2012)				3,04,98,54
Charged				
Original	7	2.45	2.50	
Supplementary	2,58	2,65	2,59	- 6
Amount surrendered during the year (31 March 2012)				6
Capital				
Voted				
Original	48,03,60	20.25.20	00.05.56	0.40.72
Supplementary	41,31,69	89,35,29	80,85,56	- 8,49,73
Amount surrendered during the year (31 March 2012)				5,97,30

### Notes and comments:

#### Revenue

### Voted

- 1. In view of final saving of ₹ 5,14,11.94 lakh, provision of ₹ 6,55,46.70 lakh obtained in March 2012 through second supplementary grant, out of total supplementary grant of ₹ 6,55,46.72 lakh, was excessive.
- 2. Out of final saving of ₹ 5,14,11.94 lakh, a sum of ₹ 2,09,13.40 lakh remained unsurrendered.
- 3. Saving occurred mainly under the following heads:-

	Head		Total grant	Actual expenditure ( <i>₹in lakh</i> )	Excess + Saving -
2202.	General Education				
01.	Elementary Education				
101.	Government Primary Schools	3			
(02)	Upper Primary Schools for C	Sirls			
	O	33,00.58			
	_	22,22.00	29,84.52	29,84.45	- 0.07
	R	- 3,16.06	,	,	

	Head		Total grant	Actual expenditure ( <i>₹in lakh</i> )	Excess + Saving -
01. 101.	General Education Elementary Education Government Primary School Primary Schools for Boys	ls			
	O R	1,13,01.96	1,11,12.87	1,11,09.97	- 2.90
remaini	An anticipated saving of ₹ ing vacant.	5,05.15 lakh under	the above two	heads was attributed r	mainly to posts
102.	Elementary Education Assistance to Non-Governm Schools Upper Primary Schools for	·			
	O S R	4,25.00 0.01 - 79.99	3,45.02	3,45.01	- 0.01
102.	Elementary Education Assistance to Non-Governm Schools Primary Schools for Boys	nent Primary			
	O S R	4,40.00 0.01 - 1,34.00	3,06.01	3,06.01	
102.	Elementary Education Assistance to Non-Governm Schools Primary Schools for Girls	nent Primary			
	0	2,75.00			

An anticipated saving of ₹ 2,83.37 lakh under the above three heads was attributed mainly to less release of grants to Non- Government Primary Schools, detailed reasons for which have not been intimated (August 2012).

2,05.63

2,05.62

- 0.01

0.01

- 69.38

01. Elementary Education

S

R

- 197. Assistance to Block Panchayats/Intermediate level Panchayats
- (01) Upper Primary Schools (Boys)
- [01] Establishment Expenditure

O	20,68,67.80			
		18,84,75.76	18,63,73.17	- 21,02.59
R	- 1,83,92.04			

- 01. Elementary Education
- 197. Assistance to Block Panchayats/Intermediate level Panchayats
- (02) Upper Primary Schools (Girls)
- [01] Establishment Expenditure

	Head		Total grant	Actual expenditure ( <i>₹in lakh</i> )	Excess + Saving -
01.	General Education Elementary Education Assistance to Block Pancha	yats/Intermediate			
	level Panchayats Primary Schools (Boys) Establishment Expenditure				
	O	2,03,25.15	1,97,97.33	1,97,07.50	- 89.83
	R	- 5,27.82			
	Elementary Education Assistance to Block Pancha level Panchayats Inspection Establishment Expenditure	yats/Intermediate			
	O	44,15.25	39,92.86	39,83.64	- 9.22
	R	- 4,22.39	•	•	

Reasons for the saving of ₹ 22,83.24 lakh under the above four heads have not been intimated (August 2012).

- 01. Elementary Education
- 197. Assistance to Block Panchayats/Intermediate level Panchayats
- (12) Female Para-teacher

- 01. Elementary Education
- 800. Other expenditure
- (05) Madarsa School

0	17,60.00			
S	5,47.60	18,47.46	18,47.46	
R	- 4,60.14			

Provision of  $\stackrel{?}{\underset{?}{?}}$  17,60.00 lakh was estimated for honorarium to Madarsa Para-teachers. The target was 2619 Madarsa Para-teachers. Further, a sum of  $\stackrel{?}{\underset{?}{?}}$  5,47.60 lakh obtained in March 2012 through second supplementary grant due to receipt of more grants from the Government of India was excessive in view of anticipated saving under the head.

Provision of  $\stackrel{?}{\stackrel{?}{\sim}} 4,60.14$  lakh was re-appropriated to other heads on 31 March 2012 due to less release of grants to Madarsa schools.

	Head		Total grant	Actual expenditure (₹in lakh)	Excess + Saving -
2202.	General Education				
02.	Secondary Education				
101.	Inspection				
(01)	General expenditure				
	0	39,56.03			
			34,35.70	33,51.70	- 84.00
	R	- 5,20.33			

An anticipated saving of  $\stackrel{?}{\sim}$  5,20.33 lakh was attributed mainly to posts remaining vacant and non-payment to concerns under Special Services of Departments as the matter was under arbitration.

Reasons for the final saving of ₹ 84.00 lakh have not been intimated (August 2012).

- 02. Secondary Education
- 107. Scholarships
- (12) Pre-matric Scholarships to scavenger boys/ girls

O	1,11.00			
S	17,79.79	15,56.70	15,56.91	+ 0.21
R	- 3,34.09			

Provision of ₹ 1,11.00 lakh was estimated for pre-matric scholarships to scavenger students. Further, a sum of ₹ 17,79.79 lakh obtained in March 2012 through second supplementary grant due to receipt of more funds from the Government of India was excessive in view of anticipated saving under the head.

Provision of ₹ 3,34.09 lakh was re-appropriated to other heads on 31 March 2012 due to less receipt of applications from eligible students than estimated.

- 02. Secondary Education
- 109. Government Secondary Schools
- (01) Boys School

O	28,91,54.65			
S	1,23,82.36	29,40,94.27	28,30,84.07	- 1,10,10.20
R	- 74,42.74			

Provision of ₹ 1,23,82.36 lakh obtained in March 2012 through second supplementary grant for payment of pay and allowances to new employees and payment of dearness allowance at increased rate was unnecessary in view of anticipated saving and final saving under the head.

An anticipated saving of ₹ 74,42.74 lakh was due mainly to posts remaining vacant.

Reasons for the final saving of ₹ 1,10,10.20 lakh have not been intimated (August 2012).

- 02. Secondary Education
- 109. Government Secondary Schools
- (02) Girls School

An anticipated saving of ₹ 29,50.66 lakh was due mainly to posts remaining vacant.

Reasons for the final saving of ₹ 40,84.10 lakh have not been intimated (August 2012).

	Head		Total grant	Actual expenditure (₹ in lakh)	Excess + Saving -
2202.	General Education				
02.	Secondary Education				
109.	Government Secondary Scho	ols			
(07)	Rashtriya Madhyamik Siksha	ı Abhiyan			
[01]	Secondary Education Expedi	tion-			
	General expenditure				
	0	64,43.94			
			43,19.46	43,19.46	
	R	- 21,24.48			

Provision of  $\stackrel{?}{\stackrel{?}{\stackrel{?}{?}}}$  64,43.94 lakh was estimated for up-gradation of 1900 upper primary schools to secondary schools and 500 new additional faculty in Sr. Secondary Schools. However, due to non-receipt of funds from the Government of India, a sum of  $\stackrel{?}{\stackrel{?}{\stackrel{?}{?}}}$  21,24.48 lakh was re-appropriated to other heads on 31 March 2012.

- 02. Secondary Education
- 109. Government Secondary Schools
- (08) Girls Hostel
- [01] Girls Hostel-General expenditure

Provision of ₹ 33,54.70 lakh was estimated for construction of girls hostels in backward areas. However, due to non-receipt of funds from the Government of India, a sum of ₹ 15,86.01 lakh was re-appropriated to other heads on 31 March 2012.

- 02. Secondary Education
- 109. Government Secondary Schools
- (09) Model School
- [01] Model School-General expenditure

Provision of ₹ 14,45.00 lakh was estimated for establishment of Model Schools. However, due to non-receipt of funds from the Government of India, a sum of ₹ 1,88.37 lakh was re-appropriated to other heads on 31 March 2012.

- 03. University and Higher Education
- 103. Government Colleges and Institutes
- (01) Basic Training College

0	5,40.68			
S	1,32.00	4,91.11	4,90.78	- 0.33
R	- 1,81.57			

Provision of ₹ 1,32.00 lakh obtained in March 2012 through second supplementary grant due to receipt of more funds from the Government of India was unnecessary in view of anticipated saving under the head.

An anticipated saving of ₹ 1,81.57 lakh was due to late release of orders for payment of salary to regular lecturers appointed under Rajasthan Rural Education Service and regular pay scale to lecturers appointed through R.P.S.C. after completion of probation resulted in non-calculation of Income Tax and non-receipt of employees ID number, the pay bills of these employees could not be submitted to Treasuries.

	Head		Total grant	Actual expenditure ( <i>₹in lakh</i> )	Excess + Saving -
2202.	General Education				
03.	University and Higher Edu	acation			
103.	Government Colleges and	Institutes			
(02)	Government College (for 1	men)			
	0	2,73,07.21			
	S	78,01.03	3,50,43.71	3,46,98.68	- 3,45.03
	R	- 64.53			

Total saving of  $\ref{thmatcolor}$  4,09.56 lakh ( $\ref{thmatcolor}$  64.53 lakh and  $\ref{thmatcolor}$  3,45.03 lakh) was due to late release of orders for payment of pay to regular lecturers appointed under Rajasthan Rural Education Service and regular pay scale to lecturers appointed through R.P.S.C. after completion of probation resulted in non-calculation of LPC Income Tax and non-receipt of employees ID number, the pay bills of these employees could not be submitted to Treasuries.

- 03. University and Higher Education
- 103. Government Colleges and Institutes
- (08) Law College

Provision of ₹ 1,03.14 lakh was re-appropriated to other heads on 31 March 2012 due to posts of professors remained vacant.

- 03. University and Higher Education
- 800. Other expenditure
- (02) National Mission for Education through I.C.T.

Provision of  $\ref{7}1.27$  lakh was re-appropriated to other heads on 31 March 2012 due to less expenditure intimated by the Government Colleges.

- 04. Adult Education
- 200. Other Adult Education Programme
- (02) Saakshar Bharat Abhiyan

The provision of  $\ge 33,79.78$  lakh was estimated to implement the *Saakshar Bharat Programme* for the adults in the age group of 15 and above specially for women, SC, ST, Minorities and other deprived groups to make them literate. However, due to less receipt of funds from the Government of India for *Adult Education Programme* and subsequently less matching share was released by the State Government, the anticipated saving of  $\ge 6,76.07$  lakh was re-appropriated to other heads on 31 March 2012.

- 2203. Technical Education
- 102. Assistance to Universities for

**Technical Education** 

(05) Rajasthan Technical University, Kota

O	2,83.50			
S	0.01	1,47.00	1,47.00	
R	- 1,36.51			

Provision of ₹ 1,36.51 lakh was re-appropriated to other heads on 31 March 2012 due to non-release of grants to the University.

	Head		Total grant	Actual expenditure ( <i>₹in lakh</i> )	Excess + Saving -	
105.	Technical Education Polytechnics General expenditure					
	0	64,58.41	(2.71.21	(2, (0, 20	2.11	
	R	- 87.10	63,71.31	63,69.20	- 2.11	
	An anticipated saving of ₹ 87	.10 lakh was attr	ibuted mainly to some	posts remaining vacar	nt.	
	Other expenditure Technical Education Quality Programme	Reform				
	0	20,00.00	50.00	50.00		
	R	- 19,50.00	50.00	50.00	••	
receipt	Provision of ₹ 20,00.00 lakh was estimated for Technical Education Quality Reform Programme. In the scheme, 75 <i>percent</i> share was Government of India and the State share was 25 <i>percent</i> . However, due to non-receipt of funds from the Government of India and consequently non-release of State share, the anticipated saving of ₹ 19,50.00 lakh was re-appropriated to other heads on 31 March 2012.					
102. (01)	Sports and Youth Services Youth Welfare Programme for Nation Cadet Core Senior Division	or students				
	0	12,83.92	12,22.63	12,17.71	- 4.92	
	R	- 61.29	12,22.03	12,17.71	7.72	
	An anticipated saving of ₹ 61	.29 lakh was attr	ibuted to posts remaini	ng vacant.		
	Reasons for the final saving of	of ₹ 4.92 lakh hav	ve not been intimated (	August 2012).		
(02)	Youth Welfare Programme for Nation Service Scheme (5:7) College	or students				
	0	4,60.00	2.00.50	2.00.50		
	R	- 69.50	3,90.50	3,90.50		
	Youth Welfare Programme for Nation Service Scheme (5:7) Higher Secondary School	or students				
	0	3,75.50	2 65 95	2 65 95		
	R	- 1,09.65	2,65.85	2,65.85	••	
102. (03)	Youth Welfare Programme for Grants-in-aid to Rajasthan Bh Scout and Guides					
	0	8,44.60	7 65 12	7 65 12		
	S R	0.01 - 79.49	7,65.12	7,65.12	••	

Reasons for the anticipated saving of  $\stackrel{?}{\phantom{}}$  2,58.64 lakh under the above three heads have not been intimated (August 2012).

Head		Total grant	Actual expenditure ( <i>₹in lakh</i> )	Excess + Saving -
 Art and Culture Promotion of Arts and C Jawahar Kala Kendra	ulture			
O S R	4,15.09 0.02 - 95.30	3,19.81	3,19.81	

An anticipated saving of ₹ 95.30 lakh was attributed to less release of grants to Jawahar Kala Kendra against creation of capital assets.

4. Saving mentioned in note (3) above was offset by excess expenditure, which occurred mainly under the following heads:-

	Head		Total grant	Actual expenditure ( <i>₹in lakh</i> )	Excess + Saving -
2202.	General Education				
01.	Elementary Education				
102.	Assistance to Non Government	nent Primary			
	Schools				
(05)	Specific Schools				
	0	3,95.00			
	S	0.01	4,93.74	4,93.73	- 0.01
	P	98 73			

Additional funds of  $\stackrel{?}{\stackrel{?}{?}}$  98.73 lakh were provided through re-appropriation on 31 March 2012 due to release of more grants.

- 01. Elementary Education
- 197. Assistance to Block Panchayats/Intermediate

level Panchayats

(10) Grant to Panchayat Samitis for Primary Schools

Additional funds of  $\stackrel{?}{\stackrel{\checkmark}}$  54,94.06 lakh were provided through re-appropriation on 31 March 2012 due to release of more grants.

Reasons for the final saving of ₹ 10.46 lakh have not been intimated (August 2012).

- 02. Secondary Education
- 001. Direction and Administration
- (01) General expenditure

O	32,61.49			
S	32.10	34,13.03	33,96.97	- 16.06
R	1,19.44			

Additional funds of ₹ 1,19.44 lakh were provided through re-appropriation on 31 March 2012 due to increase in number of girls students for incentive who scored more than 75 *percent* marks in class X.

Reasons for the final saving of ₹ 16.06 lakh have not been intimated (August 2012).

	Head		Total grant	Actual expenditure (₹in lakh)	Excess + Saving -
2202.	General Education				
02.	Secondary Education				
107.	Scholarships				
(05)	Pre-matric Scholarships to str	idents of			
	Scheduled Castes				
	O	16,35.00	20,07.46	20,04.46	- 3.00
	R	3,72.46	.,	.,	
02.	Secondary Education				
107.	Scholarships				
(06)	Pre-matric Scholarships to str	idents of			
	Scheduled Tribes				
	0	12,75.00	15,46.43	15,46.54	+ 0.11
	R	2,71.43	•	·	

Provision of  $\ge 29,10.00$  lakh under the above two heads was estimated for pre-matric scholarships to the 145363 students of SC and 142659 students of ST. Further, additional funds of  $\ge 6,43.89$  lakh under the above two heads were provided through re-appropriation on 31 March 2012 for payment of scholarships at increased rate and increase in number of students.

- 02. Secondary Education
- 107. Scholarships
- (11) Pre-matric Scholarships to students of minority class

Provision of  $\stackrel{?}{\underset{?}{?}}$  8,00.00 lakh was estimated for pre-matric scholarships to the students of minority. Further, additional funds of  $\stackrel{?}{\underset{?}{?}}$  12,66.03 lakh were provided through re-appropriation on 31 March 2012 for payment of scholarships as per actual number of beneficiaries.

- 02. Secondary Education
- 110. Assistance to Non-Government Secondary Schools
- (02) Other Schools

O	19,50.00			
S	0.01	20,75.64	20,78.16	+ 2.52
R	1,25.63			

Additional funds of ₹ 1,25.63 lakh were provided through re-appropriation on 31 March 2012 due to release of more grants.

- 03. University and Higher Education
- 102. Assistance to Universities
- (01) Grants to Rajasthan University

0	49,00.00			
		55,00.00	55,00.00	
R	6,00.00			

	Head		Total grant	Actual expenditure ( <i>₹in lakh</i> )	Excess + Saving -
03.	General Education University and Higher Educat Assistance to Universities Grants to Jai Narain Vyas Un Jodhpur				
	O R	50,00.00 7,00.00	57,00.00	57,00.00	
102.	University and Higher Educat Assistance to Universities Grants to Sukhadia University				
	O R	18,00.00 6,59.00	24,59.00	24,59.00	
03. 102. (05)					
	O R	0.01 2,99.99	3,00.00	3,00.00	

Additional funds of ₹ 22,58.99 lakh under the above four heads were provided through re-appropriation on 31 March 2012 due to release of more grants to Universities.

- 03. University and Higher Education
- 103. Government Colleges and Institutes
- (03) Government Colleges (for women)

Additional funds of ₹ 18,38.62 lakh were provided through re-appropriation on 31 March 2012 due to payment of dearness allowance at increased rate and inclusion of employees of aided institutions.

- 03. University and Higher Education
- 104. Assistance to Non-Government

Colleges and Institutes

(01) Teachers Training College

Provision of  $\stackrel{?}{\stackrel{?}{?}}$  2,50.00 lakh was estimated to improve teachers education. Further, additional funds of  $\stackrel{?}{\stackrel{?}{?}}$  1,14.78 lakh were provided through re-appropriation on 31 March 2012 due to release of more grants to training colleges for payment of outstanding liabilities.

- 03. University and Higher Education
- 104. Assistance to Non-Government

Colleges and Institutes

(02) Colleges

O	10,60.00			
	,	13,63.89	13,63.69	- 0.20
R	3,03.89			

Additional funds of  $\stackrel{?}{\stackrel{?}{?}}$  3,03.89 lakh were provided through re-appropriation on 31 March 2012 to meet expenditure on pay and allowances of lecturers and non teaching staff of aided colleges.

	Head		Total grant	Actual expenditure ( <i>₹in lakh</i> )	Excess + Saving -
04. 200.	General Education Adult Education Other Adult Education Progra Through the Director, Literac Continuous Education				
	O R	7,42.52 4,00.47	11,42.99	11,42.58	- 0.41

The provision of  $\ref{7}$ ,42.52 lakh was estimated to literate the persons of 15-35 age group illiterates through Continuous Education Centres specially literate the women to prepare them for self employment through vocational training, teach them to take care of health and family welfare programme and to get free the society from illiteracy. Further, additional funds of  $\ref{4}$ ,00.47 lakh were provided through re-appropriation on 31 March 2012 for payment of outstanding liabilities from State Share.

- 05. Language Development
- 103. Sanskrit Education
- (02) Sanskrit College

O	13,23.68			
S	12.72	14,44.18	14,44.18	
R	1,07.78			

Additional funds of ₹ 1,07.78 lakh were provided through re-appropriation on 31 March 2012 due to payment of pay and allowances of employees of Non-Government Aided Educational Institutions through this head and payment of increased pay and arrears to College Lecturers as per the decision of Hon'ble High Court.

- 05. Language Development
- 103. Sanskrit Education
- (04) Assistance to Non-Government Sanskrit Institutions
- [01] Other Institutions

O	2,00.00			
S	0.01	4,07.05	4,07.05	
R	2,07.04			

Additional funds of  $\stackrel{?}{\phantom{}}$  2,07.04 lakh were provided through re-appropriation on 31 March 2012 mainly for release of grants to Non-Government Aided Educational Institutions.

- 80. General
- 003. Training
- (03) District Education and Training School

0	27,71.40			
S	1.00	33,41.80	33,41.43	- 0.37
R	5,69.40			

Reasons for providing additional funds of ₹ 5,69.40 lakh through re-appropriation on 31 March 2012 have not been intimated (August 2012).

- 2203. Technical Education
- 104. Assistance to Non-Government Technical

Colleges and Institutes

(04) Manak Lal Verma Textile Institure,

Bhilwara

0	1,27.00			
S	0.01	1,90.00	1,90.00	
R	62.99			

Reasons for providing additional funds of ₹ 62.99 lakh through re-appropriation on 31 March 2012 have not been intimated (August 2012).

Head		Total grant	Actual expenditure ( <i>₹in lakh</i> )	Excess + Saving -
Technical Education Assistance to Non-Governme Colleges and Institutes Engineering College, Bharat				
O R	50.00 1,79.31	2,29.31	2,29.31	

Additional funds of ₹ 1,79.31 lakh were provided through re-appropriation on 31 March 2012 for construction of approach roads and land acquisition for Engineering College, Bharatpur.

104. Assistance to Non-Government Technical

Colleges and Institutes

(10) Women Engineering College, Ajmer

0	60.00			
S	0.01	2,60.00	2,60.00	
R	1,99.99			

Additional funds of ₹ 1,99.99 lakh were provided through re-appropriation on 31 March 2012 due to receipt of more funds from the Government of India for construction of SC/ST girls hostels in Women Engineering College, Ajmer under *Babu Jagjeevan Ram Yojana*.

- 2204. Sports and Youth Services
- 104. Sports and Games
- (03) Play and Club
- [01] Establishment of fund for Navachar

Reasons for providing additional funds of  $\ge$  1,50.00 lakh through re-appropriation on 31 March 2012 have not been intimated (August 2012).

- 2205. Art and Culture
- 102. Promotion of Arts and Culture
- (03) Incentive to Sangeet Natak Academy

O	1,33.00			
S	0.01	3,04.10	3,04.10	
R	1,71.09			

Reasons for providing additional funds of ₹ 1,71.09 lakh through re-appropriation on 31 March 2012 have not been intimated (August 2012).

- 102. Promotion of Arts and Culture
- (12) Grants-in-aid to Autonomous Bodies and Voluntary Agencies

Additional funds of ₹ 1,77.05 lakh were provided through re-appropriation on 31 March 2012 due to release of funds to various Voluntary Institutions those are doing work relating to Art and Culture.

- 102. Promotion of Arts and Culture
- (15) Amber Development and Management Authority

O	5,50.00			
S	0.02	7,37.62	7,37.62	
R	1,87.60			

Reasons for providing additional funds of ₹ 1,87.60 lakh through re-appropriation on 31 March 2012 have not been intimated (August 2012).

5. In view of final saving under the following head, augmentation of provision through re-appropriation on 31 March 2012 was excessive:-

	Head		Total grant	Actual expenditure (₹in lakh)	Excess + Saving -
2202.	General Education				
01.	Elementary Education				
101.	Government Primary Schools	3			
(05)	Primary Schools (through the	Director,			
	Sanskrit Education)				
	0	67,92.00			
		- ,	1,16,56.98	86,57.01	- 29.99.97
	R	48,64.98	_,,_	,	,

Additional funds of ₹ 48,64.98 lakh were provided through re-appropriation on 31 March 2012 for payment of pay and allowances to Non-Government Aided Educational Institutions and employees of Sanskrit Education engaged under *Sarva Siksha Abhiyan* were highly excessive as the Sanskrit Education Department was deposited two cheques amounting to ₹ 30,00.00 lakh in the Government account with the consent of State Government. These cheques were received from *Prarambhik Shiksha Parishad* on account of payment of pay and allowances to staff engaged under *Sarva Siksha Abhiyan* and this amount was the part of funds received directly from the Government of India under *Sarva Siksha Abhiyan*. This transaction was absolute violation of Government Financial Rules.

# Capital

#### Voted

- 1. In view of final saving of ₹ 8,49.73 lakh, provision of ₹ 41,31.68 lakh obtained in March 2012 through second supplementary grant, out of total supplementary grant of ₹ 41,31.69 lakh, was excessive.
- 2. Out of final saving of ₹ 8,49.73 lakh, a sum of ₹ 2,52.43 lakh remained unsurrendered.

- 1.00.00

3. Saving occurred mainly under the following heads:-

Head		Total grant	Actual expenditure ( <i>₹in lakh</i> )	Excess + Saving -
Capital Outlay on Education,	Sport,			
Art and Culture	-			
Technical Education				
Polytechnics				
Construction work for IIIT				
0	1,00.00			
	Capital Outlay on Education, Art and Culture Technical Education Polytechnics Construction work for IIIT	Capital Outlay on Education, Sport, Art and Culture Technical Education Polytechnics Construction work for IIIT	Capital Outlay on Education, Sport, Art and Culture Technical Education Polytechnics Construction work for IIIT	expenditure (₹in lakh)  Capital Outlay on Education, Sport, Art and Culture Technical Education Polytechnics Construction work for IIIT

Reasons for surrendering the entire provision of  $\stackrel{?}{\underset{?}{?}}$  1,00.00 lakh on 31 March 2012 have not been intimated (August 2012).

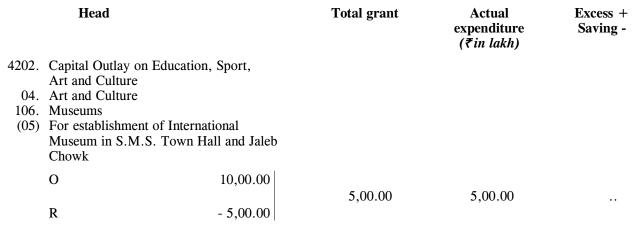
- 03. Sports and Youth Services
- 102. Sport Stadia

R

(01) Through the Sport Department-District Sports Complex

O	50.00			
S	6,63.60	5,13.60	3,17.40	- 1,96.20
R	- 2,00.00			

Reasons for the anticipated saving of  $\stackrel{?}{\stackrel{?}{?}}$  2,00.00 lakh and final saving of  $\stackrel{?}{\stackrel{?}{?}}$  1,96.20 lakh have not been intimated (August 2012).



An anticipated saving of ₹ 5,00.00 lakh was attributed to late release of work order by executive agency Amber Development and Management Authority for establishment of International Museum in Sawai Man Singh Town Hall.

- 04. Art and Culture
- 800. Other expenditure
- (01) Arabic and Persian Research Institute

Centre

O 38.87 38.87 0.85 - 38.02

Reasons for the final saving of ₹ 38.02 lakh have not been intimated (August 2012).

4. Saving mentioned in note (3) above was offset by excess expenditure, which occurred mainly under the following head:-

	Head		Total grant	Actual expenditure ( <i>₹in lakh</i> )	Excess + Saving -
	Capital Outlay on Education, Art and Culture	Sport,			
	Art and Culture				
106.	Museums				
(02)	Archaeology and Survey (50:	50)			
	O	1,45.52	3,53.80	3,53.67	- 0.13
	R	2,08.28	3,33.00	3,33.07	0.13

Additional funds of  $\stackrel{?}{\phantom{}}$  2,08.28 lakh were provided through re-appropriation on 31 March 2012 for protection work of old materials in museums.

#### GRANT No. 025 - TREASURY AND ACCOUNTS ADMINISTRATION

Major head: Revenue - 2054. Treasury and Accounts Administration

		Total grant or appropriation	Actual expenditure ( <i>₹in thousand</i> )	Excess + Saving -
Revenue				
Voted				
Original	1,17,46,55	1,20,03,55	1,17,02,48	- 3,01,07
Supplementary	2,57,00	-,,,	_,,,	-,,
Amount surrendered during the year (31 March 2012)				3,00,99
Charged				
Original	4	68	57	- 11
Supplementary	64			
Amount surrendered during the year (31 March 2012)				10

#### Notes and comments:

#### Revenue

#### Voted

- 1. Provision of ₹ 2,57.00 lakh obtained in March 2012 through second supplementary grant mainly to meet expenditure on computerisation of treasuries under Mission Mode Project was unnecessary as the actual expenditure was even less than the original budget estimates.
- 2. Saving occurred mainly under the following heads :-

	Head		Total grant	Actual expenditure (₹in lakh)	Excess + Saving -
097.	Treasury and Accounts Ac Treasury Establishment Treasury Establishment	lministration			
	O R	68,64.42	67,80.05	67,89.24	+ 9.19

An anticipated saving of ₹ 84.37 lakh was attributed mainly to 512 posts remaining vacant in Treasuries and Sub-Treasuries.

Reasons for the final excess of ₹ 9.19 lakh have not been intimated (August 2012).

#### 098. Local Fund Audit

(01) Director, Local Fund Accounts

O	20,80.79			
		19,13.31	19,11.41	- 1.90
R	- 1,67.48			

An anticipated saving of ₹ 1,67.48 lakh was attributed mainly to 121 posts remaining vacant against 561 sanctioned posts.

# GRANT No. 025 - (Concld.)

	Head		Total grant	Actual expenditure ( <i>₹in lakh</i> )	Excess + Saving -
800.	Treasury and Accounts A Other expenditure Director, Inspection	Administration			
	O	6,66.84	6,00.10	5,99.95	- 0.15
	R	- 66.74	•	,	

An anticipated saving of  $\stackrel{?}{\stackrel{\checkmark}}$  66.74 lakh was attributed mainly to 18 posts remaining vacant under various cadres.

### GRANT No. 026 - MEDICAL AND PUBLIC HEALTH AND SANITATION

Major heads: Revenue - 2210. Medical and Public Health,

2211. Family Welfare and

3606. Aid Materials and Equipment

Capital - 4210. Capital Outlay on Medical and Public Health and

6210. Loans for Medical and Public Health

		Total grant or appropriation	Actual expenditure ( <i>₹in thousand</i> )	Excess + Saving -
Revenue				
Voted				
Original	27,52,39,92	31,77,79,36	29,84,60,76	- 1,93,18,60
Supplementary	4,25,39,44	31,77,79,30	29,04,00,70	- 1,93,10,00
Amount surrendered during the year (31 March 2012)				2,05,71,76
Charged				
Original	27,02	90,01	58,11	- 31,90
Supplementary	62,99	90,01	30,11	- 31,90
Amount surrendered during the year (31 March 2012)				33,54
Capital				
Voted				
Original	31,86,13	62,16,80	35,75,45	- 26,41,35
Supplementary	30,30,67	02,10,00	33,73,43	20,41,55
Amount surrendered during the year (31 March 2012)				26,22,69

### Notes and comments:

#### Revenue

#### Voted

- 1. In view of final saving of ₹ 1,93,18.60 lakh, provision of ₹ 4,25,39.28 lakh obtained in March 2012 through second supplementary grant, out of total supplementary grant of ₹ 4,25,39.44 lakh, was excessive.
- 2. In the context of final saving of ₹ 1,93,18.60 lakh, the surrender of ₹ 2,05,71.76 lakh was excessive.
- 3. Saving occurred mainly under the following heads:-

	Head		Total grant	Actual expenditure ( <i>₹in lakh</i> )	Excess + Saving -
01. 001.	Medical and Public Health Urban Health Services- Allo Direction and Administration Head Office establishment				
	O R	45,76.72	43,31.03	43,31.06	+ 0.03

An anticipated saving of ₹ 2,45.69 lakh was attributed mainly to posts remaining vacant.

	Head		Total grant	Actual expenditure ( <i>₹in lakh</i> )	Excess + Saving -
2210.	Medical and Public Health				
01.	Urban Health Services- Allo	pathy			
102.	Employees State Insurance S	Scheme			
(02)	Hospital and Dispensaries				
	0	48,42.26			
			47,07.73	47,04.88	- 2.85
	R	- 1,34.53			

An anticipated saving of ₹ 1,34.53 lakh was attributed mainly to 193 posts remaining vacant in various cadres and non-supply of medicines by some suppliers during the year.

- 01. Urban Health Services- Allopathy
- 110. Hospital and Dispensaries
- (01) Teaching Hospitals
- [01] Jawahar Lal Nehru Hospital, Ajmer

An anticipated saving of ₹ 1,44.28 lakh was attributed mainly to posts remaining vacant.

- 01. Urban Health Services- Allopathy
- 110. Hospital and Dispensaries
- (01) Teaching Hospitals
- [04] P. B. M. Men's Hospital, Bikaner

An anticipated saving of ₹ 5,37.71 lakh was attributed mainly to posts remaining vacant and less expenditure incurred on drugs and medicines.

Reasons for the final saving of ₹ 25.89 lakh have not been intimated (August 2012).

- 01. Urban Health Services- Allopathy
- 110. Hospital and Dispensaries
- (01) Teaching Hospitals
- [08] Sawai Man Singh Hospital, Jaipur

An anticipated saving of ₹ 6,39.90 lakh was attributed mainly to posts remaining vacant.

Reasons for the final excess of ₹ 17.05 lakh have not been intimated (August 2012).

- 01. Urban Health Services- Allopathy
- 110. Hospital and Dispensaries
- (01) Teaching Hospitals
- [10] Zanana Hospital, Jaipur

An anticipated saving of ₹ 1,28.49 lakh was attributed mainly to posts remaining vacant.

Reasons for the final saving of ₹ 7.62 lakh have not been intimated (August 2012).

	Head		Total grant	Actual expenditure ( <i>₹in lakh</i> )	Excess + Saving -
01. 110. (01)	Medical and Public Health Urban Health Services- Allon Hospital and Dispensaries Teaching Hospitals T. B. Hospital, Jaipur	oathy			
	0	7,34.86	6,52.19	6,51.58	- 0.61
	R	- 82.67	0,32.19	0,31.36	- 0.01
	An anticipated saving of ₹ 82	2.67 lakh was at	tributed mainly to posts	remaining vacant.	
110. (01)	Urban Health Services- Allon Hospital and Dispensaries Teaching Hospitals New Zanana Hospital Jaipur	oathy			
	0	9,89.53	8,99.19	9 07 76	1 42
	R	- 90.34	8,99.19	8,97.76	- 1.43
	An anticipated saving of ₹ 90	0.34 lakh was at	tributed mainly to posts	remaining vacant.	
110. (01)	Urban Health Services- Allop Hospital and Dispensaries Teaching Hospitals Mahatma Gandhi Hospital, Jo	•			
	0	25,85.28	24,78.97	24,78.77	0.20
	R	- 1,06.31	24,78.97	24,76.77	- 0.20
110. (01)	Urban Health Services- Allop Hospital and Dispensaries Teaching Hospitals Ummed Hospital, Jodhpur	oathy			
	0	19,83.19	17,58.21	17,58.11	- 0.10
	R	- 2,24.98	17,50.21	17,50.11	- 0.10

An anticipated saving of  $\stackrel{?}{\stackrel{?}{\sim}} 3,31.29$  lakh under the above two heads was attributed mainly to posts remaining vacant.

- 01. Urban Health Services- Allopathy
- 110. Hospital and Dispensaries
- (01) Teaching Hospitals
- [24] Maharana Bhupal Government Hospital,

Udaipur

An anticipated saving of  $\stackrel{?}{\underset{?}{?}}$  3,77.62 lakh was attributed mainly to posts remaining vacant and the salary payment of staff engaged at Trauma Centre made through amount received under CSS .

	Head		Total grant	Actual expenditure ( <i>₹in lakh</i> )	Excess + Saving -
2210.	Medical and Public Health				
01.	Urban Health Services- Allo	pathy			
110.	Hospital and Dispensaries				
(01)	Teaching Hospitals				
[31]	Maharao Bhim Singh Hospit	al, Kota			
	0	19,71.20			
			17,95.91	17,95.62	- 0.29
	R	- 1,75.29			

- 01. Urban Health Services- Allopathy
- 110. Hospital and Dispensaries
- (01) Teaching Hospitals
- [33] New Hospital, Kota

An anticipated saving of ₹ 1,24.72 lakh was attributed mainly to posts remaining vacant.

- 01. Urban Health Services- Allopathy
- 110. Hospital and Dispensaries
- (02) Mobile Hospitals
- [01] Mobile Surgical Unit, Jaipur

Reasons for the anticipated saving of ₹ 1,49.96 lakh have not been intimated (August 2012).

- 01. Urban Health Services- Allopathy
- 110. Hospital and Dispensaries
- (03) Other Hospitals and Dispensaries
- [01] General Hospital

An anticipated saving of ₹ 10,92.70 lakh was attributed mainly to posts remaining vacant.

Reasons for the final excess of ₹ 1,78.32 lakh have not been intimated (August 2012).

- 01. Urban Health Services- Allopathy
- 110. Hospital and Dispensaries
- (03) Other Hospitals and Dispensaries
- [03] T.B. Clinic

An anticipated saving of ₹ 1,74.81 lakh was attributed mainly to posts remaining vacant.

	Head		Total grant	Actual expenditure ( <i>₹in lakh</i> )	Excess + Saving -
2210.	Medical and Public Health				
01.	Urban Health Services- Allo	pathy			
110.	Hospital and Dispensaries				
(03)	Other Hospitals and Dispens	aries			
[06]	Dispensaries and Aid Posts				
	0	44,81.11			
	S	0.01	41,50.78	41,50.77	- 0.01
	R	- 3,30.34			

An anticipated saving of ₹ 3,30.34 lakh was attributed mainly to posts remaining vacant.

- 01. Urban Health Services- Allopathy
- 196. Assistance to Zila Parishads/ District

level Panchayats

- (01) District level Establishment
- [03] T. B. Clinic

An anticipated saving of ₹ 1,20.56 lakh was attributed mainly to posts remaining vacant.

02. Urban Health Services-

Other System of Medicine

- 101. Ayurveda
- (01) Direction and Administration

An anticipated saving of  $\ge$  3,30.01 lakh was attributed mainly to posts remaining vacant and less payment of arrear of ACP than estimated.

Reasons for the final excess of ₹ 6.12 lakh have not been intimated (August 2012).

02. Urban Health Services-

Other System of Medicine

- 101. Ayurveda
- (03) Education
- [01] Ayurvedic College, Udaipur

An anticipated saving of  $\ge$  1,50.48 lakh was attributed mainly to posts remaining vacant and non-admission of students in college because of non recognition from C.C.I.M.

- 03. Rural Health Services- Allopathy
- 103. Primary Health Centres
- (01) Primary Health Centres

An anticipated saving of ₹ 22,35.87 lakh was attributed mainly to posts remaining vacant.

	Head		Total grant	Actual expenditure ( <i>₹in lakh</i> )	Excess + Saving -
03. 104.	Medical and Public Health Rural Health Services- Al Community Health Centre Community Health Centre	llopathy es			
	O S R	2,21,77.48 6,73.32 - 12.88.75	2,15,62.05	2,16,65.69	+ 1,03.64

An anticipated saving of ₹ 12,88.75 lakh was attributed mainly to posts remaining vacant.

Reasons for the final excess of ₹ 1,03.64 lakh have not been intimated (August 2012).

- 03. Rural Health Services- Allopathy
- 197. Assistance to Block Panchayats/ Intermediate level Panchayats
- (01) Block level establishment
- [01] Primary Health Centres

An anticipated saving of ₹ 17,24.28 lakh was attributed mainly to posts remaining vacant.

Reasons for the final excess of ₹ 6.35 lakh have not been intimated (August 2012).

04. Rural Health Services-

Other Systems of Medicine

- 101. Ayurveda
- (01) Hospital and Dispensaries

An anticipated saving of  $\ge 26,33.16$  lakh was attributed mainly to posts remaining vacant and less payment of arrear of ACP than estimated.

Reasons for the final excess of ₹ 5,42.03 lakh have not been intimated (August 2012).

05. Medical Education, Training and

Research

- 105. Allopathy
- (01) Education
- [02] Medical College, Bikaner

An anticipated saving of ₹ 4,19.17 lakh was attributed mainly to posts remaining vacant.

Reasons for the final saving of ₹ 9.27 lakh have not been intimated (August 2012).

05. Medical Education, Training and

Research

- 105. Allopathy
- (01) Education
- [03] Medical College, Udaipur

0	32,51.60			
S	1,12.75	31,41.45	31,40.67	- 0.78
R	- 2,22.90			

An anticipated saving of ₹ 2,22.90 lakh was attributed mainly to posts remaining vacant.

	Head		Total grant	Actual expenditure ( <i>₹in lakh</i> )	Excess + Saving -
2210.	Medical and Public Health				
05.	Medical Education, Training	g and			
	Research				
105.	Allopathy				
(01)	Education				
[04]	Medical College, Ajmer				
	0	30,07.67			
	S	1,64.75	29,56.90	29,56.43	- 0.47
	R	- 2,15.52			

Provision of ₹ 1,64.75 lakh obtained in March 2012 through second supplementary grant was unnecessary in view of anticipated saving under the head.

An anticipated saving of ₹ 2,15.52 lakh was attributed mainly to posts remaining vacant.

05. Medical Education, Training and

Research

- 105. Allopathy
- (01) Education
- [05] Medical College, Jodhpur

O 33,73.60 S 1,85.00 R -1,65.41 33,93.19 33,92.40 -0.79

An anticipated saving of ₹ 1,65.41 lakh was attributed mainly to posts remaining vacant.

05. Medical Education, Training and

Research

- 105. Allopathy
- (01) Education
- [06] Medical College, Kota

0	27,39.50			
S	1,91.75	28,41.43	28,23.88	- 17.55
R	- 89.82			

An anticipated saving of ₹ 89.82 lakh was attributed mainly to posts remaining vacant.

Final saving of ₹ 17.55 lakh was due to deposit of unspent amount of ₹ 14.29 lakh pertaining to salary head of Trauma Centre.

- 06. Public Health
- 101. Prevention and Control of Diseases
- (01) National Malaria Eradication

Programme

O 65,47.32 52,65.41 52,66.88 + 1.47

An anticipated saving of ₹ 12,81.91 lakh was attributed mainly to posts remaining vacant

GRANT No. 026 - (Contd.)					
	Head		Total grant	Actual expenditure (₹in lakh)	Excess + Saving -
06. 101.	Medical and Public Health Public Health Prevention and Control of Di National Leprosy Control Pro				
	O R	5,02.26	4,11.94	4,11.93	- 0.01
	An anticipated saving of ₹ 90	.32 lakh was attribu	ted mainly to posts ren	naining vacant.	
101. (14)	Public Health Prevention and Control of Di Externally Aided Schemes Health Development Program State Level				
	0	24,60.13	16 51 02	16 51 02	
	R	- 8,08.20	16,51.93	16,51.93	••

An anticipated saving of  $\stackrel{?}{\stackrel{?}{\sim}} 8,08.20$  lakh was attributed mainly to less receipt of funds from the Government of India.

- 06. Public Health
- 104. Drug Control
- (01) Drug Control Establishment
- [01] Through the Director, Medical and Health Services

An anticipated saving of ₹ 1,19.30 lakh was attributed mainly to posts remaining vacant.

- 06. Public Health
- 107. Public Health Laboratories
- (01) Bacteriological Laboratories

An anticipated saving of ₹ 1,64.44 lakh was attributed mainly to posts remaining vacant.

- 06. Public Health
- 197. Assistance to Block Panchayats/ Intermediate level Panchayats
- (01) Block level establishment
- [01] Block Chief Medical Officer

An anticipated saving of ₹ 5,95.92 lakh was attributed mainly to posts remaining vacant.

128					
		GRANT No. (	026 - (Contd.)		
	Head		Total grant	Actual expenditure (₹in lakh)	Excess + Saving -
003.	Family Welfare Training Training of Auxiliary Nurses Dai and Female Health Super				
	0	13,79.10	10.50.00	12 50 21	. 0.01
	R	- 99.87	12,79.23	12,79.24	+ 0.01
	An anticipated saving of ₹ 99	0.87 lakh was attribu	ted mainly to posts rer	naining vacant.	
(03)	Compensation Step for Population Control Implementation of New Popu Policy	ılation			
	0	3,68.97			
	R	3,68.97 - 1,14.59	2,54.38	2,54.38	••
	An anticipated saving of ₹ 1,	14.59 lakh was attri	buted mainly to less re	lease of grants.	
(01)	Assistance to Zila Parishads/ level Panchayats District level establishment District Family Welfare Bure				
	0	25,24.80			
	R	- 3,20.38	22,04.42	22,04.42	
	An anticipated saving of ₹ 3,		huted mainly to nosts t	emaining vacant	
(01)	Assistance to Block Panchayat Intermediate level Panchayats Block level establishment Rural Family Welfare Centre Primary Health Centres	ats/ s	carry to posts i		
	0	17,72.52	15 22 24	15 40 17	16.02
	R	- 2,40.28	15,32.24	15,49.17	+ 16.93
	An anticipated saving of ₹ 2,	40.28 lakh was attri	buted mainly to posts i	remaining vacant.	
	Reasons for the final excess of	of ₹ 16.93 lakh have	not been intimated (A	ugust 2012).	
107	Assistance to Block Panchave	nte/			

197. Assistance to Block Panchayats/ Intermediate level Panchayats

(01) Block level establishment

[02] Rural Sub-Centres

2,97,94.92 0 2,80,13.41 2,81,01.24  $+\ 87.83$ - 17,81.51 R

An anticipated saving of ₹ 17,81.51 lakh was attributed mainly to posts remaining vacant.

Reasons for the final excess of ₹ 87.83 lakh have not been intimated (August 2012).

	Head		Total grant	Actual expenditure ( <i>₹in lakh</i> )	Excess + Saving -
200.	Family Welfare Other Services and Supplies Conventional Contraceptives				
	O R	14,00.00	4,67.60	4,67.61	+ 0.01

A provision of  $\mathbf{t}$  14,00.00 lakh was estimated in anticipation of material to be received from the Government of India but due to less receipt of conventional contraceptives from the Government of India, there was an anticipated saving of  $\mathbf{t}$  9,32.40 lakh under the head.

- 800. Other expenditure
- (02) National Rural Health Mission (NRHM)
- [03] National Rural Health Mission (NRHM) (15:85)

Reasons for the anticipated saving of  $\ \ 7,21.79$  lakh and final excess of  $\ \ \ 3,76.80$  lakh have not been intimated (August 2012).

4. Saving mentioned in note (3) above was offset by excess expenditure, which occurred mainly under the following heads:-

	Head		Total grant	Actual expenditure ( <i>₹in lakh</i> )	Excess + Saving -
2210.	Medical and Public Health				
01.	Urban Health Services- Allo	pathy			
196.	Assistance to Zila Parishads/				
	level Panchayats				
(01)	District level establishment				
[01]	Regional and District Establi	shment			
	0	16,37.81			
	S	1,36.02	23,75.35	23,75.35	
	R	6,01.52			

Additional funds of  $\ge$  6,01.52 lakh were provided through re-appropriation on 31 March 2012 due to increase in rates of contract and medicines.

- 03. Rural Health Services- Allopathy
- 197. Assistance to Block Panchayats/ Intermediate level Panchayats
- (01) Block level establishment
- [03] Health Sub-Centres

0	20,31.11			
S	2,44.38	25,68.51	25,68.51	
R	2,93.02			

Additional funds of  $\stackrel{?}{\stackrel{?}{?}} 2,93.02$  lakh were provided through re-appropriation on 31 March 2012 due to payment of dearness allowance at increased rate and increased expenditure on maintenance of machinery.

	Head		Total grant	Actual expenditure ( <i>₹in lakh</i> )	Excess + Saving -
2210.	Medical and Public Health				
05.	Medical Education, Training	and			
	Research				
105.	Allopathy				
(01)	Education				
[01]	Medical College, Jaipur				
	0	83,05.28			
	S	4,57.50	96,41.67	96,40.28	- 1.39
	R	8,78.89			

Additional funds of ₹ 8,78.89 lakh were provided through re-appropriation on 31 March 2012 due to payment of dearness allowance at increased rate, increase in rates of contract and revision in rates of scholarships.

- 06. Public Health
- 101. Prevention and Control of Diseases
- (14) Externally Aided Schemes
- [02] Health Development Programme-District Level

Additional funds of  $\stackrel{?}{\sim} 95.50$  lakh were provided through re-appropriation on 31 March 2012 due to receipt of more funds from the Government of India.

- 2211. Family Welfare
- 800. Other expenditure
- (02) National Rural Health Mission (NRHM)
- [02] State wide Emergency Ambulance Services (EMRI) (50:50)

Additional funds of  $\ge 2,76.92$  lakh were provided through re-appropriation on 31 March 2012 due to receipt of more funds from the Government of India.

## Capital

#### Voted

1. In view of final saving of ₹ 26,41.35 lakh, provision of ₹ 25,30.66 lakh obtained in March 2012 through second supplementary grant, out of total supplementary grant of ₹ 30,30.67 lakh, was unnecessary.

2. Saving occurred mainly under the following heads:-

	Head		Total grant	Actual expenditure ( <i>₹in lakh</i> )	Excess + Saving -
4210.	Capital Outlay on Med	dical and			
	Public Health				
01.	Urban Health Services	3			
110.	Hospital and Dispensa	ries			
(12)	Works under XIII Fin	ance Commission			
[90]	Works				
	0	17,86.41			
	S	2,54.56	6,64.08	6,65.48	+ 1.40
	R	- 13,76.89			

Reasons for the anticipated saving of ₹ 13,76.89 lakh have not been intimated (August 2012).

03. Medical Education, Training and

Research

- 105. Allopathy
- (07) Other expenditure
- [02] Medical College, Bikaner

Reasons for the anticipated saving of ₹ 1,04.83 lakh have not been intimated (August 2012).

03. Medical Education, Training and

Research

- 105. Allopathy
- (07) Other expenditure
- [03] Medical College, Udaipur

Reasons for the anticipated saving of ₹ 1,20.23 lakh have not been intimated (August 2012).

03. Medical Education, Training and

Research

- 105. Allopathy
- (07) Other expenditure
- [05] Medical College, Jodhpur

Reasons for the anticipated saving of ₹ 10,56.43 lakh have not been intimated (August 2012).

Final saving of ₹ 11.74 lakh was due to deposit of unspent amount relating to 2009-10.

### **GRANT No. 027 - DRINKING WATER SCHEME**

Major heads: Revenue - 2215. Water Supply and Sanitation

Capital - 4215. Capital Outlay on Water Supply and

Sanitation

		Total grant or appropriation	Actual expenditure (₹in thousand)	Excess + Saving -
Revenue				
Voted				
Original	16,65,28,69	17,88,75,28	17,54,90,22	- 33,85,06
Supplementary	1,23,46,59	, , ,	, , ,	, ,
Amount surrendered during the year (31 March 2012)				26,54,45
Charged				
Original	5,00	5,00	4,60	- 40
Supplementary		2,00	7,00	
Amount surrendered during the year (31 March 2012)				30
Capital				
Voted				
Original	14,73,74,66	14,73,74,66	8,80,56,60	- 5,93,18,06
Supplementary		11,70,71,00	2,00,00,00	2,72,12,00
Amount surrendered during the year (31 March 2012)				5,63,16,31

#### Notes and comments:

## Revenue

### Voted

- 1. In view of final saving of ₹ 33,85.06 lakh, provision of ₹ 1,23,46.59 lakh obtained in March 2012 through second supplementary grant was excessive.
- 2. Out of final saving of ₹ 33,85.06 lakh, a sum of ₹ 7,30.61 lakh remained unsurrendered.
- 3. Saving occurred mainly under the following heads:-

	Head		Total grant	Actual expenditure ( <i>₹in lakh</i> )	Excess + Saving -
01. 101.	Water Supply and Sanitation Water Supply Urban Water Supply Progra Water Supply Scheme, Jodh				
	O R	46,71.85	46,57.09	44,42.52	- 2,14.57

Reasons for the anticipated saving of  $\ge$  14.76 lakh and final saving of  $\ge$  2,14.57 lakh have not been intimated (August 2012).

	Head		Total grant	Actual expenditure (₹in lakh)	Excess + Saving -
	Water Supply and Sanitation				
	Water Supply				
101.	Urban Water Supply Program	nmes			
(11)	Water Supply Scheme, Udair	our			
	O	35,14.42			
			33,73.16	33,54.27	- 18.89
	R	- 1,41.26			

An anticipated saving of ₹ 1,41.26 lakh was attributed to posts remaining vacant and less expenditure on power and water charges for maintenance of Water Supply Scheme, Udaipur.

Reasons for the final saving of ₹ 18.89 lakh have not been intimated (August 2012).

- 01. Water Supply
- 101. Urban Water Supply Programmes
- (12) Other Urban Water Supply Schemes

O	3,10,66.29			
S	32,00.00	3,27,82.34	3,26,17.19	- 1,65.15
R	- 14,83.95			

Provision of ₹ 32,00.00 lakh obtained in March 2012 through second supplementary grant to meet expenditure on water and power charges under Other Urban Water Supply Schemes was excessive in view of anticipated saving and final saving under the head.

An anticipated saving of ₹ 14,83.95 lakh was attributed to posts remaining vacant and less expenditure on power and water charges.

Reasons for the final saving of ₹ 1,65.15 lakh have not been intimated (August 2012).

- 01. Water Supply
- 101. Urban Water Supply Programmes
- (14) Summer Season Contingency

An anticipated saving of ₹ 98.02 lakh was attributed to less expenditure on repairs and maintenance.

Reasons for the final saving of ₹ 5.82 lakh have not been intimated (August 2012).

- 02. Sewerage and Sanitation
- 001. Direction and Administration
- (01) Direction

0	21,80.23			
		19,60.47	18,87.83	- 72.64
R	- 2,19.76			

- 02. Sewerage and Sanitation
- 001. Direction and Administration
- (02) Supervision

	Head		Total grant	Actual expenditure (₹in lakh)	Excess + Saving -
02.	Water Supply and Sanitati Sewerage and Sanitation Direction and Administrat Execution				
	O R	1,69,67.96	1,51,93.23	1,51,74.26	- 18.97

An anticipated saving of ₹ 22,06.01 lakh under the above three heads was attributed to posts remaining vacant.

- 02. Sewerage and Sanitation
- 001. Direction and Administration
- (04) Shilp Shala

Reasons for the anticipated saving of  $\stackrel{?}{<}$  6,72.67 lakh and final saving of  $\stackrel{?}{<}$  9.99 lakh have not been intimated (August 2012).

4. Saving mentioned in note (3) above was offset by excess expenditure which occurred mainly under the following heads:-

	Head		Total grant	Actual expenditure (₹in lakh)	Excess + Saving -
01. 101.	Water Supply and Sanitation Water Supply Urban Water Supply Progr Water Supply Scheme, Bhi	ammes			
	O R	9,96.70 1,64.55	11,61.25	11,55.51	- 5.74
101.	Water Supply Urban Water Supply Progr Water Supply Scheme, Bik				
	O R	29,50.30 1,18.36	30,68.66	30,65.24	- 3.42
101.	Water Supply Urban Water Supply Progr Water Supply Scheme, Jaip				
	O S R	1,24,92.25 7,55.06 1,54.14	1,34,01.45	1,33,77.67	- 23.78

	Head		Total grant	Actual expenditure ( <i>₹in lakh</i> )	Excess + Saving -
2215.	Water Supply and Sanitation				
01.	Water Supply				
101.	Urban Water Supply Program				
(09)	Jodhpur Lift Canal, Jodhpur				
	O	68,84.69	75 91 60	75 77 65	2.05
	R	6,96.91	75,81.60	75,77.65	- 3.95

Additional funds of ₹ 11,33.96 lakh under the above four heads were provided through re-appropriation on 31 March 2012 mainly to meet increased expenditure on water and power charges.

Reasons for the final saving of ₹ 36.89 lakh under the above four heads have not been intimated (August 2012).

- 01. Water Supply
- 102. Rural Water Supply Programmes
- (04) Water Supply Schemes, Sahava Gandheli

Additional funds of ₹ 1,75.79 lakh were provided through re-appropriation on 31 March 2012 mainly to meet increased expenditure on water and power charges.

Reasons for the final saving of ₹ 7.74 lakh have not been intimated (August 2012).

5. In view of final excess/ saving under the following heads, reduction/ augmentation of provision was unnecessary:-

	Head		Total grant	Actual expenditure ( <i>₹in lakh</i> )	Excess + Saving -
2215.	Water Supply and Sanitation	on			
01.	Water Supply				
101.	Urban Water Supply Prog				
(01)	Water Supply Scheme, Aj	mer			
	0	53,38.45			
	S	25,00.00	72,51.09	94,44.16	+ 21,93.07
	R	- 5,87.36			

An anticipated saving of  $\ge$  5,87.36 lakh was attributed to less expenditure on power and water charges on the scheme.

Reasons for the final excess of ₹ 21,93.07 lakh have not been intimated (August 2012).

- 01. Water Supply
- 102. Rural Water Supply Programmes
- (01) Other Rural Water Supply Schemes

O	6,02,36.00			
S	58,91.53	6,73,40.82	6,50,49.84	- 22,90.98
R	12 13 29			

Additional funds of ₹ 12,13.29 lakh were provided through re-appropriation on 31 March 2012 mainly to meet increased expenditure on water and power charges.

Reasons for the final saving of ₹ 22,90.98 lakh have not been intimated (August 2012).

## Capital

#### Voted

- 1. Out of final saving of ₹ 5,93,18.06 lakh, a sum of ₹ 30,01.75 lakh remained unsurrendered.
- 2. Persistent savings were noticed during the years 2007-08, 2008-09, 2009-10, 2010-11 and 2011-12 to the extent of ₹ 3,50,84.98 lakh, ₹ 2,22,82.84 lakh, ₹ 10,71,44.25 lakh, ₹ 7,05,24.69 lakh and ₹ 5,93,18.06 lakh respectively ranging from 8.19 *percent* to 40.25 *percent* of the total budget of the Grant. The savings were stated to be mainly due to less execution of works than estimated.
- 3. Saving occurred mainly under the following heads:-

	Head		Total grant	Actual expenditure (₹in lakh)	Excess + Saving -
01. 101. (01)	Capital Outlay on Water Sanitation Water Supply Urban Water Supply General Urban Water Supply Water Supply to Jaipur Bisalpur Project (JBIC)	upply Schemes			
	O R	36,36.00 - 23,83.50	12,52.50	12,51.83	- 0.67
101. (01)	Water Supply Urban Water Supply General Urban Water St Capital Works through Water Supply and Sewe	the Rajasthan			
	O R	14,00.00	13,07.00	13,06.19	- 0.81

Provision of ₹ 24,76.50 lakh under the above two heads was surrendered on 31 March 2012 due to slow progress of works.

- 01. Water Supply
- 101. Urban Water Supply
- (01) General Urban Water Supply Schemes
- [24] Chambal Project, Bharatpur



Minus expenditure of  $\stackrel{?}{\stackrel{\checkmark}}$  4,82.00 lakh was due to deposit of payment received from RUIDP Jaipur on account of share cost of 15 M.L.D. water supplied from Sagarpada under Chambal-Dholpur-Bharatpur Water Supply Project.

- 01. Water Supply
- 101. Urban Water Supply
- (01) General Urban Water Supply Schemes
- [31] Chambal-Baler-Sawai Madhopur Water Supply Scheme



	Head		Total grant	Actual expenditure ( <i>₹in lakh</i> )	Excess + Saving -
01. 101. (01)	Capital Outlay on Water Sanitation Water Supply Urban Water Supply General Urban Water Su State Share: A. U. W. S.	pply Schemes		, ,	
	0	2,00.00	16.50	16.27	0.22
	R	- 1,83.50	16.50	16.27	- 0.23
101. (01)	Water Supply Urban Water Supply General Urban Water Su Jhalrapatan Water Supply Chhapi to Jhalawar				
	O	5,46.00	2 66 59	2 65 92	0.75
	R	- 1,79.42	3,66.58	3,65.83	- 0.75
101. (01)	Water Supply Urban Water Supply General Urban Water Su Jawahar Lal Nehru Natio Renewal Mission (JNNU Schemes	onal Urban			
	O	4,13.00	1,46.00	1,45.57	- 0.43
	R	- 2,67.00	1,40.00	1,43.37	- 0.43
101. (01)	Water Supply Urban Water Supply General Urban Water Su Urban Water Supply Sch (EAP)				
	O	1,09,10.00	44.44.00	44.40.50	0.44
	R	- 64,96.00	44,14.00	44,13.59	- 0.41
101. (01)	Water Supply Urban Water Supply General Urban Water Su Nagaur- Lift Water Supp Phase-II				
	0	14,18.00			
	R	- 14,18.00		••	••
101. (01)	Water Supply Urban Water Supply General Urban Water Su Supply/ Establishment/ C Maintenance of Bulk Me Consumer Meter	Operation/			
	0	20,00.00	90 00	79.43	1 50
	R	- 19,20.00	80.00	78.42	- 1.58

		GMMIT	0. 027 - (Coma.)		
	Head		Total grant	Actual expenditure ( <i>₹in lakh</i> )	Excess + Saving -
01. 101. (01)	Capital Outlay on Water Sanitation Water Supply Urban Water Supply General Urban Water S Deeg Water Supply Pro	upply Schemes			
	0	3,64.00			
	R	- 3,64.00	••		••
101. (01)	Water Supply Urban Water Supply General Urban Water S Voravas-Mandana Wate				
	0	3,64.00			
	R	- 3,64.00			••
101. (01)	Water Supply Urban Water Supply General Urban Water S Construction and openin Water Refining Plant in of Bikaner and other se	ng of 40 M.L.D. Sobhasar Block			
	0	3,64.00			
	R	- 3,64.00	••	••	••
101. (01)	Water Supply Urban Water Supply General Urban Water S Nagda-Anta-Baldevpura Scheme				
	0	3,64.00			
	R	- 3,64.00	••	••	••
101. (01)	Water Supply Urban Water Supply General Urban Water S Computerisation/ Skada E-governess etc.				
	0	35,00.00	12.00	11.68	- 0.32
	R	- 34,88.00	12.00	11.00	- 0.32
	Provision of ₹ 1,58,85.	92 lakh under the abo	ove twelve heads was	surrendered on 31 Ma	arch 2012 due to

Provision of ₹ 1,58,85.92 lakh under the above twelve heads was surrendered on 31 March 2012 due to slow progress of works.

- 01. Water Supply
  101. Urban Water Supply
  (08) Restoration of Water Supply Schemes against Depreciation Reserve Fund

Reasons for the anticipated saving of ₹ 11,82.00 lakh and final saving of ₹ 28.79 lakh have not been intimated (August 2012).

	Head		Total grant	Actual expenditure ( <i>₹in lakh</i> )	Excess + Saving -
01. 101.	Capital Outlay on Water Sup Sanitation Water Supply Urban Water Supply Works under XIII Finance C			•	
	0	60,00.00	35,47.00	35,46.59	- 0.41
	R	- 24,53.00	33,47.00	33,40.37	- 0.41
102. (01)	Water Supply Rural Water Supply Accelerated Rural Water Sup Scheme				
[08]	Chambal Project, Bharatpur				
	0	27,96.00	2,11.65	2,11.65	
102. (01)	R Water Supply Rural Water Supply Accelerated Rural Water Sup Scheme Fluoride Control Project Are	pply			
[17]	Kishangarh	п,			
	0	2,90.00		- 13.88	- 13.88
	R	- 2,90.00		13.00	13.00
102. (01)	Water Supply Rural Water Supply Accelerated Rural Water Sup Scheme Dang Area Water Supply Sch Dholpur (NABARD)				
	0	6,19.00	2 40 00	2.40.00	
	R	- 2,70.00	3,49.00	3,49.00	••
102. (01)	Water Supply Rural Water Supply Accelerated Rural Water Sup Scheme Gulendi-Jhalawar Water Sup Scheme (NABARD)				
	0	2,80.00	61.45	61.45	
	R	- 2,18.55	01.43	01.43	••
102. (01)	Water Supply Rural Water Supply Accelerated Rural Water Sup Scheme Kalikhar- Jhalawar Water Su Scheme (NABARD)				
	0	9,44.00			
	R	- 6,80.00	2,64.00	2,63.91	- 0.09

	Head	GRII (1 1)	Total grant	Actual expenditure	Excess + Saving -
				(₹in lakh)	
	Capital Outlay on Water Sanitation Water Supply	Supply and			
102.	Rural Water Supply Accelerated Rural Water Scheme	Supply			
[30]	Kolayat (Nokha) Water	Supply Scheme			
	O	5,37.00	2,79.20	2,79.20	
	R	- 2,57.80	,	,	
102.	Water Supply Rural Water Supply Accelerated Rural Water Scheme	Supply			
[31]	Kolayat Tehsil Water Su	pply Scheme			
	O	7,01.76	2,85.20	2,85.09	- 0.11
	R	- 4,16.56			
102. (01)	Water Supply Rural Water Supply Accelerated Rural Water Scheme Matasukh-Jayal Tehsil V				
	Scheme (NABARD)				
	O	5,78.00	4.00	4.00	
	R	- 5,74.00			
102.	Water Supply Rural Water Supply Accelerated Rural Water	Supply			
[41]	Scheme Tiveri-Mathania-Osian-E Bhopalgarh Water Suppl (NABARD)				
	O	41,48.96	37,40.00	37,39.84	- 0.16
	R	- 4,08.96			
102.	Water Supply Rural Water Supply Water Supply Schemes v				
[01]	assistance from KFW Go Project Management Cel				
rJ	O	2,49.00			
	R	- 2,49.00		••	

	Head		Total grant	Actual expenditure ( <i>₹in lakh</i> )	Excess + Saving -
01. 102. (05)	Capital Outlay on Water Su Sanitation Water Supply Rural Water Supply Water Supply Schemes with assistance from KFW Gern (through the Chief Engineet Management Cell, Churu) Construction works	h the			
	0	2,49.01	21.98	21.98	
	R	- 2,27.03	21.90	21.50	••
slow pi	Provision of ₹ 86,29.25 la rogress of works.	kh under the above	twelve heads was surr	rendered on 31 Marc	ch 2012 due to
pipes b	Minus expenditure of ₹ 13. y PHED Division, Kishanga		"4215-01-102-(01)[19]	" was due to return	ed back the DI
102.	Water Supply Rural Water Supply Bisalpur-Dudu Water Supp (NABARD)	ly Scheme			
	0	34,96.00	13,78.96	13,78.96	
	R	- 21,17.04	13,78.90	13,78.90	••
102.	Water Supply Rural Water Supply Churu-Jhunjhunu Water Su (Apni Yojana Phase-II)	pply Scheme			
	0	17,48.00			
	R	- 17,48.00	••	••	••
102.	Water Supply Rural Water Supply For purchase of Rings and	Re-utilisation			
	0	10,00.00	1.15.00	1 14 67	0.22
	R	- 8,85.00	1,15.00	1,14.67	- 0.33
102.	Water Supply Rural Water Supply Pokaran-Phalsund Water St	upply Scheme			
	0	32,13.01	22.62.00	7 49 07	15 14 02
	R	- 9,50.01	22,63.00	7,48.07	- 15,14.93
102.	Water Supply Rural Water Supply Chambal-Bhilwara Water S Scheme (EAP)	Supply			
	0	20,50.00	1 02 17	1 02 17	
	R	- 19,46.83	1,03.17	1,03.17	••

	Head		Total grant	Actual expenditure (₹in lakh)	Excess + Saving -
01. 102.	Capital Outlay on Water Supply and Sanitation Water Supply Rural Water Supply Nagaur Lift Canal Project Phase-II (EAP)				
	O	30,50.00			
	R	- 30,50.00			••
	Water Supply Rural Water Supply Strengthening Rege components of Rur	eneration of different			
	O	8,00.00	4.12.00	4.00.51	2.40
	R	- 3,88.00	4,12.00	4,09.51	- 2.49
102.	Water Supply Rural Water Supply Works under XIII	y Finance Commission			
	O	49,96.00			
	R	- 46,25.00	3,71.00	3,70.87	- 0.13
102.	Water Supply Rural Water Supply Barmer Lift Canal Phase-II	y Water Supply Project			
	O	18,88.00			
	R	- 18,88.00		••	••
	D	5 07 00 total and an the obe	1		

Provision of ₹ 1,75,97.88 lakh under the above nine heads was surrendered on 31 March 2012 due to slow progress of works.

Reasons for the final saving of ₹ 15,14.93 lakh under head "4215-01-102-(39)" have not been intimated (August 2012).

- 01. Water Supply
- 799. Suspense
- (01) Stock

O	3,90,00.00			
		1,26,00.00	1,24,12.06	- 1,87.94
R	- 2,64,00.00			

- 01. Water Supply799. Suspense
- (02) Miscellaneous Public Works Advances

An anticipated saving of ₹ 2,67,70.00 lakh under the above two heads was attributed to less adjustment of suspense accounts.

Reasons for the final saving of ₹ 1,93.30 lakh under the above two heads have not been intimated (August 2012).

	Head		Total grant	Actual expenditure (₹in lakh)	Excess + Saving -
4215.	Capital Outlay on Water Supp Sanitation	ly and			
02.	Sewerage and Sanitation				
	Sewerage Services				
	General Sewerage Services				
[02]	Other Sewerage Schemes				
	O	1,00.00	5.00	4.56	- 0.44
	R	- 95.00			

Provision of ₹ 95.00 lakh was surrendered on 31 March 2012 due to slow progress of works.

4. Saving mentioned in note (3) above was offset by excess expenditure, which occurred mainly under the following heads:-

1011	lowing neads:-				
	Head		Total grant	Actual expenditure (₹in lakh)	Excess + Saving -
01. 101. (01)	Capital Outlay on Water Sanitation Water Supply Urban Water Supply General Urban Water St Other Urban Water Su	Supply Schemes			
	0	55,39.08	77,64.63	79,28.65	+ 1,64.02
101. (01)	R Water Supply Urban Water Supply General Urban Water S Jodhpur Rajiv Gandhi Phase II				
	O R	1,96.00 1,16.50	3,12.50	3,12.17	- 0.33
101. (01)	Water Supply Urban Water Supply General Urban Water S Ajmer- Bisalpur Water Phase II (JNNURM) O	Supply Schemes	36,04.63	36,04.63	
102. (01)	Water Supply Rural Water Supply Accelerated Rural Wat Scheme Rajsamand Water Supp (Bageri ka Naka) (NAI	er Supply			
	O R	0.01 2,39.39	2,39.40	2,39.38	- 0.02
		, ·			

	Head		Total grant	Actual expenditure ( <i>₹in lakh</i> )	Excess + Saving -
01. 102. (01)	Capital Outlay on Wat Sanitation Water Supply Rural Water Supply Accelerated Rural Wa Scheme Indroka- Manaklav-Da Supply Scheme	ter Supply			
	O	17,53.70	20,59.00	20,58.48	- 0.52
	R	3,05.30	,	,	
102. (01)	Water Supply Rural Water Supply Accelerated Rural Wa Scheme Dewas Project- Phase-				
	0	10,00.00	48.00.00	47.00.95	0.15
	R	38,00.00	48,00.00	47,99.85	- 0.15
102. (02)	Water Supply Rural Water Supply Rural Water Supply So through Pipelines Percentage Charges (F from Major Head 221: and Sanitation 02-001)	Prorata) transferred 5- Water Supply			
	O	21,39.86	23,61.74	22 61 74	
	R	2,21.88	23,01.74	23,61.74	••
102. (03)	Water Supply Rural Water Supply Other Rural Water Sup Other Rural Water Sup				
	O	1,00,58.60	1,50,56.61	1,44,03.39	- 6,53.22
	R	49,98.01	1,50,50.01	1,11,00.05	0,55.22
102. (03)	Water Supply Rural Water Supply Other Rural Water Sup Maintenance Percentag for Rural Schemes trai Major Head 2215- Wa Sanitation-01-102	ge charges (O&M) asferred from			
	O	9,54.09	16 60 66	15 40 00	1 11 06
	R	7,06.57	16,60.66	15,48.80	- 1,11.86

Additional funds of  $\raiseta$  1,43,99.83 lakh under the above nine heads were provided through re-appropriation on 31 March 2012 due to accelerated progress of works.

Reasons for the final excess of ₹ 1,64.02 lakh under head "4215-01-101(01)[02]", final saving of ₹ 7,65.08 lakh under heads "4215-01-102(03)[01]" and 01-102(03)[05]" have not been intimated (August 2012).

	Head		Total grant	Actual expenditure ( <i>₹in lakh</i> )	Excess + Saving -
01. 102.	Capital Outlay on Water Supp Sanitation Water Supply Rural Water Supply Summer Season Contingency	ly and			
01. 102.	O  R  Water Supply Rural Water Supply	41,80.00 11,49.00	53,29.00	53,03.26	- 25.74
(43)	National Rural Drinking Water Control and Watching Program O		1,24.83	56.55	- 68.28

Reasons for providing additional funds of ₹ 12,73.82 lakh through re-appropriation on 31 March 2012 and final saving of ₹ 94.02 lakh under the above two heads have not been intimated (August 2012).

- 01. Water Supply
- 102. Rural Water Supply
- (09) Re-establishment of Pumps and Motors

- 106. Sewerage Services
- (02) Total Sanitation Campaign

	1 6			
O	0.01			
		3,53.20	3,53.20	
R	3,53.19			

Additional funds of ₹ 5,83.19 lakh under the above two heads were provided through re-appropriation on 31 March 2012 to meet increased expenditure on pay and allowances.

Reasons for the final saving of ₹ 4.45 lakh under head "4215-01-102(09)" have not been intimated (August 2012).

5. Suspense Transactions: The break-up of `Suspense' transactions accounted for in the Capital Section in 2011-12 is given below together with the opening and closing balance under the different suspense sub-heads :-

Sub-division of the Minor head "Suspense"	Opening balance Debit (+) Credit (-)	Debits during the year	Credits during the year	Closing balance Debit (+) Credit (-)
		(₹in l	akh)	
Stock	(+) 25,29.24	1,24,12.06	1,25,19.28	(+) 24,22.02
Miscellaneous Public Works Advances	(+) 33,45.37	74.64	3,70.21	(+) 30,49.80
Total	(+) 58,74.61	1,24,86.70	1,28,89.49	(+) 54,71.82

### GRANT No. 028 - SPECIAL PROGRAMMES FOR RURAL DEVELOPMENT

Major heads: Revenue - 2501. Special Programmes for Rural Development,

2515. Other Rural Development Programmes and

2810. New and Renewable Energy

Capital - 4515. Capital Outlay on Other Rural Development Programmes

		Total grant or appropriation	Actual expenditure (₹in thousand)	Excess + Saving -
Revenue				
Voted				
Original	70,69,46			
Supplementary	5,34,86	76,04,32	65,32,01	- 10,72,31
Amount surrendered during the year (31 March 2012)				9,16,15
Charged				
Original	1	_		_
Supplementary		1		- 1
Amount surrendered during the year (31 March 2012)				1
Capital				
Voted				
Original	1,42,47,20			
Supplementary	81,65	1,43,28,85	1,43,24,11	- 4,74
Amount surrendered during the year (31 March 2012)				1,89

### Notes and comments:

### Revenue

### Voted

- 1. A sum of ₹ 5,34.86 lakh obtained in March 2012 through second supplementary grant mainly for (i) state share for *Rashtriya Gramin Ajeevika Mission*, (ii) provision for amount received from Government of India for B.P.L. survey and (iii) additional provision for MLA Local Area Development Programme was unnecessary as the actual expenditure was even less than the original budget estimates.
- 2. Out of final saving of ₹ 10,72.31 lakh, a sum of ₹ 1,56.16 lakh remained unsurrendered.
- 3. Saving occurred mainly under the following heads:-

	Head		Total grant	Actual expenditure ( <i>₹in lakh</i> )	Excess + Saving -
2501.	Special Programmes for Ru	ıral			
	Development				
03.	Desert Development Progra	amme			
	(State Share)				
196.	Assistance to Zila Parishad	s/ District			
	level Panchayats				
(01)	Functional related				
	0	23,16.60			
			14,44.41	12,90.19	- 1,54.22
	R	- 8,72.19			

Provision of ₹ 23,16.00 lakh was estimated for harvesting of every drop of rain water for over all development of land, employment generation, poverty alleviation and to check desertification. However, there was anticipated saving and final saving under the head.

An anticipated saving of ₹ 8,72.19 lakh was due to less receipt of funds from the Government of India resulting in less matching share released by the State Government.

Reasons for the final saving of ₹ 1,54.22 lakh have not been intimated (August 2012).

	Head		Total grant	Actual expenditure ( <i>₹in lakh</i> )	Excess + Saving -
2501.	Special Programmes for Rur	al			
	Development				
06.	Self Employment Programm	es			
	(State Share)				
196.	Assistance to Zila Parishads	District			
	level Panchayats				
(01)	Swarn Jayanti Gram Swaroz	gar Yojana			
[01]	Grants				
	0	15,16.65			
			8,50.96	8,50.96	
	R	- 6,65.69			

Provision of  $\ref{thmatcharge}$  15,16.65 lakh was estimated to provide self employment to BPL families through bank loan and subsidy. However, there was an anticipated saving of  $\ref{thmatcharge}$  6,65.69 lakh under the head, reasons for which have not been intimated (August 2012).

4. Saving mentioned in note (3) above was offset by excess which occurred mainly under the following heads:-

	Head		Total grant	Actual expenditure (₹in lakh)	Excess + Saving -
2515.	Other Rural Development Pro	grammes			
196.	Assistance to Zila Parishads/	District			
	level Panchayats				
(05)	To District Rural Developmen				
	establishment expenditure (sta	te share)			
[01]	Functional related				
	0	2,63.00			
	S	0.01	3,99.86	3,99.86	
	R	1,36.85			

Reasons for providing additional funds of ₹ 1,36.85 lakh through re-appropriation on 31 March 2012 have not been intimated (August 2012).

- 800. Other expenditure
- (03) District Rural Development Agency Administration
- [01] Head Quarters

Additional funds of ₹ 1,58.88 lakh were provided through re-appropriation on 31 March 2012 to meet expenditure on pay and allowances.

# GRANT No. 028 - (Concld.)

	Head		Total grant	Actual expenditure ( <i>₹in lakh</i> )	Excess + Saving -
800. (07)	Other Rural Development Other expenditure B. P. L. Survey Operational/ Activities	Programmes			
	O S R	0.01 5,08.97 3,32.66	8,41.64	8,41.64	

Provision of ₹ 5,08.97 lakh was obtained in March 2012 through second supplementary grant and additional funds of ₹ 3,32.66 lakh were provided through re-appropriation on 31 March 2012 due to receipt of more funds from the Government of India .

### GRANT No. 029 - URBAN PLAN AND REGIONAL DEVELOPMENT

Major heads: Revenue - 2217. Urban Development and

3055. Road Transport

Capital - 4217. Capital Outlay on Urban Development and

**6217.** Loans for Urban Development

		Total grant or appropriation	Actual expenditure (₹in thousand)	Excess + Saving -
Revenue				
Voted				
Original	13,76,81,67	15,73,98,81	14,71,15,88	- 1,02,82,93
Supplementary	1,97,17,14	, , ,	, , ,	, , ,
Amount surrendered during the year (31 March 2012)				88,12,50
Charged				
Original	2	3,35	3,28	- <i>7</i>
Supplementary	3,33	3,33	3,20	- /
Amount surrendered during the year (31 March 2012)				6
Capital				
Voted				
Original	9,87,34,34	9,87,34,48	6,32,79,86	- 3,54,54,62
Supplementary	14	, , ,	, , ,	, , ,
Amount surrendered during the year (31 March 2012)				2,79,53,63
Charged				
Original	1	1		- 1
Supplementary				
Amount surrendered during the year (31 March 2012)				1

### Notes and comments:

### Revenue

### Voted

- 1. In view of final saving of ₹ 1,02,82.93 lakh, provision of ₹ 1,97,16.99 lakh obtained in March 2012 through second supplementary grant, out of total supplementary grant of ₹ 1,97,17.14 lakh, mainly for (i) grants to local bodies out of urban cess collected by power companies against payment bills of public light, (ii) grants to Rajasthan Urban Development Fund, (iii) grants to Rajasthan Transport Infrastructure Development Fund and (iv) grants to municipalities/ municipal councils under recommendation of XIII Finance Commission was excessive.
- 2. Out of final saving of ₹ 1,02,82.93 lakh, a sum of ₹ 14,70.43 lakh remained unsurrendered.

3. Saving occurred mainly under the following heads:-

	Head		Total grant	Actual expenditure (₹in lakh)	Excess + Saving -
2217.	Urban Development				
05.	Other Urban Development S	chemes			
190.	Assistance to Public Sectors	and other			
	Undertakings				
(02)	Rajasthan Transport Infrastr	ucture			
	Development Fund				
[02]	Jaipur City Transport Service	es Limited			
	S	60,00.02			
		,	57,58.00	57,58.00	
	R	- 2.42.02			

Provision of ₹ 2,42.02 lakh was surrendered on 31 March 2012 due to less release of grants to Jaipur City Transport Service Limited.

- 80. General
- 001. Direction and Administration
- (01) Director of Local Bodies

An anticipated saving of ₹ 60.95 lakh was attributed to posts remaining vacant.

- 80. General
- 191. Assistance to Municipal Corporations
- (03) Special Grants

O 3,68,42.21 3,68,42.21 3,64,21.54 - 4,20.67

Reasons for the final saving of  $\ge 4,20.67$  lake have not been intimated (August 2012).

- 80. General
- 192. Assistance to Municipalities/

**Municipal Councils** 

(03) Special Grants

O 5,09,39.34 5,09,39.34 5,05,89.93 - 3,49.41

Reasons for the final saving of ₹ 3,49.41 lakh have not been intimated (August 2012).

- 80. General
- 192. Assistance to Municipalities/

**Municipal Councils** 

(22) Urban Integrated Development Scheme of Small and Medium Towns (UIDSSMT) (10:10:80)

Provision of  $\ge$  1,19,72.56 lakh was estimated for urban infrastructure development of small and medium towns for all cities except Jaipur, Ajmer and Pushkar. However, due to non-incurring the expenditure under the scheme resulted in, the entire provision of  $\ge$  1,19,72.56 lakh was surrendered ( $\ge$  69,93.93 lakh) and re-appropriated to other heads ( $\ge$  49,78.63 lakh) on 31 March 2012, detailed reasons for which have not been intimated (August 2012).

	Head		Total grant	Actual expenditure ( <i>₹in lakh</i> )	Excess + Saving -
2217.	Urban Development				
80.	General				
192.	Assistance to Municipalities/				
	Municipal Councils				
(33)	Public Light				
[02]	Transfer to Rajasthan Urban				
	Development Fund (RUDF)				
	S	20,00.00	6 72 04		6 72 04
	R	- 13 27 96	6,72.04	••	- 6,72.04

Provision of  $\ge 20,00.00$  lakh obtained in August 2011 ( $\ge 0.01$  lakh) and March 2012 ( $\ge 19,99.99$  lakh) through supplementary grant for release of grants to Rajasthan Urban Development Fund. However, provision could not be transferred to fund which resulted in a sum of  $\ge 13,27.96$  lakh was surrendered on 31 March 2012 and balance amount of  $\ge 6,72.04$  lakh remained unutilised under the head, detailed reasons for which have not been intimated (August 2012).

- 80. General
- 800. Other expenditure
- (01) Urban and Native Planning Organisation (0:100)

An anticipated saving of  $\stackrel{?}{\underset{?}{?}}$  1,39.04 lakh was attributed mainly to (i) master plan of only 18 cities/ towns were prepared from outsourcing against proposed master plans for 68 cities/ towns, (ii) non-payment of balance amount of  $\stackrel{?}{\underset{?}{?}}$  17.50 lakh regarding making of Mount Abu Eco Sensitive Zonal Plan and (iii) posts of computer operators remaining vacant.

4. Saving mentioned in note (3) above was offset by excess expenditure which occurred mainly under the following heads:-

	Head	Total grant	Actual expenditure (₹in lakh)	Excess + Saving -
2217.	Urban Development			
05.	Other Urban Development Schemes			
190.	Assistance to Public Sectors and other			
	Undertakings			
(02)	Rajasthan Transport Infrastructure			
	Development Fund			
[03]	Ajmer City Transport Services Limited			
	S 0.02			
		2,42.00	2,42.00	
	R 2,41.98	,	•	

Additional funds of ₹ 2,41.98 lakh were provided through re-appropriation on 31 March 2012 due to release of more grants to Ajmer City Transport Services Limited.

- 80. General
- 191. Assistance to Municipal Corporations
- (14) Grants under recommendations of State Finance Commission

	Head		Total grant	Actual expenditure (₹in lakh)	Excess + Saving -
2217. 80. 191. (27)	Urban Development General Assistance to Municipal Corp General infrastructural grants XIII Finance Commission				
	O R	39,43.09 3,20.28	42,63.37	42,63.37	
80. 191. (28)	General Assistance to Municipal Corp General execution grant unde XIII Finance Commission				
	O R	13,49.00 1,19.63	14,68.63	14,68.63	

Additional funds of ₹ 6,12.11 lakh under the above three heads were provided through re-appropriation on 31 March 2012 due to release of more grants to Municipal Corporations under XIII Finance Commission.

- 80. General
- 192. Assistance to Municipalities/Municipal

Councils

(14) Grants under recommendation of State Finance Commission

Additional funds of  $\ref{2,99.09}$  lakh were provided through re-appropriation on 31 March 2012 due to release of more grants to Municipalities/ Municipal Councils under State Finance Commission.

Reasons for the final saving of ₹ 17.48 lakh have not been intimated (August 2012).

- 80. General
- 192. Assistance to Municipalities/Municipal

Councils

(28) General infrastructural grants under

XIII Finance Commission

O	89,46.91			
S	4,94.89	96,73.63	96,73.63	
R	2,31.83			

- 80. General
- 192. Assistance to Municipalities/Municipal

Councils

(29) General execution grant under

XIII Finance Commission

Additional funds of  $\stackrel{?}{\phantom{}}$  5,03.24 lakh under the above two heads were provided through re-appropriation on 31 March 2012 due to release of more grants to Municipalities/ Municipal Councils under XIII Finance Commission.

	Head	•	Fotal grant	Actual expenditure ( <i>₹in lakh</i> )	Excess + Saving -
2217.	Urban Development				
80.	General				
800.	Other expenditure				
(06)	Rajasthan Urban Developmen (RUDF)	nt Fund			
	S	0.02	31,65.30	31,65.30	
	R	31,65.28	•	,	

Additional funds of ₹ 31,65.28 lakh were provided through re-appropriation on 31 March 2012 for Rajasthan Urban Development Fund.

### Capital

### Voted

- 1. Out of final saving of ₹ 3,54,54.62 lakh, a sum of ₹ 75,00.99 lakh remained unsurrendered.
- 2. Saving occurred mainly under the following heads:-

	Head		Total grant	Actual expenditure ( <i>₹in lakh</i> )	Excess + Saving -
4217.	Capital Outlay on Urban De	evelopment			
03.	Integrated Development of	Small and			
	Medium Towns				
800.	Other expenditure				
(02)	Urban roads and drainage e	etc.			
[07]	For various Urban Bodies				
	О	70,00.00	6,57.06	6,57.06	
	R	- 63,42.94	•	·	

Provision of ₹ 70,00.00 lakh was estimated for infrastructure development of Jhalawar, Dholpur and Baran districts. However, there was an anticipated saving of ₹ 63,42.94 lakh under the head, reasons for which have not been intimated (August 2012).

03. Integrated Development of Small and Medium Towns

800. Other expenditure

(03) Jawahar Lal Nehru National Urban Renewal Mission (JNNURM)

[01] Development work through Local Self Government Department

Provision of  $\gtrless$  2,47,21.51 lakh was estimated to develop infrastructure facilities and providing basic services to Jaipur, Ajmer and Pushkar. However, there was an anticipated saving of  $\gtrless$  1,97,36.31 lakh under the head, reasons for which have not been intimated (August 2012).

	Head		Total grant	Actual expenditure ( <i>₹in lakh</i> )	Excess + Saving -
4217.	Capital Outlay on Urban Deve	elopment			
03.	Integrated Development of Sn	nall and			
	Medium Towns				
800.	Other expenditure				
(04)	Rajasthan Urban Developmen	t			
	Fund (RUDF)				
	0	31,65.30			

Provision of ₹ 31,65.30 lakh was estimated to financially support (gap funding) the Local Bodies in execution of projects sanctioned under various schemes and to finance new projects for enhancing basic facilities in urban areas. However, due to non-release of grants to RUDF, the entire provision of ₹ 31,65.30 lakh was surrendered on 31 March 2012.

- 31,65.30

- 04. Slum Area Improvement
- 800. Other expenditure

R

(01) Integrated House and Slum Development Plan (I.H.S.D.P.)

Provision of ₹ 93,10.18 lakh was estimated to strive for slum less cities with a healthy and enabling urban environment by providing adequate shelter and basic infrastructure facilities to the slum dwellers of the identified urban areas in all Urban Local Bodies except Jaipur, Ajmer and Pushkar. However, due to less receipt of funds from the Government of India, a sum of ₹ 68,11.82 lakh was surrendered on 31 March 2012.

- 60. Other Urban Development Schemes
- 050. Land
- (02) Development of Six main cities (EAP) Works- through the Rajasthan Urban Infrastructure Development Project (RUIDP)

Provision of ₹ 36,78.00 lakh was estimated to increase infrastructure facilities in Jaipur, Jodhpur, Kota, Bikaner, Udaipur and Ajmer. However, due to delay in payment of some bills, mainly the bill of Bisalpur Project which was under special investigation, a sum of ₹ 33,17.23 lakh was surrendered on 31 March 2012.

*Minus* expenditure of  $\stackrel{?}{\underset{?}{?}}$  16,97.66 lakh was due to receipt of contribution of  $\stackrel{?}{\underset{?}{?}}$  20,58.43 lakh from Local Bodies under the head.

- 60. Other Urban Development Schemes
- 050. Land
- (03) Rajasthan Urban Sector Development Investment Programme (RUSDIP) RUIDP Second Stage (EAP) Construction work

O	2,99,99.99			
S	0.03	2,55,04.50	2,00,89.26	- 54,15.24
R	- 44,95.52			

Provision of ₹ 2,99,99.99 lakh was estimated to optimise social and economic development in urban Rajasthan. However, due to termination of 3 tenders and posts remaining vacant, there was an anticipated saving of ₹ 44.95.52 lakh remained under the head.

Reasons for the final saving of ₹ 54,15.24 lakh have not been intimated (August 2012).

3. Saving mentioned in note (2) above was offset by excess expenditure, which occurred mainly under the following heads:-

	Head		Total grant	Actual expenditure (₹in lakh)	Excess + Saving -
4217.	Capital Outlay on Urban Dev	elopment			
03.	Integrated Development of St	nall and			
	Medium Towns				
800.	Other expenditure				
(01)	Assistance to Local Bodies,				
	Corporations, Urban Develop	oment			
	Authorities, Urban Improvem	nent			
	Trusts etc.				
[02]	Shahari Jan Sahabhagi Yojana	a			
	0	7,02.80	17,08.07	17,07.37	- 0.70
	R	10,05.27	17,00.07	17,07.57	- 0.70

Provision of ₹ 7,02.80 lakh was estimated to develop public utilities/ assets with Public Contribution, ULBs share and State share. The assets created under this scheme are the property of Government. In special cases funds are also being utilized for social programmes like Mid day Meal and Health Care. Further, additional funds of ₹ 10,05.27 lakh were provided through re-appropriation on 31 March 2012 for release of more amount under *Shahari Jan Sahabhagi Yojana*.

- 03. Integrated Development of Small and Medium Towns
- 800. Other expenditure
- (01) Assistance to Local Bodies, Corporations, Urban Development Authorities, Urban Improvement Trusts etc.
- [04] Fire Brigade Services

Token provision of  $\stackrel{?}{\stackrel{?}{?}}$  0.02 lakh was estimated for prevailing fire fighting facilities in cities as per requirement. Further, additional funds of  $\stackrel{?}{\stackrel{?}{?}}$  17,11.23 lakh were provided through re-appropriation on 31 March 2012 to implement the scheme.

- 03. Integrated Development of Small and Medium Towns
- 800. Other expenditure
- (05) Ren Basera construction



Token provision of  $\ge 0.01$  lakh was estimated to provide 24 hour shelter to shelter-less people from cold, summer and rain as per requirement. Further, additional funds of  $\ge 7,02.79$  lakh were provided through re-appropriation on 31 March 2012 to implement the scheme.

Reasons for the final saving of ₹ 28.39 lakh have not been intimated (August 2012).

	Head	GIUI I	Total grant	Actual expenditure	Excess + Saving -
				(₹in lakh)	Suving
60. 190. (01)	Capital Outlay on Urban Other Urban Developmer Investments in Public Sec Undertakings Metro Rail Project Jaipur Metro Rail Project Limited	at Schemes tor and other			
	O	1,99,99.99	3,07,03.59	3,07,03.59	
	R	1,07,03.60	3,07,03.39	3,07,03.39	••
investm	Additional funds of ₹ 1, nent in Jaipur Metro Rail F			appropriation on 31	March 2012 for
	Loans for Urban Develop Integrated Development of				
192.	Medium Towns Loans to Municipalities/ Councils	Municipal			
(01)	Loans to Municipalities/ Councils-RUIDP Phase-2				
[01]	Municipality/ Municipal ( Alwar				
	O	0.01	2,13.36	2,13.36	
	R	2,13.35	2,13.30	2,13.30	••
03.	Integrated Development of Medium Towns	of Small and			
192.	Loans to Municipalities/	Municipal			
(01)	Loans to Municipalities/ Councils-RUIDP Phase-2				
[02]	Municipality/ Municipal (Bharatpur				
	O	0.01	3,27.66	3,27.66	
	R	3,27.65	3,27.00	3,27.00	
03.	Integrated Development of Medium Towns	of Small and			
192.	Loans to Municipalities/ Councils	Municipal			
(01)	Loans to Municipalities/				
[04]	Councils-RUIDP Phase-2 Municipality/ Municipal ( Sawai-madhopur				
	O	0.01	2,29.49	2 20 40	
	R	2,29.48	<i>2,2</i> 7. <del>4</del> 7	2,29.49	

	Head		Total grant	Actual expenditure ( <i>₹in lakh</i> )	Excess + Saving -
6217.	Loans for Urban Developme	ent			
	Integrated Development of S				
	Medium Towns				
192.	Loans to Municipalities/ Mu	nicipal			
	Councils				
(01)	Loans to Municipalities/ Mu	nicipal			
	Councils-RUIDP Phase-2				
[11]	Municipality/ Municipal Co	ıncil,			
	Jaisalmer				
	0	0.01			
			3,55.08	3,55.08	
	R	3,55.07			
03.	Integrated Development of S	Small and			
	Medium Towns				
192.	Loans to Municipalities/ Mu	nicipal			
(01)	Councils				
(01)	Loans to Municipalities/ Mu Councils-RUIDP Phase-2	meipai			
[13]	Municipality/ Municipal Co	ıncil.			
[20]	Sikar	,			
	0	0.01			
	-	0.01	1,16.74	1,16.74	
	R	1,16.73	,	,	

Additional funds of  $\ge$  12,42.28 lakh under the above five heads were provided through re-appropriation on 31 March 2012 for conversion of capital expenditure into loan incurred for local bodies.

#### GRANT No. 030 - TRIBAL AREA DEVELOPMENT

Major heads: Revenue - 2014. Administration of Justice,

2029. Land Revenue,

2055. Police,

2056. Jails,

2059. Public Works,

2202. General Education,

2203. Technical Education,

2204. Sports and Youth Services,

2205. Art and Culture,

2210. Medical and Public Health.

2211. Family Welfare,

2217. Urban Development,

2220. Information and Publicity,

2225. Welfare of Scheduled Castes, Scheduled Tribes and other Backward Classes,

2230. Labour and Employment,

2235. Social Security and Welfare,

2236. Nutrition,

2401. Crop Husbandry,

2402. Soil and Water Conservation,

2403. Animal Husbandry,

2405. Fisheries,

2406. Forestry and Wild Life,

2415. Agricultural Research and Education,

2425. Co-operation,

2501. Special Programmes for Rural Development,

2505. Rural Employment,

2515. Other Rural Development Programmes,

2700. Major Irrigation,

2702. Minor Irrigation,

2801. Power,

2851. Village and Small Industries,

2852. Industries,

2853. Non-ferrous Mining and Metallurgical Industries,

3425. Other Scientific Research,

3435. Ecology and Environment,

3451. Secretariat-Economic Services,

3452. Tourism,

3454. Census Surveys and Statistics,

3456. Civil Supplies and

3475. Other General Economic Services

Capital - 4055. Capital Outlay on Police,

4059. Capital Outlay on Public Works,

4202. Capital Outlay on Education, Sports, Art and Culture.

4210. Capital Outlay on Medical and Public Health,

4215. Capital Outlay on Water Supply and Sanitation,

4216. Capital Outlay on Housing,

4217. Capital Outlay on Urban Development,

4225. Capital Outlay on Welfare of Scheduled Castes, Scheduled Tribes and Other Backward Classes,

4250. Capital Outlay on Other Social Services,

4401. Capital Outlay on Crop Husbandry,

4402. Capital Outlay on Soil and Water Conservation,

4405. Capital Outlay of Fisheries,

4406. Capital Outlay on Forestry and Wild Life,

- 4425. Capital Outlay on Co-operation,
- 4515. Capital Outlay on Other Rural Development Programmes,
- 4575. Capital Outlay on Other Special Areas Programmes,
- 4700. Capital Outlay on Major Irrigation,
- 4701. Capital Outlay on Medium Irrigation,
- 4702. Capital Outlay on Minor Irrigation,
- 4705. Capital Outlay on Command Area Development,
- 4801. Capital Outlay on Power Projects,
- 4853. Capital Outlay on Non-ferrous Mining and Metallurgical Industries,
- 4885. Other Capital Outlay on Industries and Minerals,
- 5054. Capital Outlay on Roads and Bridges,
- 5452. Capital Outlay on Tourism,
- 5475. Capital Outlay on Other General Economic Services,
- 6408. Loans for Food Storage and Warehousing,
- 6425. Loans for Co-operation and
- 6885. Other Loans to Industries and Minerals

		Total grant or appropriation	Actual expenditure (₹in thousand)	Excess + Saving -
Revenue				
Voted				
Original	20,28,87,80	22 05 47 00	21 10 00 70	1 04 40 21
Supplementary	2,76,59,20	23,05,47,00	21,10,98,79	- 1,94,48,21
Amount surrendered during the year (31 March 2012)				1,80,58,74
Charged				
Original	3	2.07	2.00	0
Supplementary	3,04	3,07	2,99	- 8
Amount surrendered during the year (31 March 2012)				8
Capital				
Voted				
Original	10,86,89,83	10.07.27.60	6.01.04.10	2.05.42.50
Supplementary	37,86	10,87,27,69	6,91,84,10	- 3,95,43,59
Amount surrendered during the year (31 March 2012)				3,32,88,56

#### Notes and comments:

### Revenue

#### Voted

- 1. In view of final saving of ₹ 1,94,48.21 lakh, provision of ₹ 2,76,59.13 lakh obtained in March 2012 through second supplementary grant, out of total supplementary grant of ₹ 2,76,59.20 lakh, was excessive.
- 2. Out of final saving of ₹ 1,94,48.21 lakh, ₹ 13,89.47 lakh remained unsurrendered.

3. Saving occurred mainly under the following heads:-

	Head		Total grant	Actual expenditure ( <i>₹in lakh</i> )	Excess + Saving -
2014.	Administration of Justice				
796.	Tribal Area Sub-plan				
(01)	Establishment of new courecommendations of XI F				
	Commission				
	0	2,43.64			
			1,33.68	1,33.39	- 0.29
	R	- 1,09.96			

Reasons for the anticipated saving of ₹ 1,09.96 lakh have not been intimated (August 2012).

- 2029. Land Revenue
- 796. Tribal Area Sub-plan
- (01) Through the Land Settlement Department
- [01] Modernisation of Land Settlement Department (50:50)

Entire provision of ₹ 12,52.24 lakh was surrendered (₹ 0.02 lakh) and re-appropriated to other heads (₹ 12,52.22 lakh) on 31 March 2012 due to non-starting of the survey work under *National Land Records Modernisation Programme* in the absence of policy decision and necessary sanctions at State level.

- 2202. General Education
  - 01. Elementary Education
- 197. Assistance to Block Panchayats/ Intermediate level Panchayats
- (08) Upper Primary Schools in tribal areas (Boys)
- [01] Establishment Expenditure

An anticipated saving of ₹ 44,16.57 lakh was attributed mainly to posts remaining vacant.

Reasons for the final saving of ₹ 77.79 lakh have not been intimated (August 2012).

- 01. Elementary Education
- 197. Assistance to Block Panchayats/ Intermediate level Panchayats
- (09) Upper Primary Schools in tribal areas (Girls)
- [01] Establishment Expenditure

An anticipated saving of ₹ 1,60.76 lakh was attributed mainly to posts remaining vacant.

	Head		Total grant	Actual expenditure ( <i>₹in lakh</i> )	Excess + Saving -
2202.	General Education				
02.	Secondary Education				
	Government Secondary Scho				
	Rashtriya Madhyamik Shiksh	•			
[03]	Madhyamik Shiksha Abhiyan	n for			
	Scheduled Tribes				
	0	22,98.71	7.66.71	7 (( 71	
	R	- 15,32.00	7,66.71	7,66.71	••

Provision of  $\stackrel{?}{\underset{?}{?}}$  22,98.71 lakh was estimated for up-gradation of upper primary schools to secondary schools and new additional faculty in Sr. Secondary Schools. However, due to less receipt of funds from the Government of India, a sum of  $\stackrel{?}{\underset{?}{?}}$  15,32.00 lakh was re-appropriated to other heads on 31 March 2012.

- 02. Secondary Education
- 796. Tribal Area Sub-plan
- (02) Government Secondary Schools
- [01] Boys School

- 02. Secondary Education
- 796. Tribal Area Sub-plan
- (02) Government Secondary Schools
- [02] Girls School

Reasons for the anticipated saving of  $\ge 3,69.70$  lakh and final saving of  $\ge 8,67.41$  lakh under the above two heads have not been intimated (August 2012).

- 2210. Medical and Public Health
  - 01. Urban Health Services- Allopathy
- 197. Assistance to Block Panchayats/ Intermediate level Panchayats
- (02) Tribal Area Sub-plan- Block level Establishment
- [01] Primary Health Centre

- 01. Urban Health Services- Allopathy
- 197. Assistance to Block Panchayats/ Intermediate level Panchayats
- (02) Tribal Area Sub-plan- Block level Establishment
- [03] Health Sub-Centre

An anticipated saving of ₹ 3,98.60 lakh under the above two heads was attributed mainly to less expenditure on pay and allowances due to posts remaining vacant.

	Head		Total grant	Actual expenditure ( <i>₹in lakh</i> )	Excess + Saving -
2210. 01. 796. (02)	Medical and Public Health Urban Health Services-Allo Tribal Area Sub-plan Other Hospital	pathy			
	O R	47,51.52	37,22.24	37,21.91	- 0.33
796.	Urban Health Services-Allo Tribal Area Sub-plan Community Health Centre	pathy			
	0	2,33.83	60.71	60.70	- 0.01
	R	- 1,73.12			

An anticipated saving of ₹ 12,02.40 lakh under the above two heads was attributed mainly to less expenditure on pay and allowances due to posts remaining vacant.

05. Medical Education, Training and Research

796. Tribal Area Sub-plan

- (01) Hospital and Dispensaries
- [01] Medical Colleges and related group of hospitals, Jaipur

An anticipated saving of ₹ 1,26.41 lakh was due to non-receipt of some items during the year from suppliers and cancellation of tenders of firms in the absence of fulfil the terms and conditions.

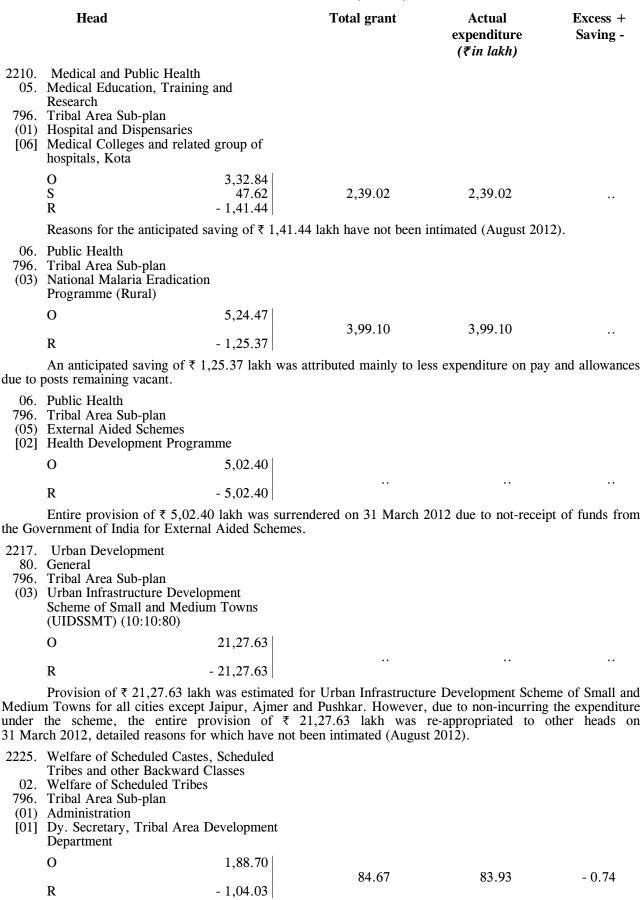
- 05. Medical Education, Training and Research
- 796. Tribal Area Sub-plan
- (01) Hospital and Dispensaries
- [03] Medical Colleges and related group of hospitals, Udaipur

An anticipated saving of  $\stackrel{?}{\underset{?}{?}}$  1,09.18 lakh was attributed mainly to non-payment of scholarships to Senior Residents due to posts remaining vacant.

- 05. Medical Education, Training and Research
- 796. Tribal Area Sub-plan
- (01) Hospital and Dispensaries
- [04] Medical Colleges and related group of hospitals, Ajmer



An anticipated saving of ₹ 1,72.76 lakh was attributed mainly to posts remaining vacant.



Reasons for the anticipated saving of ₹ 1,04.03 lakh have not been intimated (August 2012).

	Head		Total grant	Actual expenditure ( <i>₹in lakh</i> )	Excess + Saving -
02. 796. (02)	Welfare of Scheduled Castes, Tribes and other Backward Cl Welfare of Scheduled Tribes Tribal Area Sub-plan Grants-in-aid for Schemes of Tribal Area Sub-plan Assistance to Agencies for Co Diesel Pumps (S.C.A.)	asses			
	0	2,00.00			
	R	- 2,00.00			
the Gov	Entire provision of ₹ 2,00.00 vernment of India under special				pt of funds from
02. 796. (02)	Welfare of Scheduled Tribes Tribal Area Sub-plan Grants-in-aid for Schemes of Tribal Area Sub-plan Assistance for Agricultural De Schemes (S.C.A.)		nee for Community Diese	Trumpo.	
	0	17,98.20	18,53.19	6,00.00	- 12,53.19
	R	54.99	10,33.19	0,00.00	- 12,55.19
final sa	Reasons for providing additional ving of ₹ 12,53.19 lakh have n			propriation on 31	March 2012 and
796. (02)	Welfare of Scheduled Tribes Tribal Area Sub-plan Grants-in-aid for Schemes of Tribal Area Sub-plan Assistance to scheduled tribes for Fisheries and Animal Hust (S.C.A.)				
	0	1,49.51	50.00		- 50.00
	R	- 99.51	30.00		- 50.00
796. (03)	Welfare of Scheduled Tribes Tribal Area Sub-plan Modified Area Development A Programme (MADA) Grants to District Rural Development of Small Development Divisions	lopment Fribal			
	O	4,43.18	3,14.35	2,23.45	- 90.90
	R	- 1,28.83	2,11.00	2,23.13	70.70

An anticipated saving of  $\ge 2,28.34$  lakh under the above two heads was attributed to less receipt of funds from the Government of India under special central assistance.

Reasons for the final saving of  $\stackrel{?}{\sim}$  1,40.90 lakh under the above two heads have not been intimated (August 2012).

	Head		Total grant	Actual expenditure ( <i>₹in lakh</i> )	Excess + Saving -
2225.	Welfare of Scheduled Castes	, Scheduled			
	Tribes and other Backward C	Classes			
02.	Welfare of Scheduled Tribes				
796.	Tribal Area Sub-plan				
(04)	(04) Assistance for development of tribal community except area of tribal subplan, MADA and Saharia (S.C.A.)				
	O	3,25.03	3,21.90	2,00.16	- 1,21.74
	R	- 3.13			

Reasons for the final saving of ₹ 1,21.74 lakh have not been intimated (August 2012).

- 02. Welfare of Scheduled Tribes
- 796. Tribal Area Sub-plan
- (06) Through the Director, Social Justice and Empowerment Department
- [01] Scholarships

0	60,58.52			
S	71,12.03	1,29,87.02	1,29,86.80	- 0.22
R	- 1,83.53			

Provision of  $\stackrel{?}{_{\sim}} 60,58.52$  lakh was estimated to provide post-matric scholarship to 176971 Scheduled Tribes students. Further, a sum of  $\stackrel{?}{_{\sim}} 71,12.03$  lakh was obtained in March 2012 through second supplementary grant to achieve the targets. However, due to non-utilisation of entire funds by the Government Colleges, an anticipated saving of  $\stackrel{?}{_{\sim}} 1,83.53$  lakh remained under the head.

- 02. Welfare of Scheduled Tribes
- 796. Tribal Area Sub-plan
- (09) Programme under special plan for tribal area development (Tribal Welfare Fund)
- [18] Micro nutritious food distribution for hostel students

S 3,83.43 3,83.43 .. - 3,83.43

Provision of ₹ 3,83.43 lakh was obtained in March 2012 through second supplementary grant for Tribal Welfare Fund in compliance to budget speech. However, entire provision of ₹ 3,83.43 lakh remained unutilised, reasons for which have not been intimated (August 2012).

- 2236. Nutrition
  - 02. Distribution of Nutritious Food and Beverages
- 796. Tribal Area Sub-plan
- (01) Through the Integrated Child Development Services Department
- [01] Nutritious Crash Programme

O	32,54.40			
S	40,72.07	65,37.06	65,41.67	+ 4.61
R	- 7,89.41			

Reasons for the anticipated saving of ₹ 7,89.41 lakh have not been intimated (August 2012).

	Head		Total grant	Actual expenditure ( <i>₹in lakh</i> )	Excess + Saving -
796.	Crop Husbandry Tribal Area Sub-plan Work Plan (10% State share: 90% Central share)				
	O R	10,20.00	1,19.26	1,19.12	- 0.14

Provision of ₹ 10,20.00 lakh was estimated to assist State Government in implementation of needbased programmes for which funds were not available under CSS scheme. However, due to less receipt of funds from the Government of India, there was an anticipated saving of ₹ 9,00.74 lakh under the head.

- 796. Tribal Area Sub-plan
- (51) Through Horticulture Department
- [03] National Horticulture Mission

(15% State share: 85% Central share)

Provision of ₹ 1,79.81 lakh was estimated for integrated development of horticulture in 24 districts. However, due to less receipt of funds from the Government of India, there was an anticipated saving of ₹ 1,19.95 lakh under the head.

- 796. Tribal Area Sub-plan
- (57) Mission for Livelihood

Provision of ₹ 2,80.54 lakh was estimated for skill training programme by Rajasthan Aajeevika Mission. However, due to non-submission of factual position regarding establishment expenditure by the Rajasthan Kaushal and Aajeevika Mission, a sum of ₹ 1,17.26 lakh was surrendered on 31 March 2012.

- 2402. Soil and Water Conservation
- 196. Assistance to Zila Parishads/ District level Panchayats

- (03) Grants for work plan in Tribal Area Sub-plan
- [02] Plan for Soil Conservation Work (10:90)

Provision of ₹ 6,12.00 lakh was surrendered on 31 March 2012 due to less receipt of funds from the Government of India and consequential less release of State share.

- 2403. Animal Husbandry
- 796. Tribal Area Sub-plan
- (01) Through the agency of Animal Husbandry Department
- [02] Hospital and Dispensaries

An anticipated saving of ₹ 1,06.49 lakh was attributed mainly to non-sanction of ACP/ Selection Grade Pay.

	Head		Total grant	Actual expenditure ( <i>₹in lakh</i> )	Excess + Saving -
2406.	Forestry and Wild Life				
	Forestry				
796.	Tribal Area Sub-plan				
(21)	External Aided Rajasthan F	orestry and			
	Bio-diversity Project Phase-	·II			
	0	3,31.83			
	S	0.01	1,58.04	1,58.04	
	R	- 1,73.80			

Reasons for the anticipated saving of ₹ 1,73.80 lakh have not been intimated (August 2012).

2501. Special Programmes for Rural

Development

03. Desert Development Programme (State Share)

196. Assistance to Zila Parishads/ District level Panchayats

(03) Functional related

Provision of  $\ge$  5,67.60 lakh was estimated for harvesting of every drop of rain water for over all development of land, employment generation, poverty alleviation and to check desertification. However, there was an anticipated saving of  $\ge$  3,21.85 lakh, reasons for which have not been intimated (August 2012).

- 2505. Rural Employment
  - 02. Rural Employment Guarantee Scheme (State Share)
- 101. National Rural Employment Guarantee Scheme
- (01) National Rural Employment Guarantee Scheme
- [02] Functional related

Provision of ₹ 43,96.00 lakh was estimated to provide at least 100 days of guaranteed wage employment in a financial year to every rural house-hold. However, due to less receipt of funds from the Government of India and consequential less release of State share, a sum ₹ 18,82.00 lakh was re-appropriated to other heads on 31 March 2012.

- 2515. Other Rural Development Programmes
- 198. Assistance to Gram Panchavats
- (06) National Nutrition Assistance Programme under Mid-day Meal Yojana Assistance (for the students of
- Elementary Schools of Gram Panchayats [03] Functional/ Activities



Provision of ₹ 1,25,69.04 lakh was estimated to provide cooked mid-day meal per educational day upto the students of VIII standard of Government and Aided Schools. However, there was an anticipated saving of ₹ 26,08.01 lakh under the head, detailed reasons for which have not been intimated (August 2012).

	Head		Total grant	Actual expenditure (₹in lakh)	Excess + Saving -
198.	Other Rural Development I Assistance to Gram Pancha Untied Development Fund Panchayati Raj Institutions	yats			
[02]	Functional/ Activities				
	O	1,11,29.26	1,00,42.39	1,00,42.39	
	R	- 10,86.87	, ,	, ,	

Provision of ₹ 1,11,29.26 lakh was estimated for financially empowering Panchayati Raj Institutions to make plans according to location specific needs. However, there was an anticipated saving of ₹ 10,86.87 lakh under the head, reasons for which have not been intimated (August 2012).

- 2700. Major Irrigation
  - 27. Mahi Project (Commercial)
- 796. Tribal Area Sub-plan
- (02) Unit-II (Canals)

An anticipated saving of ₹ 1,15.31 lakh was attributed mainly to less expenditure on pay and allowances due to posts remaining vacant.

Reasons for the final excess of ₹ 10.86 lakh have not been intimated (August 2012).

- 2702. Minor Irrigation
  - 80. General
- 796. Tribal Area Sub-plan
- (01) Through the agency of Ground Water Department (S.C.A.)

Reasons for the anticipated savings of ₹ 6,50.00 lakh have not been intimated (August 2012).

- 2852. Industries
  - 80. General
- 796. Tribal Area Sub-plan
- (11) For Rajasthan State Industrial Development and Investment

Corporation (RIICO)

Provision of ₹ 1,71.47 lakh was surrendered on 31 March 2012 due to less release of grants to RIICO.

- 3451. Secretariat-Economic Services
- 796. Tribal Area Sub-plan
- (01) Rajasthan Rural Livelihood Project

Entire provision of ₹ 7,02.00 lakh was surrendered on 31 March 2012 due to (i) delay in agreement between World Bank, Government of India and State Government in respect of *Rajasthan Rural Livelihood Project* and (ii) late receipt of sanction for proposed sanctioned post.

	Head		Total grant	Actual expenditure (₹in lakh)	Excess + Saving -
3454.	Census Surveys and Statistics				
02.	Surveys and Statistics				
796.	Tribal Area Sub-plan				
(02)	Information Technology and				
	Communication Department				
[02]	U. I. D. Project under recomm	nendations			
	of XIII Finance Commission				
	О	3,38.87			
	R	- 3,38.87			

Entire provision of ₹ 3,38.87 lakh was surrendered on 31 March 2012 due to non-release of payment process of BPL encourage amount by U.I.D.A.I.

4. Saving mentioned in note (3) above was offset by the excess expenditure which occurred mainly under the following heads:-

	Head		Total grant	Actual expenditure ( <i>₹in lakh</i> )	Excess + Saving -
2202.	General Education				
02.	Secondary Education				
109.	Government Secondary Schoo	ls			
(09)	Model Schools				
[03]	Model Schools for Scheduled	Tribes			
	0	5,00.00			
			7,27.00	7,27.00	
	R	2,27.00			

Additional funds of ₹ 2,27.00 lakh were provided through re-appropriation on 31 March 2012 due to release of more grants for model schools for Scheduled Tribes.

- 03. University and Higher Education
- 796. Tribal Area Sub-plan
- (01) Government College (for men)

Additional funds of  $\stackrel{?}{\stackrel{\checkmark}{}}$  4,09.70 lakh were provided through re-appropriation on 31 March 2012 due to increased expenditure on payment of pay and allowances after fill-up the vacant posts.

Reasons for the final saving of ₹ 11.14 lakh have not been intimated (August 2012).

- 2211. Family Welfare
- 796. Tribal Area Sub-plan
- (02) National Rural Health Mission
- [01] B.P.L. Mukhyamantri Jeevan Raksha Kosh (30:70)

Reasons for providing additional funds of ₹ 5,25.89 lakh through re-appropriation on 31 March 2012 have not been intimated (August 2012).

	Head		Total grant	Actual expenditure ( <i>₹in lakh</i> )	Excess + Saving -
2211.	Family Welfare				
796.	Tribal Area Sub-plan				
(03)	National Rural Health Miss	ion (15:85)			
	0	13,18.80			
	S	10,22.81	37,52.70	33,95.90	- 3,56.80
	R	14,11.09			

Additional funds of ₹ 14,11.09 lakh were provided through re-appropriation on 31 March 2012 due to receipt of more funds from the Government of India.

Reasons for the final saving of  $\ge 3,56.80$  lake have not been intimated (August 2012).

- 2217. Urban Development
  - 80. General
- 796. Tribal Area Sub-plan
- (04) Rajasthan Urban Development Fund (R.U.D.F.)

Additional funds of ₹ 5,62.49 lakh were provided through re-appropriation on 31 March 2012 for Rajasthan Urban Development Fund.

2225. Welfare of Scheduled Castes, Scheduled

Tribes and other Backward Classes

- 02. Welfare of Scheduled Tribes
- 196. Assistance to Zila Parishads/ District level Panchayats
- (11) Assistance to Scheduled Tribes under Sahayog Yojana

Provision of ₹ 1,06.00 lakh was estimated to provide assistance on marriage of Scheduled Tribes daughters. The initial target of scheme was 500 girls. However, 1700 girls were benefited as per demand of District Collectors for disposal of applications received, resulted in additional funds of ₹ 94.95 lakh were provided through re-appropriation on 31 March 2012.

- 02. Welfare of Scheduled Tribes
- 196. Assistance to Zila Parishads/District level Panchayats
- (12) Assistance under Palanhar Yojana for Orphan children of Scheduled Tribes

0	3,47.00			
		6,48.01	6,47.95	- 0.06
R	3,01.01			

Provision of  $\ref{3}$ ,47.00 lakh was estimated to provide assistance to Orphan children, children of widows eligible to pension, children of parents suffering from AIDS/ Leprosy of ST class under *Palanhar Yojana*. The initial target of scheme was 3800 children. However, 20500 children of Scheduled Tribes were benefited as per demand of District Collectors for disposal of applications received resulting in additional funds of  $\ref{3}$ ,01.01 lakh were provided through re-appropriation on 31 March 2012.

	Head		Total grant	Actual expenditure ( <i>₹in lakh</i> )	Excess + Saving -
2225.	Welfare of Scheduled Castes,	Scheduled			
	Tribes and other Backward Cl	asses			
02.	Welfare of Scheduled Tribes				
796. Tribal Area Sub-plan					
(02)	Grants-in-aid for Schemes of				
	Tribal Area Sub-plan				
[43]	Economic assistance to Schedu	ıled Tribes			
	persons for Self-employment (	(S.C.A.)			
	0	1,00.02	5,85.00	5,85.00	
	R	4,84.98	2,22.30	2,22.00	

Provision of ₹ 1,00.02 lakh was estimated to ensure rights of 4000 labours migrating to other states through help centres and improvement of their skills. Further, additional funds of ₹ 4,84.98 lakh were provided through re-appropriation on 31 March 2012 due to more release of funds by the State Government.

- 02. Welfare of Scheduled Tribes
- 796. Tribal Area Sub-plan
- (10) Ashram Hostel of MADA and Bikhari

0	1,60.00			
S	0.01	2,52.70	2,52.70	
R	92.69			

Reasons for providing additional funds of  $\stackrel{?}{\stackrel{\checkmark}}$  92.69 lakh through re-appropriation on 31 March 2012 have not been intimated (August 2012).

- 2235. Social Security and Welfare
  - 60. Other Social Security and Welfare Programmes
  - 196. Assistance to Zila Parishads/ District level Panchayats
  - (01) Through the Social Justice and Empowerment Department
  - [11] Indira Gandhi National Old Age Pension for Scheduled Tribes

Additional funds of ₹ 8,97.67 lakh were provided through re-appropriation on 31 March 2012 due to increase in number of pensioners of Scheduled Tribes under *Indira Gandhi National Old Age Pension Scheme*.

- 2236. Nutrition
  - 02. Distribution of Nutritious Food and Beverages
- 197. Assistance to Block Panchayats/ Intermediate level Panchayats
- (03) Through the Integrated Child Development Services Department
- [02] Block/ Intermediate Panchayat level establishment expenditure on tribal area sub-plan

Provision of  $\stackrel{?}{\underset{?}{?}}$  37,67.25 lakh was estimated for honorarium to Angan Bari workers. Further, additional funds of  $\stackrel{?}{\underset{?}{?}}$  10,44.66 lakh were provided through re-appropriation on 31 March 2012 due to increase in rates of honorarium.

	Head		Total grant	Actual expenditure ( <i>₹in lakh</i> )	Excess + Saving -
2236.	Nutrition				
02.	Distribution of Nutritious Foo	d and			
	Beverages				
197.	Assistance to Block Panchayar	cs/			
	Intermediate level Panchayats				
(03)	Through the Integrated Child				
	Development Services Departs	ment			
[04]	Honorarium to Sahayogini				
	0	2,96.11		4.00.00	
	D	2 02 75	4,99.86	4,99.29	- 0.57
	R	2,03.75			

Additional funds of  $\stackrel{?}{\stackrel{?}{?}} 2,03.75$  lakh were provided through re-appropriation on 31 March 2012 due to increase in the rate of honorarium to *Sathins* from  $\stackrel{?}{\stackrel{?}{?}} 1,000$  per month to  $\stackrel{?}{\stackrel{?}{?}} 1,500$  per month.

- 2401. Crop Husbandry
- 197. Assistance to Block Panchayats/ Intermediate level Panchayats
- (03) Panchayat Samiti level establishment expenditure of sub-plan areas

Additional funds of ₹ 1,53.04 lakh were provided through re-appropriation on 31 March 2012 due to increase in number of posts after transfer the staff in Panchayati Raj Department resulting in more expenditure on pay and allowances as the payment of pay and allowances of these employees were made through treasuries instead of grants released to PRI's.

- 796. Tribal Area Sub-plan
- (51) Through Horticulture Department
- [05] Drip Irrigation State Scheme

0	3,88.68			
		9,45.83	9,45.83	
R	5,57.15			

Provision of  $\ge 3,88.68$  lakh was estimated to promote drip irrigation system for judicious use of precious water. Further, additional funds of  $\ge 5,57.15$  lakh were provided through re-appropriation on 31 March 2012 due to release of more grants for drip irrigation system.

- 796. Tribal Area Sub-plan
- (54) Integrated Scheme of Oilseeds, Pulses,

Oilpalm and Maize

(25% State Share: 75% Central Share)

Provision of  $\ge 5,18.40$  lakh was estimated under the Centrally Sponsored Scheme for increasing the productivity, attaining self-reliance in production of pulses, oilseeds and maize crops. Further, additional funds of  $\ge 1,17.34$  lakh were provided through re-appropriation on 31 March 2012 due to receipt of more funds from the Government of India.

	Head		Total grant	Actual expenditure ( <i>₹in lakh</i> )	Excess + Saving -
2501.	Special Programmes for Rura	ıl			
	Development				
06.	Self Employment Programme	es			
	(State Share)				
196.	Assistance to Zila Parishads/	District			
	level Panchayats				
(01)	Swarn Jayanti Gram Swarozg	gar Yojana			
[02]	Grant				
	O	2,86.09			
		,	4,74.97	4,74.97	
	R	1,88.88			

Provision of  $\gtrless$  2,86.09 lakh was estimated to provide self employment to BPL families through bank loan and subsidy. Further, additional funds of  $\gtrless$  1,88.88 lakh were provided through re-appropriation on 31 March 2012 due to receipt of more funds from the Government of India.

- 2505. Rural Employment
  - 01. National Programmes
- 196. Assistance to Zila Parishads / District level Panchayats
- (01) Indira Awas Yojana
- [01] Grant (State Plan)

Additional funds of  $\ge$  1,67.69 lakh were provided through re-appropriation on 31 March 2012 due to additional assistance of  $\ge$  5,000 per house released by the State Government for Scheduled Castes families under *Indira Awas Yojana*.

- 01. National Programmes
- 196. Assistance to Zila Parishads / District level Panchayats
- (01) Indira Awas Yojana
- [02] Grant (State share)

Additional funds of ₹ 8,16.76 lakh were provided through re-appropriation on 31 March 2012 due to receipt of more funds from the Government of India under *Indira Awas Yojana* consequently release of more funds by the State Government.

- 2515. Other Rural Development Programmes
- 196. Assistance to Zila Parishads/ District level Panchayats
- (06) Backward District Development Fund (Central Assistance)
- [02] Functional relating Activities



Provision of  $\not\in$  62,60.78 lakh was estimated to mitigate regional imbalance in selected 12 districts by fundamental works and conducting of job oriented training programme. Further, additional funds of  $\not\in$  8,03.59 lakh were provided through re-appropriation on 31 March 2012 due to receipt of more funds from the Government of India.

	Head		Total grant	Actual expenditure ( <i>₹in lakh</i> )	Excess + Saving -
2515.	Other Rural Development	Programmes			
	Assistance to Gram Panch				
(03)	Grants to Gram Panchayan	ts under			
	recommendations of State	Finance			
	Commission				
[03]	Functional/ Activities				
	O	47,80.00	49,87.04	49,87.04	
	R	2,07.04	,,,,,,,,,,,,,,,,,,,,,,,,,,,,,,,,,,,,,,,	.,,	

Provision of  $\stackrel{?}{\underset{?}{?}}$  47,80.00 lakh was estimated to mitigate regional imbalances which contribute towards poverty alleviation and to promote accountable and responsive Panchayats. Further, additional funds of  $\stackrel{?}{\underset{?}{?}}$  2,07.04 lakh were provided through re-appropriation on 31 March 2012 due to release of more grants under recommendations of State Finance Commission.

- 2702. Minor Irrigation
  - 01. Surface Water
- 796. Tribal Area Sub-plan
- (01) State Partnership Irrigation Programme
- [01] Through the Additional Chief Engineer, S.W.R.P.D.

Additional funds of ₹ 3,60.67 lakh were provided through re-appropriation on 31 March 2012 for payment of works allotted to NGOs under IWRM activities.

- 3475. Other General Economic Services
- 796. Tribal Area Sub-plan
- (01) Swarn Jayanti Shahari Rozgar Yojana
- [10] Development works

0	3,00.00			
		9,42.40	9,26.60	- 15.80
R	6,42.40			

A provision of  $\gtrless$  3,00.00 lakh was estimated to provide self-employment opportunities, development of various basic and physical amenities and social activities to uplift the level of urban population living below the poverty line. Further, additional funds of  $\gtrless$  6,42.40 lakh were provided through re-appropriation on 31 March 2012 due to receipt of more funds from the Government of India.

However, there was final saving of  $\stackrel{?}{\phantom{}}$  15.80 lakh under the head, reasons for which have not been intimated (August 2012).

5. In view of final excess/ saving under the following heads, reduction/ augmentation of provision was unnecessary/ excessive:-

	Head		Total grant	Actual expenditure ( <i>₹in lakh</i> )	Excess + Saving -
2202.	General Education				
01.	Elementary Education				
	Tribal Area Sub-plan				
(07)	7) Establishment of Ashram Schools				
[02]	Tribal Welfare Fund				
	0	65,33.00	36,89.56	57,28.83	+ 20,39.27
	R	- 28,43.44	30,09.30	31,20.03	1 20,39.27

Provision of  $\ge 28,43.44$  lakh was re-appropriated to other heads on 31 March 2012 due to less release of grants for establishment of Ashram Schools under Tribal Welfare Fund. However, there was final excess of  $\ge 20,39.27$  lakh under the head, detailed reasons for anticipated saving and final excess have not been intimated (August 2012).

	Head		Total grant	Actual expenditure ( <i>₹in lakh</i> )	Excess + Saving -
2225.	Welfare of Scheduled Castes,				
	Scheduled Tribes and other				
	Backward Classes				
02.	Welfare of Scheduled Tribes				
796.	Tribal Area Sub-plan				
(05)	Saharia Development (S.C.A.)	1			
	0	2,64.25			
			3,96.16	2,84.13	- 1,12.03
	R	1.31.91			

- 02. Welfare of Scheduled Tribes
- 796. Tribal Area Sub-plan
- (09) Programme under special plan for tribal area development (Tribal Welfare Fund)
- [09] Grants-in-aid to DRDA's for development of Tribal Small Development Divisions

Provision of  $\[Tilde{\tilde{$ 

- 2402. Soil and Water Conservation
- 796. Tribal Area Sub-plan
- (03) Poverty Alleviation Project in West Rajasthan (IFAD Funded) (M POWER)

An anticipated saving of ₹ 4,41.09 lakh was attributed mainly to (i) the entire task payment of FNGO could not be made as the staff of FNGO was not employed completely resulting in the target to organise the 6000 self help groups could not be achieved and (ii) during 2011-12 bank linkage of 3000 self help groups had to be done but due to some problems in opening of bank accounts, the amount could not be spent.

However, there was final excess of  $\stackrel{?}{\underset{?}{?}}$  2,07.57 lakh under the head, reasons for which have not been intimated (August 2012).

### Capital

### Voted

- 1. Out of final saving of ₹ 3,95,43.59 lakh, a sum of ₹ 62,55.03 lakh remained unsurrendered.
- 2. Saving occurred mainly under the following heads:-

	Head		Total grant	Actual expenditure ( <i>₹in lakh</i> )	Excess + Saving -
80. 796. (03)	Capital Outlay on Public Worl General Tribal Area Sub-plan General Building (Jail Departer Construction of building under recommendations of XIII Fina Commission	nent)			
	0	1,10.62			
	R	- 1,10.62	••	••	••
	Reasons for the anticipated saving of ₹ 1,10.62 lakh have not been intimated (August 2012).				
80. General 796. Tribal Area Sub-plan (04) General Building (Police Department) [02] Other Buildings					
	0	2,00.07			

Entire provision of ₹ 2,00.07 lakh was surrendered on 31 March 2012 due to non-execution of work for construction of Police Headquarters building.

- 2.00.07

4202. Capital Outlay on Education, Sports,

Art and Culture

01. General Education

R

- 796. Tribal Area Sub-plan
- (02) College Education
- [90] Construction works

Reasons for the anticipated saving of ₹ 3,82.71 lakh have not been intimated (August 2012).

- 02. Technical Education
- 796. Tribal Area Sub-plan
- (01) Through the Director, Technical

Education

An anticipated saving of ₹ 3,36.77 lakh was attributed to less execution of work on construction of Government Polytechnic Colleges under PPP Mode.

Reasons for the final saving of ₹ 38.94 lakh have not been intimated (August 2012).

4210. Capital Outlay on Medical and Public

Health

- 01. Urban Health Services
- 796. Tribal Area Sub-plan(04) Works under XIII Finance Commission
- [90] Works

Reasons for the anticipated saving of ₹ 3,28.28 lakh have not been intimated (August 2012).

	Head		Total grant	Actual expenditure ( <i>₹in lakh</i> )	Excess + Saving -
01. 796. (01)	Capital Outlay on Water Sup Sanitation Water Supply Tribal Area Sub-plan Rural Water Supply Schemes Rural Water Supply Schemes	·			
	0	33,97.58	11 50 (1	10.00.22	70.29
	R	- 22,38.97	11,58.61	10,88.23	- 70.38
796. (01)	Water Supply Tribal Area Sub-plan Rural Water Supply Schemes Bisalpur-Dudu Water Supply (NABARD)				
	0	5,71.50	2.14.10	2.14.10	
	R	- 3,57.40	2,14.10	2,14.10	••
796. (01)	Water Supply Tribal Area Sub-plan Rural Water Supply Schemes Churu-Jhunjhunu Water Supp Phase-II (EAP)				
	0	2,86.20			
	R	- 2,86.20	••	••	••
796. (01)	Water Supply Tribal Area Sub-plan Rural Water Supply Schemes Kalikhar-Jhalawar Water Sup (NABARD)				
	0	1,54.80			
	R	- 1,54.80		••	••
796. (01)	Water Supply Tribal Area Sub-plan Rural Water Supply Schemes Devas Phase-II Project (NAE				
	0	40,00.00	22.00.00	21 00 84	- 0.16
	R	- 8,00.00	32,00.00	31,99.84	- 0.16
796. (02)	Water Supply Tribal Area Sub-plan Urban Water Supply Scheme Other Urban Drinking Water				
	0	30,36.63	4.15.00	A 11 AO	2.52
	R	- 26,21.63	4,15.00	4,11.48	- 3.52

	Head		Total grant	Actual expenditure ( <i>₹in lakh</i> )	Excess + Saving -
01. 796. (02)	Capital Outlay on Water Supp Sanitation Water Supply Tribal Area Sub-plan Urban Water Supply Schemes Jaipur-Bisalpur Water Supply	3			
	O R	5,76.00	3,09.73	3,11.50	+ 1.77
796. (02)	Water Supply Tribal Area Sub-plan Urban Water Supply Schemes Jawai-Pali Pipe Line Project	,			
	0	2,30.00	1,98.00		- 1,98.00
796. (02)	R Water Supply Tribal Area Sub-plan Urban Water Supply Schemes Chambal-Baler-Sawai-madho Supply Project				
	O O	1,04.00			
	R Water Supply Tribal Area Sub-plan	- 1,04.00			
(02)	Urban Water Supply Schemes Re-construction work of Urban Water Supply Scheme, Jodhpur				
	0	17,28.00			
796. (02)	R Water Supply Tribal Area Sub-plan Urban Water Supply Schemes Nagaur Lift Canal Project Ph				
	0	2,25.00			
	R	- 2,25.00		••	••

An anticipated saving of  $\stackrel{?}{\sim} 88,14.27$  lakh under the above eleven heads was attributed to slow progress of works/non-execution of works of water supply in tribal area schemes.

Reasons for the final saving of  $\ge$  2,68.38 lakh under heads "4215-01-796 (01) [01] and (02) [04]" have not been intimated (August 2012).

	Head		Total grant	Actual expenditure <i>(₹in lakh)</i>	Excess + Saving -
4217.	Capital Outlay on Urban Dev	elopment			
03.	Integrated Development of S	mall and			
	Medium Towns				
796.	Tribal Area Sub-plan				
(01)	Jawahar Lal Nehru National	Urban			
	Renewal Mission (JNNURM	)			
	0	43,93.25	9 69 40	9 69 40	
	R	- 35,24.76	8,68.49	8,68.49	••

Provision of ₹ 43,93.25 lakh was estimated to develop infrastructure facilities and providing basic services to Jaipur, Ajmer and Pushkar. However, due to less receipt of funds from the Government of India under Jawahar Lal Nehru National Urban Renewal Mission, there was an anticipated saving of ₹ 35,24.76 lakh under the head.

- 03. Integrated Development of Small and Medium Towns
- 796. Tribal Area Sub-plan
- (03) Rajasthan Urban Development Fund (RUDF)

Provision of  $\stackrel{?}{\stackrel{?}{\stackrel{?}{?}}}$  5,62.50 lakh was estimated to financially support (gap funding) the Local Bodies in execution of projects sanctioned under various schemes and to finance new projects for enhancing basic facilities in urban areas. However, due to non-release of grant to RUDF, the entire provision of  $\stackrel{?}{\stackrel{?}{\stackrel{?}{?}}}$  5,62.50 lakh was surrendered on 31 March 2012.

- 04. Slum Area Improvement
- 796. Tribal Area Sub-plan
- (01) Integrated House and Slum Development Plan (IHSDP)

Provision of ₹ 16,82.25 lakh was estimated to strive for slum less cities with a healthy and enabling urban environment by providing adequate shelter and basic infrastructure facilities to the slum dwellers of the identified urban areas in all Urban Local Bodies except Jaipur, Ajmer and Pushkar. However, due to less receipt of funds from the Government of India, a sum of ₹ 12,05.86 lakh was surrendered on 31 March 2012.

4225. Capital Outlay on Welfare of Scheduled

Castes, Scheduled Tribes and Other

**Backward Classes** 

- 02. Welfare of Scheduled Tribes
- 796. Tribal Area Sub-plan
- (17) Capital works in MADA area (S.C.A.)

Provision of ₹ 9,83.58 lakh was estimated for construction of anicuts, renovation of closed lift/ new lift irrigation schemes and connectivity of ST bastis to market/ schools and other essential service delivery centres by making transport facilities in remote areas. However, due to less receipt of funds from the Government of India under special central assistance, an anticipated saving of ₹ 2,58.52 lakh was surrendered on 31 March 2012.

Reasons for the final saving of ₹ 5,75.06 lakh have not been intimated (August 2012).

	Head		Total grant	Actual expenditure (₹in lakh)	Excess + Saving -
4225.	Capital Outlay on Welfare	of Scheduled			
	Castes, Scheduled Tribes at	nd Other			
	Backward Classes				
02.	Welfare of Scheduled Tribe	es			
796.	Tribal Area Sub-plan				
(20)	(20) Development for tribal areas under				
	Special Scheme Programme	es			
	(Tribal Welfare Fund)				
[02]	Construction of hostel build	ling of			
	tribal boys/ girls				
	0	50,18.03	51 22 25	26 10 50	25 12 77
	R	1,05.32	51,23.35	26,10.58	- 25,12.77

Reasons for providing additional funds of ₹ 1,05.32 lakh through re-appropriation on 31 March 2012 and final saving of ₹ 25,12.77 lakh have not been intimated (August 2012).

4402. Capital Outlay on Soil and Water

Conservation

796. Tribal Area Sub-plan

- (02) Through the Forest Department
- [01] Work Plan at River Valley (10:90)

Provision of ₹ 11,17.50 lakh was estimated for soil conservation work in Chambal, Mahi, Kadana and Banas River catchments to reduce flood. However, due to less receipt of funds from the Government of India, there was an anticipated saving of ₹ 3,01.75 lakh under the head which was surrendered on 31 March 2012.

4406. Capital Outlay on Forestry and Wild Life

02. Environmental Forestry and Wild Life

796. Tribal Area Sub-plan

(01) Water Harvesting Project financed by NABARD

Provision of ₹ 9,75.53 lakh was estimated for construction of water harvesting structures to supply the water in sanctuary areas of Kevla Dev, Sariska and Sawai Man Singh. However, there was an anticipated saving of ₹ 8,48.90 lakh under the head, reasons for which have not been intimated (August 2012).

4515. Capital Outlay on Other Rural

**Development Programmes** 

796. Tribal Area Sub-plan

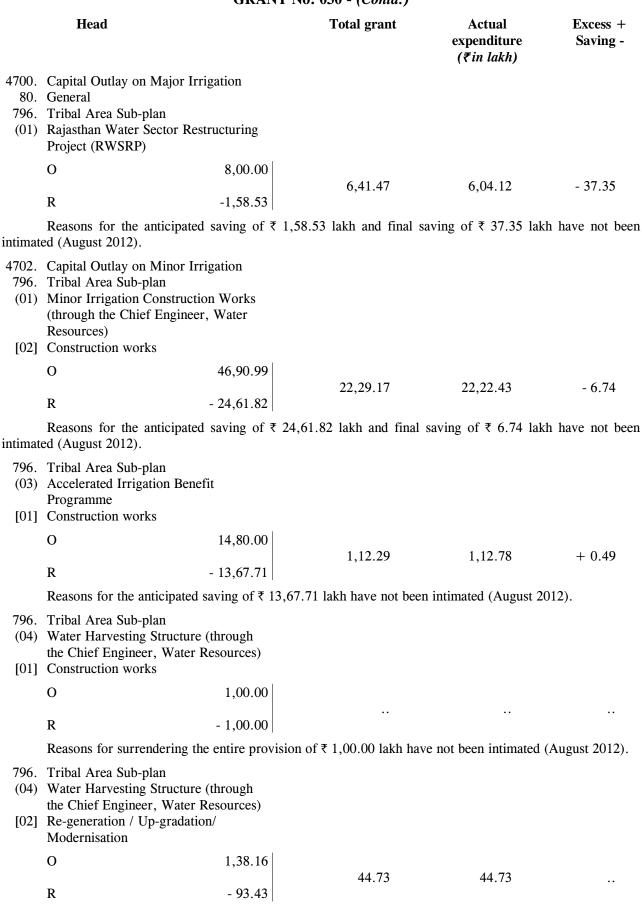
(06) Drought Prone Area Development

Programme (State share)

[01] For Zila Parishads (Rural Development Cell)

O 1,24.00 1,24.00 68.68 - 55.32

Reasons for the final saving of ₹ 55.32 lakh have not been intimated (August 2012).



Reasons for the anticipated saving of ₹ 93.43 lakh have not been intimated (August 2012).

	Head		Total grant	Actual expenditure ( <i>₹in lakh</i> )	Excess + Saving -
4702.	Capital Outlay on Minor Irri	gation			
796.	Tribal Area Sub-plan				
(05)	· · · · · · · · · · · · · · · · · · ·				
	Projects (through the Chief I				
	Water Resources)				
	0	15,00.00	10,14.20	8,76.04	- 1,38.16
	R	- 4,85.80	10,1-7.20	0,70.04	1,50.10

Reasons for the anticipated saving of  $\stackrel{?}{\stackrel{\checkmark}{=}} 4,85.80$  lakh and final saving of  $\stackrel{?}{\stackrel{\checkmark}{=}} 1,38.16$  lakh have not been intimated (August 2012).

- 796. Tribal Area Sub-plan
- (08) Grant under XIII Finance Commission (through the Chief Engineer, Water Resources)
- [01] Construction Works

Reasons for the anticipated saving of  $\ge 5,13.25$  lake have not been intimated (August 2012).

4705. Capital Outlay on Command Area

Development

- 796. Tribal Area Sub-plan
- (01) Through the Development Commissioner cum Area Development

Commissioner

[01] Land Development Works (Bisalpur, Ajmer)

Provision of ₹ 3,01.70 lakh was estimated for construction of Pucca water courses in 14000 hectares area. However, due to revision in target for construction of Pucca water courses from 14000 hectares to 10000 hectares area, there was an anticipated saving of ₹ 1,53.44 lakh under the head.

- 796. Tribal Area Sub-plan
- (02) Through the Chief Engineer, Command Area Development, Bikaner
- [01] Land Development Works



Provision of ₹ 4,47.06 lakh was estimated for Scheduled Tribes population under Gang Canal Project area. However, due to non-availability of Scheduled Tribes population under Gang Canal Project area, the entire provision of ₹ 4,47.06 lakh was surrendered on 31 March 2012.

	Head		Total grant	Actual expenditure ( <i>₹in lakh</i> )	Excess + Saving -
80. 796.	Capital Outlay on Pow General Tribal Area Sub-plan Investment in Rajastha Utpadan Nigam Limite	n Rajya Vidyut			
	0	1,42,17.92	65,43.76	65,43.17	- 0.59
	R	- 76,74.16			
796.	General Tribal Area Sub-plan Investment in Rajastha Prasaran Nigam Limite				
	0	70,96.40	50,24.00	50,23.98	- 0.02
	R	- 20,72.40	20,21.00	20,22.30	0.02
796.	General Tribal Area Sub-plan Investment in Jaipur V Nigam Limited	idyut Vitaran			
	0	25,12.00	21,35.20	21,35.19	- 0.01
	R	- 3,76.80			
796.	General Tribal Area Sub-plan Investment in Jodhpur Nigam Limited	Vidyut Vitaran			
	0	31,40.00	20,72.40	20,72.40	
	R	- 10,67.60	,,_,,	_,,,,	
796.	General Tribal Area Sub-plan Investment in Ajmer V Nigam Limited	idyut Vitaran			
	0	23,48.72	16,70.48	16,70.50	+ 0.02
	R	- 6,78.24			

An anticipated saving of ₹ 1,18,69.20 lakh under the above five heads was attributed to less investment in power companies.

- 5054. Capital Outlay on Roads and Bridges
  03. State Highways
  796. Tribal Area Sub-plan
  (04) Roads financed from State Road Development Fund (S.H.)

O	25,20.00			
D	25 20 00	••	••	••
R	- 25,20.00			

	Head		Total grant	Actual expenditure ( <i>₹in lakh</i> )	Excess + Saving -
03. 796.	Capital Outlay on Roads and State Highways Tribal Area Sub-plan Roads financed from Centra Fund				
	O	65,64.60	9,69.17	9,69.16	- 0.01
	R	- 55,95.43	•	,	
796.	District and Other Roads Tribal Area Sub-plan Rural Roads				
	0	2,71.26	7.75	7.75	
	R	- 2,63.51	,	7.70	••
796.	District and Other Roads Tribal Area Sub-plan Roads financed from State Development Fund (M.D.F				
	O	1,26.00			
	R	- 1,26.00			
796.	District and Other Roads Tribal Area Sub-plan External Aided Project				
	0	11,06.19			
	R	- 11,06.19	••	••	
796.	District and Other Roads Tribal Area Sub-plan Construction of Roads under Finance Commission (M.D.				
	0	2,07.41	96.43	96.43	
	R	- 1,10.98	<i>5</i> 0.4 <i>3</i>	90.43	••

Reasons for the anticipated saving of ₹ 97,22.11 lakh under the above six heads have not been intimated (August 2012).

- 5452. Capital Outlay on Tourism
  - 80. General
- 796. Tribal Area Sub-plan
- (01) Development of Tourist Places

An anticipated saving of  $\ge$  1,71.26 lakh was attributed to less execution of works for development of tourist places.

3. Saving mentioned in note (2) above was offset by excess expenditure which occurred mainly under the following heads:-

	Head		Total grant	Actual expenditure ( <i>₹in lakh</i> )	Excess + Saving -
4210.	Capital Outlay on Medical an	d Public			
	Health				
01.	Urban Health Services				
796.	Tribal Area Sub-plan				
(02)	Modernisation, Strengthening				
FO 1 7	and Upgradation of Departme				
[01]	Through the Director, Medica	al and			
	Health Services				
	0	0.01			
			1,18.73	1,12.63	- 6.10
	R	1,18.72			

Reasons for providing additional funds of ₹ 1,18.72 lakh through re-appropriation on 31 March 2012 and final saving of ₹ 6.10 lakh have not been intimated (August 2012).

4215. Capital Outlay on Water Supply and

Sanitation

01. Water Supply

796. Tribal Area Sub-plan

(02) Urban Water Supply Schemes

[07] Ajmer-Bisalpur Water Supply Project Phase-II

Additional funds of ₹ 2,52.00 lakh were provided through re-appropriation on 31 March 2012 due to accelerated progress of work.

- 4217. Capital Outlay on Urban Development
  - 03. Integrated Development of Small and Medium Towns
- 796. Tribal Area Sub-plan
- (04) Shahari Jan Sahabhagi Yojana

Provision of  $\ref{1,25.60}$  lakh was estimated to develop public utilities/ assets with Public Contribution, ULBs share and State share. The assets created under this scheme are the property of Government. In special cases funds are also being utilized for social programmes like Mid-day Meal and Health Care. Further, additional funds of  $\ref{1,53.18}$  lakh were provided through re-appropriation on 31 March 2012 for release of more amount under Shahari Jan Sahabhagi Yojana as per the utilisation certificate received from Local Bodies.

03. Integrated Development of Small and Medium Towns

796. Tribal Area Sub-plan

(05) Ren Basera Construction



Token provision of  $\gtrless$  0.01 lakh was provided through supplementary grant in March 2012 to provide 24 hour shelter to the shelter-less people from cold, summer and rain as per requirement. Further, additional funds of  $\gtrless$  1,25.59 lakh were provided through re-appropriation on 31 March 2012 to implement the scheme.

Reasons for the final saving of ₹ 17.59 lakh have not been intimated (August 2012).

GRAN1 No. 050 - (Conta.)						
	Head		Total grant	Actual expenditure ( <i>₹in lakh</i> )	Excess + Saving -	
02. 796. (20)	Capital Outlay on Welfare of S Castes, Scheduled Tribes and Backward Classes Welfare of Scheduled Tribes Tribal Area Sub-plan Development for tribal areas us Special Scheme Programmes (Tribal Welfare Fund)	Other				
[01]	Schemes for Tribal Area Deve					
	0	9,80.01	20.06.26	10.02.20	1.04.06	
	R	10,26.25	20,06.26	19,02.20	- 1,04.06	
and fin	Reasons for providing additional saving of ₹ 1,04.06 lakh have		_	re-appropriation on	31 March 2012	
796. (20)	Welfare of Scheduled Tribes Tribal Area Sub-plan Special Scheme Programme for development of tribal areas (Tribal Welfare Fund) Capital works in Saharia Area					
		18,11.38	33,12.37	32,92.19	- 20.18	
	R	15,00.99	55,12.57	32,72.17	- 20.10	
and fin	Reasons for providing additio al saving of ₹ 20.18 lakh have i		_	re-appropriation on	31 March 2012	
01. 796. (01)	Capital Outlay on Other Special Areas Programmes Dangs District Tribal Area Sub-plan For Zila Parishads (Rural Development Cell) Development of Dangs Area	al				
	0	25.20	1.26.00	1.26.00		
	R	1,00.80	1,26.00	1,26.00	••	
02. 796. (01) [01]	Backward Areas Tribal Area Sub-plan For Zila Parishads (Rural Development Cell) Development of Mewat Area					
	0	91.35	1.00.00	1 00 00		
	R	97.65	1,89.00	1,89.00		

Additional funds of  $\ge$  1,98.45 lakh under the above two heads were provided through re-appropriation on 31 March 2012 for development work under these areas for implementing the announcement made in the budget speech.

	Head		Total grant	Actual expenditure ( <i>₹in lakh</i> )	Excess + Saving -
06. 796.	Capital Outlay on Other Speci Areas Programmes Border Area Development (Central Assistance) Tribal Area Sub-plan For Zila Parishads (Rural Development Cell)	al			
	0	11,67.77	14 27 52	14 27 52	
	R	2,69.76	14,37.53	14,37.53	••
receipt	Additional funds of ₹ 2,69.76 of more funds from the Govern		ided through re-appro	opriation on 31 Mar	rch 2012 due to
27. 796. (01)	Capital Outlay on Major Irriga Mahi Project (Commercial) Tribal Area Sub-plan Direction and Administration Unit No. 2, Canals	ation			
	0	0.01	2.07.92	2 07 92	
	R	2,07.81	2,07.82	2,07.82	••
796. (02)	Mahi Project (Commercial) Tribal Area Sub-plan Renewal/ Modernisation/ Upg Re-generation of Projects Strengthening of Canals	radation/			
	S	0.01	7,76.86	7,76.86	
	R	7,76.85	7,70.80	7,70.80	
31 Mar	Additional funds of ₹ 9,84.66 rch 2012 due to accelerated pro		ove two heads were p	provided through re-	appropriation on
03. 796.	Capital Outlay on Roads and E State Highways Tribal Area Sub-plan Strengthening, Modernisation, Renovation and Widening of S Highways	_			
	0	3,82.12	12 20 62	12 20 62	
	R	8,48.50	12,30.62	12,30.62	••
796.	District and Other Roads Tribal Area Sub-plan Pradhanmantri Gramin Sadak	Yojana			

Additional funds of  $\ref{14,11.68}$  lakh under the above two heads were provided through re-appropriation on 31 March 2012 due to accelerated progress of works.

5,85.48

5,85.49

+ 0.01

22.30

5,63.18

0

R

	Head		Total grant	Actual expenditure ( <i>₹in lakh</i> )	Excess + Saving -
04. 796. (06)	Capital Outlay on Roads and District and Other Roads Tribal Area Sub-plan R.I.D.F. Roads financed by NABARD Road Upgradation Project	Bridges			
	(Shashtdasham) O R	24,69.49 12,64.71	37,34.20	37,30.35	- 3.85
796. (06)	District and Other Roads Tribal Area Sub-plan R.I.D.F. Roads financed by NABARD Missing Link Project (Saptda				
	O R	16,72.57 11,75.10	28,47.67	28,75.59	+ 27.92
001. (02)	General Direction and Administration Percentage charges (Tribal A Percentage charges for Estab charges (2059)	reas Roads)			
	O R	5,21.14 1,81.41	7,02.55	7,04.47	+ 1.92

Additional funds of  $\ge 26,21.22$  lakh under the above three heads were provided through re-appropriation on 31 March 2012 due to accelerated progress of works.

Reasons for the final excess of  $\stackrel{?}{_{\sim}}$  27.92 lakh under head "5054-04-796(06)[06]" have not been intimated (August 2012).

4. In view of final excess/ saving under the following heads, reduction/ augmentation of provision was excessive/ unnecessary:-

	Heads		Total grant	Actual expenditure ( <i>₹in lakh</i> )	Excess + Saving -
4215.	Capital Outlay on Water Su	pply and			
	Sanitation				
01.	Water Supply				
796.	Tribal Area Sub-plan				
(01)	Rural Water Supply Scheme	es			
[02]	Maintenance Percentage cha	arges (O&M)			
	for Rural Schemes transferr	ed from			
	M.H. 2215- Water Supply a	and			
	Sanitation -01-102				
	0	10,55.18			
			6,55.00	8,40.83	+ 1,85.83
	R	- 4,00.18			

Excess +

# GRANT No. 030 - (Concld.)

**Total grant** 

Actual

Head

0

R

			_	expenditure ( <i>₹in lakh</i> )	Saving -
01. 796. (01)	Capital Outlay on Water Supp Sanitation Water Supply Tribal Area Sub-plan Rural Water Supply Schemes Chambal-Dholpur-Bharatpur F (NABARD)				
	O R	4,58.10 19,00.12	23,58.22	13,23.59	- 10,34.63
and fina	Reasons for providing additional saving of ₹ 10,34.63 lakh ha			-appropriation on 2	31 March 2012
02. 796.	Capital Outlay on Welfare of S Castes, Scheduled Tribes and Backward Classes Welfare of Scheduled Tribes Tribal Area Sub-plan Various construction works in area for irrigation facility (S.C.	Other sub-plan			
	O R	50.01	11,83.16	2,30.00	- 9,53.16
796.	Welfare of Scheduled Tribes Tribal Area Sub-plan Schemes for amount received from Government of India under Article 275 (i) of the Constitution of India (S.C.A.)				
	O R	68,32.36 7,05.01	75,37.37	70,52.57	- 4,84.80
	Welfare of Scheduled Tribes Tribal Area Sub-plan Capital works in Bikhari tribal (S.C.A.)				

Reasons for providing additional funds of ₹ 19,06.32 lakh through re-appropriation on 31 March 2012 and final saving of ₹ 15,87.96 lakh under the above three heads have not been intimated (August 2012).

3,00.00

1,50.00

- 1,50.00

2,31.84

68.16

## GRANT No. 031 - REHABILITATION AND RELIEF

# UNDER THIS GRANT NO PROVISION WAS MADE

## **GRANT No. 032 - CIVIL SUPPLIES**

Major heads: Revenue - 3456. Civil Supplies

Capital - 5475. Capital Outlay on other General

**Economic Services and** 

7475. Loans for Other General Economic

Services

		Total grant or appropriation	Actual expenditure (₹in thousand)	Excess + Saving -
Revenue				
<b>Voted</b> Original	3,05,69,12	2 00 02 00	2 96 71 76	2 20 22
Supplementary	84,32,97	3,90,02,09	3,86,71,76	- 3,30,33
Amount surrendered during the year (31 March 2012)				2,93,61
<b>Charged</b> Original	1	1		- 1
Supplementary				
Amount surrendered during the year (31 March 2012)				1
Capital				
<b>Voted</b> Original	1,02,95	1,02,95	64,23	- 38,72
Supplementary		1,02,93	04,23	- 30,72
Amount surrendered during the year (31 March 2012)				31,21

## Notes and comments:

## Revenue

## Voted

1. Out of final saving of ₹ 3,30.33 lakh, a sum of ₹ 36.72 lakh remained unsurrendered.

## Capital

## Voted

1. Out of final saving of ₹ 38.72 lakh, a sum of ₹ 7.51 lakh remained unsurrendered.

## GRANT No. 033 - SOCIAL SECURITY AND WELFARE

Ma	223 223 223 Capital - 422 423 423		2202. General Education, 2225. Welfare of Scheduled Castes, Scheduled Tribes and Other Backward Classes, 2230. Labour and Employment, 2235. Social Security and Welfare and 2236. Nutrition 2225. Capital Outlay on Welfare of Scheduled Castes, Scheduled Tribes and Other Backward Classes, 2235. Capital Outlay on Social Security and Welfare, 2236. Capital Outlay on Nutrition, 2225. Loans for Welfare of Scheduled Castes, Scheduled Tribes and Other Backward Classes and 2235. Loans for Social Security and Welfare		led d es, rd
			Total grant or appropriation	Actual expenditure (₹in thousand)	Excess + Saving -
Revenue Voted Original	18,91,92,28				
Supplementary	1,68,33,23		20,60,25,51	19,69,65,68	- 90,59,83
Amount surrendered durin the year (31 March 2012)	g				92,51,64
<b>Charged</b> Original Supplementary	7,22		7,71	7,43	- 28
Amount surrendered during the year (31 March 2012)					21
Capital					
<b>Voted</b> Original	56,90,28		74,18,32	52,35,62	- 21,82,70
Supplementary	17,28,04		74,10,32	32,33,02	- 21,02,70
Amount surrendered durin the year (31 March 2012)	g				20,05,22
Notes and comments:					

## Revenue

## Voted

- 1. In view of the final saving of ₹ 90,59.83 lakh, provision of ₹ 1,68,32.17 lakh obtained in March 2012 through second supplementary grant, out of total supplementary grant of ₹ 1,68,33.23 lakh, was excessive.
- 2. In the context of final saving of ₹ 90,59.83 lakh, the surrender of ₹ 92,51.64 lakh was excessive.

3. Saving occurred mainly under the following heads:-

	Head		Total grant	Actual expenditure ( <i>₹in lakh</i> )	Excess + Saving -
	Welfare of Scheduled Castes, Scheduled Tribes and Other Backward Classes				
	Welfare of Scheduled Castes Direction and Administration				
	0	6,03.27	5,29.80	5,29.28	- 0.52
	R	- 73.47	3,29.00	3,29.20	- 0.32
	An anticipated saving of ₹ 73.	47 lakh wa	as attributed mainly to posts r	emaining vacant.	
196. (02)	Welfare of Scheduled Castes Assistance to Zila Parishads/ level Panchayats Maintenance of Hostels Programme and Activities	District			
	0	29,31.66	28,01.27	27,96.62	- 4.65
	R	- 1,30.39	20,01.27	27,90.02	- 4.03
196.	Welfare of Scheduled Castes Assistance to Zila Parishads/ level Panchayats District level Establishments	District			
. ,	O	7,49.56	6,68.79	6,67.82	- 0.97
	_		0,06.79	0,07.82	- 0.97

Reasons for the anticipated saving of  $\ge 2,11.16$  lakh under the above two heads have not been intimated (August 2012).

- 80.77

- 02. Welfare of Scheduled Tribes
- 277. Education

R

- (01) Scholarships and Stipends
- [01] Through the Commissioner, Social Justice and Empowerment Department

Provision of  $\ge 20,00.01$  lakh was estimated to provide post-matric scholarship to 176971 Scheduled Tribes students. However, funds were received in the last month of financial year from the Government of India due to which the entire provision could not be utilised and there was an anticipated saving of  $\ge 7,46.43$  lakh under the head.

- 03. Welfare of Backward Classes
- 196. Assistance to Zila Parishads/ District level Panchayats
- (04) Integrated Project for Gadia Lohar

Provision of  $\ge$  2,50.00 lakh was estimated to provide assistance of  $\ge$  35,000 to each Gadia Lohar for construction of house. However, due to non-submission of utilisation certificates of first and second instalments by the marked Gadia Lohars under the scheme, the third instalment could not be released as a result the provision of  $\ge$  1,08.73 lakh was surrendered on 31 March 2012.

	Head		Total grant	Actual expenditure (₹in lakh)	Excess + Saving -
2225.	Welfare of Scheduled Castes	,			
	Scheduled Tribes and Other				
	Backward Classes				
03.	Welfare of Backward Classes	8			
196.	Assistance to Zila Parishads/	District			
	level Panchayats				
(05)	Devnarain Yojana (through t	he Social			
	Justice and Empowerment D	epartment)			
[02]	Post-matric Scholarship Sche	me for			
	Special Backward Group				
	0	25,00.00	10 27 22	19,34.94	- 2.38
	R	- 5,62.68	19,37.32	17,34.74	- 2.36

Provision of  $\stackrel{?}{\phantom{}}$  25,00.00 lakh was estimated for post-matric scholarships to other backward classes as per declaration made in budget speech. However, due to less receipt of applications for scholarship, the provision of  $\stackrel{?}{\phantom{}}$  5,62.68 lakh was surrendered on 31 March 2012.

- 03. Welfare of Backward Classes
- 196. Assistance to Zila Parishads/ District level Panchayats
- (05) Devnarain Yojana (through the Social Justice and Empowerment Department)
- [03] Anuprati Yojana for Special Backward Classes

O 1,00.00 | 10.12 10.12 . R - 89.88 |

Provision of  $\ge$  1,00.00 lakh was estimated for post-matric scholarships to other backward classes for implementation of *Anuprati Yojana* as per declaration made in budget speech. However, due to less receipt of applications for scholarship, the provision of  $\ge$  89.88 lakh was surrendered on 31 March 2012.

- 03. Welfare of Backward Classes
- 196. Assistance to Zila Parishads/ District level Panchayats
- (06) Devnarain Yojana (through the Education Department)
- [03] Operation of Secondary Schools from Upper Primary School (Secondary Education School)

O	1,07.10			
S	0.01	13.88	12.02	- 1.86
R	- 93.23			

Provision of ₹ 1,07.10 lakh was estimated for expenditure incurred on promotion of schools from upper primary to secondary school under *Devnarain Yojana*. However, funds were released as per demand raised by the Secondary Education Department resulting in an anticipated saving of ₹ 93.23 lakh remained under the head, which was surrendered on 31 March 2012.

Head		Total grant	Actual expenditure ( <i>₹in lakh</i> )	Excess + Saving -
2225.	Welfare of Scheduled Castes,			
	Scheduled Tribes and Other			
	Backward Classes			
03.	Welfare of Backward Classes			
196.	Assistance to Zila Parishads/ District			
	level Panchayats			
(07)	Operation of new I.T.I. centres under	•		
	Devnarain Yojana (through the			
	Technical Education Department)			
[01]	Operation of new I.T.I. centres			
	O 3,25.8	35		
		1,40.71	1,40.68	- 0.03
	R - 1,85.	,	-,	0.02

Provision of  $\stackrel{?}{\stackrel{?}{?}}$  3,25.85 lakh was estimated for operation of I.T.I. centres under *Devnarain Yojana* through the Technical Education Department However, funds were released as per demand raised by the Technical Education Department resulting in an anticipated saving of  $\stackrel{?}{\stackrel{?}{?}}$  1,85.14 lakh remained under the head, which was surrendered on 31 March 2012.

- 03. Welfare of Backward Classes
- 196. Assistance to Zila Parishads/ District level Panchayats
- (10) Gopal Yojana under Devnarain Yojana (through the Animal Husbandry Department)
- [01] Gopal Yojana

Provision of  $\ge$  1,00.00 lakh was estimated for establishment of 200 Co-ordinated Livestock Development Centres for local educated unemployed youths by Animal Husbandry Department under Gopal Yojana. However, due to non-receipt of proposal according to scheme, the entire provision of  $\ge$  1,00.00 lakh was surrendered on 31 March 2012.

- 2235. Social Security and Welfare
  - 02. Social Welfare
- 101. Welfare of Handicapped
- (38) Directorate of Disabled
- [01] Direction and Administration

O	10,00.00			
S	0.02	3,20.68	3,20.56	- 0.12
R	- 6,79.34			

Reasons for the anticipated saving of  $\stackrel{?}{\underset{?}{?}}$  6,79.34 lakh have not been intimated (August 2012).

- 02. Social Welfare
- 103. Women's Welfare
- (05) Women Development Programme
- [10] Interest grant to Woman Self Help Group



	Head		Total grant	Actual expenditure ( <i>₹in lakh</i> )	Excess + Saving -
2235.	Social Security and Welfard	e			
02.	Social Welfare				
103.	Women's Welfare				
(05)	Women Development Prog	ramme			
[11]	Seed money to Woman Sel	f Help			
	Group				
	0	10,00.00			
	R	- 10,00.00	••	••	••

Provision of ₹ 20,00.00 lakh under the above two heads was estimated for *Mission Gramya Shakti Yojana*. However, the 30 *percent* central assistance was received on last day of financial year and consequently state share was released accordingly resulted in the funds could not be utilised during the year and the entire provision of ₹ 20,00.00 lakh under the above two heads was re-appropriated to other heads on 31 March 2012.

- 02. Social Welfare
- 103. Women's Welfare
- (05) Women Development Programme
- [14] Basic Computer course for women

Provision of  $\stackrel{?}{\phantom{.}}$  4,20.00 lakh was obtained in March 2012 through second supplementary grant for Basic Computer Course for women. The scheme was introduced in the month of September 2011. However, due to less number of beneficiaries came forward under the course, a sum of  $\stackrel{?}{\phantom{.}}$  92.94 lakh was surrendered on 31 March 2012.

Reasons for the final excess of ₹ 6.80 lakh have not been intimated (August 2012).

- 02. Social Welfare
- 103. Women's Welfare
- (12) Woman Self Help Group Institution

Provision of ₹ 2,46.40 lakh was estimated to encourage Self Help Groups and to promote economic up-liftment of women through income generated activities training. However, as the selection of NGOs in 33 districts under *Priyadarshini Scheme* was done during January to March 2012 resulting in an anticipated saving of ₹ 78.96 lakh remained under the head.

- 02. Social Welfare
- 196. Assistance to Zila Parishads/ District level Panchayats
- (02) For District Women Development Agency
- [07] Kishori Shakti Yojana

Provision of ₹ 85.50 lakh was surrendered on 31 March 2012 due to non-receipt of second instalment from the Government of India in the absence of utilisation certificate of earlier instalment.

	Head		Total grant	Actual expenditure ( <i>₹in lakh</i> )	Excess + Saving -
2235.	Social Security and Welfare				
02.	Social Welfare				
196.	Assistance to Zila Parishads	/ District			
	level Panchayats				
(15)	Disabled Welfare				
[02]	Assistance to executive volu agencies in physical and me retarded area				
	0	2,80.00	2,14.44	2,14.44	
	R	- 65.56	_,	_,	•

Provision of  $\stackrel{?}{\stackrel{?}{\sim}}$  65.56 lakh was surrendered on 31 March 2012 due to less expenditure intimated by concerned officers.

- 60. Other Social Security and Welfare Programmes
- 102. Pensions under Social Security Schemes
- (02) Through the Director, Pension and Pensioners Welfare Department
- [02] Grants-in-aid to Rajasthan Government Pensioners Medical Fund for indoor medical facility scheme to Pensioners of State Government

Provision of ₹ 15,00.00 lakh was re-appropriated to other heads on 31 March 2012 due to less receipt of medical reimbursement claims after supply of free medicines under *Mukhyamantri Nishulk Dava Yojana*.

- 60. Other Social Security and Welfare Programmes
- 104. Deposit Linked Insurance Scheme-Government Provident Fund
- (02) Maintenance of Provident Fund Account

An anticipated saving of ₹88.52 lakh was due to non-appointing of employees against vacant posts.

Reasons for the final saving of ₹ 4.41 lakh have not been intimated (August 2012).

60. Other Social Security and Welfare Programmes

105. Government Employees Insurance Scheme

(01) State Insurance Department

An anticipated saving of ₹ 3,51.90 lakh was due to non-appointing of employees against vacant posts, non-completion of Employees Masters Format Feeding under Departmental Online Application and non-purchase of Computer Items.

Reasons for the final excess of ₹ 8.98 lakh have not been intimated (August 2012).

	Head		Total grant	Actual expenditure ( <i>₹in lakh</i> )	Excess + Saving -
2235.	Social Security and Welfare				
	Other Social Security and W	elfare			
	Programmes				
196.	Assistance to Zila Parishads	/District			
	level Panchayats				
(01)	Through the Social Justice a	nd			
	Empowerment Department				
[07]	Indira Gandhi National Disa	bled			
	Pension				
	O	4,13.90	2,77.29	2.79.07	+ 1.78
	R	- 1,36.61	2, 7, 22	2,7,01	. 1.70

Provision of ₹ 1,36.61 lakh was surrendered on 31 March 2012 due to less number of beneficiaries under Indira Gandhi National Disabled Pension Scheme than estimation.

- 60. Other Social Security and Welfare **Programmes**
- 200. Other Programmes
- (01) Board of Sailors, Soldiers and Airmen
- [05] Pensions to Widows of deceased soldiers during II World War

0 9,64.80 8,97.76 8.76.62 - 21.14 - 67.04 R

Reasons for the anticipated saving of ₹ 67.04 lakh and final saving of ₹ 21.14 lakh have not been intimated (August 2012).

- 60. Other Social Security and Welfare **Programmes**
- 800. Other expenditure
- (04) Through the Minorities Affairs Department
- [02] Scholarships to eligible students of minority communities for commercial and technical courses

0 5,00.00 3,33.75 3,32.77 - 0.98 R - 1.66.25

Provision of ₹ 1,66.25 lakh was surrendered on 31 March 2012 due to less receipt of funds from the Government of India for payment of merit-cum-means scholarships to eligible students of minority communities.

- 2236. Nutrition
  - 02. Distribution of Nutritious Food and Beverages
- 101. Special Nutrition Programmes(01) Through the Integrated Child Development Services Department
- [01] Nutrition Crash Programme

3.48.81.39 0 2,70,24.39 2,70,59.09 +34.70R - 78,57.00

Provision of ₹ 3,48,81.39 lakh was estimated in anticipation of funds to be received from the Government of India to improve nutritional and health status of children in the age group of 0-6 years and to reduce the incidence of mortality, morbidity and malnutrition. However, due to less receipt of funds from the Government of India, an anticipated saving of ₹ 78,57.00 lakh remained under the head.

Reasons for the final excess of ₹ 34.70 lakh have not been intimated (August 2012).

	Head		Total grant	Actual expenditure ( <i>₹in lakh</i> )	Excess + Saving -
2236.	Nutrition				
02.	Distribution of Nutriti	ous Food and			
	Beverages				
101.	Special Nutrition Prog	grammes			
(01)	Through the Integrate	d Child			
	Development Services	Department			
[12]	Rajiv Gandhi Kishori	Balika			
	Enforcement and Nutr	rition Scheme			
	0	1,04,21.54			
		1,01,21101	1,00,07.70	1,00,11.22	+ 3.52
	R	- 4.13.84	-,,30	-,,	. 0.02

Reasons for the anticipated saving of ₹ 4,13.84 lakh have not been intimated (August 2012).

- 02. Distribution of Nutritious Food and Beverages
- 196. Assistance to Zila Parishads/District level Panchayats
- (02) Through the Integrated Child Development Services Department
- [02] District level establishment expenditure

Reasons for the anticipated saving of ₹ 1,74.33 lakh have not been intimated (August 2012).

- 02. Distribution of Nutritious Food and Beverages
- 197. Assistance to Block Panchayats/
- Intermediate level Panchayats (01) Through the Integrated Child
- Development Services
- [02] District level establishment expenditure of Block/ Intermediate Panchayats

O	2,31,15.07			
S	96,97.07	2,94,55.79	2,95,60.40	+ 1,04.61
R	- 33.56.35			

Provision of ₹ 96,97.07 lakh was obtained in March 2012 through second supplementary grant due to increase in the rate of honorarium to *Angan Bari* workers. However, there was an anticipated saving of ₹ 33,56.35 lakh under the head, reasons for which have not been intimated (August 2012).

Reasons for the final excess of ₹ 1,04.61 lakh have not been intimated (August 2012).

- 02. Distribution of Nutritious Food and
  - Beverages
- 197. Assistance to Block Panchayats/

Intermediate level Panchayats

- (01) Through the Integrated Child Development Services
- [04] Honorarium to woman helpers

O	19,02.80			
S	19,02.40	32,22.40	32,28.67	+ 6.27
R	- 5,82.80			

Provision of  $\ge$  19,02.40 lakh was obtained in March 2012 through second supplementary grant due to increase in the rate of honorarium to *Sathins* from  $\ge$  1,000 per month to  $\ge$  1,500 per month. However, there was an anticipated saving of  $\ge$  5,82.80 lakh under the head, reasons for which have not been intimated (August 2012).

Reasons for the final excess of ₹ 6.27 lakh have not been intimated (August 2012).

4. Saving mentioned in note (3) above was offset by excess expenditure which occurred mainly under the following heads:-

	Head		Total grant	Actual expenditure ( <i>₹in lakh</i> )	Excess + Saving -
2225.	Welfare of Scheduled Castes,				
	Scheduled Tribes and Other				
	Backward Classes				
01.	Welfare of Scheduled Castes				
793.	Special Central Assistance for	r			
	Scheduled Castes Component Plan				
(01)	Scheduled Castes Sub-plan				
	О	35,00.00	37,46.42	37,46.25	- 0.17
	R	2,46.42	,		

Provision of  $\stackrel{?}{\stackrel{?}{?}}$  35,00.00 lakh was estimated to provide post-matric scholarship to Scheduled Castes students. Further, additional funds of  $\stackrel{?}{\stackrel{?}{?}}$  2,46.42 lakh were provided through re-appropriation on 31 March 2012 due to receipt of more funds from the Government of India.

- 03. Welfare of Backward Classes
- 196. Assistance to Zila Parishads/District level Panchayats
- (06) Devnarain Yojana (through the Education Department)
- [05] Pre-matric Scholarship Scheme for Special Backward Class (Primary Education School)

Provision of ₹ 3,69.99 lakh was provided through re-appropriation on 31 March 2012 in compliance to the declaration made in the budget speech for *Pre-matric Scholarship Scheme* for Special Backward Class.

- 03. Welfare of Backward Classes
- 196. Assistance to Zila Parishads/District level Panchayats
- (06) Devnarain Yojana (through the Education Department)
- [07] Devnarain Gurukul Yojana



Provision of ₹ 70.04 lakh was provided through re-appropriation on 31 March 2012 in compliance to the declaration made in the budget speech for *Gurukul Yojana* for Special Backward Class.

	Head	Tota	ll grant	Actual expenditure (₹in lakh)	Excess + Saving -
2225.	Welfare of Scheduled Castes,				
	Scheduled Tribes and Other				
	Backward Classes				
03.	Welfare of Backward Classes				
196.	6. Assistance to Zila Parishads/District				
	level Panchayats				
(13)	Devnarain Yojana (through the				
	Higher Education Department)				
[03]	Devnarain Girls Scooty Distribution				
	and Incentive Amount Scheme				
	S 0.	01			
		1	,70.07	1,70.07	
	R 1,70.	06			

Provision of ₹ 1,70.06 lakh was provided through re-appropriation on 31 March 2012 in compliance to the declaration made in the budget speech for distribution of scooty to girls of Special Backward Class.

- 03. Welfare of Backward Classes
- 277. Education
- (02) Maintenance of Hostels

Additional funds of ₹ 6,73.30 lakh were provided through re-appropriation on 31 March 2012 due to receipt of more funds for *Other Backward Classes Post-matric Scholarships* from the Government of India than estimated.

- 03. Welfare of Backward Classes
- 800. Other expenditure
- (05) Devnarain Yojana (through the Social Justice and Empowerment Department)
- [01] Administration

0	31.08			
S	0.01	1,34.20	1,33.44	- 0.76
R	1,03.11			

Additional funds of ₹ 1,03.11 lakh were provided through re-appropriation on 31 March 2012 for survey of special backward class in compliance to decision of the Hon'ble High Court.

- 2235. Social Security and Welfare
  - 02. Social Welfare
- 101. Welfare of Handicapped
- (34) Residential school for deaf, dumb and blind persons



Additional funds of ₹ 1,33.80 lakh were provided through re-appropriation on 31 March 2012 for payment to Public Works Department for construction of Deaf and Dumb Residential School, Ajmer.

	Head		Total grant	Actual expenditure ( <i>₹in lakh</i> )	Excess + Saving -
2235.	Social Security and Welfare				
02.	Social Welfare				
102.	Child Welfare				
(10)	Through the Social Justice and	i			
	<b>Empowerment Department</b>				
[01]	Integrated Child Protection Sc	heme			
	0	5,00.01	7,13.45	7,13.45	
	R	2,13.44	.,	.,	••

Additional funds of  $\ge 2,13.44$  lakh were provided through re-appropriation on 31 March 2012 due to receipt of more funds from the Government of India for *Integrated Child Protection Scheme* and consequently state share released by the State Government.

- 02. Social Welfare
- 103. Women's Welfare
- (05) Women Development Programme
- [01] Women Development Programme

Additional funds of ₹ 88.60 lakh were provided through re-appropriation on 31 March 2012 due to increase in subsidiary interest loan as the Government has given 50 *percent* interest grant on loans for Fairs/ Haat Bazar/ Ration shops/ Self Help Groups.

- 02. Social Welfare
- 196. Assistance to Zila Parishads/ District level Panchayats
- (02) For District Women Development Agency
- [01] For Establishment expenditure

Additional funds of  $\not\in$  6,06.27 lakh were provided through re-appropriation on 31 March 2012 due to increase in rate of honorarium to *Sathins* from  $\not\in$  1,000 per month to  $\not\in$  1,500 per month in compliance to the declaration made in the budget speech.

- 02. Social Welfare
- 196. Assistance to Zila Parishads/ District level Panchayats
- (02) For District Women Development Agency
- [02] Programme and Activities



Provision of  $\stackrel{?}{\stackrel{?}{?}}$  1,32.00 lakh was estimated for community marriage to discourage dowry system in society, extravagant expenditure on marriage occasions and to prevent child marriage. Further, additional funds of  $\stackrel{?}{\stackrel{?}{?}}$  65.45 lakh were provided through re-appropriation on 31 March 2012 due to increase in number of pairs in community marriage.

	Head		Total grant	Actual expenditure (₹in lakh)	Excess + Saving -
2235.	Social Security and Welfare				
02.	Social Welfare				
196.	Assistance to Zila Parishads/ Dis	strict			
	level Panchayats				
(02)	For District Women Developmen	nt			
	Agency				
[10]	Integrated Woman Enforcement				
	Programme				
	0	0.01			
			92.34	92.34	••
	R	92.33			

Reasons for providing additional funds of ₹ 92.33 lakh through re-appropriation on 31 March 2012 have not been intimated (August 2012).

- 02. Social Welfare
- 196. Assistance to Zila Parishads/ District level Panchayats
- (19) Other programme
- [04] Assistance to BPL families for Jan Shri Bima Yojana

Additional funds of ₹ 74.00 lakh were provided through re-appropriation on 31 March 2012 for payment of premium to Life Insurance Corporation by the State Government as the receipt of less bonus amount from LIC for benefit given to BPL families under *Jan Shri Bima Yojana*.

- 02. Social Welfare
- 196. Assistance to Zila Parishads/ District level Panchayats
- (19) Other programme
- [07] Assistance to shelter-less children under Palanhar Yojana

Provision of ₹ 19,40.00 lakh was estimated to provide assistance to orphan children, children of widows eligible to pension, children of parents suffering from AIDS/ Leprosy other than SC and ST class under *Palanhar Scheme*. The initial target of scheme was 21000 children. However, 42000 children of scheduled castes were benefited on demand of District Collectors for disposal of application received resulting in additional funds of ₹ 8,58.26 lakh were provided through re-appropriation on 31 March 2012.

Reasons for the final saving of ₹ 17.50 lakh was have not been intimated (August 2012).

- 02. Social Welfare
- 196. Assistance to Zila Parishads/ District level Panchayats
- (19) Other programme
- [08] Assistance under Sahayog Yojana

0	5,94.00			
		8,07.00	8,07.02	+ 0.02
R	2,13.00			

Provision of  $\ge$  5,94.00 lakh was estimated to provide assistance on marriage of BPL families daughters other than SC and ST class. The initial target of scheme was 2800 girls. However, 7000 girls were benefited on demand of District Collectors for disposal of application received resulting in additional funds of  $\ge$  2,13.00 lakh were provided through re-appropriation on 31 March 2012.

Head		Total grant	Actual expenditure ( <i>₹in lakh</i> )	Excess + Saving -
Social Security and Welfare				
Other Social Security and We	elfare			
Programmes				
Swatantrata Sainik Samman I	Pension			
Scheme				
Pension to freedom fighters a	nd their			
dependents etc. through the C	General			
Administration Department				
O	9.60.00			
	,	12,08.57	12,15.52	+ 6.95
R	2,48.57	,	,	
	Social Security and Welfare Other Social Security and Welfare Programmes Swatantrata Sainik Samman In Scheme Pension to freedom fighters a dependents etc. through the Conditional Administration Department O	Social Security and Welfare Other Social Security and Welfare Programmes Swatantrata Sainik Samman Pension Scheme Pension to freedom fighters and their dependents etc. through the General Administration Department O 9,60.00	Social Security and Welfare Other Social Security and Welfare Programmes Swatantrata Sainik Samman Pension Scheme Pension to freedom fighters and their dependents etc. through the General Administration Department O 9,60.00	expenditure (₹in lakh)  Social Security and Welfare Other Social Security and Welfare Programmes Swatantrata Sainik Samman Pension Scheme Pension to freedom fighters and their dependents etc. through the General Administration Department  O 9,60.00  12,08.57 12,15.52

Reasons for providing additional funds of  $\mathbb{Z}$  2,48.57 lakh through re-appropriation on 31 March 2012 and final excess of  $\mathbb{Z}$  6.95 lakh have not been intimated (August 2012).

- 60. Other Social Security and Welfare Programmes
- 196. Assistance to Zila Parishads/ District level Panchayats
- (01) Through the Social Justice and Empowerment Department
- [01] Pension to Old Aged Persons

O	2,64,19.60			
S	45,80.40	3,29,26.58	3,30,12.76	+ 86.18
R	19,26.58			

Additional funds of  $\stackrel{?}{\stackrel{?}{?}}$  19,26.58 lakh were provided through re-appropriation on 31 March 2012 due to increase in number of pensioners under *Old Age Pension* and *Indira Gandhi National Pension Scheme*.

Final excess of ₹ 86.18 lakh was due to non-receipt of information from Pension Payment Officers.

- 60. Other Social Security and Welfare Programmes
- 196. Assistance to Zila Parishads/ District level Panchayats
- (01) Through the Social Justice and Empowerment Department
- [02] Pension to handicapped and blind orphans

O	66,69.74			
		76,27.82	76,29.05	+ 1.23
R	9,58.08			

Additional funds of ₹ 9,58.08 lakh were provided through re-appropriation on 31 March 2012 due to increase in number of pensioners under *Disabled Pension* and *Indira Gandhi National Disabled Pension Scheme*.

Head			Total grant	Actual expenditure ( <i>₹in lakh</i> )	Excess + Saving -
2235.	Social Security and Welfar	e			
60.	Other Social Security and V	Welfare			
	Programmes				
196. Assistance to Zila Parishads/ District		s/ District			
	level Panchayats				
(01)	Through the Social Justice	and			
	<b>Empowerment Department</b>				
[03]	Widow/ left off Pension				
	0	1,91,95.48			
			2,00,08.11	2,00,03.17	- 4.94
	R	8,12.63			

Additional funds of ₹ 8,12.63 lakh were provided through re-appropriation on 31 March 2012 due to increase in number of pensioners under *Widow Pension* and *Indira Gandhi National Widow Pension Scheme*.

- 60. Other Social Security and Welfare Programmes
- 196. Assistance to Zila Parishads/ District level Panchayats
- (01) Through the Social Justice and Empowerment Department
- [05] Indira Gandhi National Old Aged Pension

Additional funds of ₹ 9,35.96 lakh were provided through re-appropriation on 31 March 2012 due to increase in number of pensioners other than SC and ST class under *Indira Gandhi National Old Age Pension Scheme*.

Reasons for the final excess of ₹ 1,88.06 lakh was have not been intimated (August 2012).

- 60. Other Social Security and Welfare Programmes
- 800. Other expenditure
- (02) Through the Directorate of State Insurance and Provident Fund Department
- [01] Mediclaim for Government employees appointed on or after 01.04.2004

Reasons for providing additional funds of  $\stackrel{?}{\stackrel{\checkmark}}$  85.62 lakh through re-appropriation on 31 March 2012 have not been intimated (August 2012).

- 60. Other Social Security and Welfare Programmes
- 800. Other expenditure
- (02) Through the Directorate of State Insurance and Provident Fund Department
- [02] New Contributory Pension Scheme

0	0.03			
S	0.09	1,48.93	1,48.84	- 0.09
R	1,48.81			

Additional funds of ₹ 1,48.81 lakh were provided through re-appropriation on 31 March 2012 for payment of Health Insurance Premium for 150000 employees and maintenance of accounts of registered contributories under *New Contributory Pension Scheme* by NSDL.

Head			Total grant	Actual expenditure (₹in lakh)	Excess + Saving -
2235.	Social Security and Wo	elfare			
60.	Other Social Security a	and Welfare			
	Programmes				
800.	Other expenditure				
(04)	Through the Minority	Affairs			
	Department				
[01]	Administration				
	0	3,59.31			
	S	1,02.84	5,38.55	5,38.46	- 0.09
	R	76.40			

Additional funds of  $\ge$  76.40 lakh were provided through re-appropriation on 31 March 2012 for payment of pay and allowances to retired personnel's/ officials who worked on deputation in the department against the vacant posts.

- 60. Other Social Security and Welfare Programmes
- 800. Other expenditure
- (04) Through the Minority Affairs Department
- [04] Post-matric Scholarship to Minority Community Students

O 6,00.00 11,70.47 11,70.47 .

Additional funds of ₹ 5,70.47 lakh were provided through re-appropriation on 31 March 2012 due to receipt of more funds from the Government of India for payment of post-matric scholarship to minority community students.

- 60. Other Social Security and Welfare Programmes
- 800. Other expenditure
- (04) Through the Minority Affairs Department
- [06] Self employment/ Employment

Oriented

scheme for Minority Class boys- girls

Additional funds of ₹ 1,15.74 lakh were provided through re-appropriation on 31 March 2012 to implement the scheme for minority children, however the detailed reasons for which have not been intimated (August 2012).

	Head		Total grant	Actual expenditure (₹in lakh)	Excess + Saving -
2236.	Nutrition				
02.	Distribution of Nutritious Foo	od and			
	Beverages				
101.	Special Nutrition Programmes	S			
(01)	Through the Integrated Child				
	Development Services Depart	ment			
[02]	Integrated Child Development	t			
	Scheme				
	0	66,82.81			
	S	99.61	68,92.47	68,73.50	- 18.97
	R	1,10.05			

Provision of  $\stackrel{?}{\underset{?}{?}}$  66,82.81 lakh was estimated in anticipation of funds to be received from the Government of India for administrative expenses on service delivery system including pay, honorarium, allowances etc. and training to ICDS functionaries for skill up-gradation and capacity building. Further, additional funds of  $\stackrel{?}{\underset{?}{?}}$  1,10.05 lakh were provided through re-appropriation on 31 March 2012 due to receipt of more funds from the Government of India.

Reasons for the final saving of ₹ 18.97 lakh have not been intimated (August 2012).

- 02. Distribution of Nutritious Food and Beverages
- 101. Special Nutrition Programmes
- (01) Through the Integrated Child Development Services Department
- [08] Honorarium to Sahayoginis

Provision of  $\not\in$  2,27.70 lakh was estimated to provide health and nutritional services to pregnant women, nursing mothers and children under three years of age at their doorsteps. Further, additional funds of  $\not\in$  1,83.59 lakh were provided through re-appropriation on 31 March 2012 due to receipt of more funds from the Government of India.

- 02. Distribution of Nutritious Food and Beverages
- 101. Special Nutrition Programmes
- (01) Through the Integrated Child Development Services Department
- [13] Conditionally Maternity Benefit Scheme

O 16.80 7,44.94 7,40.56 - 4.38

Reasons for providing additional funds of ₹ 7,28.14 lakh through re-appropriation on 31 March 2012 have not been intimated (August 2012).

Reasons for the final saving of ₹ 4.38 lakh have not been intimated (August 2012).

## Capital

#### Voted

- 1. Supplementary grant of ₹ 17,28.04 lakh obtained in August 2011 ( ₹ 0.09 lakh) and March 2012 (₹ 17,27.95 lakh) was unnecessary as the actual expenditure was even less than the original budget estimates.
- 2. Out of final saving of ₹21,82.70 lakh, a sum of ₹1,77.48 lakh remained unsurrendered.
- 3. Saving occurred mainly under the following heads :-

	Head		Total grant	Actual expenditure ( <i>₹in lakh</i> )	Excess + Saving -	
4225.	Capital Outlay on Welfare of	Scheduled				
	Castes, Scheduled Tribes and	Other				
	Backward Classes					
02.	2. Welfare of Scheduled Tribes					
277.	Education					
(03)	3) Through the Social Justice and					
	Empowerment Department					
[02]	Construction of Girls Hostel b	ouilding				
	0	2,26.62				
		,	1,44.80	1,44.35	- 0.45	
	R	- 81.82				

Provision of  $\gtrless$  2,26.62 lakh was estimated for construction of 9 hostel buildings for Scheduled Tribes girls. However, due to less execution of works by Public Works Department, the provision of  $\gtrless$  81.82 lakh was surrendered on 31 March 2012.

- 02. Welfare of Scheduled Tribes
- 277. Education
- (03) Through the Social Justice and Empowerment Department
- [03] Construction of Hostel Building for boys/ girls College

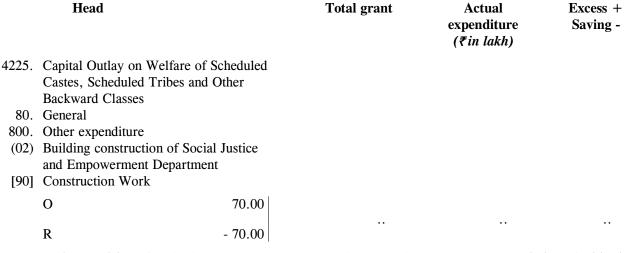
Provision of  $\ref{7}$ ,08.30 lakh was estimated for construction of 13 college level hostel buildings. However, due to less execution of works by Public Works Department, the provision of  $\ref{2}$ ,29.42 lakh was surrendered on 31 March 2012.

- 02. Welfare of Scheduled Tribes
- 277. Education
- (03) Through the Social Justice and Empowerment Department
- [04] Construction of Hostel Building under

NABARD Assistance Scheme



Provision of ₹ 6,07.83 lakh was estimated for construction of 11 hostel buildings for Scheduled Castes students under NABARD assistance. However, due to less execution of works by Public Works Department, the provision of ₹ 2,97.49 lakh was surrendered on 31 March 2012.



Entire provision of ₹ 70.00 lakh was surrendered on 31 March 2012 due to non-submission of utilisation certificate of total expenditure by R.S.R.D.C. which resulted in payment could not be released.

4235. Capital Outlay on Social Security and

Welfare

- 02. Social Welfare
- 103. Women's Welfare
- (11) Construction of mentally retarded woman and child home building

An anticipated saving of ₹ 9,61.05 lakh was attributed to slow progress in construction of buildings of child home and mentally retarded women at Jaipur and Jodhpur even after declaration in budget speech.

- 02. Social Welfare
- 103. Women's Welfare
- (12) Construction of Nari Niketan Bhawan

Entire provision of ₹ 1,00.00 lakh was surrendered on 31 March 2012 due to non-starting the construction of Nari Niketan Bhawan by Public Works Department at Bharatpur even after declaration in budget speech.

- 02. Social Welfare
- 800. Other expenditure
- (04) Construction of Old Age Home building



Provision of ₹ 1,80.00 lakh was estimated for construction of Old Age Homes at divisional level district head quarters. However, due to non-availability of land, the entire provision of ₹ 1,80.00 lakh was surrendered on 31 March 2012.

	Head		Total grant	Actual expenditure (₹in lakh)	Excess + Saving -		
4235.	Capital Outlay on Social Sec	urity and					
	Welfare						
02.	Social Welfare						
800.	Other expenditure						
(05)	Through the Minority Affair	S					
	Department						
[01]	Construction of hostel buildi	ng					
	0	2,80.00					
	_	_,,,,,,,	25.00	25.00			
	R	- 2,55.00			••		
	Reasons for the anticipated saving of ₹ 2,55.00 lakh have not been intimated (August 2012).						
60.	Other Social Security and W	elfare					
	Programme						
190.	Investments in Public Sector	and other					
	Undertakings						
(01)	Through the Sainik Welfare						
	Department						
[01]	Share Capital to Rajasthan E	x-service					
	Men Corporation						
	S	5,00.00					
	R	- 5,00.00	••				

Entire provision of  $\ge 5,00.00$  lakh was surrendered on 31 March 2012 due to delay in registration (29-03-2012) of Corporation resulting in the Personal Deposit Accounts of Corporation could not be opened till the last day of financial year.

6225. Loans for Welfare of Scheduled Castes, Scheduled Tribes and Other Backward Classes

- 03. Welfare of Backward Classes
- 800. Other Loans
- (01) Loans to Rajasthan Other Backward Class Finance and Development Co-operative Corporation

O 1,03.31 30.00 .. - 30.00 R - 73.31

Reasons for the anticipated saving of  $\stackrel{?}{\stackrel{?}{?}}$  73.31 lakh and final saving of  $\stackrel{?}{\stackrel{?}{?}}$  30.00 lakh have not been intimated (August 2012).

4. Saving mentioned in note (3) above was offset by excess expenditure which occurred mainly under the following heads:-

	Head		Total grant	Actual expenditure (₹in lakh)	Excess + Saving -
4236.	Capital Outlay on Nutrition				
02.	02. Distribution of Nutritious Food and				
	Beverages				
800.	Other expenditure				
(08)	Construction of Angan Bari b	ouilding			
	financed by NABARD				
	0	10,00.00			
	S	12,27.95	26,89.10	25,89.14	- 99.96
	R	4,61.15			

Reasons for providing additional funds of  $\stackrel{?}{\phantom{}}$  4,61.15 lakh through re-appropriation on 31 March 2012 and final saving of  $\stackrel{?}{\phantom{}}$  99.96 lakh have not been intimated (August 2012).

6225. Loans for Welfare of Scheduled Castes, Scheduled Tribes and Other Backward Classes

- 03. Welfare of Backward Classes
- 800. Other Loans
- (02) Loans to Rajasthan Minority Finance and Development Co-operative Corporation

Reasons for providing additional funds of ₹ 74.99 lakh through re-appropriation on 31 March 2012 have not been intimated (August 2012).

## GRANT No. 034 - RELIEF FROM NATURAL CALAMITIES

Major heads: Revenue - 2245. Relief on account of Natural Calamities

Capital - 4202. Capital Outlay on Education, Sports,

**Art and Culture and** 

6245. Loans for Relief on account of Natural Calamities

		oz let Zouns for Rener on decount of Natural Calamites		
		Total grant or appropriation	Actual expenditure (₹in thousand)	Excess + Saving -
Revenue				
<b>Voted</b> Original	12,72,82,24	15,73,22,66	10,29,37,14	- 5,43,85,52
Supplementary	3,00,40,42	13,73,22,00	10,29,37,14	- 3,43,63,32
Amount surrendered during the year (31 March 2012)				5,22,64,47
<b>Charged</b> Original	1	<i>77</i>	76	- 1
Supplementary	76			
Amount surrendered during the year (31 March 2012)				1
Capital				
<b>Voted</b> Original	3	3	- 62	- 65
Supplementary		3	02	03
Amount surrendered during the year (31 March 2012)				3

#### Notes and comments:

## Revenue

#### Voted

- 1. Provision of ₹ 3,00,40.42 lakh obtained in March 2012 through second supplementary grant for transfer of outstanding second instalment of ₹ 3,00,33.00 lakh on account of State Disaster Response Fund for the year 2010-11 was unnecessary as the actual expenditure was even less than the original budget estimates.
- 2. Saving occurred mainly under the following heads :-

	Head		Total grant	Actual expenditure (₹in lakh)	Excess + Saving -
2245. Relief on account of Natural Calamities					
01.	Drought				
101.	Gratuitous Relief				
(11)	Relief for aged, disab	oled and orphan			
	children				
	0	25,00.00			
		,	3,97.86	2,99.59	- 98.27
	R	- 21,02.14			

	Head		Total grant	Actual expenditure ( <i>₹in lakh</i> )	Excess + Saving -
01. 102.	Relief on account of Na Drought Drinking Water Supply Emergency supply of dr in rural areas				
	O	10,00.01	32.64	33.15	+ 0.51
	R	- 9,67.37	32.04	33.13	+ 0.31
102.	Drought Drinking Water Supply Emergency supply of de in urban areas	rinking water			
	O	1,00.00			
	R	- 1,00.00			••
102.	Drought Drinking Water Supply Water supply through the and Engineering Depart				
	O	80,00.00	4,74.35	4,31.57	- 42.78
	R	- 75,25.65	4,74.33	4,31.37	- 42.76
104.	Drought Supply of Fodder Transport				
	O	58,72.52	1,94.20	1,94.19	- 0.01
	R	- 56,78.32	1,94.20	1,94.19	- 0.01
104.	Drought Supply of Fodder Cattle Feeding Centre				
	O	26,00.00	0.26	- 0.94	- 1.20
	R	- 25,99.74	0.20	- 0.94	- 1.20
104.	Drought Supply of Fodder Cattle Camp/ Gaushala				
	O	91,00.00	11 69 60	11 67 28	1 /1
	R	- 79,31.31	11,68.69	11,67.28	- 1.41
105.	Drought Veterinary Care Additional Cost on Dru Medicines	gs and Vaccine			
	O	9,00.00	2.50	2.50	
	R	- 8,97.50	2.30	2.30	

	Head		Total grant	Actual expenditure ( <i>₹in lakh</i> )	Excess + Saving -
01. 282.	Relief on account of Natura Drought Public Health Supply of Medicines	al Calamities			
	O	5,00.00		- 0.41	- 0.41
	R	- 5,00.00	••	- 0.41	- 0.41
in drou	An anticipated saving of ₹ : ght affected areas.	2,83,02.03 lakh u	ander the above nine head	ds was attributed to	less relief works
been in	Reasons for the final savin timated (August 2012).	g of ₹ 1,41.05 la	kh under heads "2245-0	1-101(11) and 01-10	02(10)" have not
800. (01)	Drought Other expenditure Expenditure on relief work Other Special Relief Works				
	O	20,00.01	6.00	- 8.99	- 14.99
	R	- 19,94.01	0.00	0.55	11177
800. (01)	Drought Other expenditure Expenditure on relief work Fire Assistance	s			
	0	5,00.00	3,77.86	3,76.12	- 1.74
	R	- 1,22.14	2,77.00	3,70.12	1.7.1
800. (01)	Other expenditure Expenditure on relief work Purchase of Devices and Ed for Search Rescue and Con etc.	quipments			
	0	20,00.00	2,40.39	2,40.39	
	R	- 17,59.61	,	,	
800. (01)	Drought Other expenditure Expenditure on relief work Agriculture input grant for marginal farmers for Agric Crops, Horticulture Crops lease Crops	small and ulture			
	O	10,00.00	0.66	- 8,45.78	- 8,46.44
	R	- 9,99.34	0.00	0, 10.70	0, 10. 11

	Head	G141112 110	Total grant	Actual	Excess +
				expenditure ( <i>₹in lakh</i> )	Saving -
01. 800. (01)	Relief on account of Natura Drought Other expenditure Expenditure on relief works Agriculture input grant exca and marginal farmers	S			
	0	10,00.00		- 9,41.46	- 9,41.46
	R	- 10,00.00	••	2,41.40	7,41.40
drough	An anticipated saving of ₹ 5 t affected areas.	58,75.10 lakh under	r the above five heads	was attributed to les	s relief works in
01-800	Minus expenditure of ₹ (01)[18]" was due to deposit			1-800(01)[08], 01-8	300(01)[17] and
101.	Floods, Cyclones etc. Gratuitous Relief Other Items				
	0	1,00.00	7.35	6.32	- 1.03
	R	- 92.65	7.55	0.32	1.03
101.	Floods, Cyclones etc. Gratuitous Relief Relief for aged, disabled an children	d orphan			
	0	2,00.00			
	R	- 2,00.00	••	••	••
101.	Floods, Cyclones etc. Gratuitous Relief Relief for necessary commo food	odities and			
	0	1,00.00	0.54	<b>7.10</b>	2.42
	R	- 90.44	9.56	7.13	- 2.43
105.	Floods, Cyclones etc. Veterinary Care Additional cost on drugs an medicines	d vaccine			
	0	8,00.00	2.86	2.86	
	R	- 7,97.14	2.80	2.80	••
106.	Floods, Cyclones etc. Repairs and restoration of coroads and bridges	_			
(02)	Repairs and Restoration of				
	0	70,00.00	33,58.87	33,38.24	- 20.63
	R	- 36,41.13			

	Head		Total grant	Actual expenditure ( <i>₹in lakh</i> )	Excess + Saving -
02. 106.	Relief on account of I Floods, Cyclones etc. Repairs and restoration roads and bridges Purchase of Devices a for Search Rescue and etc.	on of damaged			
	0	35,00.01	26,77.91	26,57.72	- 20.19
106.	R Floods, Cyclones etc. Repairs and restoration roads and bridges Training				
	0	2,00.00	11.28	6.65	- 4.63
	R - 1,88.72    02. Floods, Cyclones etc.  107. Repairs and restoration of damaged Government Office Buildings				
	0	3,50.00			
	R Floods, Cyclones etc. Repairs and restoratio water supply, drainag works	on of damaged			
	O	2,50.00	55.80	55.77	- 0.03
113.	R Floods, Cyclones etc. Assistance for repairs of Houses Complete damaged R	/ reconstruction			
	0	10,00.00	12.93	12.89	- 0.04
113.	R Floods, Cyclones etc. Assistance for repairs of Houses Complete damaged H	/ reconstruction			
	0	1,00.00	3.44	3.26	- 0.18
	R	- 96.56			

Head			Total grant	Actual expenditure ( <i>₹in lakh</i> )	Excess + Saving -	
02. 113.	Relief on account of Na Floods, Cyclones etc. Assistance for repairs / of Houses Highly damaged Ripe H	reconstruction				
	0	1,00.00				
	R	- 87.29	12.71	10.86	- 1.85	
114.	Floods, Cyclones etc. Assistance to Farmers for Agricultural inputs Agriculture input grant Magginal Farmers for Identification	to Small and				
	Marginal Farmers for lo	30,00.00				
	R	- 21,61.24	8,38.76	8,17.35	- 21.41	
114.	Floods, Cyclones etc. Assistance to Farmers for Agricultural inputs Agriculture input grant Small and Marginal Far Ice-fall)	or purchase of except for				
	O	20,00.00	3,86.17	3,21.33	- 64.84	
	R	- 16,13.83	3,60.17	3,21.33	- 04.04	
	Floods, Cyclones etc. Assistance to Farmers to silt/salinity from land	o clean sand/				
	O	1,00.00				
	R	- 1,00.00	••	••	••	
	Floods, Cyclones etc. Assistance to Farmers folive stock	or purchase of				
	O	1,00.00	12.02	12.02	0.10	
	R	- 87.07	12.93	12.83	- 0.10	
	Floods, Cyclones etc. Repairs and restoration irrigation and flood con					
	O	15,00.00	1 72 22	1 71 25	1 00	
	R	- 13,26.77	1,73.23	1,71.25	- 1.98	
	Floods, Cyclones etc. Assistance to Municipal	Corporation				
	O	10,00.00				
	R	- 10,00.00			••	

	Head		Total grant	Actual expenditure (₹in lakh)	Excess + Saving -
02.	Relief on account of Natur Floods, Cyclones etc. Assistance to Municipalitie Councils				
	0	20,00.00			
	R	- 20,00.00	••	••	••
	<ul><li>O2. Floods, Cyclones etc.</li><li>93. Assistance to Nagar Panchayats/ Notified Area Committees or equivalent thereof</li></ul>				
	O	15,00.00			
	R	- 15,00.00	••	••	
	Floods, Cyclones etc. Public Health Supply of Medicines				
	O	4,00.00	12.04	12.70	0.05
	R	- 3,86.16	13.84	13.79	- 0.05

An anticipated saving of ₹ 1,77,22.37 lakh under the above twenty one heads was attributed to less relief works in flood affected areas.

Reasons for the final saving of ₹ 1,31.70 lakh under heads "2245-02-106(02), 02-106(05), 02-106(06), 114(02) and 114(05) " have not been intimated (August 2012).

- 80. General
- 800. Other expenditure
- (06) Calamity Capacity Building for Disaster Response under the XIII Finance Commission
- [01] Search Rescue and Communication etc., remedy and purchase of equipments

An anticipated saving of  $\stackrel{?}{\phantom{}}$  2,53.02 lakh was attributed to less expenditure on Search Rescue and Communication etc., remedy and purchase of equipments

3. Saving mentioned in note (2) above was offset by excess expenditure which occurred mainly under the following head:-

	Head		Total grant	Actual expenditure ( <i>₹in lakh</i> )	Excess + Saving -
2245.	Relief on account of Natu	ral Calamities			
02.	Floods, Cyclones etc.				
113.	Assistance for repairs / re				
	of Houses				
(80)	Partly damaged House				
	0	50.00			
	S	7.42	3,63.33	3,53.44	- 9.89
	R	3,05.91			

Additional funds of ₹ 3,05.91 lakh were provided through re-appropriation on 31 March 2012 for repairs/ reconstruction of partly damaged houses in flood affected areas.

Reasons for the final saving of ₹ 9.89 lakh have not been intimated (August 2012).

- 4. **State Disaster Response Fund**: As per the recommendations of XIII Finance Commission, the existing Calamity Relief Fund was replaced by new scheme *State Disaster Response Fund* from 2010-11 for five years. Government of India is to contribute 75 *per cent* of the total yearly allocation in the form of non-plan grant and balance amount by the State Government. The fund will be interest bearing. The accretion to the Fund together with the income earned on the investment of the fund is bifurcated into one or more instalments till the Government of India issues contrary instructions.
  - ₹ 9,31.02 crore (includes ₹ 3,00.33 crore pertaining to II instalment of outstanding SDRF for year 2010-11) was credited to the fund by debiting to head "2245-05-101- Transfer to Reserve Fund and Deposit Accounts-State Disaster Response Fund" and the expenditure incurred on natural calamities amounting to ₹ 89.73 crore was met out of the fund during the year.

As per the guidelines of XIII Finance Commission, the State Government is to be paid sixth monthly interest on unspent amount of SDRF. Accordingly, the State Government has paid a sum of ₹ 24.60 crore as interest on SDRF by debiting to Major head "2049" and credit to the Fund. As on 31 March 2012, a balance of ₹ 6,39.80 crore (including interest) remained unspent under SDRF.

An account of the transactions of the above Funds appears in Statement No. 12 and Statement No. 18 of Finance Accounts 2011-12.

# Capital

### Voted

1 Minus expenditure of ₹ 0.62 lakh under head "4202-01-201(08) Expenditure on material for construction of Hostel/ School Building (Through the Disaster Management and Relief Department)" was due to deposit of unspent amount of previous year.

### GRANT No. 035 - MISCELLANEOUS COMMUNITY AND ECONOMIC SERVICES

Major heads: Revenue - 2047. Other Fiscal Services,

3454. Census Surveys and Statistics and

3475. Other General Economic Services

Capital - 4047. Capital Outlay on Other Fiscal Services,

5465. Investments in General Financial and

**Trading Institutions and** 

5475. Capital Outlay on Other General

**Economic Services** 

		Total grant	Actual expenditure (₹in thousand)	Excess + Saving -
Revenue				
Voted				
Original	65,41,48			
Supplementary	8	65,41,56	37,16,73	- 28,24,83
Amount surrendered during the year (31 March 2012)				28,41,14
Capital				
Voted				
Original	52,43,73			
Supplementary		52,43,73	35,22,03	- 17,21,70
Amount surrendered during				
the year (31 March 2012)				17,14,99

### Notes and comments:

### Revenue

### Voted

- 1. Persistent savings were noticed during the years 2007-08, 2008-09, 2009-10, 2010-11 and 2011-12 to the extent of ₹ 6,04,32.53 lakh, ₹ 1,25.99 lakh, ₹ 2,67.77 lakh, ₹ 95,99.81 lakh and ₹ 28,24.83 lakh respectively ranging from 5.15 *percent* to 96.89 *percent* of the total budget under the Grant. There were various reasons for the saving every year.
- 2. Saving occurred mainly under the following heads:-

	Head		Total grant	Actual expenditure ( <i>₹in lakh</i> )	Excess + Saving -
3454.	Census Surveys and Statistics				
02.	Survey and Statistics				
203.	Computer Services				
(01)	Information Technology and				
	Communication Department				
[01]	Head Office				
	0	9,04.60	7,69.31	7,69.09	- 0.22
	R	- 1,35.29	,	,	

An anticipated saving of ₹ 1,35.29 lakh was attributed mainly to posts remaining vacant.

	Head		Total grant	Actual expenditure (₹in lakh)	Excess + Saving -
3454.	Census Surveys and Statistics				
02.	Survey and Statistics				
203.	Computer Services				
(01)	Information Technology and				
	Communication Department				
[02]	District Office				
	0	2,40.50	1,51.52	1,51.03	- 0.49
	R	- 88.98	•	,	

Reasons for the anticipated saving of ₹ 88.98 lakh have not been intimated (August 2012).

- 02. Survey and Statistics
- 203. Computer Services
- (01) Information Technology and Communication Department
- [04] U. I. D. Project under the recommendations of XIII Finance Commission

Entire provision of  $\stackrel{?}{\underset{?}{?}}$  18,96.15 lakh was surrendered ( $\stackrel{?}{\underset{?}{?}}$  14,63.82 lakh) and re-appropriated to other heads ( $\stackrel{?}{\underset{?}{?}}$  4,32.33 lakh) on 31 March 2012 due to non-release of payment process of B.P.L. promotion amount by UIDAI under U. I. D. Project.

- 02. Surveys and Statistics
- 204. Central Statistical Organisation
- (01) Direction and Administration

Provision was also estimated under this head for payment of pay and allowances to Statistical employees working on deputation in the department but lot of employees were under APO in Headquarters resulted in less expenditure incurred on payment of pay and allowances, hence there was an anticipated saving of ₹ 1,05.19 lakh.

Reasons for the final excess of ₹ 14.21 lakh have not been intimated (August 2012).

- 02. Surveys and Statistics
- 204. Central Statistical Organisation
- (03) For improvement of Statistical System under recommendations of XIII Finance Commission

Provision of  $\gtrless$  6,16.84 lakh was surrendered on 31 March 2012 mainly due to (i)  $\gtrless$  3,70.00 lakh remaining unspent due to delay in approval of proposal of SEMT, (ii)  $\gtrless$  57.00 lakh was not spent due to stay on recruitment on contract basis by Hon'ble High Court, (iii)  $\gtrless$  99.00 lakh was not spent due to non-purchase of power back-up system and (iv) non-receipt of guideline in time from Government of India on some technical issues.

		GIMINI NO	. 035 - (Coma.)		
	Head		Total grant	Actual expenditure ( <i>₹in lakh</i> )	Excess + Saving -
02. 800.	Census Surveys and Statistics Surveys and Statistics Other expenditure Evaluation Organisation Depar	rtment			
	O R	3,83.86 - 56.85	3,27.01	3,28.29	+ 1.28
	Reasons for the anticipated sav	ring of ₹ 56.85 la	ıkh have not been intin	nated (August 2012).	
02. 800.	Surveys and Statistics Other expenditure				

(02) Planning (Man Power) Department

Reasons for the anticipated saving of ₹ 73.98 lakh have not been intimated (August 2012).

3. Saving mentioned in note (2) above was offset by excess expenditure, which occurred mainly under the following heads:-

	Head		Total grant	Actual expenditure ( <i>₹in lakh</i> )	Excess + Saving -
02.	Census Surveys and Statistic Surveys and Statistics National Sample Survey Org				
	O R	1,95.93 85.16	2,81.09	2,81.08	- 0.01

Additional funds of  $\ge$  85.16 lakh were provided through re-appropriation on 31 March 2012 due to receipt of more funds from the Government of India.

- 02. Surveys and Statistics
- 203. Computer Services
- (01) Information Technology and Communication Department
- [03] U. I. D. Project

O	83.26			
S	0.04	2,05.32	2,05.32	
R	1,22.02			

Additional funds of ₹ 1,22.02 lakh were provided through re-appropriation on 31 March 2012 due to receipt of more funds from the Government of India for U.I.D. Project.

### GRANT No. 035 - (Concld.)

## Capital

### Voted

1. Saving occurred mainly under the following heads:-

	Head		Total grant	Actual expenditure ( <i>₹in lakh</i> )	Excess + Saving -
5475.	Capital Outlay on Other Gener Economic Services	ral			
800.	Other expenditure				
	Information Technology and				
	Communication Department				
	O	2,19.85	1,34.28	1,34.28	
	R	- 85.57	,	,	

Provision of ₹ 85.57 lakh was surrendered on 31 March 2012 mainly due to (i) non-receipt requirement of VSAT van from other departments, (ii) delay in supply of procurement of servers, SAN storage and other items which resulted in partly payment made to suppliers and (iii) provision made for contingent requirement for computerisation in Chief Minister's office but additional requirement not received.

800. Other expenditure

(05) Information Technology in State Department

Provision of ₹ 1,11.70 lakh was surrendered on 31 March 2012 due to the expenditure on computerisation of Treasuries under Mission Mode Project was incurred through budget head "2054" instead of this head.

800. Other expenditure

(08) Information Technology and Communication Department

[06] N. E. G. P.

Provision of ₹ 15,66.80 lakh was surrendered (₹ 15,16.69 lakh) and re-appropriated to other heads (₹ 50.11 lakh) on 31 March 2012 due to non-receipt of funds from the Government of India for N.E.G.P.

2. Saving mentioned in note (1) above was offset by excess expenditure, which occurred mainly under the following head:-

	Head		Total grant	Actual expenditure ( <i>₹in lakh</i> )	Excess + Saving -
5475.	Capital Outlay on Other Gener Economic Services	al			
(13)	Other expenditure India Strengthening Statistical Economic and Statistics Depar				
	O R	0.08	50.12	45.31	- 4.81

Additional funds of ₹ 50.04 lakh were provided through re-appropriation on 31 March 2012 due to receipt of more funds from the Government of India for strengthening the statistical system of RSSSP under India Strengthening Statistical Project.

Final saving of ₹ 4.81 lakh was due to less actual expenditure incurred by the Public Works Department than that intimated on 31 March 2012.

### **GRANT No. 036 - CO-OPERATION**

Major heads: Revenue - 2408. Food Storage and Warehousing and

2425. Co-operation

Capital - 4408. Capital Outlay on Food Storage and Warehousing,

4425. Capital Outlay on Co-operation,

6408. Loans for Food Storage and Warehousing and

6425. Loans for Co-operation

	0425. Loans for Co-operation			
		Total grant or appropriation	Actual expenditure (₹in thousand)	Excess + Saving -
Revenue				
Voted				
Original	71,10,19	1.16.77.16	1 15 20 55	1 40 01
Supplementary	45,67,27	1,16,77,46	1,15,28,55	- 1,48,91
Amount surrendered during the year (31 March 2012)				1,13,51
Charged				
Original	1	1.00	1.00	ψ.
Supplementary	1,05	1,06	1,06 * <b>(exc</b>	* ess only ₹57)
Amount surrendered during the year				
Capital				
Voted				
Original	56,46,50	56.06.50	46 01 01	10 14 50
Supplementary	50,00	56,96,50	46,81,91	- 10,14,59
Amount surrendered during the year (31 March 2012)				10,15,14

### Notes and comments:

### Revenue

### Voted

- 1. In view of the final saving of ₹ 1,48.91 lakh, provision of ₹ 45,67.09 lakh obtained in March 2012 through second supplementary grant, out of total supplementary grant of ₹ 45,67.27 lakh,was excessive.
- 2. Out of final saving of ₹ 1,48.91 lakh, a sum of ₹ 35.40 lakh remained unsurrendered.

### Charged

1. Expenditure exceeded the appropriation by ₹ 57 which requires regularisation.

## GRANT No. 036 - (Concld.)

### Capital

### Voted

- 1. In view of the final saving of ₹ 10,14.59 lakh, provision of ₹ 50.00 lakh obtained in August 2011 through first supplementary grant was unnecessary.
- 2. Saving occurred mainly under the following heads:-

	Head		Total grant	Actual expenditure ( <i>₹in lakh</i> )	Excess + Saving -
	Capital Outlay on Co-operations Investments in Co-operatives Investment in Other Co-operations.				
[03]	Societies Investment in Spin Fed				
	0	3,65.52			
	R	- 3,65.52	••	••	••

Entire provision of ₹ 3,65.52 lakh was surrendered on 31 March 2012 due to non-supply of machinery by the suppliers on scheduled time to Spin Fed units.

- 6425. Loans for Co-operation
- 108. Loans to Other Co-operatives
- (07) Loan to Spin Fed/ Cotton Complexes

A provision of  $\raiset$  14,69.02 lakh was estimated for loans to Co-operative Institutions to rehabilitate Gangapur, Gulabpura and Hanumangarh Cotton Complexes

An anticipated saving of  $\ref{7,19.02}$  lakh was attributed to non-supply of machinery by the suppliers on scheduled time to Spin Fed units.

### **GRANT No. 037 - AGRICULTURE**

Major heads: Revenue - 2401. Crop Husbandry,

2415. Agricultural Research and

**Education and** 

2435. Other Agricultural Programmes

Capital - 4401. Capital Outlay on Crop Husbandry and

6401. Loans for Crop Husbandry

		Total grant or appropriation	Actual expenditure (₹in thousand)	Excess + Saving -
Revenue				
<b>Voted</b> Original	10,32,43,41	14,57,62,63	13,68,84,16	00 70 17
Supplementary	4,25,19,22	14,57,02,03	13,08,84,10	- 88,78,47
Amount surrendered during the year (31 March 2012)				88,18,26
<b>Charged</b> Original	3	21,76	3,48	- 18,28
Supplementary	21,73	21,70	3, 70	10,20
Amount surrendered during the year (31 March 2012)				18,28
Capital				
<b>Voted</b> Original	82,12,14 56,23,98	1,38,36,12	1,03,94,69	- 34,41,43
Supplementary	56,23,98	1,50,50,12	1,03,94,09	- 34,41,43
Amount surrendered during the year (31 March 2012)				34,38,13

### Notes and comments:

## Revenue

### Voted

- 1. In view of final saving of ₹ 88,78.47 lakh, provision of ₹ 4,25,19.16 lakh obtained in March 2012 through second supplementary grant, out of total supplementary grant of ₹ 4,25,19.22 lakh, was excessive.
- 2. Out of final saving of ₹ 88,78.47 lakh, a sum of ₹ 60.21 lakh remained unsurrendered.
- 3. Saving occurred mainly under the following heads:-

Head		Total grant	Actual expenditure ( <i>₹in lakh</i> )	Excess + Saving -
Crop Husbandry Direction and Administration Operation				
O R	14,99.53	13,68.14	13,67.90	- 0.24

	Head		Total grant	Actual expenditure ( <i>₹in lakh</i> )	Excess + Saving -
105.	Crop Husbandry Manures and Fertilisers Soil Testing Laboratory for	fertilisers			
	O R	6,15.85 - 76.51	5,39.34	5,39.11	- 0.23

An anticipated saving of  $\ge 2,07.90$  lakh under the above two heads was attributed to less payment of pay and allowances, detailed reasons for which have not been intimated (August 2012).

- 105. Manures and Fertilisers
- (11) Grant for Manures and fertilisers

Provision of  $\gtrless$  3,47.25 lakh was estimated to strengthen mechanism quality control of agriculture inputs and existing labs. However, there was an anticipated saving of  $\gtrless$  3,16.83 lakh, reasons for which have not been intimated (August 2012).

- 109. Extension and Farmers' Training
- (01) Agriculture Extension and Research Project
- [05] Research

An anticipated saving of ₹ 53.93 lakh was attributed to less payment of pay and allowances, detailed reasons for which have not been intimated (August 2012).

- 109. Extension and Farmers' Training
- (02) Agriculture Information

Provision of  $\gtrless 2,78.98$  lakh was estimated for dissemination of agriculture technology through mass media and distribution of farmer friendly literature with focus on transparent and effective delivery of extension services through organisation of camps. However, there was an anticipated saving of  $\gtrless 1,23.46$  lakh, reasons for which have not been intimated (August 2012).

- 119. Horticulture and Vegetable Crops
- (02) Development of Horticulture

An anticipated saving of ₹ 2,00.91 lakh was attributed mainly to 124 posts remaining vacant under various cadres.

	Head		Total grant	Actual expenditure ( <i>₹in lakh</i> )	Excess + Saving -
<ul> <li>2401. Crop Husbandry</li> <li>119. Horticulture and Vegetable Crops</li> <li>(25) National Horticulture Mission</li> <li>(15% State Share: 85% Central Share)</li> </ul>		sion			
	O R	10,66.62	6,38.00	6,38.00	

Provision of  $\ge$  10,66.62 lakh was estimated for integrated development of horticulture in 24 districts. However, due to less receipt of funds from the Government of India, there was an anticipated saving of  $\ge$  4.28.62 lakh under the head.

- 119. Horticulture and Vegetable Crops
- (27) Assistance for processing of agriculture products

Provision of  $\ge$  1,00.00 lakh was estimated for promotion of processing units of Mandain, Aonla, Isabgol and other horticulture crops. However, the processing units was closed by the State Government in July 2010, only 5 pending applications of processing units were benefited during the year, resulted in there was anticipated saving of  $\ge$  69.12 lakh under the head.

- 196. Assistance to Zila Parishads/ District level Panchayats
- (04) District level establishment expenditure

O	27,69.92			
S	7,25.96	33,02.86	33,00.44	- 2.42
R	- 1,93.02			

Provision of  $\ref{7}$ ,25.96 lakh was obtained in March 2012 through second supplementary grant for payment of pay and allowances to staff after transferring the work from Agriculture Department to Panchayati Raj Department. However, due to posts remaining vacant under various cadres, there was an anticipated saving of  $\ref{1}$ ,93.02 lakh under the head.

- 196. Assistance to Zila Parishads/ District level Panchayats
- (06) District level Agriculture Scheme
- [07] Integrated Scheme of Oilseed, Pulses,

Oilpam and Maize

(25% State share: 75% Central share)

Provision of ₹ 19,59.20 lakh was estimated under the Centrally Sponsored Scheme for increasing the productivity, attaining self-reliance in production of pulses, oilseeds and maize crops. However, due to less receipt of funds from the Government of India, there was an anticipated saving of ₹ 1,27.11 lakh under the head.

Reasons for the final excess of ₹ 20.51 lakh have not been intimated (August 2012).

	Head		Total grant	Actual expenditure ( <i>₹in lakh</i> )	Excess + Saving -
2401.	Crop Husbandry				
196.	Assistance to Zila Parishads	s/ District			
	level Panchayats				
(06)	District level Agriculture So	cheme			
[09]	Agriculture extension service	ces			
	0	6,46.68	5,22.29	5,22.24	- 0.05
	R	- 1,24.39	3,22.29	3,22.24	- 0.03

- 197. Assistance to Block Panchayats/ Intermediate level Panchayats
- (02) Establishment expenditure at Panchayat Samiti level

An anticipated saving of ₹ 10,97.91 lakh was attributed mainly to posts remaining vacant under various cadres.

- 800. Other expenditure
- (23) Mission for Livelihood

0	3,62.28			
S	5,18.95	8,11.23	8,01.13	- 10.10
R	- 70.00			

Provision of ₹ 5,18.95 lakh was obtained in March 2012 through second supplementary grant for skill training programme by *Rajasthan Aajeevika Mission*. However, due to non-submission of factual position regarding establishment expenditure by the *Rajasthan Kaushal and Aajeevika Mission*, a sum of ₹ 70.00 lakh was surrendered on 31 March 2012.

Reasons for the final saving of ₹ 10.10 lakh have not been intimated (August 2012).

- 800. Other expenditure
- (27) National Agriculture Development Project (SCA)
- [03] Through Animal Husbandry

Department

An anticipated saving of ₹ 5,81.70 lakh was attributed to less execution of works by Public Works Department due to late receipt of drawing powers during the year and non-supply of drugs and medicines.

Reasons for the final saving of ₹ 4.99 lakh have not been intimated (August 2012).

	Head		Total grant	Actual expenditure ( <i>₹in lakh</i> )	Excess + Saving -
800. (27)	Crop Husbandry Other expenditure National Agriculture Develo Project (SCA) Through Agriculture Depart				
[01]	O S R	3,01,86.87   1,10,16.93   - 56,16.78	3,55,87.02	3,55,47.58	- 39.44
(27)	Other expenditure National Agriculture Develor Project (SCA) Through Horticulture Depart				
	O S R	43,00.00 79,95.13 - 3,34.19	1,19,60.94	1,19,60.18	- 0.76
(27)	Other expenditure National Agriculture Develor Project (SCA) Through Fisheries Department				
	O R	2,00.01	86.99	86.88	- 0.11
(27)	Other expenditure National Agriculture Develo Project (SCA) Through Swami Keshwanan Agriculture University, Bik	opment			
	0	10,00.00	5,00.00	5,00.00	
(27)	R - 5,00.00    800. Other expenditure (27) National Agriculture Development Project (SCA) [09] Through Maharana Pratap Agriculture				
	and Technology University,	8,00.00			
	R	- 2,00.00	6,00.00	6,00.00	
	· · · · · ·				
	O	10,00.00	8,22.11	8,21.51	- 0.60
	R	- 1,77.89	-,	-,	

An anticipated saving of  $\not\equiv$  69,41.88 lakh under the above six heads was attributed to receipt of less funds from the Government of India.

Reasons for the final saving of  $\stackrel{?}{\stackrel{?}{?}}$  39.44 lakh under head "2401-800(27)[01]" have not been intimated (August 2012).

	Head		Total grant	Actual expenditure ( <i>₹in lakh</i> )	Excess + Saving -
01.	Other Agricultural Programm Marketing and quality contro Direction and Administration	1			
	0	6,07.96	5,06.14	5,07.54	+ 1.40
	R	- 1,01.82			

An anticipated saving of  $\ge$  1,01.82 lakh was attributed mainly to less expenditure on pay and allowances, detailed reasons for which have not been intimated (August 2012).

4. Saving mentioned in note (3) above was offset by excess expenditure which occurred mainly under the following heads:-

	Head		Total grant	Actual expenditure (₹in lakh)	Excess + Saving -
2401.	Crop Husbandry				
108.	Commercial Crops				
(17)	Integrated Scheme of Oilseed				
	Oilpam and Maize				
	(25% State share: 75% Cen	tral share)			
	0	31,54.82			
		, , , , , , ,	32,41.22	32,29.23	- 11.99
	R	86.40	•	•	

Provision of ₹ 31,54.82 lakh was estimated under the Centrally Sponsored Scheme for increasing the productivity, attaining self-reliance in production of pulses, oilseeds and maize crops. Further, additional funds of ₹ 86.40 lakh were provided through re-appropriation on 31 March 2012 due to receipt of more funds from the Government of India.

Reasons for the final saving of ₹ 11.99 lakh have not been intimated (August 2012).

196. Assistance to Zila Parishads/ District level Panchayats

(06) District level Agriculture Schemes

[06] Work plan

(10% State share: 90% Central share)

Provision of ₹ 11.80 lakh was estimated to assist State Government in implementing the needbased programmes for which funds are not available under other CSS scheme. Further, additional funds of ₹ 2,39.29 lakh were provided through re-appropriation on 31 March 2012 due to receipt of more funds from the Government of India.

Reasons for the final saving of ₹ 12.04 lakh have not been intimated (August 2012).

	Head		Total grant	Actual expenditure ( <i>₹in lakh</i> )	Excess + Saving -
2401.	Crop Husbandry				
800.	Other expenditure				
(27)	National Agriculture Develop				
	Project (SCA)				
[04]	Through Dairy Development				
	0	15,00.00			
			18,00.00	18,00.00	
	R	3,00.00			

Additional funds of ₹ 3,00.00 lakh were provided through re-appropriation on 31 March 2012 due to release of more funds for dairy development.

- 800. Other expenditure
- (29) Assistance to Mandi Samitis for construction of Kisan Bhawan

Additional funds of ₹ 1,21.90 lakh were provided through re-appropriation on 31 March 2012 due to assistance released to Mandi Samitis for construction of Kisan Bhawan.

- 2415. Agricultural Research and Education
  - 01. Crop Husbandry
- 004. Research
- (02) Grant-in-aid to Maharana Pratap

Agriculture and Technology University, Udaipur

Additional funds of ₹ 3,69.03 lakh were provided through re-appropriation on 31 March 2012 for release of more grants to Maharana Pratap Agriculture and Technology University, Udaipur.

- 01. Crop Husbandry
- 277. Education
- (01) Agriculture Education in Universities
- [01] Swami Keshwanand Agriculture University, Bikaner

Additional funds of ₹ 2,99.98 lakh were provided through re-appropriation on 31 March 2012 for release of more grants to Swami Keshwanand Agriculture University, Bikaner.

- 01. Crop Husbandry
- 277. Education
- (01) Agriculture Education in Universities
- [02] Maharana Pratap Agriculture and Technology University, Udaipur

O	45,60.50			
S	0.02	49,91.50	49,91.50	
R	4 30 98			

Additional funds of ₹ 4,30.98 lakh were provided through re-appropriation on 31 March 2012 for release of more grants to Maharana Pratap Agriculture and Technology University, Udaipur.

# Capital

### Voted

- 1. In view of final saving of ₹ 34,41.43 lakh, provision of ₹ 56,18.98 lakh obtained in March 2012 through second supplementary grant, out of total supplementary grant of ₹ 56,23.98 lakh, was excessive.
- 2. Saving occurred mainly under the following heads:-

	Head	· ·	Total grant	Actual expenditure ( <i>₹in lakh</i> )	Excess + Saving -
800. (03)	Capital Outlay on Crop I Other expenditure National Agriculture Dev Project (SCA) Through the Agriculture	velopment			
	O	25,00.02			
	R	- 8,87.55	16,12.47	16,12.47	••
(03)	Other expenditure National Agriculture Dev Project (SCA) Through the Animal Hus	_			
	0	4,99.02	1 00 00	00.15	0.95
	R	- 3,99.02	1,00.00	99.15	- 0.85
(03)	Other expenditure National Agriculture Dev Project (SCA) Through the Chief Engin Resources Department	_			
	O S R	11,00.00 55,00.00 - 32,70.58	33,29.42	33,26.98	- 2.44
	Other expenditure National Agriculture Dev Project (SCA)	velopment			
[05]	Construction of rural good the Co-operative Departs				
	O	10,00.00	5 00 00	5.00.00	
	R	- 5,00.00	5,00.00	5,00.00	
	Other expenditure National Agriculture Dev Project (SCA) Through the University a Education Department	•			
	0	2,00.00			
	R	- 2,00.00	••		••

An anticipated saving of  $\stackrel{?}{\sim}$  52,57.15 lakh under the above five heads was attributed to less receipt of funds from the Government of India.

3. Saving mentioned in note (2) above was offset by excess expenditure which occurred mainly under the following heads:-

	Head		Total grant	Actual expenditure (₹in lakh)	Excess + Saving -
6401.	Loans for Crop Husbandr	y			
800.	Other Loans				
(06)	Loans to Agriculture Univ	versities			
[01]	Loans to Maharana Pratapand Technology University	_			
	0	0.01			
	R	1,49.99	1,50.00	1,50.00	
800.	Other Loans				
(06)	Loans to Agriculture Univ	versities			
[02]	Loans to Swami Keshwan	and			
	Agriculture University, B	ikaner			
	0	0.01			
	S	68.98	17,00.00	17,00.00	
	R	16,31.01			

Additional funds of ₹ 17,81.00 lakh under the above two heads were provided through re-appropriation on 31 March 2012 due to release of more loans to Universities.

### GRANT No. 038 - MINOR IRRIGATION AND SOIL CONSERVATION

Major heads: Revenue - 2402. Soil and Water Conservation and

2702. Minor Irrigation

Capital - 4402. Capital Outlay on Soil and Water

**Conservation and** 

4702. Capital Outlay on Minor Irrigation

		Total grant or appropriation	Actual expenditure ( <i>₹in thousand</i> )	Excess + Saving -
Revenue				
Voted				
Original	94,39,55	04.20.57	02 (1 20	11 70 10
Supplementary	2	94,39,57	82,61,38	- 11,78,19
Amount surrendered during the year (31 March 2012)				14,17,01
Charged	1			
Original	2	1.62	1.61	2
Supplementary	1,61	1,63	1,61	- 2
Amount surrendered during the year (31 March 2012)				1
Capital				
Voted				
Original	17,76,90		= 0	
Supplementary	6,84,09	24,60,99	16,66,70	- 7,94,29
Amount surrendered during the year (31 March 2012)				7,94,65

### Notes and comments:

### Revenue

#### Voted

- 1. In view of final saving of ₹ 11,78.19 lakh, the surrender of ₹ 14,17.01 lakh was excessive resulting in excess expenditure incurred under head 2402-102(03) Poverty Alleviation Project in West Rajasthan (IFAD Funded) (M Power) (₹ 2,39.57 lakh).
- 2. Saving occurred mainly under the following heads:-

	Head		Total grant	Actual expenditure (₹in lakh)	Excess + Saving -
102.	Soil and Water Conservation Soil Conservation Poverty Alleviation Project i Rajasthan (IFAD Funded) (M	n West			
	O R	13,86.48	4,33.70	6,73.27	+ 2,39.57

An anticipated saving of  $\stackrel{?}{\stackrel{?}{\sim}} 9,52.78$  lakh was due to non-completion of task work by FNGO and the bank linkage of 3000 self help groups had to be done during 2011-12 but due to some problems in opening of bank account, the amount could not be spent.

Reasons for the final excess of ₹ 2,39.57 lakh have not been intimated (August 2012).

	Head		Total grant	Actual expenditure ( <i>₹in lakh</i> )	Excess + Saving -
2702.	Minor Irrigation				
02.	Ground Water				
005.	Investigation				
(01)	Survey and investigation of g	round			
	water				
	0	15,37.51	12,47.02	12,46.93	- 0.09
	R	- 2,90.49	,	,	2.09

An anticipated saving of ₹ 2,90.49 lakh was attributed mainly to 81 posts remaining vacant.

- 03. Maintenance
- 103. Tube Wells
- (01) Construction and deepening of wells and ponds
- [01] Direction and Administration

An anticipated saving of ₹ 64.94 lakh was attributed mainly to 40 posts remaining vacant under various cadres.

- 03. Maintenance
- 103. Tube Wells
- (01) Construction and deepening of wells and ponds
- [02] Execution

An anticipated saving of  $\ge$  2,95.38 lakh was attributed mainly to 329 posts remaining vacant under various cadres.

3. Saving mentioned in note (2) above was offset by excess expenditure, which occurred mainly under the following head:-

	Head	Total grant	Actual expenditure ( <i>₹in lakh</i> )	Excess + Saving -
2402.	Soil and Water Conservation			
196.	Assistance to Zila Parishads/ Distri	ct		
	level Panchayats			
(01)	Grants for soil conservation works	of		
	Work Plan			
[01]	Establishment expenditure			
	O 12,40	0.00		
	S	14,66.56	14,66.56	
	R 2,20	5.54		

Additional funds of  $\ref{2,26.54}$  lakh were provided through re-appropriation on 31 March 2012 due to release of more grants to Zila Parishads/ District level Panchayats for disbursing pay and allowances.

### GRANT No. 038 - (Concld.)

## Capital

#### Voted

- 1. Provision of ₹ 6,84.09 lakh obtained in March 2012 through second supplementary grant was unnecessary as the actual expenditure was even less than the original budget estimates.
- 2. Saving occurred mainly under the following heads :-

	Head		Total grant	Actual expenditure ( <i>₹in lakh</i> )	Excess + Saving -
4402.	Capital Outlay on Soil and W	ater			
	Conservation				
102.	Soil Conservation				
(02)	Through the Forest Departme	ent			
[12]	Work Plan at Banas River (1	0:90)			
	0	10,70.20			
	S	5,36.10	10,20.56	10,20.55	- 0.01
	R	- 5,85.74			

Provision of  $\ge 10,70.20$  lakh was estimated for soil conservation work in Banas River catchments to reduce flood. Further, a sum of  $\ge 5,36.10$  lakh obtained in March 2012 through second supplementary grant in anticipation to receipt of more funds from the Government of India was unnecessary in view of anticipated saving of  $\ge 5,85.74$  lakh under the head, reasons for which have not been intimated (August 2012).

- 102. Soil Conservation
- (02) Through the Forest Department
- [13] Work Plan at River Valley (10:90)

O	2,96.40			
S	1,08.40	2,96.57	2,96.56	- 0.01
R	- 1,08.23			

Provision of  $\gtrless$  2,96.40 lakh was estimated for soil conservation work in Chambal, Mahi, Kadana and Banas River catchments to reduce flood. Further, a sum of  $\gtrless$  1,08.40 lakh obtained in March 2012 through second supplementary grant in anticipation to receipt of more funds from the Government of India was almost unnecessary in view of anticipated saving of  $\gtrless$  1,08.23 lakh under the head, reasons for which have not been intimated (August 2012).

- 102. Soil Conservation
- (02) Through the Forest Department
- [14] Work Plan at Luni River (10:90)

O	3,22.00			
S	39.59	2,61.68	2,61.68	••
R	- 99.91			

Provision of  $\stackrel{?}{\stackrel{?}{?}}$  3,22.00 lakh was estimated for soil conservation work in Luni River catchments. Further, a sum of  $\stackrel{?}{\stackrel{?}{?}}$  39.59 lakh obtained in March 2012 through second supplementary grant in anticipation to receipt of more funds from the Government of India was unnecessary in view of anticipated saving of  $\stackrel{?}{\stackrel{?}{?}}$  99.91 lakh under the head, reasons for which have not been intimated (August 2012).

### GRANT No. 039 - ANIMAL HUSBANDRY AND MEDICAL

Major heads: Revenue - 2403. Animal Husbandry, 2404. Dairy Development,

2405. Fisheries and

2415. Agricultural Research and Education

Capital - 4405. Capital Outlay on Fisheries and

6403. Loans for Animal Husbandry

		Total grant or appropriation	Actual expenditure (₹in thousand)	Excess + Saving -
Revenue				
<b>Voted</b> Original	3,43,46,02	3,43,46,05	3,35,11,33	- 8,34,72
Supplementary	3	3, 13, 10,03	3,33,11,33	0,51,72
Amount surrendered during the year (31 March 2012)				9,97,20
<b>Charged</b> Original	2	5,42	5,40	- 2
Supplementary	5,40	3, 12	3, 10	<i>2</i>
Amount surrendered during the year (31 March 2012)				1
Capital				
Voted Original	3	1,94,25	1,86,92	- 7,33
Supplementary	1,94,22			
Amount surrendered during the year				••

### Notes and comments:

#### Revenue

## Voted

- 1. In view of final saving of ₹ 8,34.72 lakh, the surrender of ₹ 9,97.20 lakh was excessive resulting in excess expenditure incurred under head 2403-101-(05) Hospital and Dispensaries (₹ 1,93.88 lakh).
- 2. Saving occurred mainly under the following heads:-

	Head		Total grant	Actual expenditure ( <i>₹in lakh</i> )	Excess + Saving -
001. (01)	Animal Husbandry Direction and Administration Animal Husbandry Head Office Staff				
	O	37,19.03	34,83.48	34,78.54	- 4.94
	R	- 2,35.55			

An anticipated saving of  $\stackrel{?}{_{\sim}} 2,35.55$  lakh was attributed to less expenditure on pay and allowances due to posts remaining vacant.

Reasons for the final saving of ₹ 4.94 lakh have not been intimated (August 2012).

	Head		Total grant	Actual expenditure ( <i>₹in lakh</i> )	Excess + Saving -
	Animal Husbandry Veterinary Services and A Health	nimal			
(05)	Hospital and Dispensaries				
	O	2,49,74.59	2,44,95.66	2,46,89.54	+ 1,93.88
	R	- 4,78.93	, , ,	, -,	,

An anticipated saving of ₹ 4,78.93 lakh was attributed mainly to some posts remaining vacant.

Reasons for the final excess of ₹ 1,93.88 lakh have not been intimated (August 2012).

101. Veterinary Services and Animal

Health

(17) Animal Disease Control Scheme (ASCAD) (1:3)

Provision of ₹ 3,29.44 lakh was estimated for (i) strategic immunization of livestock against diseases, (ii) strengthening/ modernisation of biological production unit and (iii) State/ Regional Disease Diagnostic Laboratories. However, due to less receipt of Central share from the Government of India and consequential lesser share released by the State Government, there was an anticipated saving of ₹ 1,09.44 lakh under the head.

Reasons for the final saving of ₹ 23.44 lakh have not been intimated (August 2012).

- 113. Administrative Investigation and Statistics
- (01) Census of Cattles
- [02] Through the Revenue Board

Provision of ₹ 1,34.31 lakh was estimated to conduct livestock census. However, due to less receipt of funds from the Government of India, there was an anticipated saving of ₹ 1,13.86 lakh remained under the head.

- 2405. Fisheries
- 001. Direction and Administration
- (01) General Direction

An anticipated saving of ₹ 1,71.21 lakh was attributed to less expenditure on pay and allowances due to posts remaining vacant.

# GRANT No. 039 - (Concld.)

3. Saving mentioned in note (2) above was offset by excess expenditure which occurred mainly under the following heads:-

	Head	7	Fotal grant	Actual expenditure ( <i>₹in lakh</i> )	Excess + Saving -
2403.	Animal Husbandry				
101.	Veterinary Services and Animal	Health			
(19)	Strengthening and renovation of				
	Veterinary Hospitals and Dispen	saries			
	under R.I.D.F. XVI financed by				
	NABARD (25:75)				
	S	0.02	88.28	87.98	- 0.30
	R	88.26	00.20	0,0	0.50

Additional funds of  $\stackrel{?}{\stackrel{?}{$\sim}}$  88.26 lakh were provided through re-appropriation on 31 March 2012 for strengthening and renovation of Veterinary Hospitals and Dispensaries under R.I.D.F. XVI financed by NABARD.

# Capital

## Voted

1. The entire saving of ₹ 7.33 lakh remained unsurrendered.

# **GRANT No. 040 - STATE ENTERPRISES**

Major heads: Revenue - 2852. Industries

Capital – 4860. Capital Outlay on Consumer Industries and 6860. Loans for Consumer Industries

		Total grant or appropriation	Actual expenditure (₹in thousand)	Excess + Saving -
Revenue				
<b>Voted</b> Original	1,21,02	1,29,91	1,23,38	- 6,53
Supplementary	8,89	1,29,91	1,23,36	- 0,55
Amount surrendered during the year (31 March 2012)				6,51
<b>Charged</b> Original Supplementary	1	1		- 1
Amount surrendered during the year (31 March 2012)				1
Capital				
<b>Voted</b> Original	6,50,02	15,80,00	15,80,00	
Supplementary	9,29,98	13,00,00	13,00,00	••
Amount surrendered during the year				

## **GRANT No. 041 - COMMUNITY DEVELOPMENT**

 ${\bf Major\ heads:\ Revenue\ -\ 2515.\ Other\ Rural\ Development\ Programmes}$ 

Capital - 4515. Capital Outlay on Other Rural Development Programmes

		Total grant or appropriation	Actual expenditure (₹in thousand)	Excess + Saving -
Revenue				
<b>Voted</b> Original	23,99,94,63	23,99,94,69	23,73,30,39	- 26,64,30
Supplementary	6	23,99,94,09	23,73,30,39	- 20,04,30
Amount surrendered during the year (31 March 2012)				22,34,44
<b>Charged</b> Original	1	1		- 1
Supplementary		•	••	-
Amount surrendered during the year (31 March 2012)				1
Capital				
<b>Voted</b> Original	20,24	85,40	81,87	- 3,53
Supplementary	65,16	05,10	01,07	3,33
Amount surrendered during the year (31 March 2012)				3,32
Notes and comments .				

### Notes and comments:

### Revenue

# Voted

- 1. Out of final saving of ₹ 26,64.30 lakh, a sum of ₹ 4,29.86 lakh remained unsurrendered.
- 2. Saving occurred mainly under the following heads :-

	Head		Total grant	Actual expenditure ( <i>₹in lakh</i> )	Excess + Saving -
2515.	Other Rural Development P	rogrammes			
196.	Assistance to Zila Parishads	/ District			
	level Panchayats				
(14)	General execution grants for				
	Parishads under recommend	dations of			
	XIII Finance Commission				
[02]	Operational/ Activities				
	0	4,36.20	2,35.05	2,35.05	
	R	- 2,01.15	_,_,_,	_,-2.00	

Reasons for the anticipated saving of ₹ 2,01.15 lakh have not been intimated (August 2012).

	Head		Total grant	Actual expenditure ( <i>₹in lakh</i> )	Excess + Saving -
2515.	Other Rural Development Pr	rogrammes			
196.	Assistance to Zila Parishads	/ District			
	level Panchayats				
(15)	Untied Fund for Panchayati	Raj			
	Institutions				
[02]	Operational/ Activities				
	0	14,04,46			
			12,64.01	12,64.01	
	R	- 1 40 45			

Provision of  $\ref{thmatcolor}$  14,04.46 lakh was estimated for preparation of district plan on the basis of public participation at the grass root level to identify the priorities for local development as per their own needs. However, there was an anticipated saving of  $\ref{thmatcolor}$  1,40.45 lakh under the head which was due to non-submission of claims by Panchayati Raj Institutions for 10 *percent* incentives as recommended by fourth State Finance Commission.

- 196. Assistance to Zila Parishads/ District level Panchayats
- (24) Total Sanitation Campaign
- [02] Operational/ Activities

Provision of  $\ge$  16,50.00 lakh was estimated to achieve a clean and healthy state that contributes to the well being of rural populations. However there was an anticipated saving of  $\ge$  3,12.90 lakh under the head which was due to non-receipt of II instalment of central share from the Government of India resulted in non-release of state share by the State Government.

- 197. Assistance to Block Panchayats/ Intermediate level Panchayats
- (08) General execution grant for Panchayat Samitis under recommendations of XIII Finance Commission
- [01] Operational/ Activities

An anticipated saving of ₹ 8,04.60 lakh was attributed to less receipt of funds from the Government of India.

- 197. Assistance to Block Panchayats/ Intermediate level Panchayats
- (10) Untied Fund for Panchayati Raj Institutions
- [02] Operational/ Activities



An anticipated saving of  $\stackrel{?}{\stackrel{?}{?}}$  5,61.59 lakh was due to non-submission of claims by Panchayati Raj Institutions for 10 *percent* incentives as recommended by fourth State Finance Commission.

	Head		Total grant	Actual expenditure ( <i>₹in lakh</i> )	Excess + Saving -
2515.	Other Rural Development l	Programmes			
198.	Assistance to Gram Pancha	yats			
(02)	Grants-in-aid to Gram Pane	chayats in			
	lieu of Tax Recovery				
[01]	Establishment				
	O	4,76.00	3,10.00	3,10.00	
	R	- 1,66.00	2,10.00	2,10.00	••

Reasons for the anticipated saving of ₹ 1,66.00 lakh have not been intimated (August 2012).

- 198. Assistance to Gram Panchayats
- (06) National Nutrition Assistance
  Programme under Mid-day Meal
  Assistance (for the students of
  Elementary Schools of Gram
  Panchayats
- [02] Functional/ Activities

- 198. Assistance to Gram Panchayats
- (19) Special Area Execution Basic Grant for Gram Panchayats under recommendations of XIII Finance Commission
- [02] Operational/ Activities

Entire provision of ₹ 1,71.18 lakh was surrendered on 31 March 2012 due to non-receipt of funds from the Government of India for Special Area Execution Basic Grant as recommended by XIII Finance Commission.

- 198. Assistance to Gram Panchayats
- (22) Untied Development Fund for Panchayati Raj Institutions
- [02] Operational/ Activities



Provision of  $\ge 3,97,75.53$  lakh was estimated for financially empowering the Panchayati Raj Institutions to make plans according to local specific needs. However there was an anticipated saving of  $\ge 39,77.57$  lakh under the head, reasons for which have not been intimated (August 2012).

3. Saving mentioned in note (2) above was offset by excess expenditure which occurred mainly under the following heads:-

	Head		Total grant	Actual expenditure ( <i>₹in lakh</i> )	Excess + Saving -
001	Other Rural Development Pro Direction and Administration Head Office Staff	•			
	O S R	6,90.78 0.01 1,56.28	8,47.07	8,63.88	+ 16.81

Additional funds of ₹ 1,56.28 lakh were provided through re-appropriation on 31 March 2012 for implementation/ supervision of the *Mukhya-Mantri Gramin BPL Awas Yojana* at headquarter level.

Reasons for the final excess of ₹ 16.81 lakh have not been intimated (August 2012).

- 196. Assistance to Zila Parishads/ District level Panchayats
- (13) General Basic Grants for Zila Parishads under recommendations of XIII Finance Commission
- [02] Functional/ Activities

Additional funds of ₹ 1,03.05 lakh were provided through re-appropriation on 31 March 2012 due to receipt of more funds from the Government of India.

- 196. Assistance to Zila Parishads/ District level Panchayats
- (19) Backward District Development Fund
- [02] Operational/ Activities

Provision of ₹ 1,65,53.37 lakh was estimated to mitigate regional imbalances, contribute towards poverty alleviation and to promote accountable and responsive Panchayats. Further, additional funds of ₹ 29,33.43 lakh were provided through re-appropriation on 31 March 2012 due to receipt of more funds from the Government of India.

- 196. Assistance to Zila Parishads/ District level Panchayats
- (25) Rural B.P.L. Awas
- [01] General Operational/ Activities



Additional funds of ₹ 20,46.21 lakh were provided through re-appropriation on 31 March 2012 for assistance to Zila Parishads for implementation of the *Mukhya-Mantri Gramin BPL Awas Yojana* in compliance to declaration made in budget speech.

Head		Total grant	Actual expenditure ( <i>₹in lakh</i> )	Excess + Saving -
Other Rural Development Assistance to Block Panchay Intermediate level Panchay Adhoc Assistance Establishment	ayats/			
O S R	2,80,00.00 0.01 2,19.63	2,82,19.64	2,82,08.91	- 10.73

Additional funds of ₹ 2,19.63 lakh were provided through re-appropriation on 31 March 2012 for implementation/ supervision of the *Mukhya-Mantri Gramin BPL Awas Yojana* at Panchayat Samiti level

Reasons for the final saving of ₹ 10.73 lakh have not been intimated (August 2012).

- 197. Assistance to Block Panchayats/ Intermediate level Panchayats
- (05) Grants to Panchayat Samitis under recommendations of State Finance Commission (12% of total provision)
- [02] Functional/ Activities

Additional funds of ₹ 1,64.53 lakh were provided through re-appropriation on 31 March 2012 due to release of more grants to Panchayati Raj Institutions as recommended by fourth State Finance Commission.

- 197. Assistance to Block Panchayats/ Intermediate level Panchayats
- (07) General Basic Grant for Panchayat Samitis under recommendations of XIII Finance Commission
- [02] Functional/ Activities

Additional funds of ₹ 4,12.20 lakh were provided through re-appropriation on 31 March 2012 due to receipt of more funds from the Government of India for Panchayati Raj Institutions as recommended by XIII Finance Commision.

- 197. Assistance to Block Panchayats/ Intermediate level Panchayats
- (09) Adhoc assistance
- [03] Maintenance under Janta Jal Yojana



Additional funds of ₹ 1,65.00 lakh were provided through re-appropriation on 31 March 2012 for payment of honorarium to pump set operators under *Janta Jal Yojana*.

Head			Total grant	Actual expenditure ( <i>₹in lakh</i> )	Excess + Saving -
2515.	Other Rural Development	t Programmes			
198.	Assistance to Gram Panch	nayats			
(03)	(03) Grants to Gram Panchayats under				
	recommendations of State	Finance			
	Commission				
[02]	Functional/ Activities				
	0	2,69,05.00			
			2,80,67.93	2,80,67.93	
	R	11,62.93			

Additional funds of ₹ 11,62.93 lakh were provided through re-appropriation on 31 March 2012 due to release of more grants to Panchayati Raj Institutions as recommended by fourth State Finance Commission.

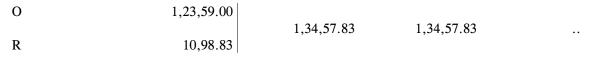
- 198. Assistance to Gram Panchayats
- (13) Nirmal Gram Awarded Panchayat Vikas Yojana
- [02] Functional/ Activities

Additional funds of ₹ 1,01.99 lakh were provided through re-appropriation on 31 March 2012 to award the Nirmal Gram Panchayats which given by the Government of India under *Nirmal Gram Awarded Panchayat Vikas Yojana*.

- 198. Assistance to Gram Panchayats
- (16) General Basic Grant for Gram
  Panchayats under recommendations
  of XIII Finance Commission
- [02] Functional/ Activities

Additional funds of ₹ 29,19.75 lakh were provided through re-appropriation on 31 March 2012 due to receipt of more funds from the Government of India as recommended by XIII Finance Commission.

- 198. Assistance to Gram Panchayats
- (17) General Execution Grant for Gram Panchayats under recommendations of XIII Finance Commission
- [02] Operational/ Activities



Additional funds of ₹ 10,98.83 lakh were provided through re-appropriation on 31 March 2012 due to receipt of more funds from the Government of India as recommended by XIII Finance Commission.

### GRANT No. 042 - INDUSTRIES(059)

	Head		Total grant	Actual expenditure ( <i>₹in lakh</i> )	Excess + Saving -
<ul><li>2851. Village and Small Industries</li><li>102. Small Scale Industries</li><li>(01) Computation of Small Scale Industries</li></ul>					
	O S R	74.01 47.52 - 43.40	78.13	78.13	

Provision of ₹ 74.01 lakh was estimated for collection of statistics of Small Scale Industries. Further, a sum of ₹ 47.52 lakh obtained in August 2011 (₹ 0.01 lakh) and March 2012 (₹ 47.51 lakh) through supplementary grant was excessive in view of the anticipated saving of ₹ 43.40 lakh.

Reasons for the anticipated saving of ₹ 43.40 lakh have not been intimated (August 2012).

- 102. Small Scale Industries
- (13) Policy package for Micro and Small Enterprises

O	0.01			
S	4,41.00	1,21.57	1,21.57	
R	- 3,19.44			

As per the Micro and Small Enterprises Policy Package 2008, there was provision of reimbursement of expenditure on receipt of ISO certificate and 50% of capital cost on establishment of ETP by industrial units but the guideline of reimbursement of ISO certificate relating to quality management system under policy package were received late on 30-03-2012 due to which district level committee could not be constituted for disposal of cases after checking of expenditure in pending cases according to information received from District Industry Centres. Hence, there was an anticipated saving of ₹ 3,19.44 lakh remained under the head

- 103. Handloom Industries
- (09) Integrated Handloom Development

Programme

O	1,35.00			
S	95.00	1,83.43	1,83.43	
R	- 46.57			

Provision of ₹ 1,35.00 lakh was estimated under Integrated Handloom Development Programme for development of groups of weavers through cluster development in Bhilwara, Sawai-madhopur Bundi, Ganganagar, Nagaur, Ajmer and Jaipur.

Further, a sum of ₹ 95.00 lakh obtained in March 2012 through second supplementary grant for Integrated Handloom Development Programme in anticipation of funds received from the Government of India was excessive as there was an anticipated saving of ₹ 46.57 lakh, reasons for which have not been intimated (August 2012).

- 2852. Industries
  - 80. General
- 001. Direction and Administration
- (01) Direction and Superintendence

O	8,23.69			
S	50.20	8,15.50	8,16.64	+ 1.14
R	- 58.39			

Provision of  $\stackrel{?}{\sim} 50.20$  lakh obtained in March 2012 through second supplementary grant was unnecessary in view of anticipated saving under the head.

An anticipated saving of ₹ 58.39 lakh was attributed mainly to posts remaining vacant.

#### GRANT No. 042 -(Concld)

	Head		Total grant	Actual expenditure ( <i>₹in lakh</i> )	Excess + Saving -
2852.	Industries				
80.	General				
001.	Direction and Administration	1			
(04)	District Industry Centre				
	0	23,72.02			
	S	36.45	22,39.60	22,32.98	- 6.62
	R	- 1,68.87			

An anticipated saving of ₹ 1,68.87 lakh was attributed mainly to posts remaining vacant.

Reasons for the final saving of ₹ 6.62 lakh have not been intimated (August 2012).

AAO/Report (AAD)

#### GRANT No. 042 - INDUSTRIES (064)

	Head		Total grant	Actual expenditure ( <i>₹in lakh</i> )	Excess + Saving -
2851.	Village and Small Industries				
105.	Khadi and Village Industries				
(03)	Rebate on sale of khadi clothe	S			
	0	3,14.70			
	S	85.30	3,19.40	3,19.40	
	R	- 80.60			

Provision of ₹ 85.30 lakh obtained in March 2012 through second supplementary grant for subsidy on rebate on sale of khadi clothes was excessive to a great extent in view of anticipated saving under the head.

An anticipated saving of  $\stackrel{?}{\stackrel{?}{\sim}} 80.60$  lakh was attributed to less receipt of audited rebate claims for payment from institutions.

AAO/Report (AAD)

#### **GRANT No. 043 - MINERALS**

Major heads: Revenue - 2802. Petroleum and

2853. Non-ferrous Mining and Metallurgical Industries

Capital - 4802. Capital Outlay on Petroleum and

4853. Capital Outlay on Non-ferrous Mining and

**Metallurgical Industries** 

		Total grant or appropriation	Actual expenditure (₹in thousand)	Excess + Saving -
Revenue				
<b>Voted</b> Original	1,41,50,18	1,49,44,60	91,24,31	- 58,20,29
Supplementary	7,94,42	1,49,44,00	91,24,31	- 36,20,29
Amount surrendered during the year (31 March 2012)				58,12,07
<b>Charged</b> Original	1,00	1,00	85	- 15
Supplementary		1,00		10
Amount surrendered during the year (31 March 2012)				14
Capital				
<b>Voted</b> Original	80,01	80,01	3,65	- 76,36
Supplementary		30,01	5,05	70,50
Amount surrendered during the year (31 March 2012)				76,36

#### Notes and comments:

#### Revenue

#### Voted

- 1. Supplementary grant of ₹ 7,94.42 lakh obtained in August 2011 ( ₹ 0.02 lakh) and March 2012 ( ₹ 7,94.40 lakh) mainly for deployment of border home guards to prevent the illegal mining was unnecessary as the actual expenditure was even less than the original budget estimates.
- 2. Saving occurred mainly under the following heads :-

	Head		Total grant	Actual expenditure (₹in lakh)	Excess + Saving -
2802.	Petroleum				
02.	Refining and Marketing of C	Oil and Gas			
101.	Refining of Oil				
(01)	Rajasthan Refinery				
	O	4,99.99			
	R	- 4.99.99	••	••	••

Reasons for surrendering the entire provision of  $\ge$  4,99.99 lakh on 31 March 2012 have not been intimated (August 2012).

	Head		Total grant	Actual expenditure ( <i>₹in lakh</i> )	Excess + Saving -
2853.	Non-ferrous Mining and Me	tallurgical			
	Industries				
02.	Regulation and Developmen	t of			
	Mines				
001.	Direction and Administration	1			
(01)	Operation and Superintender	nce			
	0	46,50.25			
	S	7,94.41	49,11.58	49,05.61	- 5.97
	R	- 5,33.08			

Provision of  $\ref{7,94.40}$  lakh obtained in March 2012 through second supplementary grant, out of total supplementary grant of  $\ref{7,94.41}$  lakh, for deployment of border home guards to prevent the illegal mining was excessive in view of anticipated saving under the head.

An anticipated saving of ₹ 5,33.08 lakh was attributed mainly to posts remaining vacant and less expenditure incurred by Civil Defence and Home Guard Department on deployment of border home guards to prevent illegal mining than estimated.

Reasons for the final saving of ₹ 5.97 lakh have not been intimated (August 2012).

02. Regulation and Development of

Mines

001. Direction and Administration

(02) Expenditure on Collection of fees by

the Department

An anticipated saving of ₹ 1,62.04 lakh was mainly due to posts remaining vacant.

02. Regulation and Development of

Mines

797. Transfer to/ from Reserve Fund/

Deposit Account

(01) Accounting head 8229-200 (07)

Environment reform in Mining area

Provision of ₹ 32,81.62 lakh was estimated to transfer the amount in the Environment Reform in Mining area and Health Fund for Medical and Health Department and expenditure on Makrana Parbatsar Railway Track. However, due to non-release of sanction by the State Government, the entire provision of ₹ 32,81.62 lakh was surrendered (₹ 30,86.73 lakh) and re-appropriated to other heads (₹ 1,94.89 lakh) on 31 March 2012.

02. Regulation and Development of Mines

800. Other expenditure

(01) Environmental reform in Mining area and expenditure relating to health

[02] Medical and Health Department

Reasons for surrendering the provision of ₹ 13,78.31 lakh on 31 March 2012 have not been intimated (August 2012).

#### GRANT No. 043 - (Concld.)

3. Saving mentioned in note (2) above was offset by excess expenditure which occurred mainly under the following head:-

	Head		Total grant	Actual expenditure ( <i>₹in lakh</i> )	Excess + Saving -
2853.	Non-ferrous Mining and Meta	llurgical			
	Industries				
02.	Regulation and Development of	of			
	Mines				
800.	Other expenditure				
(01)	Environmental reform in Mini	ng area			
	and expenditure relating to hea	ılth			
[03]	Public Health and Engineering	5			
	Department				
	S	0.01			
			1,08.96	1,08.96	
	R	1,08.95			

Additional funds of ₹ 1,08.95 lakh were provided through re-appropriation on 31 March 2012 for allotment of funds to Municipality, Makrana for sewerage facility in municipal and mining area of Makrana.

#### Capital

#### Voted

1. Saving occurred mainly under the following head:-

	Head		Total grant	Actual expenditure (₹in lakh)	Excess + Saving -
4853.	Capital Outlay on Non- Ferro	ous			
	Mining and Metallurgical In	dustries			
01.	01. Mineral Exploration and Development				
004.	Research and Development				
(01)	Purchase of Machinery etc.				
[02]	Non- ferrous Mining				
	0	80.00	3.65	3.65	
	R	- 76.35	3.00	2.02	••

Provision of ₹ 76.35 lakh was surrendered on 31 March 2012 due to non-receipt of sanction.

#### **GRANT No. 044 - STATIONERY AND PRINTING**

Major heads: Revenue - 2058. Stationery and Printing

Capital - 4058. Capital Outlay on Stationery and Printing

		Total grant or appropriation	Actual expenditure ( <i>₹in thousand</i> )	Excess + Saving -
Revenue				
<b>Voted</b> Original	26,05,67	26,05,67	24,42,97	- 1,62,70
Supplementary		20,03,07	24,42,77	- 1,02,70
Amount surrendered during the year (31 March 2012)				1,62,67
<b>Charged</b> Original	1	1		- 1
Supplementary		-		-
Amount surrendered during the year(31 March 2012)				1
Capital				
<b>Voted</b> Original	1,47,01	1,47,01	1,42,49	- 4,52
Supplementary		1,47,01	1,42,49	- 4,52
Amount surrendered during the year (31 March 2012)				4,52
Notes and commensts:				
Revenue				
Voted				
1. Saving occurred mainly under	r the following head			
Head		Total grant	Actual expenditure ( <i>₹in lakh</i> )	Excess + Saving -
<ul><li>2058. Stationery and Printing</li><li>103. Government Presses</li></ul>				
0	24,78.30	23,19.49	23,19.46	- 0.03
R	- 1,58.81	23,17.47	23,19.40	- 0.03
A 1 . C	T 1 50 01 1 11		(1)	

An anticipated saving of  $\ge$  1,58.81 lakh was attributed mainly to (i) non-payment of 10 *percent* dues of firms as the laboratory test report of paper was not received and (ii) less printing job received from Government Departments.

## GRANT No. 045 - LOANS TO GOVERNMENT SERVANTS (ALL VOTED)

Major head: Capital - 7610. Loans to Government Servants etc.

1,	rajor nead.	Cupitai	,010.	Louis to Gover	innent bei vants etc.	
				Total grant	Actual expenditure ( <i>₹in thousand</i> )	Excess + Saving -
Capital Original Supplementary		9		9		- 9
Amount surrendered du the year (31 March 201	•					9

#### **GRANT No. 046 - IRRIGATION**

2701. Medium Irrigation and2702. Minor Irrigation

Major heads: Revenue - 2700. Major Irrigation,

	Capital – 4700. Capital Outlay on Major Irrigation, 4701. Capital Outlay on Medium Irrigation, 4702. Capital Outlay on Minor Irrigation and 4711. Capital Outlay on Flood Control Projects			
		Total grant or appropriation	Actual expenditure (₹in thousand)	Excess + Saving -
Revenue				
<b>Voted</b> Original	14,41,87,55	14.41.87.60	13,87,02,57	- 54,85,03
Supplementary	5	14,41,87,60	10,07,02,07	2 1,02,02
Amount surrendered during the year (31 March 2012)				49,07,67
<b>Charged</b> Original	5	18,65	15,31	- 3,34
Supplementary	18,60	10,03	10,01	- 3,34
Amount surrendered during the year (31 March 2012)				3,33
Capital				
<b>Voted</b> Original	7,51,51,79	7 51 51 08	5,80,25,63	- 1,71,26,35
Supplementary	19	7,51,51,98	3,60,23,03	- 1,71,20,33
Amount surrendered during the year (31 March 2012)				1,50,10,75
<b>Charged</b> Original	51	5.1	2	40
Supplementary		51	3	- 48
Amount surrendered during the year (31 March 2012)				48
Notes and comments:				
Revenue				

#### **T**7-4-

#### Voted

1. Out of final saving of ₹ 54,85.03 lakh, a sum of ₹ 5,77.36 lakh remained unsurrendered.

2. Saving occurred mainly under the following heads :-

	Head		Total grant	Actual expenditure ( <i>₹in lakh</i> )	Excess + Saving -
2700.	Major Irrigation				
01.	Bhakra Nangal Project (Co	mmercial)			
001.	Direction and Administration	on			
(02)	Revenue Staff				
	O	4,37.73	2,88.48	2,88.69	+ 0.21
	R	- 1,49.25	,	,	

An anticipated saving of ₹ 1,49.25 lakh was attributed mainly to less expenditure on pay and allowances due to posts remaining vacant.

04. Indira Gandhi Nahar Project

(Commercial)

- 001. Direction and Administration
- (01) Indira Gandhi Nahar from 0 K.M. to 74 K.M.(through the Chief Engineer, Water Resources (North) Department)
- [01] Revenue Staff

04. Indira Gandhi Nahar Project

(Commercial)

- 001. Direction and Administration
- (01) Indira Gandhi Nahar from 0 K.M. to 74 K.M.(through the Chief Engineer, Water Resources (North) Department)
- [02] Maintenance expenditure

An anticipated saving of ₹ 3,36.56 lakh under the above two heads was attributed mainly to less expenditure on pay and allowances due to posts remaining vacant.

Reasons for the final excess of ₹ 10.07 lakh under head "2700-04-001 (01) [02]" have not been intimated (August 2012).

04. Indira Gandhi Nahar Project

(Commercial)

- 001. Direction and Administration
- (02) Expenditure on enforcement and maintenance of Loonkaransar Lift Scheme (Kanwarsen Lift) (through the Chief Engineer, I.G.N.P., Bikaner)
- [02] Enforcement and maintenance expenditure

Reasons for the anticipated saving of ₹ 1,03.88 lakh have not been intimated (August 2012).

	Head		Total grant	Actual expenditure ( <i>₹in lakh</i> )	Excess + Saving -
2700.	Major Irrigation				
24.	Narbada Project (Commer	cial)			
800.	Other expenditure				
(01)	Other expenditure				
	0	1,72,60.61			
	_		1,69,20.95	1,64,80.93	- 4,40.02
	R	- 3,39.66			

Total saving of ₹ 7,79.68 lakh (₹ 3,39.66 lakh and ₹ 4,40.02 lakh) was due to actual adjustment of interest on capital account as per works outlay and remained lesser than the estimation.

31. Gang Canal (Commercial)

through the Water Resources (North)

Department

- 001. Direction and Administration
- (02) Revenue Staff

O 4,11.27 3,05.82 3,03.05 - 2.77

An anticipated saving of  $\ge$  1,05.45 lakh was attributed to less expenditure on pay and allowances due to posts remaining vacant.

- 2701. Minor Irrigation
  - 62. Regeneration/Upgradation/

Modernisation/ Renewal of Projects

(Commercial)

- 800. Other expenditure
- (01) Other expenditure

- 71. Peeplad Project (Commercial)
- 800. Other expenditure
- (01) Other expenditure

Additional funds of  $\stackrel{?}{\stackrel{?}{?}}$  40.43 lakh under the above two heads were provided through re-appropriation on 31 March 2012 in anticipation of adjustment of interest on capital account. However, actual adjustment of interest on capital account was as per works outlay and remained lesser than the estimation which resulted in final saving of  $\stackrel{?}{\stackrel{?}{?}}$  2,27.47 lakh under the above two heads.

- 72. Gagrin Project (Commercial)
- 800. Other expenditure
- (01) Other expenditure

O	7,70.57			
		7,01.76	6,68.31	- 33.45
R	- 68.81			

An anticipated saving of ₹ 68.81 lakh and final saving of ₹ 33.45 lakh was due to actual adjustment of interest on capital account.

	Head		Total grant	Actual expenditure ( <i>₹in lakh</i> )	Excess + Saving -
80. 001. (01)	Minor Irrigation General Direction and Administratio Through the Chief Engineer Resources Department, Raja Jaipur Direction and Administratio	, Water asthan,			
	O R	17,89.21	16,54.60	16,53.65	- 0.95
001. (01)	General Direction and Administratio Through the Chief Engineer Resources Department, Raja Jaipur Superintendence	n , Water			
	O	10,38.09	8,59.80	8,61.60	+ 1.80
001. (01)	R General Direction and Administratio Through the Chief Engineer Resources Department, Raja Jaipur Execution	n , Water			
	O R	70,55.05	61,23.12	61,31.35	+ 8.23

An anticipated saving of ₹ 12,44.83 lakh under the above three heads was attributed to less expenditure on pay and allowances due to posts remaining vacant.

Reasons for the final excess of ₹ 8.23 lakh under head "2701-80-001 (01) [03]" have not been intimated (August 2012).

80. General

799. Suspense

(01) Through the Chief Engineer, Water

Resources Department, Rajasthan, Jaipur

O

- 60.10 R

54.90 27.86

- 27.04

An anticipated saving of ₹ 60.10 lakh was attributed to less adjustment of suspense account.

Reasons for the final saving of ₹ 27.04 lakh have not been intimated (August 2012).

1,15.00

Head		Total grant	Actual expenditure ( <i>₹in lakh</i> )	Excess + Saving -
Minor Irrigation				
General				
Other expenditure Colonisation Schemes				
0	18,75.53	13,18.80	13,05.23	- 13.57
R	- 5,56.73	13,18.60	13,03.23	- 13.37

An anticipated saving of  $\stackrel{?}{<}$  5,56.73 lakh was attributed mainly to 142 posts remaining vacant, out of 560 sanctioned posts.

Reasons for the final saving of ₹ 13.57 lakh have not been intimated (August 2012).

- 2702. Minor Irrigation
  - 01. Surface Water
- 800. Other expenditure
- (06) Maintenance of Dams and Canals under XIII Finance Commission
- [01] Construction works

Reasons for re-appropriating the entire provision of ₹ 56,00.00 lakh to other heads on 31 March 2012 have not been intimated (August 2012).

3. Saving mentioned in note (2) above was offset by excess expenditure which occurred mainly under the following heads:-

	Head		Total grant	Actual expenditure ( <i>₹in lakh</i> )	Excess + Saving -
2700.	Major Irrigation				
01.	Bhakra Nangal Project (Comi	nercial)			
101.	01. Maintenance and Repairs				
(01)	Expenditure through Bhakra l	Vangal			
[04]	Refund of water charges to W	ater			
	Consumer Forum				
	O	0.01	1,19.07	1,19.88	+ 0.81
	R	1,19.06	·		

Reasons for providing additional funds of ₹ 1,19.06 lakh through re-appropriation on 31 March 2012 have not been intimated (August 2012).

- 01. Bhakra Nangal Project (Commercial)
- 101. Maintenance and Repairs
- (06) Advance to Bhakra Beas Management Board
- [01] Other Maintenance expenditure

O 11,20.69 14,05.16 14,05.16 ...

Additional funds of  $\ge$  2,84.47 lakh were provided through re-appropriation on 31 March 2012 due to increase in expenditure on maintenance.

	Head		Total grant	Actual expenditure ( <i>₹in lakh</i> )	Excess + Saving -
2700.	Major Irrigation				
01.	1. Bhakra Nangal Project (Commercial)				
799.	Suspense				
(02)	Bhakra Beas Management Board				
	0	0.02	6.47	1,77.28	+ 1,70.81
	R	6.45		,	,

Reasons for the final excess of ₹ 1,70.81 lakh have not been intimated (August 2012).

- 03. Beas Project (Commercial)
- 001. Direction and Administration
- (01) Irrigation Schemes (Expenditure by Bhakra Beas Management Board)
- [01] Irrigation general construction works

Additional funds of  $\stackrel{?}{\underset{?}{?}}$  6,25.81 lakh were provided through re-appropriation on 31 March 2012 as per the sanction of share amount to Punjab Government. However, due to receipt of more expenditure from Punjab Government, there was final excess of  $\stackrel{?}{\underset{?}{?}}$  44.10 lakh under the head.

- 03. Beas Project (Commercial)
- 101. Maintenance and Repairs
- (01) Advance to Bhakra Beas Management Board
- [01] Other maintenance expenditure

Additional funds of ₹ 6,25.81 lakh were provided through re-appropriation on 31 March 2012 for advance to Bhakra Beas Management Board for maintenance expenditure.

- 04. Indira Gandhi Nahar Project (Commercial)
- 101. Maintenance and Repairs
- (01) Indira Gandhi Nahar from 0 K.M. to 74 K.M.(through the Chief Engineer, Water Resources (North) Department)
- [03] Sem eradication



Additional funds of  $\ge$  93.71 lakh were provided through re-appropriation on 31 March 2012 due to increased expenditure on maintenance of materials, detailed reasons for which have not been intimated (August 2012).

	Head	Т		Actual expenditure (₹in lakh)	Excess + Saving -
2700.	Major Irrigation				
05. 101.	Indira Gandhi Nahar Feeder (F portion) (through the Chief En Irrigation Department (Canals) Chief Engineer, Water Resour- (North) Department) Maintenance and Repairs Indira Gandhi Nahar Feeder (F portion) (through the Chief En	gineer, Punjab/ ces Punjab			
	(North) Hanumangarh)				
	0	2,00.00	7,20.50	7,20.50	
	R	5,20.50	,	.,	
increas	Additional funds of ₹ 5,20.50 ed expenditure on pay and al	-			

intimated (August 2012).

- 05. Indira Gandhi Nahar Feeder (Punjab portion) (through the Chief Engineer, Irrigation Department (Canals) Punjab/ Chief Engineer, Water Resources (North) Department)
- 101. Maintenance and Repairs
- (02) Madhopur Beas Link
- [01] Other maintenance expenditure

31. Gang Canal (Commercial)

through the Water Resources (North)

Department

- 101. Maintenance and Repairs
- (02) Contribution paid to Punjab

Government

[01] Other maintenance expenditure

Additional funds of ₹ 3,62.25 lakh under the above two heads were provided through re-appropriation on 31 March 2012 to meet increased expenditure on repairs and maintenance, detailed reasons for which have not been intimated (August 2012).

31. Gang Canal (Commercial)

through the Water Resources (North)

Department

- 101. Maintenance and Repairs
- (01) Maintenance in Rajasthan
- [04] Refund of water charges to Water

Consumer Forum



Reasons for providing additional funds of ₹ 1,06.14 lakh through re-appropriation on 31 March 2012 have not been intimated (August 2012).

	Head		Total grant	Actual expenditure ( <i>₹in lakh</i> )	Excess + Saving -
2702.	Minor Irrigation				
01.	Surface Water				
196.	Assistance to Zila Parishads	/ District			
	level Panchayats				
(01)	Grants to Zila Parishads/ Di	strict level			
	Panchayats for other irrigation	on			
	construction works				
[01]	Establishment expenditure				
	0	6,80.00			
	S	0.01	7,84.10	7,64.92	- 19.18
	R	1,04.09			

Reasons for providing additional funds of ₹ 1,04.09 lakh through re-appropriation on 31 March 2012 and final saving of ₹ 19.18 lakh have not been intimated (August 2012).

- 01. Surface Water
- 800. Other expenditure
- (01) Other Irrigation Construction Works
- [01] Direction

O 41,34.60 S 0.01 R 1,03.94 42,38.55 42,43.64 + 5.09

Reasons for providing additional funds of  $\mathbf{T}$  1,03.94 lakh through re-appropriation on 31 March 2012 and final excess of  $\mathbf{T}$  5.09 lakh have not been intimated (August 2012).

- 01. Surface Water
- 800. Other expenditure
- (01) Other Irrigation Construction Work
- [02] Proportionate expenditure transferred from head "2701-80-General"

Additional funds of  $\ge$  27.60 lakh were provided through re-appropriation on 31 March 2012 in anticipation of adjustment of proportionate expenditure. However, actual adjustment of proportionate expenditure was more than the revised estimation resulted in there was final excess of  $\ge$  4,40.29 lakh under the head.

4. In view of the final saving/ excess under the following heads, augmentation/ reduction of provision was excessive/ unnecessary:-

	Head		Total grant	Actual expenditure ( <i>₹in lakh</i> )	Excess + Saving -
2700.	Major Irrigation				
01.	Bhakra Nangal Project (Co	ommercial)			
001.	Direction and Administrat	ion			
(03)	Expenditure through Bhak	ra Beas			
	Management Board				
	0	8,18.86	15,44.02	13,70.79	- 1,73.23
	R	7,25.16	- ,	- ,	,

Reasons for providing additional funds of  $\sqrt[3]{7,25.16}$  lakh through re-appropriation on 31 March 2012 and final saving of  $\sqrt[3]{1,73.23}$  lakh have not been intimated (August 2012).

	Head		Total grant	Actual expenditure ( <i>₹in lakh</i> )	Excess + Saving -
02. 800.	Major Irrigation Chambal Project (Commercia Other expenditure Other expenditure	al)			
	O R	25,53.89 - 1,86.65	23,67.24	24,48.85	+ 81.61

An anticipated saving of  $\stackrel{?}{\underset{?}{?}}$  1,86.65 lakh was attributed to adjustment of interest on capital account as per works outlay. However, actual adjustment of interest on capital account was as per works outlay and remained more than the estimation resulted in there was final excess of  $\stackrel{?}{\underset{?}{?}}$  81.61 lakh under the head.

- 04. Indira Gandhi Nahar Project (Commercial)
- 800. Other expenditure
- (01) Other expenditure

Additional funds of  $\stackrel{?}{\stackrel{?}{?}}$  62.97 lakh were provided through re-appropriation on 31 March 2012 in anticipation of adjustment of interest on capital account. However, actual adjustment of interest on capital account was as per works outlay and remained lesser than the estimation resulted in there was final saving of  $\stackrel{?}{\stackrel{?}{?}}$  1,39.38 lakh under the head.

- 05. Indira Gandhi Nahar Feeder (Punjab portion) (through the Chief Engineer, Irrigation Department (Canals) Punjab/ Chief Engineer, Water Resources (North) Department)
- 001. Direction and Administration
- (01) Maintenance expenditure
- [01] Indira Gandhi Nahar Feeder

Additional funds of  $\stackrel{?}{\stackrel{?}{?}}$  92.43 lakh were provided through re-appropriation on 31 March 2012 to meet increased expenditure on pay and allowances.

Reasons for the final saving of ₹ 1,37.88 lakh have not been intimated (August 2012).

- 28. Bisalpur Project (Commercial)
- 800. Other expenditure
- (01) Other expenditure

Additional funds of  $\stackrel{?}{\stackrel{?}{?}}$  81.54 lakh were provided through re-appropriation on 31 March 2012 in anticipation of adjustment of interest on capital account. However, actual adjustment of interest on capital account was as per works outlay and remained lesser than the estimation resulted in there was final saving of  $\stackrel{?}{\stackrel{?}{?}}$  68.63 lakh under the head.

	Head		Total grant	Actual expenditure ( <i>₹in lakh</i> )	Excess + Saving -
66. 800.	Minor Irrigation Takali Project (Commercial) Other expenditure Other expenditure				
	O R	6,04.35 57.30	6,61.65	5,67.06	- 94.59
67. 800. (01)	Other expenditure				
	O R	5,87.63 2,41.34	8,28.97	6,50.73	- 1,78.24
	IX.	4,71.37			

Additional funds of  $\ge 2,98.64$  lakh under the above two heads were provided through re-appropriation on 31 March 2012 in anticipation of adjustment of interest on capital account. However, actual adjustment of interest on capital account was as per works outlay and remained lesser than the estimation resulted in there was final saving of  $\ge 2,72.83$  lakh under the above two heads.

5. *Suspense Transactions*-The nature of "Suspense" transaction has been explained in note (5) of Revenue Section below "Grant No. 19-Public Works" of the Appropriation Accounts.

The break up of "Suspense" transactions in the Revenue Section of the grant in 2011-12 is given below together with the opening and closing balance under the different sub-heads of "Suspense":-

Sub heads of "Suspense" under	Opening balance Debit (+) Credit (-)	Debits during the year	Credits during the year	Closing balance Debit (+) Credit (-)	
	(₹in lakh)				
Revenue*					
Stock	(+) 4,81.19	98.73	78.93	(+) 5,00.99	
Miscellaneous Public					
Works Advances	(+) 3,37.82	1,08.00	1,09.13	(+) 3,36.69	
Total	(+) 8,19.01	2,06.73	1,88.06	(+) 8,37.68	

<sup>\*</sup> It includes suspense transactions of Major heads 2700 and 2701.

#### Capital

#### Voted

- 1. Out of final saving of ₹ 1,71,26.35 lakh, a sum of ₹ 21,15.60 lakh remained unsurrendered.
- 2. Persistent savings were noticed during the years 2007-08, 2008-09, 2009-10, 2010-11 and 2011-12 to the extent of ₹ 1,72,54.03 lakh, ₹ 2,30,18.42 lakh, ₹ 1,85,79.37 lakh, ₹ 1,81,66.80 lakh and ₹ 1,71,26.35 lakh respectively ranging from 17.47 *percent* to 22.79 *percent* of the total budget under the Grant. The saving was stated to be mainly due to less execution of works.

3. Saving occurred mainly under the following heads:-

	Head		Total grant	Actual expenditure (₹in lakh)	Excess + Saving -
4700.	Capital Outlay on Major Irrig	gation			
02.	Chambal Project (Commercia	al)			
001.	Direction and Administration				
(04)	Through the Area Developm	ent			
	Commissioner, Chambal (Ri	ght Canal)			
[01]	Main Canal				
	O	10,00.01	5 70 60	5 70 60	
	R	- 4,20.32	5,79.69	5,79.69	••

Provision of ₹ 4,20.32 lakh was surrendered on 31 March 2012 due to less receipt of share from the Madhya Pradesh Government subsequently less release of state share by the State Government.

04. Indira Gandhi Nahar Project

(Commercial)

- 001. Direction and Administration
- (02) Second Stage
- [01] Through the Chief Engineer, Indira Gandhi Nahar Project, Bikaner

An anticipated saving of ₹ 15,69.83 lakh was attributed mainly to pay and allowances of work charged employees transferred to concerned work heads.

Reasons for the final excess of ₹ 1,51.60 lakh have not been intimated (August 2012).

04. Indira Gandhi Nahar Project

(Commercial)

- 001. Direction and Administration
- (02) Second Stage
- [23] Veer Tejaji Water Lifting Scheme

(Bangarsar Lift Scheme)

Reasons for the anticipated saving of ₹ 93.99 lakh have not been intimated (August 2012).

04. Indira Gandhi Nahar Project

(Commercial)

- 001. Direction and Administration
- (02) Second Stage
- [25] Through the Chief Engineer, Indira

Gandhi Nahar Project, Jaisalmer

An anticipated saving of  $\mathbf{\xi}$  4,71.11 lakh was due to work charge establishment expenditure finally charged on concerned works.

Reasons for the final excess of ₹ 25.98 lakh have not been intimated (August 2012).

	Head		Total grant	Actual expenditure ( <i>₹in lakh</i> )	Excess + Saving -	
04. 799. (02)	Capital Outlay on Major Irr Indira Gandhi Nahar Project (Commercial) Suspense Second Stage Through the Chief Engineer Gandhi Nahar Project, Bika	, Indira				
	0	57,04.85	47,76.08	47,75.38	- 0.70	
	R	- 9,28.77				
	Reasons for the anticipated	saving of ₹ 9,28.77 1	akh have not been int	imated (August 2012).		
799. (02)	Indira Gandhi Nahar Project (Commercial) Suspense Stage Second Through the Chief Engineer Gandhi Nahar Project, Jaisa	, Indira				
	0	2,56.05	1 04 22	1 04 22	. 0.01	
	R	- 1,51.83	1,04.22	1,04.23	+ 0.01	
Provision of ₹ 1,51.83 lakh was surrendered on 31 March 2012 due to work charge establishment expenditure finally charged on concerned works and non-availability of inter-division LOC.						
001. (01)	Narbada Project (Commerci Direction and Administratio Direction and Administratio Execution	n				
	O S R	9,49.00 0.01 - 1,01.54	8,47.47	8,64.90	+ 17.43	
(Augus	Reasons for the final saving t 2012).	g of ₹ 1,01.54 lakh a	and final excess of ₹	17.43 lakh have not b	een intimated	
001. (02)	Narbada Project (Commerci Direction and Administratio Construction Works Construction works in Rajas	n				
	O S R	12,51.00 0.01 - 11,75.52	75.49	75.70	+ 0.21	
001. (03)	Narbada Project (Commerci Direction and Administratio Accelerated Irrigation Benef Programme Construction works in Rajas	n iit				
[~-]	O	1,56,75.01				
	R	- 83,47.04	73,27.97	73,30.50	+ 2.53	
	A	05 00 50 1-1-1 1	41			

An anticipated saving of  $\stackrel{?}{\sim}$  95,22.56 lakh under the above two heads was attributed to less execution of works.

	Head		Total grant	Actual expenditure (₹in lakh)	Excess + Saving -
4700.	Capital Outlay on Major Irriga	ation			
31.	Gang Nahar (Commercial)				
	(through the Chief Engineer, '	Water			
	Resources (North) Departmen	t)			
001.	Direction and Administration				
(01)	Construction works in Rajasth	an			
[02]	Proportionate expenditure trans	sferred			
	from Major head 2701 (Establ	ishment)			
	0	4,50.14	2 57 44	2 (( 7(	. 0.22
	R	- 92.70	3,57.44	3,66.76	+ 9.32

An anticipated saving of  $\ge$  92.70 lakh was attributed to adjustment of proportionate expenditure as per the expenditure on works.

Reasons for the final excess of ₹ 9.32 lakh have not been intimated (August 2012).

- 80. General
- 800. Other expenditure
- (02) Rajasthan Water Sector Restructuring Project (RWSRP)
- [02] Execution (through the Chief Engineer, Water Resources Department)

An anticipated saving of ₹ 25,69.44 lakh was attributed to less execution of works.

Reasons for the final excess of ₹ 98.21 lakh have not been intimated (August 2012).

- 80. General
- 800. Other expenditure
- (02) Rajasthan Water Sector Restructuring Project (RWSRP)
- [04] Through the Chief Engineer, Ground Water Department

An anticipated saving of ₹ 3,17.22 lakh was attributed mainly to (i) non-execution of contract by firm in tender issued for purchase of 106 computers alongwith printers for Ground Water Department and G.P.L.C./G.W.M.A., (ii) cancellation of purchase of Scientific Equipment Imaging Signal RTVT meters for Ground Water Department by World Bank Mission, (iii) non-construction of 73 buildings of G.W.M.A. and G.P.L.C. by Water Resources Department in the absence of L.O.C., (iv) less expenditure on GIS Maps and satellite data and (v) non-completion of contract work in time as the tender for Community Mobilisation was again published because of the Consultant did not show interest in previous tender.

Final excess of ₹ 9.12 lakh was due to non-submission of expenditure report till last day of financial year by Executive Engineer, Water Resources, Jodhpur, Sikar and Rajsamand divisions.

GRANT No. 040 - (Conta.)						
	Head		Total grant	Actual expenditure ( <i>₹in lakh</i> )	Excess + Saving -	
80. 800. (02)	Capital Outlay on Major Irrig General Other expenditure Rajasthan Water Sector Restr Project (RWSRP) Through the Director of Agri	ructuring				
	0	2,80.00				
	R	2,80.00	1,77.69	1,77.68	- 0.01	
	Reasons for the anticipated sa	aving of ₹ 1,02.31	lakh have not been in	timated (August 2012	2).	
001.	Capital Outlay on Medium Ir Regeneration/Modernisation/ Up-gradation of Projects (Co. Direction and Administration Construction works	Renewal/ mmercial)				
	0	3,68.69				
	R	3,68.69	2,49.82	2,51.07	+ 1.25	
	An anticipated saving of ₹ 1,	18.87 lakh was att	tributed to less executi	on of works.		
001.	Regeneration/Modernisation/ Up-gradation of Projects (Co. Direction and Administration Proportionate expenditure tra from Major head 2701- Estab	mmercial) nsferred				
	0	4,57.54				
	R	4,57.54 - 28.91	4,28.63	2,89.27	- 1,39.36	
expend	Total saving of ₹ 1,68.27 lak iture as per the expenditure on	h (₹28.91 lakh a	nd ₹ 1,39.36 lakh) wa	s due to adjustment o	of proportionate	
001.	Takali Project (Commercial) Direction and Administration Grants under XIII Finance Co					
	0	10,86.35				
	R	- 5,97.39	4,88.96	4,89.12	+ 0.16	
	An anticipated saving of ₹ 5,9	97.39 lakh was att	tributed to less executi	on of works.		
001.	Takali Project (Commercial) Direction and Administration Proportionate expenditure tra from Major head 2701-80					
	0	8,13.65	4.05.02	2 10 02	1.07.00	
	R	- 4,07.83	4,05.82	2,18.83	- 1,86.99	

Total saving of  $\stackrel{?}{\underset{?}{?}}$  5,94.82 lakh (  $\stackrel{?}{\underset{?}{?}}$  4,07.83 lakh and  $\stackrel{?}{\underset{?}{?}}$  1,86.99 lakh) was due to adjustment of proportionate expenditure as per the expenditure on works.

270					
		GRANT No.	046 - (Contd.)		
	Head		Total grant	Actual expenditure ( <i>₹in lakh</i> )	Excess + Saving -
67. 001.	Capital Outlay on Medium Irr. Lahasi Project (Commercial) Direction and Administration Direction and Administration	igation			
	0	0.01	0.01	- 10,60.22	- 10,60.23
release	Minus expenditure of ₹ 10,60. d earlier to farmers.	22 lakh was due to	o deposit of cheques	in Government acc	count which were
001. (02)	Gagrin Project (Commercial) Direction and Administration Grants under XIII Finance Co Construction works	mmission			
	0	4,41.69			0.40
	R	- 1,74.25	2,67.44	2,67.84	+ 0.40
	An anticipated saving of ₹ 1,7	4.25 lakh was attri	ibuted to less executi	on of works.	
001. (02)	Gagrin Project (Commercial) Direction and Administration Grants under XIII Finance Co Proportionate expenditure transfrom Major head 2701-80				
	0	3,25.46	1,71.69	1 22 22	- 38.47
	R	- 1,53.77	1,71.09	1,33.22	- 30.47
expend	Total saving of ₹ 1,92.24 lakh iture as per the expenditure on		and ₹ 38.47 lakh) wa	as due to adjustment	t of proportionate
101. (03)	Capital Outlay on Minor Irriga Surface Water Re-generation/ Up-gradation/ Modernisation Proportionate expenditure transfrom Major head 2701				
	O R	3,58.00	3,52.13	2,09.73	- 1,42.40

Final saving of ₹ 1,42.40 lakh was due to adjustment of proportionate expenditure as per the expenditure on works.

- 101. Surface Water
- (04) Construction works under Accelerated Irrigation Benefit Programme (In Desert State)
- [01] Construction works

An anticipated saving of ₹ 8,31.45 lakh was attributed to less execution of works.

	Head		Total grant	Actual expenditure ( <i>₹in lakh</i> )	Excess + Saving -
4702.	Capital Outlay on Minor Irr	rigation			
101.	•				
(04)	Construction works under A	Accelerated			
	Irrigation Benefit Programm	ne			
	(In Desert State)				
[02]	Proportionate expenditure t	ransferred			
	from Major head 2701				
	O	7,22.52	49.94	16.56	- 33.38
	R	- 6,72.58	.,,,,	13.50	22.30

Total saving of  $\ref{7}$ ,05.96 lakh ( $\ref{6}$ ,72.58 lakh and  $\ref{33.38}$  lakh) was due to adjustment of proportionate expenditure as per the expenditure on works.

- 800. Other expenditure
- (06) Restoration of Minor Irrigation Schemes (JICA)
- [02] Proportionate expenditure transferred from Major head 2701

Total saving of ₹ 8,82.05 lakh ( ₹ 5,12.02 lakh and ₹ 3,70.03 lakh) was due to adjustment of proportionate expenditure as per the expenditure on works.

- 800. Other expenditure
- (06) Restoration of Minor Irrigation Schemes (JICA)
- [06] Through the Director of Agriculture

An anticipated saving of ₹ 1,66.00 lakh was attributed to less execution of works.

4. Saving mentioned in note (3) above was offset by excess expenditure which occurred mainly under the following heads: -

	Head		Total grant	Actual expenditure ( <i>₹in lakh</i> )	Excess + Saving -
4700.	Capital Outlay on Major Irriga	tion			
02.	Chambal Project (Commercial	)			
001.	Direction and Administration				
(04)	Through the Area Developmen	nt			
	Commissioner, Chambal				
	(Right Main Canal)				
[06]	Distributories				
	0	6,90.00			
			8,32.07	8,32.06	- 0.01
	R	1,42.07			

	Head		Total grant	Actual expenditure (₹in lakh)	Excess + Saving -
04. 001. (02)	Capital Outlay on Major Irriga Indira Gandhi Nahar Project (Commercial) Direction and Administration Second Stage Choudhary Kumbharam Arya Lifting Scheme (Nohar Sawa I Scheme)	Water			
	O R	5,77.51 6,94.72	12,72.23	12,46.48	- 25.75
001. (02)	Indira Gandhi Nahar Project (Commercial) Direction and Administration Second Stage Panna Lal Baru Pal Water Lift Scheme (Gajner Lift Scheme)	ing			
	O R	7,03.52 4,07.76	11,11.28	11,07.86	- 3.42
001. (02)	Indira Gandhi Nahar Project (Commercial) Direction and Administration Second Stage Dr. Karani Singh Water Liftin (Kolayat Lift Scheme)	g Scheme			
	O R	5,55.52 4,80.81	10,36.33	10,24.08	- 12.25

Additional funds of ₹ 17,25.36 lakh under the above four heads were provided through re-appropriation on 31 March 2012 due to accelerated progress of works.

Reasons for the final saving of  $\ge$  41.42 lakh under heads "4700-04-001(02)[13], [15] and [17]" have not been intimated (August 2012).

- 04. Indira Gandhi Nahar Project (Commercial)
- 001. Direction and Administration
- (05) Amount received from Government of India under XIII Finance Commission
- [01] Through the Chief Engineer, Indira Gandhi Nahar Project, Bikaner

0	0.03			
		1,19.24	1,19.24	
R	1,19.21	,	•	

- 04. Indira Gandhi Nahar Project (Commercial)
- 001. Direction and Administration
- (05) Amount received from Government of India under XIII Finance Commission
- [07] Pannalal Barupal Lift Scheme (Gajner Lift Scheme)

0	0.02			
		2,30.99	2,30.86	- 0.13
R	2,30.97			

	Head	Total grant	Actual expenditure ( <i>₹in lakh</i> )	Excess + Saving -
4700.	Capital Outlay on Major Irrigation			
04.	Indira Gandhi Nahar Project			
	(Commercial)			
001.	Direction and Administration			
(05)	Amount received from the Government			
	of India under XIII Finance			
	Commission			
[13]	Jai Narain Vyas Lift Scheme (Pokaran			
	Lift Scheme)			
	O 0.02			
		90.19	90.19	
	R 90.17			
	Additional funds of 7 1 10 35 lakh under	or the shows three heads we	re provided through	ra annronriation

Additional funds of  $\stackrel{?}{\underset{?}{?}}$  4,40.35 lakh under the above three heads were provided through re-appropriation on 31 March 2012 due to receipt of funds from the Government of India under XIII Finance Commission.

- 04. Indira Gandhi Nahar Project (Commercial)
- 800. Other expenditure
- (01) Main Canal (0 K.M. to 74 K.M.) (through the Chief Engineer, Water Resources (North) Department)
- [01] Extension, Renewal and Modernisation

- 04. Indira Gandhi Nahar Project (Commercial)
- 800. Other expenditure
- (02) Bikaner Loonkaransar Lift (Kanwar Sen Lift) Scheme(through the Chief Engineer, I.G.N.P.)
- [01] Extension and Renewal

Additional funds of ₹ 14,80.51 lakh under the above two heads were provided through re-appropriation on 31 March 2012 due to accelerated progress of works.

- 28. Bisalpur Project (Commercial)
- 001. Direction and Administration
- (04) Construction works

Additional funds of  $\ge$  2,32.25 lakh were provided through re-appropriation on 31 March 2012 due to accelerated progress of works.

	Head		Total grant	Actual expenditure ( <i>₹in lakh</i> )	Excess + Saving -
63. 001. (01)	Capital Outlay on Medium Irr Gardada Project (Commercial) Direction and Administration Construction works Construction works (pay and allowances of work charged en	Ī			
	O R	25.61 1,13.04	1,38.65	1,38.63	- 0.02
paymer	Additional funds of ₹ 1,13.0 at of pay and allowances to wor	4 lakh were			March 2012 for
001.	Lahasi Project (Commercial) Direction and Administration Grants under XIII Finance Co	mmission			
	0	7,24.81 4,92.45	12,17.26	12,17.26	
001. (02)	R Peeplad Project (Commercial) Direction and Administration Grants under XIII Finance Co Construction works				
	0	4,74.54 1,20.42	5,94.96	5,94.97	+ 0.01
31 Mar	R Additional funds of ₹ 6,12.87 rch 2012 due to receipt of more	lakh under the			
101. (03)	Capital Outlay on Minor Irriga Surface Water Re-generation/ Up-gradation/ Modernisation Construction works				
	0	2,69.37	3,57.88	3,57.88	
101. (06) [01]	R Surface Water Through the Chief Engineer, V Resources Re-generation/ Up-gradation/ Modernisation	88.51   Water			
	S	0.01	91.23	91.23	
	R	91.22			

Additional funds of  $\[ \]$  1,79.73 lakh under the above two heads were provided through re-appropriation on 31 March 2012 due to accelerated progress of works.

5. In view of the final excess/ saving under the following heads, reduction/ augmentation of provision was excessive/ unnecessary: -

	Head		Total grant	Actual expenditure (₹in lakh)	Excess + Saving -
4700.	Capital Outlay on Major Irriga	tion			
	General				
800.	Other expenditure				
(02)	Rajasthan Water Sector Restru				
	Project (RWSRP)				
[03]	Proportionate expenditure tran	sferred			
	from Major head 2701				
	0	4,63.48	3,73.47	4,30.37	+ 56.90
	R	- 90.01	,	,	

An anticipated saving of  $\mathbf{7}$  90.01 lakh was attributed to adjustment of proportionate expenditure as per the estimation on works. However, actual adjustment of proportionate expenditure was more than the revised estimation resulted in there was final excess of  $\mathbf{7}$  56.90 lakh under the head.

- 4701. Capital Outlay on Medium Irrigation
  - 67. Lahasi Project (Commercial)
- 001. Direction and Administration
- (04) Proportionate expenditure transferred from Major head 2701-80

- 71. Peeplad Project (Commercial)
- 001. Direction and Administration
- (02) Grants under XIII Finance Commission
- [02] Proportionate expenditure transferred from Major head 2701-80

Additional funds of  $\gtrless$  4,14.16 lakh under the above two heads were provided through re-appropriation on 31 March 2012 in anticipation of adjustment of proportionate expenditure. However, actual adjustment of proportionate expenditure was as per the expenditure on works which resulted there was final saving of  $\gtrless$  4,17.02 lakh under the above two heads.

- 4702. Capital Outlay on Minor Irrigation
- 101. Surface Water
- (02) Minor Irrigation Construction Works
- [04] Proportionate expenditure transferred from Major head 2701-Establishment

Additional funds of ₹ 1,72.08 lakh were provided through re-appropriation on 31 March 2012 in anticipation of adjustment of proportionate expenditure. However, actual adjustment of proportionate expenditure was as per the expenditure on works which resulted there was final saving of ₹ 2,19.38 lakh under the head.

	Head	Total grant	Actual expenditure (₹in lakh)	Excess + Saving -
101. (06)	Capital Outlay on Minor Irrigation Surface Water Through the Chief Engineer, Water Resources Proportionate expenditure transferred from Major head 2701			
	S 0.0 R 78.0	78.04	40.82	- 37.22
800. (05) [02]	Other expenditure Water Harvesting Structure Proportionate expenditure transferred from Major head 2701			
	O 1,62.7 R 33.9	1,96.97	82.69	- 1,13.98

Additional funds of  $\mathbb{T}$ 1,11.97 lakh under the above two heads were provided through re-appropriation on 31 March 2012 in anticipation of adjustment of proportionate expenditure. However, actual adjustment of proportionate expenditure was as per the expenditure on works which resulted there was final saving of  $\mathbb{T}$ 1,51.20 lakh under the above two heads.

- 800. Other expenditure
- (06) Restoration of Minor Irrigation Schemes (JICA)
- [04] Execution

An anticipated saving of ₹ 2,74.06 lakh was attributed mainly to (i) non-sanction of tenders issued in January and February by E-Tendering, (ii) non-execution of work at Projects due to availability of water in the dams and irrigation works going on till the month of February and (iii) non-selection of farmers according the target of scheme as the applications received from the farmers related to non-command area.

However, there was final excess of  $\stackrel{?}{<}$  4,21.01 lakh under the head which was due to non-receipt of final expenditure statement till 31 March 2012 from field offices.

6. **Suspense Transactions**- The break-up of "Suspense" transactions accounted for in the Capital Section in 2011-12 is given below together with the opening and closing balance under the different sub-heads of "Suspense":-

Sub heads of "Suspense" under	Opening balance Debit (+) Credit (-)	Debits during the year	Credits during the year	Closing balance Debit (+) Credit (-)
		(₹in la	ukh)	
Capital*				
Stock	(-) 28,55.85	24,07.17	23,90.59	(-) 28,39.27
Miscellaneous Public Works Advances	(+) 22,15.11	24,35.86	22,17.94	(+) 24,33.03
Total	(-) 6,40.74	48,43.03	46,08.53	(-) 4,06.24

<sup>\*</sup> It includes suspense transactions of Major heads 4700, 4701 and 4711.

#### **GRANT No. 047 - TOURISM**

Major heads: Revenue - 3452. Tourism

Capital - 5452. Capital Outlay on Tourism

		Total grant or appropriation	Actual expenditure (₹in thousand)	Excess + Saving -
Revenue				
Voted				
Original	19,59,02	20,70,80	20,19,65	- 51,15
Supplementary	1,11,78	-, -,	·, · , · ·	- , -
Amount surrendered during the year (31 March 2012)				33,81
<b>Charged</b> Original	1	1		- 1
Supplementary		-		-
Amount surrendered during the year (31 March 2012)				1
Capital				
Voted				
Original	18,80,00	29,84,27	20,55,96	- 9,28,31
Supplementary	11,04,27	22,0.,2.	20,00,00	, <del>,,,,,,,,,,,,,,,,,,,,,,,,,,,,,,,,,,,,</del>
Amount surrendered during the year (31 March 2012)				8,17,90

#### Notes and comments:

#### Revenue

#### Voted

- 1. In view of final saving of ₹ 51.15 lakh, provision of ₹ 1,11.78 lakh obtained in March 2012 through second supplementary grant was excessive.
- 2. Out of final saving of ₹ 51.15 lakh, a sum of ₹ 17.34 lakh remained unsurrendered.

#### Capital

#### Voted

- 1. In view of final saving of ₹ 9,28.31 lakh, provision of ₹ 5,65.31 lakh obtained in March 2012 through second supplementary grant, out of total supplementary grant of ₹ 11,04.27 lakh, was unnecessary and even ₹ 5,38.96 lakh obtained in August 2011 through first supplementary grant was also excessive.
- 2. Out of final saving of ₹ 9,28.31 lakh, a sum of ₹ 1,10.41 lakh remained unsurrendered.

#### GRANT No. 047 - (Concld.)

3. Saving occurred mainly under the following heads:-

	Head		Total grant	Actual expenditure ( <i>₹in lakh</i> )	Excess + Saving -
5452.	Capital Outlay on Tourism				
80.	General				
800.	Other expenditure				
(01)	Development of Tourist Pl	aces			
	0	16,90.00			
	S	4,60.00	18,10.14	16,99.72	- 1,10.42
	R	- 3,39.86			

An anticipated saving of  $\ge$  3,39.86 lakh was attributed to less execution of works for development of tourist places by the executing agencies.

Reasons for the final saving of ₹ 1,10.42 lakh have not been intimated (August 2012).

- 80. General
- 800. Other expenditure
- (06) Construction of Tourism building

Provision of  $\ref{total}$  5,00.00 lakh was obtained in August 2011 through first supplementary grant for construction of tourism department building at Khasa Khothi, Jaipur campus as per the declaration in budget speech, but due to the decision of land transfer was under process, the work could not be started during the year resulting in entire provision of  $\ref{total}$  5,00.00 lakh was surrendered ( $\ref{total}$  4,78.04 lakh) and re-appropriated to other heads ( $\ref{total}$  21.96 lakh) on 31 March 2012.

#### **GRANT No. 048 - POWER (ALL VOTED)**

Major heads: Revenue - 2801. Power

Capital - 4801. Capital Outlay on Power Projects and

6801. Loans for Power Projects

		Total grant	Actual expenditure (₹in thousand)	Excess + Saving -
Revenue				
Original	21,56,31,25	30,04,48,97	30,04,48,88	- 9
Supplementary	8,48,17,72	30,04,48,97	30,04,46,66	- 9
Amount surrendered during the year (31 March 2012)				1,53,82
Capital				
Original	16,40,33,60	20 41 10 64	20 41 10 00	. 1.05
Supplementary	14,00,85,04	30,41,18,64	30,41,19,89 (Excess	+ 1,25 s ₹ <b>1,24,980</b> )
Amount surrendered during the year (31 March 2012)				5

#### Notes and comments:

#### Revenue

1. In view of final saving of ₹ 0.09 lakh, the surrender of ₹ 1,53.82 lakh was excessive resulting in excess expenditure incurred under head "2801-06-800 (02) [01] For Rural Electrification ( ₹ 1,53.74 lakh)"

#### Capital

1. The expenditure exceeded the grant by ₹ 1,24,980 which requires regularisation.

# GRANT No. 049 - COMPENSATION AND ASSIGNMENTS TO LOCAL BODIES AND PANCHAYATI RAJ INSTITUTIONS (ALL VOTED)

Major head: Revenue - 3604. Compensation and Assignments to Local Bodies and Panchayati Raj Institutions

		Total grant	Actual expenditure (₹in thousand)	Excess + Saving -
Revenue	2 (2 7 ( 22 )			
Original	2,63,76,32	2,95,28,38	2,73,03,75	- 22,24,63
Supplementary	31,52,06	, , - ,	, -,, -	, ,
Amount surrendered during the year (31 March 2012)				21,68,12

#### Notes and comments:

#### Revenue

- 1. In view of final saving of ₹ 22,24.63 lakh, provision of ₹ 31,52.06 lakh obtained in March 2012 through second supplementary grant was excessive.
- 2. Saving occurred mainly under the following heads :-

	Head		Total grant	Actual expenditure (₹in lakh)	Excess + Saving -
3604.	Compensation and Assignm	ents to			
	Local Bodies and Panchayar	i Raj			
	Institutions				
101.	Land Revenue				
(03)	Relief and other compensati	on			
[01]	Recurring assistance to Reli	gious and			
	Educational Institutions (thr	ough the			
	Devsthan Department)				
	0	15.08			
	S	5,78.98	12.03	11.87	- 0.16
	R	- 5,82.03			

Provision of ₹ 5,78.98 lakh obtained in March 2012 through second supplementary grant was unnecessary in view of anticipated saving of ₹ 5,82.03 lakh under the head.

Reasons for the anticipated saving of ₹ 5,82.03 lakh have not been intimated (August 2012).

- 198. Assistance to Gram Panchayats
- (01) Share of Panchayats in royalty under recommendations of State Finance Commission

O	0.01		
S	15,85.99	••	 
R	- 15,86.00		

Provision of ₹ 15,85.99 lakh obtained in March 2012 through second supplementary grant for release of share to Panchayats in mines royalty under the recommendations of State Finance Commission was unnecessary in view of anticipated saving of ₹ 15,86.00 lakh under the head.

Reasons for surrendering the entire provision of  $\ge$  15,86.00 lakh on 31 March 2012 have not been intimated (August 2012).

#### GRANT No. 050 - RURAL EMPLOYMENT (ALL VOTED)

Major heads: Revenue - 2505. Rural Employment and

2515. Other Rural Development Programmes

Capital - 4515. Capital Outlay on Other Rural

**Development Programmes** 

		Total grant	Actual expenditure (₹in thousand)	Excess + Saving -
Revenue Original	2.59.97.46			
Supplementary	2,59,97,46	2,59,97,46	1,83,82,52	- 76,14,94
Amount surrendered during the year (31 March 2012)				76,14,87
Capital				
Original	17,04,01	17.04.01	16.16.42	07.50
Supplementary		17,04,01	16,16,42	- 87,59
Amount surrendered during the year (31 March 2012)				89,41

#### Notes and comments:

#### Revenue

1. Saving occurred mainly under the following head:-

	Head		Total grant	Actual expenditure (₹in lakh)	Excess + Saving -
2505.	Rural Employment				
02.	Rural Employment (	Guarantee Scheme			
	(State Share)				
101.	National Rural Empl	oyment Guarantee			
	Scheme				
(01)	National Rural Empl	oyment Guarantee			
	Scheme				
[03]	Functional related				
	0	2,35,95.00			
		. ,	1,34,86.00	1,34,86.00	
	R	- 1,01,09.00			

Provision of  $\ref{2}$  2,35,95.00 lakh was estimated to provide at least 100 days of guaranteed wage employment in a financial year to every rural house hold. However, less receipt of funds from the Government of India and consequential less release of state share resulted in  $\ref{1}$ ,01,09.00 lakh which were surrendered ( $\ref{1}$ 76,07.85 lakh) and re-appropriated to other heads ( $\ref{2}$ 5,01.15 lakh) on 31 March 2012.

#### GRANT No. 050 - (Concld.)

2. Saving mentioned in note (1) above was offset by excess expenditure, which occurred mainly under the following head:-

	Head	,	Total grant	Actual expenditure ( <i>₹in lakh</i> )	Excess + Saving -
2505.	Rural Employment				
01.	National Programmes				
196.	Assistance to Zila Parishads /	District			
	level Panchayats				
(01)	Indira Awas Yojana				
[03]	Grant (State share)				
	0	23,93.46	48,94.61	48,94.61	
	R	25,01.15			

A provision of  $\ge 23,93.46$  lakh was estimated for financial assistance to construct/ upgrade the houses of selected shelter less BPL families in the rural areas. Further, additional funds of  $\ge 25,01.15$  lakh were provided through re-appropriation on 31 March 2012 due to increase in State contribution in proportion to Central share received from the Government of India.

#### Capital

1. Saving occurred mainly under the following head:-

	Head		Total grant	Actual expenditure ( <i>₹in lakh</i> )	Excess + Saving -
4515.	Capital Outlay on Other Rural				
	Development Programmes				
101.	Panchayati Raj				
(16)	Swa-vivek Zila Vikas Yojana				
[01]	For Zila Parishad (Rural Deve	elopment			
	Cell)				
	0	3,00.00	2,10.60	2,12.42	+ 1.82
	R	- 89.40	,	,	

Provision of  $\stackrel{?}{\underset{?}{?}}$  3,00.00 lakh was estimated to execute works as per need of the local community. However, due to reduction in plan ceiling, the works were executed lesser than the estimation which resulted in an anticipated saving of  $\stackrel{?}{\underset{?}{?}}$  89.40 lakh was surrendered on 31 March 2012.

### GRANT No. 051 – SPECIAL COMPONENT PLAN FOR WELFARE OF SCHEDULED CASTES

- Major heads: Revenue -2014. Administration of Justice,
  - 2029. Land Revenue,
  - 2056. Jails,
  - 2059. Public Works,
  - 2202. General Education.
  - 2203. Technical Education,
  - 2204. Sports and Youth Services,
  - 2205. Art and Culture,
  - 2210. Medical and Public Health,
  - 2211. Family Welfare,
  - 2217. Urban Development,
  - 2225. Welfare of Scheduled Castes, Scheduled Tribes and Other Backward Classes,
  - 2230. Labour and Employment,
  - 2235. Social Security and Welfare,
  - 2236. Nutrition,
  - 2401. Crop Husbandry,
  - 2402. Soil and Water Conservation,
  - 2403. Animal Husbandry,
  - 2405. Fisheries,
  - 2406. Forestry and Wild Life,
  - 2425. Co-operation,
  - 2501. Special Programmes for Rural Development,
  - 2505. Rural Employment,
  - 2515. Other Rural Development Programmes,
  - 2701. Medium Irrigation,
  - 2702. Minor Irrigation,
  - 2705. Command Area Development,
  - 2801. Power.
  - 2802. Petroleum.
  - 2851. Village and Small Industries,
  - 2852. Industries,
  - 3451. Secretariat-Economic Services,
  - 3452. Tourism,
  - 3454. Census Surveys and Statistics,
  - 3456. Civil Supplies and
  - 3475. Other General Economic Services
  - Capital 4055. Capital Outlay on Police,
    - 4059. Capital Outlay on Public Works,
    - 4202. Capital Outlay on Education, Sports, Art and Culture,
    - 4210. Capital Outlay on Medical and Public Health,
    - 4215. Capital Outlay on Water Supply and Sanitation,
    - 4217. Capital Outlay on Urban Development,
    - 4225. Capital Outlay on Welfare of Scheduled Castes, Scheduled Tribes and Other Backward Classes,
    - 4250. Capital Outlay on Other Social Services,
    - 4402. Capital Outlay on Soil and Water Conservation.
    - 4405. Capital Outlay on Fisheries,
    - 4406. Capital Outlay on Forestry and Wild Life,
    - 4425. Capital Outlay on Co-operation,
    - 4515. Capital Outlay on Other Rural Development Programmes,

4575.	Capital Outlay on Other Special Areas
	Programmes,
4700.	Capital Outlay on Major Irrigation,
4701.	Capital Outlay on Medium Irrigation,
4702.	Capital Outlay on Minor Irrigation,
4705.	Capital Outlay on Command Area Development,
4711.	Capital Outlay on Flood Control Projects,
4801.	Capital Outlay on Power Projects,
4853.	Capital Outlay on Non-ferrous Mining and
	Motollywoical Industria

Metallurgical Industries, 5054. Capital Outlay on Roads and Bridges,

5452. Capital Outlay on Tourism and

5475. Capital Outlay on Other General Economic **Services** 

		Total grant or appropriation	Actual expenditure (₹in thousand)	Excess + Saving -
Revenue				
<b>Voted</b> Original	15,20,77,82	19,05,49,71	17,02,61,76	- 2,02,87,95
Supplementary	3,84,71,89	19,03,49,71		
Amount surrendered during the year (31 March 2012)				2,03,57,72
<b>Charged</b> Original	2	2		- 2
Supplementary				
Amount surrendered during the year (31 March 2012)				2
Capital				
<b>Voted</b> Original	12,51,00,88	12,51,52,51	8,49,71,83	- 4,01,80,68
Supplementary	51,63			4,01,00,00
Amount surrendered during the year (31 March 2012)				3,91,00,49

#### Notes and comments:

#### Revenue

Voted

- 1. In view of final saving of ₹ 2,02,87.95 lakh, provision of ₹ 3,84,71.85 lakh obtained in March 2012 through second supplementary grant, out of total supplementary grant of ₹ 3,84,71.89 lakh, was excessive.
- 2. In the context of final saving of  $\ge 2,02,87.95$  lakh, the surrender of  $\ge 2,03,57.72$  lakh was excessive.
- 3. Persistent savings were noticed during the years 2007-08, 2008-09, 2009-10, 2010-11 and 2011-12 to the extent of ₹ 12,16.51 lakh, ₹ 21,71.48 lakh, ₹ 48,39.57 lakh, ₹ 16,58.51 lakh and ₹ 2,02,87.95 lakh respectively ranging from 2.18 percent to 10.65 percent of the total budget under the Grant. One of the reasons for the persistent savings over these years was less receipt of funds from the Government of India.

4. Saving occurred mainly under the following heads:-

	Head		Total grant	Actual expenditure ( <i>₹in lakh</i> )	Excess + Saving -
2014.	Administration of Justice				
789.	Special Component Plan for	•			
	Scheduled Castes				
(01)	Establishment of new courts recommendations of XI Fin Commission				
	O	5,71.08	1,87.27	1,86.99	- 0.28
	R	- 3,83.81	,	•	

An anticipated saving of ₹ 3,83.81 lakh was attributed mainly to posts remaining vacant and non-payment of fixation of pay to the staff as recommended by the Shetty Commission.

- 2029. Land Revenue
- 789. Special Component Plan for
  - Scheduled Castes
- (01) Through the Commissioner, Land Settlement Department
- [01] Modernisation of Land Settlement Department (50:50)

Entire provision of ₹ 17,10.86 lakh was surrendered on 31 March 2012 due to non-starting of the survey work under *National Land Record Modernisation Programme* in the absence of policy decisions and necessary sanctions at State level.

- 2202. General Education
  - 02. Secondary Education
  - 109. Government Secondary Schools
  - (07) Rashtriya Madhyamik Shiksha Abhiyan
  - [02] Secondary Education Expedition for Scheduled Castes

Provision of ₹ 35,48.07 lakh was estimated for up-gradation of Upper Primary School to Secondary School and new additional faculties in Sr. Secondary Schools under *Rashtriya Madhyamik Shiksha Abhiyan*. Further, provision of ₹ 18,65.69 lakh obtained in March 2012 through second supplementary grant in anticipation of funds received from the Government of India was unnecessary as there was an anticipated saving of ₹ 47,13.22 lakh under the head, reasons for which have not been intimated (August 2012).

- 02. Secondary Education
- 789. Special Component Plan for Scheduled
- (01) Special Component Plan (for Scheduled Castes
- [01] Boys Schools (Residential Schools)

Reasons for the anticipated saving of  $\ge 30,46.00$  lakh and final saving of  $\ge 12.98$  lakh have not been intimated (August 2012).

	Head		Total grant	Actual expenditure (₹in lakh)	Excess + Saving -		
	Technical Education Special Component Plan for S	cheduled					
(03)	Castes Technical Craft Quality Deve Programme	lopment					
	S	1,57.80					
	R	- 1,57.80	••	••	••		
anticipa Govern	Provision of ₹ 1,57.80 lakt tion of funds received from ment of India, the entire provi	the Government	of India but due to	non-receipt of fun			
03. 197. (03)	Medical and Public Health Rural Health Services- Allopa Assistance to Block Panchayat Intermediate level Panchayats Block level Establishment for Scheduled Castes Primary Health Centre						
	0	3,30.53	1,91.27	1,91.28	+ 0.01		
	R	- 1,39.26	1,91.27	1,91.20	1 0.01		
	An anticipated saving of ₹ 1,39.26 lakh was attributed mainly to posts remaining vacant.						
197. (03)	Rural Health Services- Allopa Assistance to Block Panchaya Intermediate level Panchayats Block level Establishment for Scheduled Castes Health Sub-Centre						
	0	6,57.23	4.04.61	1.04.61			
	R	- 2,52.62	4,04.61	4,04.61	••		
	An anticipated saving of ₹ 2,5	2.62 lakh was attri	buted mainly to posts	remaining vacant.			
	Rural Health Services- Allopa Special Component Plan for S Castes						
(01)	Community Health Centre						
	0	5,56.57	3,53.52	3,53.52			
	R	- 2,03.05	0,00.02	2,22.22			
	An anticipated saving of ₹ 2,0	3.05 lakh was attri	buted mainly to posts	remaining vacant.			
	Medical Education, Training Research Special Component Plan for S						
	Castes Hospital and Dispensaries Medical Colleges and related hospitals, Udaipur	group of					
	0	4,54.73	2,98.52	2,98.51	- 0.01		
	R	- 1,56.21	2,70.32	2,70.31	0.01		

An anticipated saving of ₹ 1,56.21 lakh was attributed mainly to (i) posts remaining vacant, (ii) receipt of competitive rates in tenders for purchase of equipments and (iii) non-supply of Generator set and ABG machine.

					287
		GRANT No.	051 - (Contd.)		
	Head		Total grant	Actual expenditure ( <i>₹in lakh</i> )	Excess + Saving -
2210.	Medical and Public Health				
05.	Medical Education, Training a	and			
	Research				
789.	Special Component Plan for S	cheduled			
	Castes				
(01)	Hospital and Dispensaries				
[04]	Medical Colleges and related	group of			
	hospitals, Ajmer				
	0	4,29.00			
		,_,,_,	84.65	84.65	
	R	- 3,44.35			
	An anticipated saving of ₹ 3,4	4.35 lakh was attr	ibuted mainly to posts	remaining vacant.	
05.	Medical Education, Training a Research	and			
789.	Special Component Plan for S	cheduled			
	Castes				
(01)	Hospital and Dispensaries				
	Medical Colleges and related	group of			
	hospitals, Kota				
	0	4,54.73			
	<u> </u>	1,51.75	1,88.18	1,88.18	
	R	- 2,66.55	_,,	_,,	
	An anticipated saving of ₹ 2,6	6.55 lakh was attr	ibuted mainly to posts	s remaining vacant.	
06.	Public Health				
	Special Component Plan for S	cheduled			
•	Castes				

Castes

- (01) External Aided Schemes
- [01] Health Development Programme

Entire provision of  $\stackrel{?}{\sim} 6,86.40$  lakh was surrendered on 31 March 2012 due to non-receipt of funds for externally aided schemes.

- 2211. Family Welfare
- 789. Special Component Plan for Scheduled

Castes

(02) National Rural Health Mission (NRHM)

[03] National Rural Health Mission (NRHM)(50:50)

O	18,22.80			
S	34,99.86	51,76.25	51,56.25	- 20.00
R	- 1,46.41			

An anticipated saving of ₹ 1,46.41 lakh was attributed to less receipt of funds from the Government of India.

Reasons for the final saving of ₹ 20.00 lakh have not been intimated (August 2012).

	Head		Total grant	Actual expenditure ( <i>₹in lakh</i> )	Excess + Saving -
2217.	Urban Development				
80.	General				
789.	Special Component Plan for	r Scheduled			
	Castes				
(02)	Urban Infrastructure Devel	opment			
	Scheme of Small and Medi	um Towns			
	(UIDSSMT) (10:10:80)				
	0	29,20.80			
	R	- 29,20.80	••	••	

Provision of  $\ref{2}9,20.80$  lakh was estimated for urban infrastructure development of small and medium towns for all cities except Jaipur, Ajmer and Pushkar. However, due to non-incurring the expenditure under scheme resulting in, the entire provision of  $\ref{2}9,20.80$  lakh was surrendered on 31 March 2012, reasons for which have not been intimated (August 2012).

2225. Welfare of Scheduled Castes,

Scheduled Tribes and Other

**Backward Classes** 

- 01. Welfare of Scheduled Castes
- 196. Assistance to Zila Parishads/ District level Panchayats
- (07) Operation of Residential Schools

Reasons for the anticipated saving of  $\stackrel{?}{\stackrel{?}{\sim}} 1,51.24$  lakh and final saving of  $\stackrel{?}{\stackrel{?}{\sim}} 7.16$  lakh have not been intimated (August 2012).

- 01. Welfare of Scheduled Castes
- 789. Special Component Plan for Scheduled

Castes

(01) Scholarship and stipend

O	1,26,46.20			
S	33,93.78	1,41,37.57	1,41,04.43	- 33.14
R	- 19,02.41			

Total saving of ₹ 19,35.55 lakh (₹ 19,02.41 lakh and ₹ 33.14 lakh) was due to less receipt of funds from the Government of India under *Post-matric Scholarship Scheme for scheduled castes* students.

- 2230. Labour and Employment
  - 03. Training
- 789. Special Component Plan for Scheduled

Castes

(01) Craft Training Scheme



Reasons for the anticipated saving of ₹ 1,43.04 lakh have not been intimated (August 2012).

	Head		Total grant	Actual expenditure ( <i>₹in lakh</i> )	Excess + Saving -
2236.	Nutrition				
02.	Distribution of Nutritious F	Food and			
	Beverages				
789.	Special Component Plan fo	r Scheduled			
	Castes				
(01)	Through the Integrated Chi	ld			
	Development Services Dep	artment			
[01]	Nutritious Crash Programn	ne			
	0	97,99.93			
	S	75,39.02	1,64,87.08	1,64,87.08	
	R	- 8,51.87			

Provision of ₹ 97,99.93 lakh was estimated in anticipation of funds to be received from the Government of India to improve nutritional and health status of children in the age group of 0-6 years and to reduce the incidence of mortality, morbidity and malnutrition. Further, a sum of ₹ 75,39.02 lakh was also obtained in March 2012 through second supplementary grant for the same reason. However, due to less receipt of funds from the Government of India, an anticipated saving of ₹ 8,51.87 lakh remained under the head.

2401. Crop Husbandry

- 196. Assistance to Zila Parishads/ District level Panchayats
- (08) District level Agriculture schemes in Special Component
- [11] Integrated Scheme of Oilseeds, Pulses, Oilpalm and Maize (25% State Share: 75% Central Share)

Provision of ₹ 4,89.60 lakh was estimated for increasing productivity, attaining self-sufficiency in production of pulses, oilseeds and maize crops. Funds were also provided for demonstration, trainings and plant protection. However, due to less receipt of funds from the Government of India, an anticipated saving of ₹ 2,34.96 lakh was surrendered on 31 March 2012.

Reasons for the final excess of ₹ 10.28 lakh have not been intimated (August 2012).

- 789. Special Component Plan for Scheduled Castes
- (01) Through the Agriculture Department
- [20] Work Plan (10% State Share: 90% Central Share)



Provision of ₹ 9,35.00 lakh was estimated to assist State Government in implementing need based programmes for which funds are not available under other CSS scheme. However, due to less receipt of funds from the Government of India, there was an anticipated saving of ₹7,47.34 lakh under the head.

	Head		Total grant	Actual expenditure (₹in lakh)	Excess + Saving -
2401.	Crop Husbandry				
789.	Special Component Plan for	Scheduled			
	Castes				
(01)	Through the Agriculture Dep	partment			
[23]	Mission for Livelihood				
	0	3,57.17	2,15.47	2,15.47	
	R	- 1,41.70	2,13.17	2,13.17	••

An anticipated saving of ₹ 1,41.70 lakh was attributed to less transfer of funds in the Personal Deposit Account of *Rajasthan Kaushal and Aajeevika Mission* by the State Government after requested by Mission to the State Government to transfer the same percentage of funds as it was released in previous year.

- 789. Special Component Plan for Scheduled
- (02) Through the Horticulture Department
- [04] National Horticulture Mission

(15% State Share: 85% Central Share)

Provision of  $\gtrless$  2,53.56 lakh was estimated for integrated development of horticulture in 24 districts. However, due to less receipt of funds from the Government of India, there was an anticipated saving of  $\gtrless$  1,33.84 lakh under the head.

- 2402. Soil and Water Conservation
- 196. Assistance to Zila Parishads/ District level Panchayats
- (02) Grants for work plan in Special Component Area for Scheduled Castes
- [02] Grants for Soil Conservation Works (10:90)

Provision of  $\ref{11,75.00}$  lakh was estimated to improve rural livelihoods through participatory watershed development with focus on integrated farming system for enhancing income, productivity and livelihood security in a sustainable manner. However, due to less receipt of funds from the Government of India and consequently less matching grant released by the State Government resulted in an anticipated saving of  $\ref{5,64.00}$  lakh was surrendered on 31 March 2012.

- 789. Special Component Plan for Scheduled Castes
- (02) Poverty Alleviation Project in West Rajasthan (IFAD Funded) (M POWER)

An anticipated saving of ₹ 4,05.40 lakh was attributed mainly to (i) the entire task payment of FNGO could not be made as the staff of FNGO was not employed completely as a result of which the targets to organise the 6000 self help groups could not be achieved and (ii) during 2011-12 bank linkage of 3000 self help groups had to be done but due to some problems in opening of bank accounts, the amount could not be spent.

However, there was final excess of ₹ 1,40.12 lakh under the head, reasons for which have not been intimated (August 2012).

	Head		Total grant	Actual expenditure ( <i>₹in lakh</i> )	Excess + Saving -
2403.	Animal Husbandry				
789.	Special Component Plan for	Scheduled			
	Castes				
(01)	Through the agency of Anim	al			
	Husbandry Department				
[01]	Animal and Buffalo Develop	ment			
	0	4,98.15			
			4,05.50	4,05.15	- 0.35
	R	- 92.65			

Provision of  $\not\in$  4,98.15 lakh was estimated to develop competitive aptitude in farmers, organisation of animal health camps and purchase of animals in SCP. However, due to non-supply of drugs and medicines during the year, the provision of  $\not\in$  92.65 lakh was surrendered on 31 March 2012.

- 2406. Forestry and Wild Life
  - 01. Forestry
- 789. Special Component Plan for Scheduled

Castes

(03) Externally Aided Rajasthan Forestry and Bio-diversity Project, Phase-II

O 5,68.97 S 0.01 2,79.48 2,79.48 ... R - 2,89.50

Reasons for the anticipated saving of  $\ge 2.89.50$  lake have not been intimated (August 2012).

2501. Special Programmes for Rural

Development

03. Desert Development Programme

(State share)

196. Assistance to Zila Parishads/ District

level Panchayats

(02) Functional related

Provision of ₹ 87.24 lakh was surrendered on 31 March 2012 due to less receipt of funds from the Government of India resulted in less release of matching grant by the State Government.

- 2505. Rural Employment
  - 01. National Programmes
- 196. Assistance to Zila Parishads/ District

level Panchayats

- (01) Indira Awas Yojana
- [04] Grant (State share)

O	24,91.09			
S	38,14.43	58,01.21	58,01.21	
R	- 5,04.31			

Provision of  $\ge 38,14.43$  lakh was obtained in March 2012 through second supplementary grant due to release of state share in anticipation of more funds received from the Government of India under *Indira Awas Yojana*. However, the Government of India had adjusted the funds released in 2009-10 which resulted in there was an anticipated saving of  $\ge 5,04.31$  lakh.

	Head		Total grant	Actual expenditure ( <i>₹in lakh</i> )	Excess + Saving -
2505.	Rural Employment				
02.	Rural Employment Guard (State share)	antee Scheme			
101.	National Rural Employm Scheme	ent Guarantee			
(01)	National Rural Employment Guarantee Scheme				
[01]	Functional related				
	O	70,00.00	40,00.00	40,00.00	
	R	- 30,00.00	,	,	

Provision of  $\ref{70,00.00}$  lakh was estimated to provide at least 100 days of guaranteed wage employment in a financial year to every rural house hold. However, due to less receipt of funds from the Government of India and consequential less release of state share, with the result, there was an anticipated saving of  $\ref{30,00.00}$  lakh under the head.

- 2515. Other Rural Development Programmes
- 196. Assistance to Zila Parishads/ District level Panchayats
- (20) Backward District Development Fund
- [02] Functional/ Activities

Provision of  $\stackrel{?}{\sim}$  47,25.85 lakh was estimated to mitigate regional imbalances contributing towards poverty alleviation and to promote accountable and responsive Panchayats. However, there was an anticipated saving of  $\stackrel{?}{\sim}$  2,21.01 lakh under the head, reasons for which have not been intimated (August 2012).

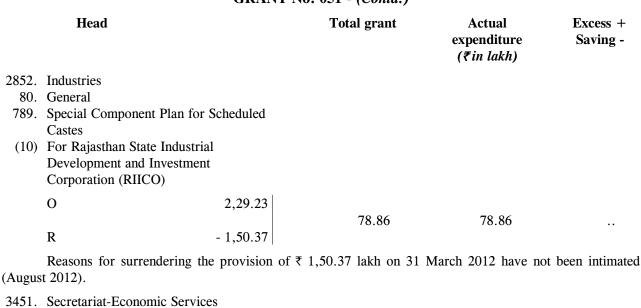
- 198. Assistance to Gram Panchayats
- (06) National Nutrition Assistance
  Programme under Mid-day Meal
  Assistance Yojana (for the students of
  Elementary Schools of Gram
  Panchayats)
- [04] Functional/ Activities

Provision of  $\ge 1,61,28.75$  lakh was estimated to provide cooked mid-day meal per educational day upto VIII standard students of government and aided schools. However, there was an anticipated saving of  $\ge 31,56.31$  lakh under the head, reasons for which have not been intimated (August 2012).

- 2701. Medium Irrigation
  - 80. General
- 789. Special Component Plan for Scheduled
- (01) Survey (Through the Chief Engineer, Water Resources)
- [01] Construction works



Reasons for the anticipated saving of ₹ 93.46 lakh have not been intimated (August 2012).



789. Special Component Plan for Scheduled Castes

(01) Rajasthan Rural Livelihood Project

Entire provision of ₹ 9,73.00 lakh was surrendered on 31 March 2012 due mainly to (i) delay in agreement between World Bank, Government of India and State Government in respect of *Rajasthan Rural Livelihood Project* and (ii) late receipt of sanction for proposed sanctioned posts.

- 3454. Census Surveys and Statistics
  - 02. Surveys and Statistics
- 789. Special Component Plan for Scheduled Castes
- (01) Information Technology and Communication Department
- [01] Computerisation for Scheduled Castes

Reasons for the anticipated saving of ₹ 1,16.98 lakh have not been intimated (August 2012).

- 02. Surveys and Statistics
- 789. Special Component Plan for Scheduled

Castes

(01) Information Technology and Communication Department

[02] U.I.D. Project under recommendations of XIII Finance Commission

O 4,62.98 .. .. .. .. .. .. .. .. .. ..

Entire provision of ₹ 4,62.98 lakh was surrendered on 31 March 2012 due to non-release of payment process of B.P.L. promotion amount by UIDAI under U. I. D. Project.

5. Saving mentioned in note (4) above was offset by excess expenditure which occurred mainly under the following heads:-

	Head		Total grant	Actual expenditure ( <i>₹in lakh</i> )	Excess + Saving -
2202.	General Education				
02.	Secondary Education				
109.	Government Secondary Schoo				
(09)	Model Schools				
[02]	Model Schools for Scheduled	Castes			
	O	5,55.00			
		,	8,06.00	8,06.00	
	R	2,51.00	•	•	

Reasons for providing additional funds of  $\stackrel{?}{\stackrel{?}{?}} 2,51.00$  lakh through re-appropriation on 31 March 2012 have not been intimated (August 2012).

- 2211. Family Welfare
- 789. Special Component Plan for Scheduled

Castes

- (02) National Rural Health Mission (NRHM)
- [01] B.P.L. Mukhya-Mantri Jeevan Raksha Kosh (30:70)

Reasons for providing additional funds of ₹ 7,18.48 lakh through re-appropriation on 31 March 2012 have not been intimated (August 2012).

- 2217. Urban Development
  - 80. General
- 789. Special Component Plan for Scheduled

Castes

(01) Grant under the recommendations of

State Finance Commission

Reasons for providing additional funds of ₹ 1,14.96 lakh through re-appropriation on 31 March 2012 and final saving of ₹ 4.30 lakh have not been intimated (August 2012).

- 80. General
- 789. Special Component Plan for Scheduled

Castes

(03) Rajasthan Urban Development Fund

Reasons for providing additional funds of ₹ 7,72.19 lakh through re-appropriation on 31 March 2012 have not been intimated (August 2012).

Head			Total grant	Actual expenditure <i>(₹in lakh)</i>	Excess + Saving -
2225.	Welfare of Scheduled Castes,	,			
	Scheduled Tribes and Other				
	Backward Classes				
01.	Welfare of Scheduled Castes				
196.	Assistance to Zila Parishads/	District			
(10)	level Panchayats				
(12)	Development of Sambal Villa	iges			
	0	4,00.00	6.00.00	6.00.00	
	R	2,00.00	6,00.00	6,00.00	••

Provision of  $\stackrel{?}{\stackrel{?}{?}}$  4,00.00 lakh was estimated for creation of infrastructure development in more than 40 *percent* Scheduled Castes dominated villages under *Sambal Gram Yojana*. The initial target under the scheme was 80 villages. Further, additional funds of  $\stackrel{?}{\stackrel{?}{?}}$  2,00.00 lakh were provided through re-appropriation on 31 March 2012 for development of additional 40 villages.

- 01. Welfare of Scheduled Castes
- 196. Assistance to Zila Parishads/ District level Panchayats
- (13) Assistance under Palanhar Yojana for Orphan children of Scheduled Castes

Provision of ₹ 4,90.00 lakh was estimated to provide assistance to orphan children, children of widows eligible to pension, children of parents suffering from AIDS/ Leprosy of SC and ST class under *Palanhar Yojana*. The initial target of scheme was 5000 children. However, 14000 children of scheduled castes were benefited as per demand of District Collectors for disposal of application received resulted in additional funds of ₹ 3,78.21 lakh were provided through re-appropriation on 31 March 2012.

- 01. Welfare of Scheduled Castes
- 196. Assistance to Zila Parishads/ District level Panchayats
- (15) Assistance for Scheduled Castes under Sahayog Yojana

Provision of  $\stackrel{?}{\stackrel{?}{?}}$  1,50.00 lakh was estimated to provide assistance on marriage of Scheduled Castes daughters. The initial target of scheme was 700 girls. However, 5200 girls were benefited as per demand of District Collectors for disposal of application received resulted in additional funds of  $\stackrel{?}{\stackrel{?}{?}}$  4,07.30 lakh were provided through re-appropriation on 31 March 2012.

- 2235. Social Security and Welfare
  - 02. Social Welfare
- 196. Assistance to Zila Parishads/ District level Panchayats
- (02) For District Woman Development Agency
- [05] For Establishment expenditure



Additional funds of  $\gtrless$  1,71.73 lakh were provided through re-appropriation on 31 March 2012 due to increase in rate of honorarium to *Sathins* from  $\gtrless$  1,000 per month to  $\gtrless$  1,500 per month in compliance to implement the declaration made in the budget speech.

	Head	Total grant	Actual expenditure ( <i>₹in lakh</i> )	Excess + Saving -
2235.	Social Security and Welfare			
	Other Social Security and Welfare			
	Programmes			
196.	Assistance to Zila Parishads/ District			
	level Panchayats			
(01)	Through the Social Justice and			
	Empowerment Department			
[08]	Indira Gandhi National Old Age			
	Pension for Scheduled Castes			
	O 30,00.00			
		33,46.88	33,83.27	+ 36.39
	R 3,46.88			

Additional funds of ₹ 3,46.88 lakh were provided through re-appropriation on 31 March 2012 due to increase in number of pensioners of Scheduled Castes under *Indira Gandhi National Old Age Pension Scheme*.

Reasons for the final excess of ₹ 36.39 lakh have not been intimated (August 2012).

- 2401. Crop Husbandry
- 789. Special Component Plan for Scheduled Castes
- (01) Through the Agriculture Department
- [21] Integrated Scheme of Oilseeds, Pulses, Oilpalm and Maize (25% State Share: 75% Central Share)

Provision of  $\ref{7}$ ,34.40 lakh was estimated under the Centrally Sponsored Scheme for increasing the productivity, attaining self-reliance in production of pulses, oilseeds and maize crops. Further, additional funds of  $\ref{1}$ ,57.64 lakh were provided through re-appropriation on 31 March 2012 due to receipt of more funds from the Government of India.

- 789. Special Component Plan for Scheduled
- (02) Through the Horticulture Department
- [06] Drip Irrigation State Plan

O 5,50.63 13,00.97 13,00.97 . R 7,50.34

Additional funds of ₹ 7,50.34 lakh were provided through re-appropriation on 31 March 2012 to promote drip irrigation system so that judicious use of precious water, the Chief Minister of Rajasthan has increased the grant from 70 *percent* to 90 *percent* for cotton seeds, sugarcane, vegetables and like other minimum time interval crops in the budget speech.

- 2403. Animal Husbandry
- 789. Special Component Plan for Scheduled Castes
- (01) Through the Animal Husbandry Department
- [03] Assistance to Animal Husbandry University

O	2,62.83			
		4,10.40	4,10.40	
R	1,47.57	·	•	

Additional funds of ₹ 1,47.57 lakh were provided through re-appropriation on 31 March 2012 due to release of more grants to Animal Husbandry University.

	Head		Total grant	Actual expenditure ( <i>₹in lakh</i> )	Excess + Saving -
2425.	Co-operation				
	Special Component Plan f	for Scheduled			
	Castes				
(01)	Assistance to Co-operative	e Institutions			
	for Interest payment				
	0	54.00			
			12,35.52	12,35.52	
	R	11,81.52			

Provision of  $\stackrel{?}{\stackrel{?}{\stackrel{?}{?}}}$  54.00 lakh was estimated for 2 *percent* grant released to Co-operative Institutions to fill up gap of interest payment on crops loan. During 2011-12 the target of short term loans was increased by  $\stackrel{?}{\stackrel{?}{\stackrel{?}{?}}}$  60,00.00 crore resulting in additional funds of  $\stackrel{?}{\stackrel{?}{\stackrel{?}{?}}}$  11,81.52 lakh were provided through re-appropriation on 31 March 2012 for payment of interest grant.

- 2501. Special Programmes for Rural Development
  - 06. Self Employment Programmes (State share)
- 196. Assistance to Zila Parishads/ District level Panchayats
- (01) Swarn Jayanti Gram Swarozgar Yojana
- [03] Grants

Provision of ₹ 3,97.26 lakh was estimated to provide self employment to BPL families through Bank loan and subsidy. Further, additional funds of ₹ 2,55.80 lakh were provided through re-appropriation on 31 March 2012 due to release of state share in proportionate to funds received from the Government of India.

- 2505. Rural Employment
  - 01. National Programmes
- 196. Assistance to Zila Parishads/ District level Panchayats
- (01) Indira Awas Yojana
- [05] Grant (State Plan)

O	16,72.85			
S	0.02	36,57.10	36,57.10	••
R	19,84.23			

Additional funds of  $\stackrel{?}{\stackrel{?}{?}}$  19,84.23 lakh were provided through re-appropriation on 31 March 2012 due to additional assistance of  $\stackrel{?}{\stackrel{?}{?}}$  5,000 per house released by the State Government for scheduled castes families under *Indira Awas Yojana*.

- 2515. Other Rural Development Programmes
- 198. Assistance to Gram Panchayats
- (03) Grants to Gram Panchayats under the recommendations of State Finance Commission
- [04] Functional/Activities

0	65,64.00			
		68,48.28	68,48.28	
R	2,84.28			

Additional funds of ₹ 2,84.28 lakh were provided through re-appropriation on 31 March 2012 due to release of more grants to Gram Panchayats.

	Head		Total grant	Actual expenditure ( <i>₹in lakh</i> )	Excess + Saving -
2702.	Minor Irrigation				
01.	Surface Water				
789.	Special Component Plan for S	cheduled			
	Castes				
(01)	State Partnership Irrigation Pr	ogramme			
[01]	Through the Additional Chief	Engineer,			
	S.W.R.P.D.				
	0	5,10.00			
			10,77.44	10,77.44	
	R	5,67.44			

Additional funds of ₹ 5,67.44 lakh were provided through re-appropriation on 31 March 2012 for payment of works allotted to NGOs under IWRM activities .

- 3452. Tourism
  - 80. General
- 789. Special Component Plan for Scheduled Castes
- (01) Tourist Information and Publicity

Additional funds of  $\stackrel{?}{\stackrel{?}{?}}$  99.44 lakh were provided through re-appropriation on 31 March 2012 due to release of more funds by the State Government for tourist information and publicity.

- 3475. Other General Economic Services
- 789. Special Component Plan for Scheduled Castes
- (01) Swarn Jayanti Shahari Rozgar Yojana
- [10] Development Work

Provision of  $\not\in$  4,11.84 lakh was estimated to provide self-employment opportunities, development of various basic and physical amenities and social activities to uplift the level of urban population living below the poverty line. Further, additional funds of  $\not\in$  8,74.36 lakh were provided through re-appropriation on 31 March 2012 in anticipation of receipt of more funds from the Government of India.

Reasons for the final saving of ₹ 14.93 lakh have not been intimated (August 2012).

#### Capital

### Voted

- 1. Out of final saving of ₹ 4,01,80.68 lakh, a sum of ₹ 10,80.19 lakh remained unsurrendered.
- 2. Persistent savings were noticed during the years 2007-08, 2008-09, 2009-10, 2010-11 and 2011-12 to the extent of ₹ 2,97.50 lakh, ₹ 4,90.36 lakh, ₹ 6,01.46 lakh, ₹ 11,17.83 lakh and ₹ 4,01,80.68 lakh respectively ranging from 3.80 *percent* to 32.11 *percent* of the total budget under the Grant. One of the reasons for the persistent savings over these years was less receipt of funds from the Government of India.

3. Saving occurred mainly under the following heads:-

	Head		Total grant	Actual expenditure ( <i>₹in lakh</i> )	Excess + Saving -
4059.	Capital Outlay on Public Wo	rks			
80.	General				
789.	Special Component Plan for	Scheduled			
	Castes				
(01)	General Building (Jail Depar	tment)			
[01]	Construction of building und				
	recommendations of XIII Fir				
	Commission				
	0	1,51.33			
	R	- 1.51.33	••	••	••

Reasons for surrendering the entire provision of  $\ge$  1,51.33 lakh on 31 March 2012 have not been intimated (August 2012).

- 80. General
- 789. Special Component Plan for Scheduled

Castes

- (03) General Building (Police Department)
- [01] Construction of building under recommendations of XIII Finance Commission

Entire provision of ₹ 1,51.86 lakh was surrendered on 31 March 2012 due to non-execution of work for construction of barracks in P.M.D.S., Bikaner by Public Works Department.

4202. Capital Outlay on Education, Sports,

Art and Culture

- 02. Technical Education
- 789. Special Component Plan for Scheduled

Castes

(01) Through the Director, Technical

Education

Reasons for the anticipated saving of  $\ge$  5,02.51 lakh and final saving of  $\ge$  60.63 lakh have not been intimated (August 2012).

4210. Capital Outlay on Medical and Public

Health

- 01. Urban Health Services
- 789. Special Component Plan for Scheduled Castes
- (02) Work under XIII Finance Commission
- [90] Construction Work

Reasons for surrendering the entire provision of ₹ 4,63.39 lakh on 31 March 2012 have not been intimated (August 2012).

	Head	GALLET VI	Total grant	Actual expenditure ( <i>₹in lakh</i> )	Excess + Saving -
4210.	Capital Outlay on Medical a	nd Public		(,	
02.	Health Rural Health Services (Directorate of Medical and	Health			
789.	Services) Special Component Plan for Castes	Scheduled			
	Work under XIII Finance Construction Work	ommission			
	0	1,80.10			
	R	- 1,80.10		••	••
intimate	Reasons for surrendering ted (August 2012).	he entire provisi	on of ₹ 1,80.10 lakh	on 31 March 2012	have not been
	Capital Outlay on Water Sup Sanitation Water Supply	oply and			
	Special Component Plan for Castes	Scheduled			
	Water supply in scheduled c Other Rural Drinking Water				
	0	57,68.35	40,69.77	40,69.22	- 0.55
	R	- 16,98.58	40,02.77	40,07.22	0.55
	Water Supply Special Component Plan for Castes	Scheduled			
	Water supply in scheduled c Chambal-Dholpur-Bharatpur Supply Project (NABARD)				
	0	6,95.00	5 45 12	<i>5 45</i> 12	
	R	- 1,49.87	5,45.13	5,45.13	••
	Water Supply Special Component Plan for Castes	Scheduled			
	Water supply in scheduled c Bisalpur-Dudu Water Supply (NABARD)				
	O	8,69.00	2.26.20	2.25.60	0.51
	R	- 5,42.80	3,26.20	3,25.69	- 0.51
	Water Supply Special Component Plan for Castes	Scheduled			
	Water supply in scheduled c Churu-Jhunjhunu Water Sup Phase-II (EAP)				
	0	4,34.00			
	R	- 4,34.00			

	Head		Total grant	Actual expenditure ( <i>₹in lakh</i> )	Excess + Saving -
4215.	Capital Outlay on Wat Sanitation	er Supply and			
	Water Supply Special Component Pla Castes	an for Scheduled			
	Water supply in sched Kalikhar-Jhalawar Wa Project (NABARD)				
	O	2,34.00			
	R	- 2,34.00	••		••
	Water Supply Special Component Pla Castes	an for Scheduled			
	Water supply in sched Matasukh-Jayal Water Project (NABARD)				
	O	1,22.00			
	R	- 1,22.00	••	••	••
	Water Supply Special Component Pla Castes	an for Scheduled			
	Water supply in sched Pokaran-Phalsund War Project (NABARD)				
	O	17,37.00	0.60.00	0.57.10	2 92
	R	- 7,77.00	9,60.00	9,57.18	- 2.82
01. 789.	Water Supply Special Component Pla Castes	an for Scheduled			
	Water supply in scheduled castes areas Works under XIII Finance Commission				
	O	15,04.00	50.00	46.60	- 3.40
	R	- 14,54.00	30.00	40.00	- 3.40
01. 789.	Water Supply Special Component Pla Castes	an for Scheduled			
	Water supply in sched Barmer Lift Canal Wa Project Phase-II				
	O	8,12.00			
	R	- 8,12.00	••		••

	Head		Total grant	Actual expenditure ( <i>₹in lakh</i> )	Excess + Saving -
01. 789. (02)	Capital Outlay on Water S Sanitation Water Supply Special Component Plan for Castes Water supply in scheduled (Urban) Other Urban Drinking Wa	or Scheduled castes areas			
	O R	41,49.89	35,25.37	35,08.96	- 16.41
789. (02)	Water Supply Special Component Plan for Castes Water supply in scheduled (Urban) Jaipur-Bisalpur Water Sup	castes areas			
	O	7,88.00	2,75.00	2,74.30	- 0.70
	R	- 5,13.00	,	,	
789.	Water Supply Special Component Plan for Castes Water supply in scheduled				
	(Urban) Jawai-Pali Pipe Line Proje				
	0	3,15.00	2 04 00		• • • • • •
	R	- 11.00	3,04.00	••	- 3,04.00
	Water Supply Special Component Plan for Castes	or Scheduled			
	Water supply in scheduled (Urban) Chambal-Baler-Sawai-mad				
[oo]	Supply Project	mopul water			
	O	1,41.00			
	R	- 1,41.00			
789.	Water Supply Special Component Plan for Castes				
	Water supply in scheduled (Urban) Chappi-Jhalawar-Jhalrapat				
	Supply Scheme O	1,18.00			
	R	- 1,18.00			
	K	- 1,10.00			

	Head	Total grant	Actual expenditure ( <i>₹in lakh</i> )	Excess + Saving -	
4215.	Capital Outlay on Water Supply and Sanitation				
01.	Water Supply				
789.		ed			
	Castes				
(02)	Water supply in scheduled castes are (Urban)	as			
[13]	Reconstruction work of Urban Water Supply Scheme, Jodhpur	:			
	O 23,62	5,72.40	5,70.61	- 1.79	
	R - 17,89		2,70.01	1.77	
01.	Water Supply				
789.		ed			
(02)					
[15]	Nagaur Lift Canal Project Phase-II				
	O 3,07.				
	R - 3,07	00		••	

Reasons for the anticipated saving of  $\stackrel{?}{\stackrel{?}{\sim}}$  97,28.37 lakh under the above sixteen heads have not been intimated (August 2012).

Reasons for the final saving of  $\ge 3,20.41$  lakh under heads "4215-01-789 (02) [02] and [04]" have not been intimated (August 2012).

- 4217. Capital Outlay on Urban Development
  - 03. Integrated Development of Small and Medium Towns
- 789. Special Component Plan for Scheduled Castes
- (01) Jawahar Lal Nehru National Urban Renewal Mission
- [01] Development work (through Local Self Government Department)

Provision of ₹ 60,31.25 lakh was estimated to develop infrastructure and providing basic services to Jaipur, Ajmer and Pushkar. However, there was an anticipated saving of ₹ 48,38.98 lakh remained under the head, reasons for which have not been intimated (August 2012).

- 03. Integrated Development of Small and Medium Towns
- 789. Special Component Plan for Scheduled Castes
- (03) Rajasthan Urban Development Fund (RUDF)

Provision of  $\ref{7,72.20}$  lakh was estimated to financially support (gap funding) the Local Bodies in execution of projects sanctioned under various schemes and to finance new projects for enhancing basic facilities in urban areas. However, due to non-release of grant to RUDF, the entire provision of  $\ref{7,72.20}$  lakh was surrendered on 31 March 2012.

	Head		Total grant	Actual expenditure ( <i>₹in lakh</i> )	Excess + Saving -
	Capital Outlay on Urban Dev	velopment			
	Slum Area Improvement Special Component Plan for	Schadulad			
709.	Castes	Scheduled			
(01)	Integrated Residence and Slu Scheme	ım Area			
	0	23,09.39	6,54.30	6 54 30	
	R	- 16,55.09	0,34.30	6,54.30	••

Provision of ₹ 23,09.39 lakh was estimated to strive for slum less cities with a healthy and enabling urban environment by providing adequate shelter and basic infrastructure facilities to the slum dwellers of the identified urban areas in all Urban Local Bodies except Jaipur, Ajmer and Pushkar. However, due to less receipt of funds from the Government of India, a sum of ₹ 16,55.09 lakh was surrendered on 31 March 2012.

- 4225. Capital Outlay on Welfare of Scheduled Castes, Scheduled Tribes and Other Backward Classes
  - 01. Welfare of Scheduled Castes
  - 789. Special Component Plan for Scheduled Castes
  - (08) Construction of hostel building for boys/ girls of College

Provision of ₹ 4,29.56 lakh was estimated for construction of 13 hostel buildings for Scheduled Castes girls. However, due to less execution of works by Public Works Department, there was an anticipated saving of ₹ 1,29.40 lakh under the head.

- 01. Welfare of Scheduled Castes
- 789. Special Component Plan for Scheduled Castes
- (10) Construction of hostel building under NABARD assistance scheme

Provision of  $\ref{7}$ ,69.31 lakh was estimated for construction of 30 hostel buildings for Scheduled Castes students under NABARD assistance. However, due to slow progress of works by Public Works Department, there was an anticipated saving of  $\ref{1}$ ,06.38 lakh under the head.

4406. Capital Outlay on Forestry and

Wild Life

- 02. Environmental Forestry and Wild Life
- 789. Special Component Plan for Scheduled Castes
- (01) Development of National Kevla Dev Park



Provision of ₹ 13,32.79 lakh was estimated for construction of Goverdhan Drain for water supply to Kevla Dev National Park. However, there was an anticipated saving of ₹ 4,34.65 lakh under the head, reasons for which have not been intimated (August 2012).

	Head		Total grant	Actual expenditure ( <i>₹in lakh</i> )	Excess + Saving -
4700.	Capital Outlay on Major Irrig	ation			
04.	Indira Gandhi Nahar Project				
	(Commercial)				
789.	Special Component Plan for S	Scheduled			
	Castes				
(02)	Through the Chief Engineer,	Indira			
	Gandhi Nahar Project, Jaisaln	ner			
[02]	Transferred from proportiona	te charges			
	(02) Second Stage [30]				
	0	7,04.26			
			5,30.23	5,30.23	
	R	- 1,74.03	•		

An anticipated saving of ₹ 1,74.03 lakh was attributed to adjustment of proportionate charges as per work outlay.

- 24. Narbada Project (Commercial)
- 789. Special Component Plan for Scheduled Castes
- (01) Construction works

Reasons for the anticipated saving of  $\ge$  8,35.80 lakh and final excess of  $\ge$  16.26 lakh have not been intimated (August 2012).

- 80. General
- 789. Special Component Plan for Scheduled

Castes

(01) Rajasthan Water Sector Restructuring Project (RWSRP)

Reasons for the anticipated saving of  $\ge$  4,18.96 lakh and final saving of  $\ge$  71.64 lakh have not been intimated (August 2012).

- 4701. Capital Outlay on Medium Irrigation
  - 62. Re-generation/ Modernisation/

Renewal/ Upgradation of Projects

(Commercial)

789. Special Component Plan for Scheduled

Castes

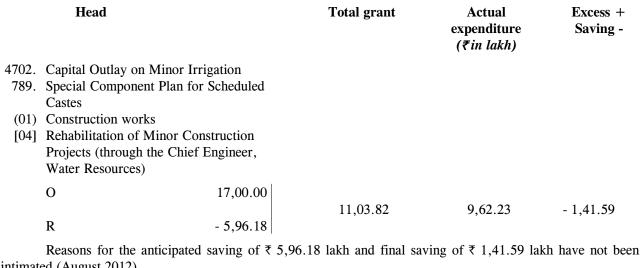
(01) Construction works



	Head		Total grant	Actual expenditure ( <i>₹in lakh</i> )	Excess + Saving -
66. 789.	Capital Outlay on Medium Irr Takali Project (Commercial) Special Component Plan for S Castes Grant under XIII Finance Com	cheduled			
, ,	0	6,00.00			
	R	- 6,00.00			
	Lahasi Project (Commercial) Special Component Plan for S Castes	cheduled			
(01)	Grant under XIII Finance Con	nmission			
	0	2,87.00			
	R	- 2,87.00	••	••	••
789.	Peeplad Project (Commercial) Special Component Plan for S Castes Grant under XIII Finance Com	cheduled			
(01)	0	2,00.00			
		- 2,00.00			
789.	Gagrin Project (Commercial) Special Component Plan for S Castes Grant under XIII Finance Com				
	0	2,00.00			
	R	- 2,00.00	••		
(Augus	Reasons for the anticipated satt 2012).	ving of ₹ 13,95.	36 lakh under the abo	ve five heads have no	t been intimated

- 4702. Capital Outlay on Minor Irrigation
- 789. Special Component Plan for Scheduled Castes
- (01) Construction works
- [01] Rehabilitation of Minor Construction Projects (through the Chief Engineer, Water Resources)

Reasons for the anticipated saving of ₹ 3,33.70 lakh and final saving of ₹ 3,86.05 lakh have not been intimated (August 2012).



intimated (August 2012).

789. Special Component Plan for Scheduled

Castes

- (01) Construction works
- [06] Modernisation/ Up-gradation/ Re-generation (through the Chief Engineer, Water Resources)

Reasons for the anticipated saving of ₹ 2,68.31 lakh have not been intimated (August 2012).

789. Special Component Plan for Scheduled

Castes

- (01) Construction works
- [07] Accelerated Irrigation Benefit

Programme (through the Chief

Engineer, Water Resources)

Reasons for the anticipated saving of ₹ 6,07.95 lakh and final saving of ₹ 8.66 lakh have not been intimated (August 2012).

4705. Capital Outlay on Command Area

Development

789. Special Component Plan for Scheduled

Castes

(03) Through the Chief Engineer, Command

Area Development, Bikaner

[01] Land Development Works

Reasons for the anticipated saving of ₹ 1,69.82 lakh have not been intimated (August 2012).

	Head		Total grant	Actual expenditure ( <i>₹in lakh</i> )	Excess + Saving -	
4705.	Capital Outlay on Command Development	Area				
789.	Special Component Plan for Castes	Scheduled				
	Amar Singh Jassana Distribu Land Development Works in Singh Jassana Distributory					
	O	5,18.76	3,88.55	3,88.56	+ 0.01	
	R	- 1,30.21				
	Provision of ₹ 5,18.76 lakt ction of lined watercourses. If for which have not been intir	However, there was	an anticipated saving		•	
789.	Special Component Plan for Castes	Scheduled				
	Through the Chief Engineer, Area Development, Bikaner Land Development Works	Command				
[01]	O	6,63.92	2.27.20	2.27.29		
	R	6,63.92 - 4,26.64	2,37.28	2,37.28	••	
	Reasons for the anticipated sa	aving of ₹ 4,26.64 la	akh have not been inti	imated (August 2012).		
80.	Capital Outlay on Power Progeneral Special Component Plan for Castes					
(02)	Investment in Rajasthan Rajy Utpadan Nigam Limited	a Vidyut				
	0 1	,94,25.12	89,40.36	89,39.95	- 0.41	
	R - 1	,04,84.76	•	,		
	General Special Component Plan for Castes	Scheduled				
(03)	Investment in Rajasthan Rajy Prasaran Nigam Limited	a Vidyut				
	O	96,95.40	68,64.00	68,64.02	+ 0.02	
	R	- 28,31.40	00,04.00	00,04.02	1 0.02	
80. 789.						
(04)		Vitaran				
	O	34,32.00	20 17 20	20 17 19	0.02	
	R	- 5,14.80	29,17.20	29,17.18	- 0.02	

	Head		Total grant	Actual expenditure (₹in lakh)	Excess + Saving -		
4801.	Capital Outlay on Power Pro	jects					
80.	General						
789.	Special Component Plan for Castes	Scheduled					
(05)	Investment in Jodhpur Vidyu Nigam Limited	t Vitaran					
	0	42,90.00	28,31.40	28,31.40			
	R	- 14,58.60					
80.	General						
789.							
(06)	Investment in Ajmer Vidyut Nigam Limited	Vitaran					
	0	32,08.92	22,82.28	22,82.32	+ 0.04		
	R	- 9,26.64	,	,002	. 3.31		

An anticipated saving of  $\ge$  1,62,16.20 lakh under the above five heads was attributed to less investment in power companies.

- 5054. Capital Outlay on Roads and Bridges
  - 03. State Highways
- 789. Special Component Plan for Scheduled Castes
- (04) Roads financed from State Road Development Fund (State Highways)

Reasons for the anticipated saving of ₹ 25,67.73 lakh have not been intimated (August 2012).

- 03. State Highways
- 789. Special Component Plan for Scheduled Castes
- (07) Roads financed from Central Road Fund

O 90,08.09 53,03.63 53,03.63 ...

Reasons for the anticipated saving of ₹ 37,04.46 lakh have not been intimated (August 2012).

- 04. District and Other Roads
- 789. Special Component Plan for Scheduled

Castes

(08) External Aided Projects

Entire provision of  $\stackrel{?}{\underset{?}{?}}$  15,18.65 lakh was surrendered on 31 March 2012 due non-receipt of funds for External Aided Projects.

	Head		Total grant	Actual expenditure (₹in lakh)	Excess + Saving -
	Capital Outlay on Roads and	Bridges			
04.	District and Other Roads				
789.	Special Component Plan for	Scheduled			
	Castes				
(09)	Construction of Roads under	XIII			
	Finance Commission				
	O	2,84.73	11.23	11.23	
	R	- 2,73.50	11.23	11.23	••

Reasons for the anticipated saving of  $\ge 2,73.50$  lake have not been intimated (August 2012).

4. Saving mentioned in note (3) above was offset by excess expenditure which occurred mainly under the following heads:-

	Head		Total grant	Actual expenditure ( <i>₹in lakh</i> )	Excess + Saving -
4215.	Capital Outlay on Water Supp Sanitation	ly and			
01.	Water Supply				
789.	Special Component Plan for Se	cheduled			
	Castes				
(02)	Water supply in scheduled cas (Urban)				
[07]	Ajmer- Bisalpur Water Supply	Project			
	Phase-II				
	0	3,94.00	7,20.00	7,20.00	
	R	3,26.00	7,20.00	7,20.00	

Reasons for providing additional funds of  $\stackrel{?}{\stackrel{?}{$\sim}} 3,26.00$  lakh through re-appropriation on 31 March 2012 have not been intimated (August 2012).

- 4217. Capital Outlay on Urban Development
  - 03. Integrated Development of Small and Medium Towns
- 789. Special Component Plan for Scheduled Castes
- (04) Urban Public Partnership Scheme

0	1,71.60			
		3,94.54	3,94.38	- 0.16
R	2.22.94			

- 03. Integrated Development of Small and Medium Towns
- 789. Special Component Plan for Scheduled Castes
- (05) Ren Basera Construction

S	0.01			
		1,71.60	1,46.55	- 25.05
R	1.71.59			

Reasons for providing additional funds of  $\stackrel{?}{\stackrel{?}{?}}$  3,94.53 lakh under the above two heads through re-appropriation on 31 March 2012 have not been intimated (August 2012).

Reasons for final saving of  $\stackrel{?}{\stackrel{?}{?}}$  25.05 lakh under head "4217-03-789 (05)" have not been intimated (August 2012).

Head		Total grant	Actual expenditure (₹in lakh)	Excess + Saving -
	al Areas			
Programmes				
Dangs District				
Special Component Plan for S	cheduled			
Castes				
For Zila Parishads (Rural Dev	elopment			
Cell)	•			
Development of Dangs Area				
0	34.40			
		1,72.00	1,72.00	
R	1,37.60			
	Capital Outlay on Other Speci Programmes Dangs District Special Component Plan for S Castes For Zila Parishads (Rural Dev Cell) Development of Dangs Area O	Capital Outlay on Other Special Areas Programmes Dangs District Special Component Plan for Scheduled Castes For Zila Parishads (Rural Development Cell) Development of Dangs Area O 34.40	Capital Outlay on Other Special Areas Programmes Dangs District Special Component Plan for Scheduled Castes For Zila Parishads (Rural Development Cell) Development of Dangs Area O 34.40 1,72.00	Capital Outlay on Other Special Areas Programmes Dangs District Special Component Plan for Scheduled Castes For Zila Parishads (Rural Development Cell) Development of Dangs Area  O 34.40  1,72.00 1,72.00

Reasons for providing additional funds of ₹ 1,37.60 lakh through re-appropriation on 31 March 2012 have not been intimated (August 2012).

- 02. Backward Areas
- 789. Special Component Plan for Scheduled Castes
- (01) For Zila Parishads (Rural Development Cell)
- [01] Development of Mewat Area

Reasons for providing additional funds of ₹ 1,33.30 lakh through re-appropriation on 31 March 2012 have not been intimated (August 2012).

- 06. Border Area Development (Central Assistance)
- 789. Special Component Plan for Scheduled
- 789. Special Component Plan for Scheduled Castes
- (01) For Zila Parishads (Rural Development Cell)

Reasons for providing additional funds of  $\stackrel{?}{\stackrel{?}{?}}$  3,68.25 lakh through re-appropriation on 31 March 2012 have not been intimated (August 2012).

- 4700. Capital Outlay on Major Irrigation
  - 04. Indira Gandhi Nahar Project

(Commercial)

- 789. Special Component Plan for Scheduled Castes
- (01) Through the Chief Engineer, Indira Gandhi Nahar Project
- [02] Transferred from proportionate charges (02) Second Stage [11]

O	19,11.86			
		23,47.86	23,47.86	
R	4,36.00			

Reasons for providing additional funds of ₹ 4,36.00 lakh through re-appropriation on 31 March 2012 have not been intimated (August 2012).

	Head		Total grant	Actual expenditure ( <i>₹in lakh</i> )	Excess + Saving -
03. 789.	Capital Outlay on Roads and State Highways Special Component Plan for Castes Strengthening, Modernisation Renovation and Widening of Highways	Scheduled			
	0	5,24.37	22,52.63	22,52.64	+ 0.01
	R	17,28.26	22,32.03	22,32.04	1 0.01
	State Highways Special Component Plan for Castes Strengthening, Modernisation Renovation and Widening of District Roads	1,			
	0	96.55	8,13.39	8,13.41	+ 0.02
	R	7,16.84	0,10.09	0,10.11	1 0.02
789.	State Highways Special Component Plan for Castes Construction of Roads under Finance Commission				
	0	2,84.73			
	R	6,45.49	9,30.22	9,30.22	••
789. (04)	District and Other Roads Special Component Plan for Castes Roads of R.I.D.F. financed I NABARD Road Up-gradation Project (Panchdasham)				
	0	76.50	2,20.59	2,20.59	
	R	1,44.09	2,20.39	2,20.39	••
04. 789.	District and Other Roads Special Component Plan for Castes	Scheduled			
(04)	Roads of R.I.D.F. financed NABARD	ру			
[05]	Road Up-gradation Project (Shashtdasham)				
	0	33,88.69	60 19 52	60 19 52	
	R	26,29.84	60,18.53	60,18.53	••

	Head		Total grant	Actual expenditure ( <i>₹in lakh</i> )	Excess + Saving -
04.	Capital Outlay on Roads and B District and Other Roads Special Component Plan for So Castes				
	Roads of R.I.D.F. financed by NABARD				
լսսյ	Missing Link Project (Saptdasham)				
	0	22,95.13	38,56.36	38,56.35	- 0.01
	R	15,61.23		,	
	District and Other Roads Special Component Plan for Sc Castes	heduled			
(06)	Roads financed from State Roa Development Fund	d			
	0	1,72.90	7,10.60	7,10.60	
	R	5,37.70	7,10.00	7,10.00	••
001. (03)	General Direction and Administration Percentage charges (Roads of Scheduled Castes Areas) Percentage charges for Establis charges (2059)	shment			
	0	7,15.26	11,62.39	11,62.39	
	R	4,47.13	11,02.39	11,02.39	••
001. (03)	General Direction and Administration Percentage charges (Roads of Scheduled castes Areas) Percentage charges for Roads a Bridges (3054)	and			
`	0	2,68.22	4,35.89	4,35.89	
	R	1,67.67	,	,	
800. (03)	General Other expenditure Percentage charges (Roads of Scheduled Castes Areas) Percentage charges for Tools a	nd Plants			
	0	1,78.79	2.00.60	2.00.60	
	R	1,11.81	2,90.60	2,90.60	

Additional funds of  $\stackrel{?}{\stackrel{?}{$}}$  86,90.06 lakh under the above ten heads were provided through re-appropriation on 31 March 2012 for accelerated progress of works.

APPEN
Referred to on the summary of

Referred to on the summary of (Grant-wise details of estimates and actuals of

Number and Name of grant		<b>Budget Estimate</b>		
		Revenue	Capital	
			(₹in thousand)	
009.	Forest	2,20,92		
010.	Miscellaneous General Services	1		
012.	Other Taxes	8,26,17		
014.	Sales Tax	8,55,24		
015.	Pensions and Other Retirement Benefits	3		
016.	Police	30,00		
019.	Public Works	2,03,66,20		
021.	Roads and Bridges	32,29,96	1,68,04,42	
022.	Area Development		35,75,20	
026.	Medical and Public Health and Sanitation	1		
027.	Drinking Water Scheme	67,72,37	4,50,81,01	
030.	Tribal Area Development	75,01	92,10,60	
033.	Social Security and Welfare	42,58,60		
034.	Relief from Natural Calamities	6,30,69,00		
043.	Minerals	32,81,62		
046.	Irrigation	1,73,18,06	1,58,86,47	
051.	Special Component Plan for Welfare			
	of Scheduled Castes		1,26,38,99	
ЭТАІ.	RECOVERIES VOTED	12,03,03,20	10,31,96,69	

**DIX**Appropriation Accounts at page 15 recoveries adjusted in the accounts in reduction of expenditure)

Ac	tuals	Actual compared w More+ Less-	rith Budget Estimate More+ Less-	
Revenue	Capital	Revenue	Capital	
(₹in	thousand)	(₹in thousand)		
2,06,80		- 14,12		
		- 1		
33,97		- 7,92,20		
7,04,28		- 1,50,96		
10,23,83		+ 10,23,80		
35,00		+ 5,00		
1,83,91,50		- 19,74,70		
37,88,77	2,67,11,29	+ 5,58,81	+ 99,06,87	
	12,73,84		- 23,01,36	
		- 1		
1,21,61,62	1,70,82,68	+ 53,89,25	- 2,79,98,33	
23,22	9,69,17	- 51,79	- 82,41,43	
38,75,02	••	- 3,83,58		
89,73,12	••	- 5,40,95,88		
	••	- 32,81,62		
1,64,35,34	1,58,21,27	- 8,82,72	- 65,20	
	69,04,50		- 57,34,49	
6,56,52,47	6,87,62,75	- 5,46,50,73	- 3,44,33,94	